

Fund Facts

GIF Select

Manulife Guaranteed Investment Funds Select (GIF Select)

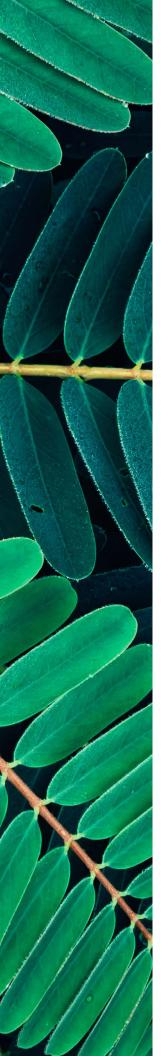
Segregated Fund Solutions

Effective July 27, 2023

Performance as at December 31, 2022

Contracts opened on or after October 28, 2013 will not have access to funds in the IncomePlus Series, unless it is a sale resulting from a transfer from an existing contract that holds the IncomePlus Series.

The Manufacturers Life Insurance Company ("Manulife") is the issuer of the Manulife GIF Select insurance contract and the guarantor of any guarantee provisions therein.



Manulife

What's New in GIF Select — InvestmentPlus Series?

Risk Rating Changes

Effective August 1, 2023, the following funds will have a risk rating change:

Fund Name	Previous Risk Rating	New Risk Rating
Manulife Moderate Portfolio GIF Select	Low	Low to Medium
Manulife Yield Opportunities GIF Select	Low	Low to Medium
Manulife Simplicity Moderate Portfolio GIF Select	Low	Low to Medium

Fund Closure

Effective on or about October 20, 2023, at 4 p.m. ET, the following fund in the **InvestmentPlus Series** will be closed. Any money currently invested and any deposits you make to the closing fund before this date will be switched to the corresponding continuing fund on October 23, 2023:

Closing Fund	Continuing Fund
Manulife EAFE Equity GIF Select	Manulife World Investment GIF Select

Unless you provide alternate instructions to us before October 20, 2023, all scheduled deposits (Pre-Authorized Chequing plans (PACs) and Automatic Switches-In (Systematic Switch and DCAF Switch)) into the closing fund will automatically be moved to the corresponding continuing fund.

At any time, you may switch to another eligible fund within your contract without incurring a deferred sales charge or similar fee. For non-registered contracts, any switch, either to the corresponding continuing fund or to another eligible fund, is a taxable disposition and may result in a capital gain or loss to you.

Please consider speaking to your advisor to determine the most appropriate course of action, given your individual investment and tax circumstances.

For complete fund information, refer to the applicable Fund Facts page within the Fund Facts booklet or visit **Price & Performance**.

Fund Name Change

Effective on or about October 23, 2023, the following fund in the **InvestmentPlus Series** will undergo a name change:

Old Fund Name	New Fund Name		
Manulife Invesco Europlus GIF Select	Manulife Invesco EQV European Equity GIF Select		

- **1. Fund name:** This is the full name of the segregated fund within your contract.
- 2. **Date fund available:** This is the date on which the fund was first made available in your contract. It is also the date from which we measure performance.
- 3. Date fund created: This is the date on which the fund became available for sale in other Manulife segregated fund products. This date may be older than the Date Fund Available as the fund may have been previously offered under another Manulife segregated fund contract.
- **4. Fund manager/Underlying fund manager:** This is the name of the fund management company that manages the fund or the underlying fund.
- **5. Total units outstanding:** This is the total number of units outstanding for all classes of the fund.
- **6. Total fund value:** This is the total market value for all classes of the fund's assets.
- **7. Portfolio turnover rate:** This is a measure of how frequently assets within the fund are bought and sold. A portfolio turnover rate of 100% is equivalent to the fund buying and selling all of the holdings in its portfolio once in the course of the year.
- **8. Guarantee option:** This section lists the guarantee options available within the contract.
- **9. Minimum investment:** This is the minimum initial deposit amount required.
- 10. Management Expense Ratio (MER): MERs include all expenses of the segregated fund such as the management fee, insurance costs, operating costs and applicable sales tax. There is no duplication of fees from the underlying pooled funds, unit trust, mutual funds or other investment funds. If the fund was launched after the Performance Date, the MER is an estimate for the current year and is subject to change.
- **Management Fee:** The management fee of a fund is calculated and accrued on a daily basis and paid to Manulife for the management of the fund and guarantee costs. You do not directly pay for the management fees as they are paid by the fund.
- **12. Net asset value per unit:** The value of each unit in the fund as at the date shown. The total market value of the fund's assets, minus their liabilities, divided by the number of units outstanding.
- **13. Units outstanding:** This is the total number of units outstanding for the Sales Charge Option.
- 14. What does this fund Invest in?
 - Underlying Fund: The underlying investments of the fund may be units of pooled funds, unit trust, mutual funds or other investment funds. When a transaction (e.g. deposit or withdrawal) is made in a fund, the transaction will purchase or redeem units of the underlying fund that corresponds to the fund. For example, if you purchase units of the Manulife Bond segregated fund, the fund invests in units of the Manulife Bond mutual fund. Each fund may also contain a small cash component in addition to the underlying investment. The goal of the fund-on-fund strategy is to produce returns consistent with, and based on, the underlying fund.
 - **Top 10 Investments:** This lists the top 10 investments of the fund or the underlying fund. It is listed beginning with the highest weighting to the lowest. The holdings may change due to ongoing portfolio transactions. The total number of investments of the (underlying) fund will be listed at the bottom of this section. If you would like more current information, please refer to our website at www.manulifeim.ca.
 - **Investment Segmentation:** This pie chart represents the breakdown of the fund's investment portfolio by investment type.
- **15. Are there any guarantees?** This states that guarantees are provided under this contract.
- **16. Who is this fund for?** This states a general description of the type of investor the fund would be suitable for.

17. How has the fund performed?

- Average Return: This states how much a \$1,000 investment in the fund would be worth when the most basic guarantee option was chosen and the average annual return as a percentage for the years shown. For any fund with less than one-year history, the information is not provided due to insufficient segregated fund history.
- **Year by Year Returns:** This chart shows you the fund's annual performance. Each bar shows in percentage terms how much an investment made on January 1 would have changed by December 31 in that same year. For any fund with less than one-year history, the graph is not provided due to insufficient segregated fund history.
- 18. How risky is it? The risk rating measures a fund's fluctuation in monthly returns. A fund with high risk has experienced larger fluctuations of monthly returns than a fund with low risk. While higher risk funds may be more volatile in the short term, over the long term (10 years or more) a higher risk fund will generally earn more than a lower risk investment. Generally, the greater the return you want to earn on your investments, the greater risk you have to assume. This increased gain is what investors expect in exchange for assuming the higher risk of these volatile investments. You can use the overall risk rating for each investment option to choose the investments that fit with your investment strategy.
- **19. How much does it cost?** This describes the fees and expenses to buy, own and sell units of the fund.
 - Sales Charges: This shows the percentage amount of any sales charge options and a description for each of how they work.
 - **Ongoing fund expenses:** This describes the MER for the fund and any additional charges for different guarantee options.
 - Fund Fee Rate (will only be displayed if applicable): This is a separate guarantee fee applicable to specific products and/or Series.
 - Trailing commission: This describes the ongoing commission paid to your advisor while you hold the fund.
- **20. What if I change my mind?:** This section outlines details on when you can change your mind and what to do if you change your mind.
- **21. Objective and Strategy:** This section describes the investment objective and strategy of the segregated fund. For segregated funds that invest directly in an underlying fund, please see the underlying fund Prospectus (available on request) for the complete objective and strategy of the underlying fund.
- 22. Information specific to Elite/F-Class/Professional Service Fee/Platinum sales charge options: Some products may have alternative sales charge options that offer reduced fees. These sales charge options will be included in this section, which will outline any of the fund related information that differs from the standard sales charge options of the fund (listed on pages 1 and 2 of each Fund Facts).

Manulife Investment Management

Performance as at December 31, 2019

Fund Facts — GIF Select

Manulife Bond GIF Select

Quick Facts

Date Fund Available: October 2010
Date Fund Created: October 2010

Underlying Fund Manager: Manulife Investment Management Limited
Total Units Outstanding: 16,718,581

Total Fund Value: \$185,627,348
Portfolio Turnover Rate: 8.17%

Guarantee option	9	Minimum investment (\$)	10	MER (%)	11	Management fee (%)	12	Net asset value per unit (\$)	13	Units outstanding
InvestmentPlus		2,500		2.11		1.62		11.7906		1,868,672
IncomePlus		25,000		2.12		1.62		11.0970		106,010
EstatePlus		10,000		2.11		1.62		11.7906		381,764

Contracts opened on or after October 28, 2013 will not have access to funds in the IncomePlus Series unless it is a sale resulting from a transfer from an existing contract that holds the IncomePlus Series. EstatePlus Series only available to clients with GIF Select contracts opened on or before May 13, 2016. For information on F-Class and Elite sales charge options, refer to page 3.

What does the fund invest in?

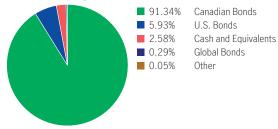
This Segregated Fund invests in the Manulife Bond Fund. The underlying mutual fund invests primarily in Canadian fixed income investments.

Top 10 investments (of the underlying fund)

Total	21.98%
United States Treasury Bill, 2.625%, 2/15/2029	1.02%
Gov. of Canada, 3.5%, 12/1/2045	1.04%
Province of Ontario, 2.3%, 9/8/2024	1.11%
Province of Ontario, 2.70%, 6/2/2029	1.23%
Province of Quebec, 3.5%, 12/1/2045	1.36%
Province of Ontario, 2.9%, 6/2/2049	1.48%
Canada Housing Trust No.1, 2.35%, 6/15/2027	1.49%
Gov. of Canada, 2.25%, 06/01/2029	1.60%
Gov. of Canada, 2.75%, 12/1/2048	5.32%
Province of Ontario, 2.6%, 6/2/2025	6.33%

Total investments: 448

Investment Segmentation



Are there any guarantees?

This fund is being offered under an insurance contract. It comes with guarantees that may protect your investment if the markets go down. The MER includes a separate insurance fee that is charged for the guarantees. For details, please refer to the Information Folder and Contract.

How has the fund performed?

This section tells you how the fund has performed over the past 9 years for a contractholder who has chosen InvestmentPlus Series. Returns are after the MER has been deducted.

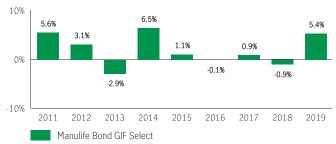
It's important to note that this doesn't tell you how the fund will perform in the future. Also, your actual return will depend on the guarantee option and sales charge option you choose and on your personal tax situation.

Average return

A person who invested \$1,000 in the fund and chose the InvestmentPlus Series on October 18, 2010 has \$1,179.06 on December 31, 2019. This works out to an average of 1.81% per year.

Year-by-year returns Any values close to zero may not be visible.

This chart shows how the fund has performed in each of the past 9 years for a contractholder who chose the InvestmentPlus Series. In the last 9 years the fund was up in value 6 years and down in value 3 years.



For illustration purposes only. Actual segregated fund performance could be expected to vary and will depend on the guarantee option you choose.

How risky is it?

The value of your investments can go down. Please see the Information Folder for further details.

Low	Low to Medium	Medium	Medium to High	High

Who is this fund for?

This fund may be right for a person seeking interest income with an emphasis on capital preservation.

19

How much does it cost?

The following tables show the fees and expenses you could pay to invest in or sell units of the fund, and will depend on the guarantee option and sales charge option you choose. The ongoing fees and expenses are different for each guarantee option.

1. Sales Charges

Sales charge option	What you pay			How it works
Front End Sales Charge	Up to 5.0% of the amount you invest		You and your advisor decide on The initial sales charge is deduced.	the rate cted from the amount you invest. It is paid as a commission
Deferred Sales Charge (DSC)	If you sell within: 1 years of buying 2 years of buying 3 years of buying 4 years of buying 5 years of buying 6 years of buying 7 years of buying After 7 years	% 5.50 5.00 5.00 4.00 4.00 3.00 2.00 0.00	When you invest, Manulife pays a commission of 2.5%. Any sales charge you pay goes to Manulife.	The sales charge is deducted from the amount you sell You can sell up to 10% (20% for RRIF tax types) of your units each year without paying a sales charge You can switch to units of other funds within the same guarantee option and sales charge option without paying any sales charge. The sales charge schedule will be based on the date you invest in your first fund
Low Load Sales Charge	If you sell within: 1 year of buying 2 years of buying 3 years of buying After 3 years	% 2.50 2.00 1.50 0.00	When you invest, Manulife pays a commission of 1.0%. Any sales charge you pay goes to Manulife.	
No Load Sales Charge	There are no charges to you.			commission of up to 3.0%. If you sell units within the first 4 advisor may have to return a portion of the commission to

2. Ongoing Fund Expenses

The management expense ratio (MER) includes the management fee and operating expenses of the fund and, if applicable, any underlying fund(s). The MER includes the insurance cost for the guarantee. You don't pay these expenses directly. Additional fees will apply to the IncomePlus and EstatePlus guarantee options and are paid out of the contract each year. The fund fee rate for this fund is a Level 1. MERs and guarantee fees affect you because they reduce the return you get on your investment. For details about how the guarantees work, see your Information Folder and Contract.

Guarantee option	MER (Annual rate as a % of the fund value)	Management fee (%)	Fund fee rate (%)
InvestmentPlus	2.11	1.62	_
IncomePlus	2.12	1.62	0.55
EstatePlus	2.11	1.62	0.25

Trailing commission

Manulife pays a trailing commission of up to 0.50% of the value of your investments each year for as long as you own the fund. It is for the services and advice your advisor provides to you. The trailing commission is paid out of the management fee. You don't pay these expenses directly. The rate depends on the sales charge option you choose.

3. Other Fees

Trading Fees apply to all guarantee options and sales charge options and are paid to Manulife.

Fee	What you pay			
Frequent Trading Fee 2% of the value of units you trade for switches exceeding 5 per year.				
Early Withdrawal Fee 2% of the value of units you sell or transfer within 90 days of buying them.				
Small Policy Fee	\$100 annual fee is applied to IncomePlus with a GWB Benefit Base that is below the initial deposit minimum. It is also applied to EstatePlus with a Death Benefit Guarantee that is below the initial deposit minimum.			

20

What if I change my mind?

You can change your mind about your investment in a fund within two business days of the earlier of the date you received confirmation or five business days after it is mailed. You can also change your mind about subsequent transactions you make under the contract within two business days of the earlier of the date you received confirmation or five business days after it is mailed. In this case, the right to cancel only applies to the new transaction.

Objective and Strategy

Unless otherwise noted, the investment objective of the underlying fund is the same or substantially similar as the segregated fund objective. Refer to the underlying fund Prospectus for complete objective and strategy of the underlying fund.

Objective: The Fund seeks to earn the highest level of income consistent with the preservation of capital with some capital appreciation by investing primarily in bonds and debentures of various terms issued or guaranteed by Canadian federal, provincial or municipal governments or corporations.

Strategy: This Fund will invest in units of the underlying mutual fund or a substantially similar fund.

Information specific to Elite and F-Class sales charge options

Elite

This section shows the information specific to the Elite sales charge option of this fund. When investing a minimum of \$1 million dollars you may qualify for Elite pricing which offers a lower management expense ratio than other sales charge options in the same product.

What you pay

- For the Front-end sales charge option, you pay up to 3.0% of the amount you invest.
- For the Back-end and Low-load sales charge options, refer to the sales charge table on page 2 for details.
- These are separate fees in addition to the MER.

Guarantee option	Minimum investment (\$)	MER (%)	Management fee (%)	Net asset value per unit (\$)	Units outstanding
InvestmentPlus	1,000,000	1.54	1.24	12.3835	110,030
IncomePlus	1,000,000	1.62	1.33	11.5308	11
EstatePlus	1,000,000	1.54	1.24	12.3835	39,201

F-Class

This section shows the information specific to the F-Class sales charge option of this fund. Funds in the F-Class sales charge option are available for investors who have feebased or wrap accounts with their dealer.

What you pay

- $\bullet\,$ Sales charges are generally negotiated between you and your dealer
- Collection of these fees will occur within the dealer account and not from the contract
- . These are separate fees in addition to the MER

Guarantee option	Minimum investment (\$)	MER (%)	Management fee (%)	Net asset value per unit (\$)	Units outstanding
InvestmentPlus	2,500	1.29	0.95	12.4170	24,938
IncomePlus	25,000	1.29	1.13	11.6586	11
EstatePlus	10,000	1.29	0.95	12.4170	_

For more information

This summary may not contain all the information you need. Please read the Information Folder and Contract or you may contact us at:

Manulife

500 King Street North, Waterloo ON N2J4C6 www.manulifeim.ca

Canada, Outside of Quebec 1-888-790-4387 Quebec & French Business 1-800-355-6776

Manulife Strategic Income GIF Select

Effective June 1, 2023 or thereabout, the deferred and low load sales charge options, where offered, will no longer be available for purchase and subsequent deposit.

Ouick Facts

Date Fund Available: October 2009 Underlying Fund Manager: Manulife Investment Management Limited

Total Fund Value: \$560,103,516

Date Fund Created: April 2006 Portfolio Turnover Rate: 4.45%

Guarantee option	Minimum investment (\$)	MER (%)	Management fee (%)	Net asset value per unit (\$)	Units outstanding
InvestmentPlus	2,500	2.25	1.74	14.9404	22,651,805

Contracts opened on or after October 28, 2013 will not have access to funds in the IncomePlus Series unless it is a sale resulting from a transfer from an existing contract that holds the IncomePlus Series. EstatePlus Series is only available to clients with GIF Select contracts opened on or before May 13, 2016. For information on Elite and F-Class sales charge options, refer to page 3.

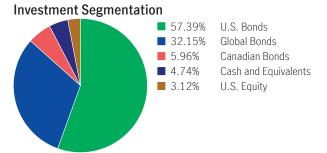
What does the fund invest in?

This segregated fund has a "fund-of-fund" structure and invests into the Manulife Strategic Income Fund. The underlying mutual fund trust holds primarily foreign fixed income investments.

Top 10 investments (of the underlying fund)

p =	
United States Treasury Note, 1.88%, 2/15/2032	2.25%
United States Treasury Note, 2.88%, 5/15/2032	2.16%
United States Treasury Note, 3%, 2/15/2049	1.20%
United States Treasury Note, 2.75%, 8/15/2032	1.06%
United States Treasury Note, 3%, 8/15/2052	1.01%
Skymiles Ip Ltd., 4.75%, 10/20/2028	0.97%
Japan, 0.1%, 12/20/2023	0.94%
Korea (the Republic of), 2.38%, 3/10/2027	0.90%
LIFE 2022-BMR2 Mortgage Trust, 5/15/2039	0.82%
NextEra Energy Inc. Corporate Unit, 6.926%, 9/1/2025	0.76%
Total	12 07%

Total investments: 514



Are there any guarantees?

This fund is being offered under an insurance contract. It comes with guarantees that may protect your investment if the markets go down. The MER includes a separate insurance fee that is charged for the guarantees. For details, please refer to the Information Folder and Contract.

How has the fund performed?

This section tells you how the fund has performed over the past 10 years for a contractholder who has chosen InvestmentPlus Series. Returns are after the MER has been deducted.

It's important to note that this doesn't tell you how the fund will perform in the future.

Also, your actual return will depend on the guarantee option and sales charge option you choose and on your personal tax situation.

Average return

A person who invested \$1,000 in the fund and chose the InvestmentPlus Series 10 years ago has \$1,217.20 on December 31, 2022. This works out to an average of 1.99% per year.

Year-by-year returns Any values close to zero may not be visible.

This chart shows how the fund has performed in each of the past 10 years for a contractholder who chose the InvestmentPlus Series. In the last 10 years the fund was up in value 7 years and down in value 3 years.



For illustration purposes only. Actual segregated fund performance could be expected to vary and will depend on the guarantee option you choose.

How risky is it?

The value of your investments can go down. Please see the Information Folder for further details.



Who is this fund for?

This fund may be right for a person seeking interest income with an emphasis on capital preservation.

The following tables show the fees and expenses you could pay to invest in or sell units of the fund, and will depend on the guarantee option and sales charge option you choose. The ongoing fees and expenses are different for each guarantee option.

1. Sales Charges

Sales charge option	What you pay		How it works
Front End Sales Charge	Up to 5.0% of the amount you invest		You and your advisor decide on the rate The initial sales charge is deducted from the amount you invest. It is paid as a commission
Deferred Sales Charge (DSC) *	If you sell within: 1 year of buying 2 years of buying 3 years of buying 4 years of buying 5 years of buying 6 years of buying 7 years of buying After 7 years	% 5.50 5.00 5.00 4.00 4.00 3.00 2.00 0.00	The sales charge is deducted from the amount you sell You can sell up to 10% (20% for RRIF tax types) of your units each year without paying a sales charge You can switch to units of other funds within the same guarantee option and sales charge option without paying any sales charge. The sales charge schedule will be based on the date you invest in your first fund Any sales charge you pay goes to Manulife
Low Load Sales Charge *	If you sell within: 1 year of buying 2 years of buying 3 years of buying After 3 years	% 2.50 2.00 1.50 0.00	
No Load Sales Charge	There are no charges to you.		When you invest, Manulife pays a commission of up to 3.0%. Your servicing advisor may have to return a portion of the commission to Manulife if you sell units within the first 2 or 4 years from deposit, depending on the applicable chargeback schedule.

^{*} Back-end and low-load sales charge options no longer allow new deposits, subsequent deposits, new or existing PACs or switches in from other sales charge options. Switches within the same sales charge option are permitted. Existing investments in these sales charge options will remain invested and the existing sales charge schedule will apply to any withdrawals.

2. Ongoing Fund Expenses

The management expense ratio (MER) includes the management fee and operating expenses of the fund and, if applicable, any underlying fund(s). The MER includes the insurance cost for the guarantee. You don't pay these expenses directly. MERs and guarantee fees affect you because they reduce the return you get on your investment. For details about how the guarantees work, see your Information Folder and Contract.

Guarantee option	MER (Annual rate as a % of	Management fee	Fund fee
	the fund value)	(%)	rate (%)
InvestmentPlus	2.25	1.74	_

Trailing commission

Manulife pays a trailing commission of up to 0.50% of the value of your investments each year for as long as you own the fund. It is for the services and advice your advisor provides to you. The trailing commission is paid out of the management fee. You don't pay these expenses directly. The rate depends on the sales charge option you choose.

3. Other Fees

Trading Fees apply to all guarantee options and sales charge options and are paid to Manulife.

Fee	What you pay		
Frequent Trading Fee	2% of the value of units you trade for switches exceeding 5 per year.		
Early Withdrawal Fee	2% of the value of units you sell or transfer within 90 days of buying them.		

What if I change my mind?

You can change your mind about your investment in a fund within two business days of the earlier of the date you received confirmation or five business days after it is mailed. You can also change your mind about subsequent transactions you make under the contract within two business days of the earlier of the date you received confirmation or five business days after it is mailed. In this case, the right to cancel only applies to the new transaction.

Unless otherwise noted, the investment objective of the underlying fund is the same or substantially similar as the segregated fund objective. Refer to the underlying fund Prospectus and/or the Investment Policy Statement (IPS) for the complete objective and strategy of the underlying fund.

Objective: This Fixed Income Fund aims to generate income with an emphasis on capital preservation. This Fund invests primarily in government and corporate debt securities from developed and emerging markets. It also invests in U.S. government and agency securities and high yield bonds. The Fund may also invest in preferred shares and other types of debt securities.

Strategy: This Fund will invest in units of the underlying mutual fund or a substantially similar fund.

Information specific to Elite and F-Class sales charge options

Elite (available only to GIF Select InvestmentPlus contracts opened on or before October 3, 2014)

This section shows the information specific to the Elite sales charge option of this fund. When investing a minimum of \$1 million dollars you may qualify for Elite pricing which offers a lower management expense ratio than other sales charge options in the same product.

What you pay

- For the Elite front-end sales charge option, you pay up to 3.0% of the amount you invest.
- For the Elite back-end and Elite low-load sales charge options, refer to the sales charge table on page 2 for details.
- These are separate fees in addition to the MER.

Guarantee option	Minimum investment (\$)	MER (%)	Management fee (%)	Net asset value per unit (\$)	Units outstanding
InvestmentPlus	1,000,000	1.71	1.33	14.3437	388,022

F-Class

This section shows the information specific to the F-Class sales charge option of this fund. Funds in the F-Class sales charge option are available for investors who have feebased or wrap accounts with their dealer.

What you pay

- · Sales charges are generally negotiated between you and your dealer
- Collection of these fees will occur within the dealer account and not from the contract
- $\bullet\,$ These are separate fees in addition to the MER

Guarantee option	Minimum investment (\$)	MER (%)	Management fee (%)	Net asset value per unit (\$)	Units outstanding
InvestmentPlus	2,500	1.58	1.19	14.5898	56,386

For more information

This summary may not contain all the information you need. Please read the Information Folder and Contract or you may contact us at:

Manulife

500 King Street North, Waterloo ON N2J4C6 www.manulifeim.ca Canada, Outside of Quebec 1-888-790-4387 Ouebec & French Business 1-800-355-6776

Manulife Strategic Investment Grade Global Bond GIF Select

Effective June 1, 2023 or thereabout, the deferred and low load sales charge options, where offered, will no longer be available for purchase and subsequent deposit.

Ouick Facts

Date Fund Available: April 2015 Underlying Fund Manager: Manulife Investment Management Limited Total Fund Value: \$2,625,808

Date Fund Created: April 2015 Total Units Outstanding: 262,975 Portfolio Turnover Rate: 21.93%

Guarantee option	Minimum investment (\$)	MER (%)	Management fee (%)	Net asset value per unit (\$)	Units outstanding
InvestmentPlus	2,500	2.22	1.36	9.9694	210,622

Contracts opened on or after October 28, 2013 will not have access to funds in the IncomePlus Series unless it is a sale resulting from a transfer from an existing contract that holds the IncomePlus Series. EstatePlus Series is only available to clients with GIF Select contracts opened on or before May 13, 2016. For information on Elite and F-Class sales charge options, refer to page 3.

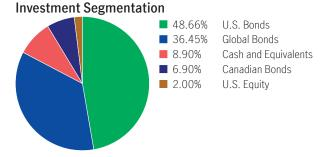
What does the fund invest in?

This segregated fund has a "fund-of-fund" structure and invests into the Manulife Strategic Investment Grade Global Bond Fund. The underlying mutual fund trust holds primarily foreign fixed income investments.

Top 10 investments (of the underlying fund)

10p = 000t(01 t)	
United States Treasury Note, 1.88%, 2/15/2032	2.40%
United States Treasury Note, 2.88%, 5/15/2032	1.68%
HM Treasury, 0.13%, 1/31/2024	1.65%
Singapore, 2.38%, 6/1/2025	1.29%
United States Treasury Note, 2.38%, 2/15/2042	1.07%
United States Treasury Note, 2.75%, 8/15/2032	1.05%
Japan, 0.1%, 6/20/2026	1.04%
Skymiles Ip Ltd., 4.75%, 10/20/2028	1.03%
Denmark, 1.75%, 11/15/2025	1.03%
United States Treasury Note, 3%, 8/15/2052	0.98%
Total	13.22%

Total investments: 377



Are there any guarantees?

This fund is being offered under an insurance contract. It comes with guarantees that may protect your investment if the markets go down. The MER includes a separate insurance fee that is charged for the guarantees. For details, please refer to the Information Folder and Contract.

How has the fund performed?

This section tells you how the fund has performed over the past 7 years for a contractholder who has chosen InvestmentPlus Series. Returns are after the MER has been deducted.

It's important to note that this doesn't tell you how the fund will perform in the future.

Also, your actual return will depend on the guarantee option and sales charge option you choose and on your personal tax situation.

Average return

A person who invested \$1,000 in the fund and chose the InvestmentPlus Series on April 30, 2015 has \$996.94 on December 31, 2022. This works out to an average of -0.04% per year.

Year-by-year returns Any values close to zero may not be visible.

This chart shows how the fund has performed in each of the past 7 years for a contractholder who chose the InvestmentPlus Series. In the last 7 years the fund was up in value 4 years and down in value 3 years.



For illustration purposes only. Actual segregated fund performance could be expected to vary and will depend on the guarantee option you choose.

How risky is it?

The value of your investments can go down. Please see the Information Folder for further details.



Who is this fund for?

This fund may be right for a person seeking a balance of growth and interest income and who is comfortable with the ups and downs of the bond market.

The following tables show the fees and expenses you could pay to invest in or sell units of the fund, and will depend on the guarantee option and sales charge option you choose. The ongoing fees and expenses are different for each guarantee option.

1. Sales Charges

Sales charge option	What you pay		How it works
Front End Sales Charge	Up to 5.0% of the amount you invest		You and your advisor decide on the rate The initial sales charge is deducted from the amount you invest. It is paid as a commission
Deferred Sales Charge (DSC) *	If you sell within: 1 year of buying 2 years of buying 3 years of buying 4 years of buying 5 years of buying 6 years of buying 7 years of buying After 7 years	% 5.50 5.00 5.00 4.00 4.00 3.00 2.00 0.00	The sales charge is deducted from the amount you sell You can sell up to 10% (20% for RRIF tax types) of your units each year without paying a sales charge You can switch to units of other funds within the same guarantee option and sales charge option without paying any sales charge. The sales charge schedule will be based on the date you invest in your first fund Any sales charge you pay goes to Manulife
Low Load Sales Charge *	If you sell within: 1 year of buying 2 years of buying 3 years of buying After 3 years	% 2.50 2.00 1.50 0.00	
No Load Sales Charge	There are no charges to you.		When you invest, Manulife pays a commission of up to 3.0%. Your servicing advisor may have to return a portion of the commission to Manulife if you sell units within the first 2 or 4 years from deposit, depending on the applicable chargeback schedule.

^{*} Back-end and low-load sales charge options no longer allow new deposits, subsequent deposits, new or existing PACs or switches in from other sales charge options. Switches within the same sales charge option are permitted. Existing investments in these sales charge options will remain invested and the existing sales charge schedule will apply to any withdrawals.

2. Ongoing Fund Expenses

The management expense ratio (MER) includes the management fee and operating expenses of the fund and, if applicable, any underlying fund(s). The MER includes the insurance cost for the guarantee. You don't pay these expenses directly. MERs and guarantee fees affect you because they reduce the return you get on your investment. For details about how the guarantees work, see your Information Folder and Contract.

Guarantee option	MER (Annual rate as a % of	Management fee	Fund fee
	the fund value)	(%)	rate (%)
InvestmentPlus	2.22	1.36	_

Trailing commission

Manulife pays a trailing commission of up to 0.50% of the value of your investments each year for as long as you own the fund. It is for the services and advice your advisor provides to you. The trailing commission is paid out of the management fee. You don't pay these expenses directly. The rate depends on the sales charge option you choose.

3. Other Fees

Trading Fees apply to all guarantee options and sales charge options and are paid to Manulife.

Fee	What you pay		
Frequent Trading Fee	2% of the value of units you trade for switches exceeding 5 per year.		
Early Withdrawal Fee	2% of the value of units you sell or transfer within 90 days of buying them.		

What if I change my mind?

You can change your mind about your investment in a fund within two business days of the earlier of the date you received confirmation or five business days after it is mailed. You can also change your mind about subsequent transactions you make under the contract within two business days of the earlier of the date you received confirmation or five business days after it is mailed. In this case, the right to cancel only applies to the new transaction.

Unless otherwise noted, the investment objective of the underlying fund is the same or substantially similar as the segregated fund objective. Refer to the underlying fund Prospectus and/or the Investment Policy Statement (IPS) for the complete objective and strategy of the underlying fund.

Objective: The Fund seeks to provide income with an emphasis on capital preservation by investing primarily in investment-grade government and corporate debt securities from developed and emerging markets globally.

Strategy: This Fund will invest in units of the underlying mutual fund or a substantially similar fund.

Information specific to Elite and F-Class sales charge options

Elite (available only to GIF Select InvestmentPlus contracts opened on or before October 3, 2014)

This section shows the information specific to the Elite sales charge option of this fund. When investing a minimum of \$1 million dollars you may qualify for Elite pricing which offers a lower management expense ratio than other sales charge options in the same product.

What you pay

- For the Elite front-end sales charge option, you pay up to 3.0% of the amount you invest.
- For the Elite back-end and Elite low-load sales charge options, refer to the sales charge table on page 2 for details.
- These are separate fees in addition to the MER.

Guarantee option	Minimum investment (\$)	MER (%)	Management fee (%)	Net asset value per unit (\$)	Units outstanding
InvestmentPlus	1,000,000	1.73	0.90	10.4667	86

F-Class

This section shows the information specific to the F-Class sales charge option of this fund. Funds in the F-Class sales charge option are available for investors who have feebased or wrap accounts with their dealer.

What you pay

- Sales charges are generally negotiated between you and your dealer
- Collection of these fees will occur within the dealer account and not from the contract
- These are separate fees in addition to the MER

Guarantee option	Minimum investment (\$)	MER (%)	Management fee (%)	Net asset value per unit (\$)	Units outstanding
InvestmentPlus	2,500	1.45	0.90	10.5211	10,662

For more information

This summary may not contain all the information you need. Please read the Information Folder and Contract or you may contact us at:

Manulife

500 King Street North, Waterloo ON N2J4C6 www.manulifeim.ca Canada, Outside of Quebec 1-888-790-4387

Quebec & French Business 1-800-355-6776

Manulife Balanced Portfolio GIF Select

Effective June 1, 2023 or thereabout, the deferred and low load sales charge options, where offered, will no longer be available for purchase and subsequent deposit.

Ouick Facts

Date Fund Available: May 2017 Underlying Fund Manager: Manulife Investment Management Limited Total Fund Value: \$582,275,905

Date Fund Created: May 2017 Total Units Outstanding: 50,513,183 Portfolio Turnover Rate: 5.08%

Guarantee option	Minimum investment (\$)	MER (%)	Management fee (%)	Net asset value per unit (\$)	Units outstanding
InvestmentPlus	2,500	2.73	2.35	11.3952	26,225,137

Contracts opened on or after October 28, 2013 will not have access to funds in the IncomePlus Series unless it is a sale resulting from a transfer from an existing contract that holds the IncomePlus Series. EstatePlus Series is only available to clients with GIF Select contracts opened on or before May 13, 2016. For information on Elite and F-Class sales charge options, refer to page 3.

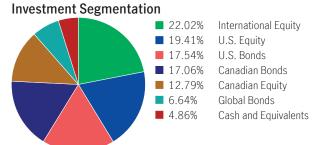
What does the fund invest in?

This segregated fund has a "fund-of-fund" structure and invests into the Manulife Balanced Portfolio. The underlying mutual fund trust holds primarily securities of funds and/or ETFs which in turn invest in domestic and global equity securities and/or domestic and global fixed income securities.

Top 10 investments (of the underlying fund)

Manulife Strategic Income Fund	11.69%
Manulife Bond Fund	8.89%
Manulife World Investment Fund	8.81%
Manulife U.S. All Cap Equity Fund	7.68%
Manulife Corporate Bond Fund	7.17%
Manulife Fundamental Equity Fund	6.37%
Manulife Dividend Income Fund	6.37%
Manulife Global Dividend Fund	5.88%
Manulife Global Unconstrained Bond Fund	5.44%
Manulife Multifactor Canadian Large Cap	5.28%
Total	73 58%

Total investments: 24



Are there any guarantees?

This fund is being offered under an insurance contract. It comes with guarantees that may protect your investment if the markets go down. The MER includes a separate insurance fee that is charged for the guarantees. For details, please refer to the Information Folder and Contract.

How has the fund performed?

This section tells you how the fund has performed over the past 5 years for a contractholder who has chosen InvestmentPlus Series. Returns are after the MER has been deducted.

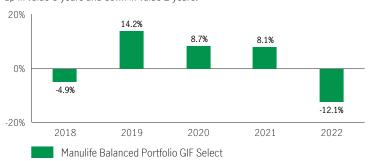
It's important to note that this doesn't tell you how the fund will perform in the future. Also, your actual return will depend on the guarantee option and sales charge option you choose and on your personal tax situation.

Average return

A person who invested \$1,000 in the fund and chose the InvestmentPlus Series on May 19, 2017 has \$1,139.59 on December 31, 2022. This works out to an average of 2.35% per year.

Year-by-year returns Any values close to zero may not be visible.

This chart shows how the fund has performed in each of the past 5 years for a contractholder who chose the InvestmentPlus Series. In the last 5 years the fund was up in value 3 years and down in value 2 years.



For illustration purposes only. Actual segregated fund performance could be expected to vary and will depend on the guarantee option you choose.

How risky is it?

The value of your investments can go down. Please see the Information Folder for further details.



Who is this fund for?

This fund may be right for people seeking a combination of growth and some income through a diversified portfolio of Canadian and global equity and fixed income securties. They prefer a low to medium level of investment risk.

The following tables show the fees and expenses you could pay to invest in or sell units of the fund, and will depend on the guarantee option and sales charge option you choose. The ongoing fees and expenses are different for each guarantee option.

1. Sales Charges

Sales charge option	What you pay		How it works
Front End Sales Charge	Up to 5.0% of the amount you invest		You and your advisor decide on the rate The initial sales charge is deducted from the amount you invest. It is paid as a commission
Deferred Sales Charge (DSC) *	If you sell within: 1 year of buying 2 years of buying 3 years of buying 4 years of buying 5 years of buying 6 years of buying 7 years of buying After 7 years	% 5.50 5.00 5.00 4.00 4.00 3.00 2.00 0.00	The sales charge is deducted from the amount you sell You can sell up to 10% (20% for RRIF tax types) of your units each year without paying a sales charge You can switch to units of other funds within the same guarantee option and sales charge option without paying any sales charge. The sales charge schedule will be based on the date you invest in your first fund Any sales charge you pay goes to Manulife
Low Load Sales Charge *	If you sell within: 1 year of buying 2 years of buying 3 years of buying After 3 years	% 2.50 2.00 1.50 0.00	
No Load Sales Charge	There are no charges to you.		When you invest, Manulife pays a commission of up to 3.0%. Your servicing advisor may have to return a portion of the commission to Manulife if you sell units within the first 2 or 4 years from deposit, depending on the applicable chargeback schedule.

^{*} Back-end and low-load sales charge options no longer allow new deposits, subsequent deposits, new or existing PACs or switches in from other sales charge options. Switches within the same sales charge option are permitted. Existing investments in these sales charge options will remain invested and the existing sales charge schedule will apply to any withdrawals.

2. Ongoing Fund Expenses

The management expense ratio (MER) includes the management fee and operating expenses of the fund and, if applicable, any underlying fund(s). The MER includes the insurance cost for the guarantee. You don't pay these expenses directly. MERs and guarantee fees affect you because they reduce the return you get on your investment. For details about how the guarantees work, see your Information Folder and Contract.

Guarantee option	MER (Annual rate as a % of	Management fee	Fund fee
	the fund value)	(%)	rate (%)
InvestmentPlus	2.73	2.35	_

Trailing commission

Manulife pays a trailing commission of up to 1.00% of the value of your investments each year for as long as you own the fund. It is for the services and advice your advisor provides to you. The trailing commission is paid out of the management fee. You don't pay these expenses directly. The rate depends on the sales charge option you choose.

3. Other Fees

Trading Fees apply to all guarantee options and sales charge options and are paid to Manulife.

Fee	What you pay	
Frequent Trading Fee 2% of the value of units you trade for switches exceeding 5 per year.		
Early Withdrawal Fee 2% of the value of units you sell or transfer within 90 days of buying them.		

What if I change my mind?

You can change your mind about your investment in a fund within two business days of the earlier of the date you received confirmation or five business days after it is mailed. You can also change your mind about subsequent transactions you make under the contract within two business days of the earlier of the date you received confirmation or five business days after it is mailed. In this case, the right to cancel only applies to the new transaction.

Unless otherwise noted, the investment objective of the underlying fund is the same or substantially similar as the segregated fund objective. Refer to the underlying fund Prospectus and/or the Investment Policy Statement (IPS) for the complete objective and strategy of the underlying fund.

Objective: This Global Balanced Portfolio aims to provide a combination of long-term capital appreciation with a secondary focus on income generation. The Portfolio seeks to accomplish its objective by primarily investing in securities of Underlying Funds and/or ETFs. These Underlying Funds and/or ETFs generally invest in domestic and global equity securities and/or domestic and global fixed income securities.

Strategy: This Fund will invest in units of the underlying mutual fund or a substantially similar fund.

Information specific to Elite and F-Class sales charge options

Elite (available only to GIF Select InvestmentPlus contracts opened on or before October 3, 2014)

This section shows the information specific to the Elite sales charge option of this fund. When investing a minimum of \$1 million dollars you may qualify for Elite pricing which offers a lower management expense ratio than other sales charge options in the same product.

What you pay

- For the Elite front-end sales charge option, you pay up to 3.0% of the amount you invest.
- For the Elite back-end and Elite low-load sales charge options, refer to the sales charge table on page 2 for details.
- These are separate fees in addition to the MER.

Guarantee option	Minimum investment (\$)	MER (%)	Management fee (%)	Net asset value per unit (\$)	Units outstanding
InvestmentPlus	1,000,000	2.15	1.83	11.6970	10

F-Class

This section shows the information specific to the F-Class sales charge option of this fund. Funds in the F-Class sales charge option are available for investors who have feebased or wrap accounts with their dealer.

What you pay

- · Sales charges are generally negotiated between you and your dealer
- Collection of these fees will occur within the dealer account and not from the contract
- $\bullet\,$ These are separate fees in addition to the MER

Guarantee option	Minimum investment (\$)	MER (%)	Management fee (%)	Net asset value per unit (\$)	Units outstanding
InvestmentPlus	2,500	1.61	1.39	12.1515	167,129

For more information

This summary may not contain all the information you need. Please read the Information Folder and Contract or you may contact us at:

Manulife

500 King Street North, Waterloo ON N2J4C6 www.manulifeim.ca Canada, Outside of Quebec 1-888-790-4387 Ouebec & French Business 1-800-355-6776

Manulife Conservative Portfolio GIF Select

Effective June 1, 2023 or thereabout, the deferred and low load sales charge options, where offered, will no longer be available for purchase and subsequent deposit.

Quick Facts

Date Fund Available: May 2017Underlying Fund Manager: Manulife Investment Management LimitedTotal Fund Value: \$365,641,921Date Fund Created: May 2017Total Units Outstanding: 34,438,216Portfolio Turnover Rate: 14.97%

Guarantee option	Minimum investment (\$)	MER (%)	Management fee (%)	Net asset value per unit (\$)	Units outstanding
InvestmentPlus	2,500	2.26	1.94	10.5050	13,718,763

Contracts opened on or after October 28, 2013 will not have access to funds in the IncomePlus Series unless it is a sale resulting from a transfer from an existing contract that holds the IncomePlus Series. EstatePlus Series is only available to clients with GIF Select contracts opened on or before May 13, 2016. For information on Elite and F-Class sales charge options, refer to page 3.

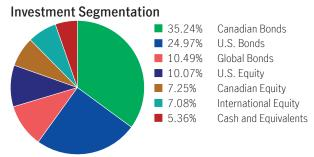
What does the fund invest in?

This segregated fund has a "fund-of-fund" structure and invests into the Manulife Conservative Portfolio. The underlying mutual fund trust holds primarily domestic and global equity securities and/or domestic and global fixed income securities.

Top 10 investments (of the underlying fund)

Manulife Bond Fund	22.76%
Manulife Strategic Income Fund	20.31%
Manulife Corporate Bond Fund	7.65%
Manulife Global Unconstrained Bond Fund	7.21%
Manulife Global Equity Class	6.23%
Manulife U.S. Unconstrained Bond Fund	4.95%
Vanguard Canadian Aggregate Bond Index ETF	4.44%
Manulife Fundamental Equity Fund	3.60%
Manulife Dividend Income Fund	3.60%
Manulife Global Listed Infrastructure Fund	3.58%
Total	84.31%

Total investments: 20



Are there any guarantees?

This fund is being offered under an insurance contract. It comes with guarantees that may protect your investment if the markets go down. The MER includes a separate insurance fee that is charged for the guarantees. For details, please refer to the Information Folder and Contract.

How has the fund performed?

This section tells you how the fund has performed over the past 5 years for a contractholder who has chosen InvestmentPlus Series. Returns are after the MER has been deducted.

It's important to note that this doesn't tell you how the fund will perform in the future.

Also, your actual return will depend on the guarantee option and sales charge option you choose and on your personal tax situation.

Average return

A person who invested \$1,000 in the fund and chose the InvestmentPlus Series on May 19, 2017 has \$1,050.53 on December 31, 2022. This works out to an average of 0.88% per year.

Year-by-year returns Any values close to zero may not be visible.

This chart shows how the fund has performed in each of the past 5 years for a contractholder who chose the InvestmentPlus Series. In the last 5 years the fund was up in value 3 years and down in value 2 years.



For illustration purposes only. Actual segregated fund performance could be expected to vary and will depend on the guarantee option you choose.

How risky is it?

The value of your investments can go down. Please see the Information Folder for further details.



Who is this fund for?

This fund may be right for people seeking capital preservation with a secondary emphasis on generating income and who prefer a low level of investment risk.

The following tables show the fees and expenses you could pay to invest in or sell units of the fund, and will depend on the guarantee option and sales charge option you choose. The ongoing fees and expenses are different for each guarantee option.

1. Sales Charges

Sales charge option	What you pay		How it works
Front End Sales Charge	Up to 5.0% of the amount you invest		You and your advisor decide on the rate The initial sales charge is deducted from the amount you invest. It is paid as a commission
Deferred Sales Charge (DSC) *	If you sell within: 1 year of buying 2 years of buying 3 years of buying 4 years of buying 5 years of buying 6 years of buying 7 years of buying After 7 years	% 5.50 5.00 5.00 4.00 4.00 3.00 2.00 0.00	The sales charge is deducted from the amount you sell You can sell up to 10% (20% for RRIF tax types) of your units each year without paying a sales charge You can switch to units of other funds within the same guarantee option and sales charge option without paying any sales charge. The sales charge schedule will be based on the date you invest in your first fund Any sales charge you pay goes to Manulife
Low Load Sales Charge *	If you sell within: 1 year of buying 2 years of buying 3 years of buying After 3 years	% 2.50 2.00 1.50 0.00	
No Load Sales Charge	There are no charges to you.		When you invest, Manulife pays a commission of up to 3.0%. Your servicing advisor may have to return a portion of the commission to Manulife if you sell units within the first 2 or 4 years from deposit, depending on the applicable chargeback schedule.

^{*} Back-end and low-load sales charge options no longer allow new deposits, subsequent deposits, new or existing PACs or switches in from other sales charge options. Switches within the same sales charge option are permitted. Existing investments in these sales charge options will remain invested and the existing sales charge schedule will apply to any withdrawals.

2. Ongoing Fund Expenses

The management expense ratio (MER) includes the management fee and operating expenses of the fund and, if applicable, any underlying fund(s). The MER includes the insurance cost for the guarantee. You don't pay these expenses directly. MERs and guarantee fees affect you because they reduce the return you get on your investment. For details about how the guarantees work, see your Information Folder and Contract.

Guarantee option	MER (Annual rate as a % of	Management fee	Fund fee
	the fund value)	(%)	rate (%)
InvestmentPlus	2.26	1.94	_

Trailing commission

Manulife pays a trailing commission of up to 1.00% of the value of your investments each year for as long as you own the fund. It is for the services and advice your advisor provides to you. The trailing commission is paid out of the management fee. You don't pay these expenses directly. The rate depends on the sales charge option you choose.

3. Other Fees

Trading Fees apply to all guarantee options and sales charge options and are paid to Manulife.

Fee	What you pay
Frequent Trading Fee	2% of the value of units you trade for switches exceeding 5 per year.
Early Withdrawal Fee	2% of the value of units you sell or transfer within 90 days of buying them.

What if I change my mind?

You can change your mind about your investment in a fund within two business days of the earlier of the date you received confirmation or five business days after it is mailed. You can also change your mind about subsequent transactions you make under the contract within two business days of the earlier of the date you received confirmation or five business days after it is mailed. In this case, the right to cancel only applies to the new transaction.

Unless otherwise noted, the investment objective of the underlying fund is the same or substantially similar as the segregated fund objective. Refer to the underlying fund Prospectus and/or the Investment Policy Statement (IPS) for the complete objective and strategy of the underlying fund.

Objective: This Fixed Income Portfolio seeks to primarily preserve capital with a secondary focus on income. The Portfolio seeks to accomplish its objective by primarily investing in securities of Underlying Funds and/or ETFs which invest in domestic and global fixed income securities and/or domestic and global equity securities.

Strategy: This Fund will invest in units of the underlying mutual fund or a substantially similar fund.

Information specific to Elite and F-Class sales charge options

Elite (available only to GIF Select InvestmentPlus contracts opened on or before October 3, 2014)

This section shows the information specific to the Elite sales charge option of this fund. When investing a minimum of \$1 million dollars you may qualify for Elite pricing which offers a lower management expense ratio than other sales charge options in the same product.

What you pay

- For the Elite front-end sales charge option, you pay up to 3.0% of the amount you invest.
- For the Elite back-end and Elite low-load sales charge options, refer to the sales charge table on page 2 for details.
- These are separate fees in addition to the MER.

Guarantee option	Minimum investment (\$)	MER (%)	Management fee (%)	Net asset value per unit (\$)	Units outstanding
InvestmentPlus	1,000,000	1.70	1.42	10.8577	19,837

F-Class

This section shows the information specific to the F-Class sales charge option of this fund. Funds in the F-Class sales charge option are available for investors who have feebased or wrap accounts with their dealer.

What you pay

- Sales charges are generally negotiated between you and your dealer
- Collection of these fees will occur within the dealer account and not from the contract
- These are separate fees in addition to the MER

Guarantee option	Minimum investment (\$)	MER (%)	Management fee (%)	Net asset value per unit (\$)	Units outstanding
InvestmentPlus	2,500	1.19	1.07	11.1360	222,691

For more information

This summary may not contain all the information you need. Please read the Information Folder and Contract or you may contact us at:

Manulife

500 King Street North, Waterloo ON N2J4C6 www.manulifeim.ca Canada, Outside of Quebec 1-888-790-4387 Quebec & French Business 1-800-355-6776

Manulife Growth Portfolio GIF Select

Effective June 1, 2023 or thereabout, the deferred and low load sales charge options, where offered, will no longer be available for purchase and subsequent deposit.

Ouick Facts

Date Fund Available: May 2017 Underlying Fund Manager: Manulife Investment Management Limited Total Fund Value: \$259,787,179

Date Fund Created: May 2017 Total Units Outstanding: 21,630,155 Portfolio Turnover Rate: 5.72%

Guarantee option	Minimum investment (\$)	MER (%)	Management fee (%)	Net asset value per unit (\$)	Units outstanding
InvestmentPlus	2,500	2.77	2.39	11.8789	11,093,447

Contracts opened on or after October 28, 2013 will not have access to funds in the IncomePlus Series unless it is a sale resulting from a transfer from an existing contract that holds the IncomePlus Series. EstatePlus Series is only available to clients with GIF Select contracts opened on or before May 13, 2016. For information on Elite and F-Class sales charge options, refer to page 3.

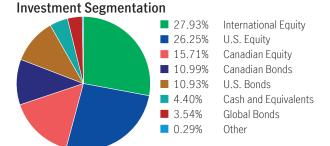
What does the fund invest in?

This segregated fund has a "fund-of-fund" structure and invests into the Manulife Growth Portfolio. The underlying mutual fund trust holds primarily Canadian and foreign equities as well as fixed income investments.

Top 10 investments (of the underlying fund)

Total	65.73%
MIM Global Small Cap Equity Pooled Fund	4.34%
Manulife Emerging Markets Fund	4.56%
Manulife Global Unconstrained Bond Fund	5.04%
Manulife Multifactor Canadian Large Cap	5.44%
Manulife Corporate Bond Fund	5.92%
Manulife Global Dividend Fund	6.80%
Manulife Dividend Income Fund	7.08%
Manulife Fundamental Equity Fund	7.11%
Manulife U.S. All Cap Equity Fund	9.23%
Manulife World Investment Fund	10.22%

Total investments: 27



Are there any guarantees?

This fund is being offered under an insurance contract. It comes with guarantees that may protect your investment if the markets go down. The MER includes a separate insurance fee that is charged for the guarantees. For details, please refer to the Information Folder and Contract.

How has the fund performed?

This section tells you how the fund has performed over the past 5 years for a contractholder who has chosen InvestmentPlus Series. Returns are after the MER has been deducted.

It's important to note that this doesn't tell you how the fund will perform in the future.

Also, your actual return will depend on the guarantee option and sales charge option you choose and on your personal tax situation.

Average return

A person who invested \$1,000 in the fund and chose the InvestmentPlus Series on May 19, 2017 has \$1,187.99 on December 31, 2022. This works out to an average of 3.11% per year.

Year-by-year returns Any values close to zero may not be visible.

This chart shows how the fund has performed in each of the past 5 years for a contractholder who chose the InvestmentPlus Series. In the last 5 years the fund was up in value 3 years and down in value 2 years.



For illustration purposes only. Actual segregated fund performance could be expected to vary and will depend on the guarantee option you choose.

How risky is it?

The value of your investments can go down. Please see the Information Folder for further details.



Who is this fund for?

This fund may be right for people seeking long-term growth potential with a greater emphasis on the equity portion of their portfolio through a diversified portfolio of Canadian and global equity and fixed income securities.

The following tables show the fees and expenses you could pay to invest in or sell units of the fund, and will depend on the guarantee option and sales charge option you choose. The ongoing fees and expenses are different for each guarantee option.

1. Sales Charges

Sales charge option	What you pay		How it works
Front End Sales Charge	Up to 5.0% of the amount you invest		You and your advisor decide on the rate The initial sales charge is deducted from the amount you invest. It is paid as a commission
Deferred Sales Charge (DSC) *	If you sell within: 1 year of buying 2 years of buying 3 years of buying 4 years of buying 5 years of buying 6 years of buying 7 years of buying After 7 years	% 5.50 5.00 5.00 4.00 4.00 3.00 2.00 0.00	The sales charge is deducted from the amount you sell You can sell up to 10% (20% for RRIF tax types) of your units each year without paying a sales charge You can switch to units of other funds within the same guarantee option and sales charge option without paying any sales charge. The sales charge schedule will be based on the date you invest in your first fund Any sales charge you pay goes to Manulife
Low Load Sales Charge *	If you sell within: 1 year of buying 2 years of buying 3 years of buying After 3 years	% 2.50 2.00 1.50 0.00	
No Load Sales Charge	There are no charges to you.		When you invest, Manulife pays a commission of up to 3.0%. Your servicing advisor may have to return a portion of the commission to Manulife if you sell units within the first 2 or 4 years from deposit, depending on the applicable chargeback schedule.

^{*} Back-end and low-load sales charge options no longer allow new deposits, subsequent deposits, new or existing PACs or switches in from other sales charge options. Switches within the same sales charge option are permitted. Existing investments in these sales charge options will remain invested and the existing sales charge schedule will apply to any withdrawals.

2. Ongoing Fund Expenses

The management expense ratio (MER) includes the management fee and operating expenses of the fund and, if applicable, any underlying fund(s). The MER includes the insurance cost for the guarantee. You don't pay these expenses directly. MERs and guarantee fees affect you because they reduce the return you get on your investment. For details about how the guarantees work, see your Information Folder and Contract.

Guarantee option	MER (Annual rate as a % of	Management fee	Fund fee
	the fund value)	(%)	rate (%)
InvestmentPlus	2.77	2.39	_

Trailing commission

Manulife pays a trailing commission of up to 1.00% of the value of your investments each year for as long as you own the fund. It is for the services and advice your advisor provides to you. The trailing commission is paid out of the management fee. You don't pay these expenses directly. The rate depends on the sales charge option you choose.

3. Other Fees

Trading Fees apply to all guarantee options and sales charge options and are paid to Manulife.

Fee	What you pay
Frequent Trading Fee	2% of the value of units you trade for switches exceeding 5 per year.
Early Withdrawal Fee	2% of the value of units you sell or transfer within 90 days of buying them.

What if I change my mind?

You can change your mind about your investment in a fund within two business days of the earlier of the date you received confirmation or five business days after it is mailed. You can also change your mind about subsequent transactions you make under the contract within two business days of the earlier of the date you received confirmation or five business days after it is mailed. In this case, the right to cancel only applies to the new transaction.

Unless otherwise noted, the investment objective of the underlying fund is the same or substantially similar as the segregated fund objective. Refer to the underlying fund Prospectus and/or the Investment Policy Statement (IPS) for the complete objective and strategy of the underlying fund.

Objective: This Global Equity Portfolio aims to achieve long-term capital appreciation. The Portfolio seeks to accomplish its objective by primarily investing in securities of Underlying Funds and/or ETFs. These Underlying Funds and/or ETFs generally invest in domestic and global equity securities and/or domestic and global fixed income securities.

Strategy: This Fund will invest in units of the underlying mutual fund or a substantially similar fund.

Information specific to Elite and F-Class sales charge options

Elite (available only to GIF Select InvestmentPlus contracts opened on or before October 3, 2014)

This section shows the information specific to the Elite sales charge option of this fund. When investing a minimum of \$1 million dollars you may qualify for Elite pricing which offers a lower management expense ratio than other sales charge options in the same product.

What you pay

- For the Elite front-end sales charge option, you pay up to 3.0% of the amount you invest.
- For the Elite back-end and Elite low-load sales charge options, refer to the sales charge table on page 2 for details.
- These are separate fees in addition to the MER.

Guarantee option	Minimum investment (\$)	MER (%)	Management fee (%)	Net asset value per unit (\$)	Units outstanding
InvestmentPlus	1,000,000	2.04	1.87	12.4180	10

F-Class

This section shows the information specific to the F-Class sales charge option of this fund. Funds in the F-Class sales charge option are available for investors who have feebased or wrap accounts with their dealer.

What you pay

- · Sales charges are generally negotiated between you and your dealer
- Collection of these fees will occur within the dealer account and not from the contract
- $\bullet\,$ These are separate fees in addition to the MER

Guarantee option	Minimum investment (\$)	MER (%)	Management fee (%)	Net asset value per unit (\$)	Units outstanding
InvestmentPlus	2,500	1.60	1.43	12.6598	26,086

For more information

This summary may not contain all the information you need. Please read the Information Folder and Contract or you may contact us at:

Manulife

500 King Street North, Waterloo ON N2J4C6 www.manulifeim.ca Canada, Outside of Quebec 1-888-790-4387 Ouebec & French Business 1-800-355-6776

Manulife Moderate Portfolio GIF Select

Effective June 1, 2023 or thereabout, the deferred and low load sales charge options, where offered, will no longer be available for purchase and subsequent deposit.

Ouick Facts

Date Fund Available: May 2017Underlying Fund Manager: Manulife Investment Management LimitedTotal Fund Value: \$239,382,893Date Fund Created: May 2017Total Units Outstanding: 21,895,257Portfolio Turnover Rate: 14.18%

Guarantee option	Minimum investment (\$)	MER (%)	Management fee (%)	Net asset value per unit (\$)	Units outstanding
InvestmentPlus	2,500	2.54	2.18	10.7890	10,490,531

Contracts opened on or after October 28, 2013 will not have access to funds in the IncomePlus Series unless it is a sale resulting from a transfer from an existing contract that holds the IncomePlus Series. EstatePlus Series is only available to clients with GIF Select contracts opened on or before May 13, 2016. For information on Elite and F-Class sales charge options, refer to page 3.

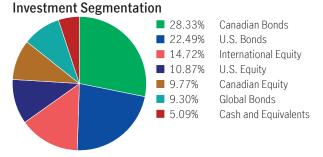
What does the fund invest in?

This segregated fund has a "fund-of-fund" structure and invests into the Manulife Moderate Portfolio. The underlying mutual fund trust holds primarily Canadian and foreign equities and fixed income investments.

Top 10 investments (of the underlying fund)

Manulife Strategic Income Fund	18.16%
Manulife Bond Fund	16.10%
Manulife Corporate Bond Fund	7.70%
Manulife Global Unconstrained Bond Fund	6.34%
Manulife U.S. All Cap Equity Fund	5.30%
Manulife World Investment Fund	4.88%
Manulife U.S. Unconstrained Bond Fund	4.53%
Manulife Dividend Income Fund	4.44%
Manulife Fundamental Equity Fund	4.43%
Vanguard Canadian Aggregate Bond Index ETF	4.21%
Total	76.09%

Total investments: 22



Are there any guarantees?

This fund is being offered under an insurance contract. It comes with guarantees that may protect your investment if the markets go down. The MER includes a separate insurance fee that is charged for the guarantees. For details, please refer to the Information Folder and Contract.

How has the fund performed?

This section tells you how the fund has performed over the past 5 years for a contractholder who has chosen InvestmentPlus Series. Returns are after the MER has been deducted.

It's important to note that this doesn't tell you how the fund will perform in the future.

Also, your actual return will depend on the guarantee option and sales charge option you choose and on your personal tax situation.

Average return

A person who invested \$1,000 in the fund and chose the InvestmentPlus Series on May 19, 2017 has \$1,078.94 on December 31, 2022. This works out to an average of 1.36% per year.

Year-by-year returns Any values close to zero may not be visible.

This chart shows how the fund has performed in each of the past 5 years for a contractholder who chose the InvestmentPlus Series. In the last 5 years the fund was up in value 3 years and down in value 2 years.



For illustration purposes only. Actual segregated fund performance could be expected to vary and will depend on the guarantee option you choose.

How risky is it?

The value of your investments can go down. Please see the Information Folder for further details.



Who is this fund for?

This fund may be right for people seeking long-term growth consistent with capital preservation and are looking for a greater emphasis on the fixed income portion of their portfolio.

The following tables show the fees and expenses you could pay to invest in or sell units of the fund, and will depend on the guarantee option and sales charge option you choose. The ongoing fees and expenses are different for each guarantee option.

1. Sales Charges

Sales charge option	What you pay		How it works
Front End Sales Charge	Up to 5.0% of the amount you invest		You and your advisor decide on the rate The initial sales charge is deducted from the amount you invest. It is paid as a commission
Deferred Sales Charge (DSC) *	If you sell within: 1 year of buying 2 years of buying 3 years of buying 4 years of buying 5 years of buying 6 years of buying 7 years of buying After 7 years	% 5.50 5.00 5.00 4.00 4.00 3.00 2.00 0.00	The sales charge is deducted from the amount you sell You can sell up to 10% (20% for RRIF tax types) of your units each year without paying a sales charge You can switch to units of other funds within the same guarantee option and sales charge option without paying any sales charge. The sales charge schedule will be based on the date you invest in your first fund Any sales charge you pay goes to Manulife
Low Load Sales Charge *	If you sell within: 1 year of buying 2 years of buying 3 years of buying After 3 years	% 2.50 2.00 1.50 0.00	
No Load Sales Charge	There are no charges to you.		When you invest, Manulife pays a commission of up to 3.0%. Your servicing advisor may have to return a portion of the commission to Manulife if you sell units within the first 2 or 4 years from deposit, depending on the applicable chargeback schedule.

^{*} Back-end and low-load sales charge options no longer allow new deposits, subsequent deposits, new or existing PACs or switches in from other sales charge options. Switches within the same sales charge option are permitted. Existing investments in these sales charge options will remain invested and the existing sales charge schedule will apply to any withdrawals.

2. Ongoing Fund Expenses

The management expense ratio (MER) includes the management fee and operating expenses of the fund and, if applicable, any underlying fund(s). The MER includes the insurance cost for the guarantee. You don't pay these expenses directly. MERs and guarantee fees affect you because they reduce the return you get on your investment. For details about how the guarantees work, see your Information Folder and Contract.

Guarantee option	MER (Annual rate as a % of	Management fee	Fund fee
	the fund value)	(%)	rate (%)
InvestmentPlus	2.54	2.18	_

Trailing commission

Manulife pays a trailing commission of up to 1.00% of the value of your investments each year for as long as you own the fund. It is for the services and advice your advisor provides to you. The trailing commission is paid out of the management fee. You don't pay these expenses directly. The rate depends on the sales charge option you choose.

3. Other Fees

Trading Fees apply to all guarantee options and sales charge options and are paid to Manulife.

Fee	What you pay
Frequent Trading Fee	2% of the value of units you trade for switches exceeding 5 per year.
Early Withdrawal Fee	2% of the value of units you sell or transfer within 90 days of buying them.

What if I change my mind?

You can change your mind about your investment in a fund within two business days of the earlier of the date you received confirmation or five business days after it is mailed. You can also change your mind about subsequent transactions you make under the contract within two business days of the earlier of the date you received confirmation or five business days after it is mailed. In this case, the right to cancel only applies to the new transaction.

Unless otherwise noted, the investment objective of the underlying fund is the same or substantially similar as the segregated fund objective. Refer to the underlying fund Prospectus and/or the Investment Policy Statement (IPS) for the complete objective and strategy of the underlying fund.

Objective: This Fixed Income Portfolio aims to primarily achieve long-term growth consistent with capital preservation along with a secondary focus on income. The Portfolio seeks to accomplish its objective by primarily investing in securities of Underlying Funds and/or ETFs. These Underlying Funds and/or ETFs generally invest in domestic and global fixed income securities and/or domestic and global equity securities.

Strategy: This Fund will invest in units of the underlying mutual fund or a substantially similar fund.

Information specific to Elite and F-Class sales charge options

Elite (available only to GIF Select InvestmentPlus contracts opened on or before October 3, 2014)

This section shows the information specific to the Elite sales charge option of this fund. When investing a minimum of \$1 million dollars you may qualify for Elite pricing which offers a lower management expense ratio than other sales charge options in the same product.

What you pay

- For the Elite front-end sales charge option, you pay up to 3.0% of the amount you invest.
- For the Elite back-end and Elite low-load sales charge options, refer to the sales charge table on page 2 for details.
- These are separate fees in addition to the MER.

Guarantee option	Minimum investment (\$)	MER (%)	Management fee (%)	Net asset value per unit (\$)	Units outstanding
InvestmentPlus	1,000,000	1.95	1.65	11.1845	168

F-Class

This section shows the information specific to the F-Class sales charge option of this fund. Funds in the F-Class sales charge option are available for investors who have feebased or wrap accounts with their dealer.

What you pay

- · Sales charges are generally negotiated between you and your dealer
- Collection of these fees will occur within the dealer account and not from the contract
- $\bullet\,$ These are separate fees in addition to the MER

Guarantee option	Minimum investment (\$)	MER (%)	Management fee (%)	Net asset value per unit (\$)	Units outstanding
InvestmentPlus	2,500	1.44	1.22	11.7980	5,620

For more information

This summary may not contain all the information you need. Please read the Information Folder and Contract or you may contact us at:

Manulife

500 King Street North, Waterloo ON N2J4C6 www.manulifeim.ca Canada, Outside of Quebec 1-888-790-4387 Quebec & French Business 1-800-355-6776

Manulife Smart Balanced Dividend ETF Bundle GIF Select

Effective June 1, 2023 or thereabout, the deferred and low load sales charge options, where offered, will no longer be available for purchase and subsequent deposit.

Quick Facts

Date Fund Available: November 2021Underlying Fund Manager: Manulife Investment Management LimitedTotal Fund Value: \$38,508,828Date Fund Created: November 2021Total Units Outstanding: 3,980,811Portfolio Turnover Rate: 16.69%

Guarantee option	Minimum investment (\$)	MER (%)	Management fee (%)	Net asset value per unit (\$)	Units outstanding
InvestmentPlus	2,500	2.33	2.08	9.6396	1,256,287

Contracts opened on or after October 28, 2013 will not have access to funds in the IncomePlus Series unless it is a sale resulting from a transfer from an existing contract that holds the IncomePlus Series. EstatePlus Series is only available to clients with GIF Select contracts opened on or before May 13, 2016. For information on Elite and F-Class sales charge options, refer to page 3.

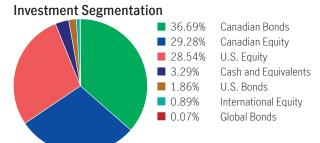
What does the fund invest in?

This segregated fund has a "fund-of-fund" structure that invests into the Manulife Smart Balanced Dividend ETF Bundle. The underlying mutual fund trust invests primarily in securities of exchanged-traded funds to gain exposure to Canadian and U.S. equity and fixed income securities.

Top 10 investments (of the underlying fund)

	,	-	_	,	
Manulife Smart C	orporate Bond ETF				38.91%
Manulife Smart U	.S. Dividend ETF				29.82%
Manulife Smart D	ividend ETF				29.76%
Total					98.49%

Total investments: 3



Are there any guarantees?

This fund is being offered under an insurance contract. It comes with guarantees that may protect your investment if the markets go down. The MER includes a separate insurance fee that is charged for the guarantees. For details, please refer to the Information Folder and Contract.

How has the fund performed?

This section tells you how the fund has performed over the past year for a contractholder who has chosen InvestmentPlus Series. Returns are after the MER has been deducted.

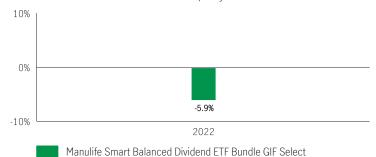
It's important to note that this doesn't tell you how the fund will perform in the future. Also, your actual return will depend on the guarantee option and sales charge option you choose and on your personal tax situation.

Average return

A person who invested \$1,000 in the fund and chose the InvestmentPlus Series on November 22, 2021 has \$963.78 on December 31, 2022. This works out to an average of -3.28% per year.

Year-by-year returns Any values close to zero may not be visible.

This chart shows how the fund has performed in the past year for a contractholder who chose the InvestmentPlus Series. In the past year the Fund was down in value.



For illustration purposes only. Actual segregated fund performance could be expected to vary and will depend on the guarantee option you choose.

How risky is it?

The value of your investments can go down. Please see the Information Folder for further details.



Who is this fund for?

This Fund may be right for a person who is seeking a combination of income and capital growth.

The following tables show the fees and expenses you could pay to invest in or sell units of the fund, and will depend on the guarantee option and sales charge option you choose. The ongoing fees and expenses are different for each guarantee option.

1. Sales Charges

Sales charge option	What you pay		How it works
Front End Sales Charge	Up to 5.0% of the amount you invest		You and your advisor decide on the rate The initial sales charge is deducted from the amount you invest. It is paid as a commission
Deferred Sales Charge (DSC) *	If you sell within: 1 year of buying 2 years of buying 3 years of buying 4 years of buying 5 years of buying 6 years of buying 7 years of buying After 7 years	% 5.50 5.00 5.00 4.00 4.00 3.00 2.00 0.00	The sales charge is deducted from the amount you sell You can sell up to 10% (20% for RRIF tax types) of your units each year without paying a sales charge You can switch to units of other funds within the same guarantee option and sales charge option without paying any sales charge. The sales charge schedule will be based on the date you invest in your first fund Any sales charge you pay goes to Manulife
Low Load Sales Charge *	If you sell within: 1 year of buying 2 years of buying 3 years of buying After 3 years	% 2.50 2.00 1.50 0.00	
No Load Sales Charge	There are no charges to you.		When you invest, Manulife pays a commission of up to 3.0%. Your servicing advisor may have to return a portion of the commission to Manulife if you sell units within the first 2 or 4 years from deposit, depending on the applicable chargeback schedule.

^{*} Back-end and low-load sales charge options no longer allow new deposits, subsequent deposits, new or existing PACs or switches in from other sales charge options. Switches within the same sales charge option are permitted. Existing investments in these sales charge options will remain invested and the existing sales charge schedule will apply to any withdrawals.

2. Ongoing Fund Expenses

The management expense ratio (MER) includes the management fee and operating expenses of the fund and, if applicable, any underlying fund(s). The MER includes the insurance cost for the guarantee. You don't pay these expenses directly. MERs and guarantee fees affect you because they reduce the return you get on your investment. For details about how the guarantees work, see your Information Folder and Contract.

Guarantee option	MER (Annual rate as a % of	Management fee	Fund fee
	the fund value)	(%)	rate (%)
InvestmentPlus	2.33	2.08	_

Trailing commission

Manulife pays a trailing commission of up to 1.00% of the value of your investments each year for as long as you own the fund. It is for the services and advice your advisor provides to you. The trailing commission is paid out of the management fee. You don't pay these expenses directly. The rate depends on the sales charge option you choose.

3. Other Fees

Trading Fees apply to all guarantee options and sales charge options and are paid to Manulife.

Fee	What you pay
Frequent Trading Fee	2% of the value of units you trade for switches exceeding 5 per year.
Early Withdrawal Fee	2% of the value of units you sell or transfer within 90 days of buying them.

What if I change my mind?

You can change your mind about your investment in a fund within two business days of the earlier of the date you received confirmation or five business days after it is mailed. You can also change your mind about subsequent transactions you make under the contract within two business days of the earlier of the date you received confirmation or five business days after it is mailed. In this case, the right to cancel only applies to the new transaction.

Unless otherwise noted, the investment objective of the underlying fund is the same or substantially similar as the segregated fund objective. Refer to the underlying fund Prospectus and/or the Investment Policy Statement (IPS) for the complete objective and strategy of the underlying fund.

Objective: The Fund seeks to provide a combination of income and capital appreciation by investing in the Manulife Smart Balanced Dividend ETF Bundle, or a substantially similar fund, which primarily invests in securities of exchanged-traded funds to gain exposure to Canadian and U.S. equity and fixed income securities.

Strategy: This Fund will invest in units of the underlying mutual fund or a substantially similar fund.

Information specific to Elite and F-Class sales charge options

Elite (available only to GIF Select InvestmentPlus contracts opened on or before October 3, 2014)

This section shows the information specific to the Elite sales charge option of this fund. When investing a minimum of \$1 million dollars you may qualify for Elite pricing which offers a lower management expense ratio than other sales charge options in the same product.

What you pay

- For the Elite front-end sales charge option, you pay up to 3.0% of the amount you invest.
- For the Elite back-end and Elite low-load sales charge options, refer to the sales charge table on page 2 for details.
- These are separate fees in addition to the MER.

Guarantee option	Minimum investment (\$)	MER (%)	Management fee (%)	Net asset value per unit (\$)	Units outstanding
InvestmentPlus	1,000,000	1.71	1.49	9.8230	10

F-Class

This section shows the information specific to the F-Class sales charge option of this fund. Funds in the F-Class sales charge option are available for investors who have feebased or wrap accounts with their dealer.

What you pay

- Sales charges are generally negotiated between you and your dealer
- Collection of these fees will occur within the dealer account and not from the contract
- These are separate fees in addition to the MER

Guarantee option	Minimum investment (\$)	MER (%)	Management fee (%)	Net asset value per unit (\$)	Units outstanding
InvestmentPlus	2,500	1.24	1.08	9.8330	10

For more information

This summary may not contain all the information you need. Please read the Information Folder and Contract or you may contact us at:

Manulife

500 King Street North, Waterloo ON N2J4C6 www.manulifeim.ca Canada, Outside of Quebec 1-888-790-4387

Quebec & French Business 1-800-355-6776

Manulife Smart Corporate Bond ETF GIF Select

Effective June 1, 2023 or thereabout, the deferred and low load sales charge options, where offered, will no longer be available for purchase and subsequent deposit.

Quick Facts

Date Fund Available: September 2021 Underlying Fund Manager: Manulife Investment Management Limited Total Fund Value: \$1,088,045

Date Fund Created: September 2021 Total Units Outstanding: 134,144 Portfolio Turnover Rate: 37.32%

Guarantee option	Minimum investment (\$)	MER (%)	Management fee (%)	Net asset value per unit (\$)	Units outstanding
InvestmentPlus	2,500	1.97	1.75	8.0862	53,682

Contracts opened on or after October 28, 2013 will not have access to funds in the IncomePlus Series unless it is a sale resulting from a transfer from an existing contract that holds the IncomePlus Series. EstatePlus Series is only available to clients with GIF Select contracts opened on or before May 13, 2016. For information on Elite and F-Class sales charge options, refer to page 3.

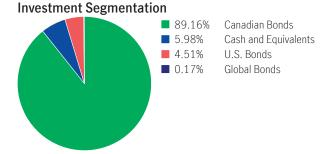
What does the fund invest in?

This segregated fund has a "fund-of-fund" structure and invests into the Manulife Smart Corporate Bond ETF. The underlying exchange-traded fund holds primarily a diversified portfolio of fixed income securities issued by Canadian corporations.

Top 10 investments (of the underlying fund)

Bell Canada, 3.35%, 3/12/2025	3.84%
Federation des caisses Desjardins du Quebec, 2.86%, 5/26/2030	3.40%
Canadian Pacific Railway Limited, 2.54%, 2/28/2028	2.89%
Bank of Nova Scotia (The), 2.95%, 3/8/2027	2.59%
Telus Corp., 4.85%, 4/5/2044	2.52%
TransCanada PipeLines Ltd., 5.33%, 5/12/2032	2.49%
First Capital REIT, 4.32%, 7/31/2025	2.39%
Home Trust Co., 5.32%, 6/13/2024	2.29%
Brookfield Corporation, 4.82%, 1/28/2026	2.13%
Toronto-Dominion Bank, 0.03%, 4/22/2030	2.11%
Total	26.65%

Total investments: 120



Are there any guarantees?

This fund is being offered under an insurance contract. It comes with guarantees that may protect your investment if the markets go down. The MER includes a separate insurance fee that is charged for the guarantees. For details, please refer to the Information Folder and Contract.

How has the fund performed?

This section tells you how the fund has performed over the past year for a contractholder who has chosen InvestmentPlus Series. Returns are after the MER has been deducted.

It's important to note that this doesn't tell you how the fund will perform in the future.

Also, your actual return will depend on the guarantee option and sales charge option you choose and on your personal tax situation.

Average return

A person who invested \$1,000 in the fund and chose the InvestmentPlus Series on September 13, 2021 has \$807.89 on December 31, 2022. This works out to an average of -15.16% per year.

Year-by-year returns Any values close to zero may not be visible.

This chart shows how the fund has performed in the past year for a contractholder who chose the InvestmentPlus Series. In the past year the Fund was down in value.



For illustration purposes only. Actual segregated fund performance could be expected to vary and will depend on the guarantee option you choose.

How risky is it?

The value of your investments can go down. Please see the Information Folder for further details.



Who is this fund for?

This fund may be right for a person seeking interest income with an emphasis on capital preservation.

The following tables show the fees and expenses you could pay to invest in or sell units of the fund, and will depend on the guarantee option and sales charge option you choose. The ongoing fees and expenses are different for each guarantee option.

1. Sales Charges

Sales charge option	What you pay		How it works
Front End Sales Charge	Up to 5.0% of the amount you invest		You and your advisor decide on the rate The initial sales charge is deducted from the amount you invest. It is paid as a commission
Deferred Sales Charge (DSC) *	If you sell within: 1 year of buying 2 years of buying 3 years of buying 4 years of buying 5 years of buying 6 years of buying 7 years of buying After 7 years	% 5.50 5.00 5.00 4.00 4.00 3.00 2.00 0.00	The sales charge is deducted from the amount you sell You can sell up to 10% (20% for RRIF tax types) of your units each year without paying a sales charge You can switch to units of other funds within the same guarantee option and sales charge option without paying any sales charge. The sales charge schedule will be based on the date you invest in your first fund Any sales charge you pay goes to Manulife
Low Load Sales Charge *	If you sell within: 1 year of buying 2 years of buying 3 years of buying After 3 years	% 2.50 2.00 1.50 0.00	
No Load Sales Charge	There are no charges to you.		When you invest, Manulife pays a commission of up to 3.0%. Your servicing advisor may have to return a portion of the commission to Manulife if you sell units within the first 2 or 4 years from deposit, depending on the applicable chargeback schedule.

^{*} Back-end and low-load sales charge options no longer allow new deposits, subsequent deposits, new or existing PACs or switches in from other sales charge options. Switches within the same sales charge option are permitted. Existing investments in these sales charge options will remain invested and the existing sales charge schedule will apply to any withdrawals.

2. Ongoing Fund Expenses

The management expense ratio (MER) includes the management fee and operating expenses of the fund and, if applicable, any underlying fund(s). The MER includes the insurance cost for the guarantee. You don't pay these expenses directly. MERs and guarantee fees affect you because they reduce the return you get on your investment. For details about how the guarantees work, see your Information Folder and Contract.

Guarantee option	MER (Annual rate as a % of	Management fee	Fund fee
	the fund value)	(%)	rate (%)
InvestmentPlus	1.97	1.75	_

Trailing commission

Manulife pays a trailing commission of up to 0.50% of the value of your investments each year for as long as you own the fund. It is for the services and advice your advisor provides to you. The trailing commission is paid out of the management fee. You don't pay these expenses directly. The rate depends on the sales charge option you choose.

3. Other Fees

Trading Fees apply to all guarantee options and sales charge options and are paid to Manulife.

Fee	What you pay	
Frequent Trading Fee	g Fee 2% of the value of units you trade for switches exceeding 5 per year.	
Early Withdrawal Fee 2% of the value of units you sell or transfer within 90 days of buying them.		

What if I change my mind?

You can change your mind about your investment in a fund within two business days of the earlier of the date you received confirmation or five business days after it is mailed. You can also change your mind about subsequent transactions you make under the contract within two business days of the earlier of the date you received confirmation or five business days after it is mailed. In this case, the right to cancel only applies to the new transaction.

Unless otherwise noted, the investment objective of the underlying fund is the same or substantially similar as the segregated fund objective. Refer to the underlying fund Prospectus and/or the Investment Policy Statement (IPS) for the complete objective and strategy of the underlying fund.

Objective: The Fund seeks to earn the highest level of income consistent with the preservation of capital, by investing primarily in a diversified portfolio of fixed income securities issued by Canadian corporations.

Strategy: This Fund will invest in units of the underlying ETF or a substantially similar fund.

Information specific to Elite and F-Class sales charge options

Elite (available only to GIF Select InvestmentPlus contracts opened on or before October 3, 2014)

This section shows the information specific to the Elite sales charge option of this fund. When investing a minimum of \$1 million dollars you may qualify for Elite pricing which offers a lower management expense ratio than other sales charge options in the same product.

What you pay

• For the Elite front-end sales charge option, you pay up to 3.0% of the amount you invest.

Guarantee option	Minimum investment (\$)	MER (%)	Management fee (%)	Net asset value per unit (\$)	Units outstanding
InvestmentPlus	1,000,000	1.50	1.30	8.1870	10

F-Class

This section shows the information specific to the F-Class sales charge option of this fund. Funds in the F-Class sales charge option are available for investors who have feebased or wrap accounts with their dealer.

What you pay

- Sales charges are generally negotiated between you and your dealer
- Collection of these fees will occur within the dealer account and not from the contract
- These are separate fees in addition to the MER

Guarantee option	Minimum investment (\$)	MER (%)	Management fee (%)	Net asset value per unit (\$)	Units outstanding
InvestmentPlus	2,500	1.39	1.20	8.1880	10

For more information

This summary may not contain all the information you need. Please read the Information Folder and Contract or you may contact us at:

Manulife

500 King Street North, Waterloo ON N2J4C6 www.manulifeim.ca Canada, Outside of Quebec 1-888-790-4387 Quebec & French Business 1-800-355-6776

Manulife Smart Dividend ETF GIF Select

Effective June 1, 2023 or thereabout, the deferred and low load sales charge options, where offered, will no longer be available for purchase and subsequent deposit.

Ouick Facts

Date Fund Available: September 2021 Underlying Fund Manager: Manulife Investment Management Limited Total Fund Value: \$26,802,280

Date Fund Created: September 2021 Total Units Outstanding: 2,808,092 Portfolio Turnover Rate: --

Guarantee option	Minimum investment (\$)	MER (%)	Management fee (%)	Net asset value per unit (\$)	Units outstanding
InvestmentPlus	2,500	2.45	2.24	9.5213	1,304,668

Contracts opened on or after October 28, 2013 will not have access to funds in the IncomePlus Series unless it is a sale resulting from a transfer from an existing contract that holds the IncomePlus Series. EstatePlus Series is only available to clients with GIF Select contracts opened on or before May 13, 2016. For information on Elite and F-Class sales charge options, refer to page 3.

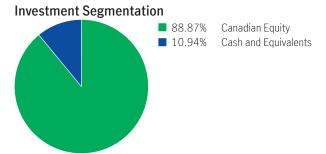
What does the fund invest in?

This segregated fund has a "fund-of-fund" structure and invests into the Manulife Smart Dividend ETF. The underlying exchange-traded fund holds primarily a diversified portfolio of Canadian dividend paying securities.

Top 10 investments (of the underlying fund)

Labrador Iron Ore Royalty Corporation	3.77%
The North West Company Inc. Var Vtg & Com Vtg Sh	3.62%
Manulife Financial Corporation	3.55%
Russel Metals Inc.	3.54%
SmartCentres REIT Var Vtg Unit	3.47%
Great-West Lifeco Inc.	3.45%
Keyera Corp.	3.43%
Suncor Energy Inc.	3.36%
Power Corp. of Canada	3.34%
BCE Inc. Com New	3.26%
Total	34.78%

Total investments: 56



Are there any guarantees?

This fund is being offered under an insurance contract. It comes with guarantees that may protect your investment if the markets go down. The MER includes a separate insurance fee that is charged for the guarantees. For details, please refer to the Information Folder and Contract.

How has the fund performed?

This section tells you how the fund has performed over the past year for a contractholder who has chosen InvestmentPlus Series. Returns are after the MER has been deducted.

It's important to note that this doesn't tell you how the fund will perform in the future.

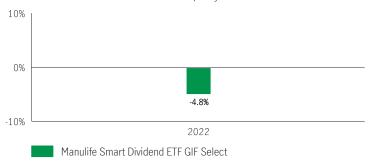
Also, your actual return will depend on the guarantee option and sales charge option you choose and on your personal tax situation.

Average return

A person who invested \$1,000 in the fund and chose the InvestmentPlus Series on September 13, 2021 has \$951.93 on December 31, 2022. This works out to an average of -3.72% per year.

Year-by-year returns Any values close to zero may not be visible.

This chart shows how the fund has performed in the past year for a contractholder who chose the InvestmentPlus Series. In the past year the Fund was down in value.



For illustration purposes only. Actual segregated fund performance could be expected to vary and will depend on the guarantee option you choose.

How risky is it?

The value of your investments can go down. Please see the Information Folder for further details.



Who is this fund for?

This Fund may be right for a person who is seeking capital growth primarily coming through investment in dividend paying Canadian securities.

The following tables show the fees and expenses you could pay to invest in or sell units of the fund, and will depend on the guarantee option and sales charge option you choose. The ongoing fees and expenses are different for each guarantee option.

1. Sales Charges

Sales charge option	What you pay		How it works
Front End Sales Charge	Up to 5.0% of the amount you invest		You and your advisor decide on the rate The initial sales charge is deducted from the amount you invest. It is paid as a commission
Deferred Sales Charge (DSC) *	If you sell within: 1 year of buying 2 years of buying 3 years of buying 4 years of buying 5 years of buying 6 years of buying 7 years of buying After 7 years	% 5.50 5.00 5.00 4.00 4.00 3.00 2.00 0.00	The sales charge is deducted from the amount you sell You can sell up to 10% (20% for RRIF tax types) of your units each year without paying a sales charge You can switch to units of other funds within the same guarantee option and sales charge option without paying any sales charge. The sales charge schedule will be based on the date you invest in your first fund Any sales charge you pay goes to Manulife
Low Load Sales Charge *	If you sell within: 1 year of buying 2 years of buying 3 years of buying After 3 years	% 2.50 2.00 1.50 0.00	
No Load Sales Charge	There are no charges to you.		When you invest, Manulife pays a commission of up to 3.0%. Your servicing advisor may have to return a portion of the commission to Manulife if you sell units within the first 2 or 4 years from deposit, depending on the applicable chargeback schedule.

^{*} Back-end and low-load sales charge options no longer allow new deposits, subsequent deposits, new or existing PACs or switches in from other sales charge options. Switches within the same sales charge option are permitted. Existing investments in these sales charge options will remain invested and the existing sales charge schedule will apply to any withdrawals.

2. Ongoing Fund Expenses

The management expense ratio (MER) includes the management fee and operating expenses of the fund and, if applicable, any underlying fund(s). The MER includes the insurance cost for the guarantee. You don't pay these expenses directly. MERs and guarantee fees affect you because they reduce the return you get on your investment. For details about how the guarantees work, see your Information Folder and Contract.

Guarantee option	MER (Annual rate as a % of	Management fee	Fund fee
	the fund value)	(%)	rate (%)
InvestmentPlus	2.45	2.24	_

Trailing commission

Manulife pays a trailing commission of up to 1.00% of the value of your investments each year for as long as you own the fund. It is for the services and advice your advisor provides to you. The trailing commission is paid out of the management fee. You don't pay these expenses directly. The rate depends on the sales charge option you choose.

3. Other Fees

Trading Fees apply to all guarantee options and sales charge options and are paid to Manulife.

Fee	What you pay
Frequent Trading Fee	2% of the value of units you trade for switches exceeding 5 per year.
Early Withdrawal Fee	2% of the value of units you sell or transfer within 90 days of buying them.

What if I change my mind?

You can change your mind about your investment in a fund within two business days of the earlier of the date you received confirmation or five business days after it is mailed. You can also change your mind about subsequent transactions you make under the contract within two business days of the earlier of the date you received confirmation or five business days after it is mailed. In this case, the right to cancel only applies to the new transaction.

Unless otherwise noted, the investment objective of the underlying fund is the same or substantially similar as the segregated fund objective. Refer to the underlying fund Prospectus and/or the Investment Policy Statement (IPS) for the complete objective and strategy of the underlying fund.

Objective: The Fund seeks to provide a steady flow of income and long-term capital appreciation by investing primarily in a diversified portfolio of Canadian dividend paying securities.

Strategy: This Fund will invest in units of the underlying ETF or a substantially similar fund.

Information specific to Elite and F-Class sales charge options

Elite (available only to GIF Select InvestmentPlus contracts opened on or before October 3, 2014)

This section shows the information specific to the Elite sales charge option of this fund. When investing a minimum of \$1 million dollars you may qualify for Elite pricing which offers a lower management expense ratio than other sales charge options in the same product.

What you pay

• For the Elite front-end sales charge option, you pay up to 3.0% of the amount you invest.

Guarantee option	Minimum investment (\$)	MER (%)	Management fee (%)	Net asset value per unit (\$)	Units outstanding
InvestmentPlus	1,000,000	1.76	1.54	9.6388	52,935

F-Class

This section shows the information specific to the F-Class sales charge option of this fund. Funds in the F-Class sales charge option are available for investors who have feebased or wrap accounts with their dealer.

What you pay

- Sales charges are generally negotiated between you and your dealer
- Collection of these fees will occur within the dealer account and not from the contract
- These are separate fees in addition to the MER

Guarantee option	Minimum investment (\$)	MER (%)	Management fee (%)	Net asset value per unit (\$)	Units outstanding
InvestmentPlus	2,500	1.45	1.26	9.7162	13,368

For more information

This summary may not contain all the information you need. Please read the Information Folder and Contract or you may contact us at:

Manulife

500 King Street North, Waterloo ON N2J4C6 www.manulifeim.ca Canada, Outside of Quebec 1-888-790-4387 Quebec & French Business 1-800-355-6776

Manulife Smart U.S. Dividend ETF GIF Select

Effective June 1, 2023 or thereabout, the deferred and low load sales charge options, where offered, will no longer be available for purchase and subsequent deposit.

Ouick Facts

Date Fund Available: September 2021 Underlying Fund Manager: Manulife Investment Management Limited Total Fund Value: \$23,501,309

Date Fund Created: September 2021 Total Units Outstanding: 2,247,158

Portfolio Turnover Rate: --

Guarantee option	Minimum investment (\$)	MER (%)	Management fee (%)	Net asset value per unit (\$)	Units outstanding
InvestmentPlus	2,500	2.48	2.26	10.4325	1,038,340

Contracts opened on or after October 28, 2013 will not have access to funds in the IncomePlus Series unless it is a sale resulting from a transfer from an existing contract that holds the IncomePlus Series. EstatePlus Series is only available to clients with GIF Select contracts opened on or before May 13, 2016. For information on Elite and F-Class sales charge options, refer to page 3.

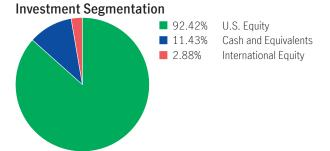
What does the fund invest in?

This segregated fund has a "fund-of-fund" structure and invests into the Manulife Smart U.S. Dividend ETF - Unhedged Units. The underlying exchange-traded fund holds primarily a diversified portfolio of U.S. dividend paying securities.

Top 10 investments (of the underlying fund)

Gilead Sciences Inc.	4.16%
Lockheed Martin Corp.	3.79%
International Business Machines Corp.	3.54%
AbbVie Inc.	3.28%
Verizonmunications Inc.	3.12%
Western Union Co. (The)	3.10%
3M Co.	2.94%
Coterra Energy Inc.	2.91%
Exxon Mobil Corp.	2.52%
Altria Group Inc.	2.12%
Total	31.49%

Total investments: 140



Are there any guarantees?

This fund is being offered under an insurance contract. It comes with guarantees that may protect your investment if the markets go down. The MER includes a separate insurance fee that is charged for the guarantees. For details, please refer to the Information Folder and Contract.

How has the fund performed?

This section tells you how the fund has performed over the past year for a contractholder who has chosen InvestmentPlus Series. Returns are after the MER has been deducted.

It's important to note that this doesn't tell you how the fund will perform in the future.

Also, your actual return will depend on the guarantee option and sales charge option you choose and on your personal tax situation.

Average return

A person who invested \$1,000 in the fund and chose the InvestmentPlus Series on September 13, 2021 has \$1,043.44 on December 31, 2022. This works out to an average of 3.33% per year.

Year-by-year returns Any values close to zero may not be visible.

This chart shows how the fund has performed in the past year for a contractholder who chose the InvestmentPlus Series. In the past year the Fund was up in value.



For illustration purposes only. Actual segregated fund performance could be expected to vary and will depend on the guarantee option you choose.

How risky is it?

The value of your investments can go down. Please see the Information Folder for further details.



Who is this fund for?

This Fund may be right for a person who is seeking capital growth primarily coming through investment in U.S. dividend paying securities.

The following tables show the fees and expenses you could pay to invest in or sell units of the fund, and will depend on the guarantee option and sales charge option you choose. The ongoing fees and expenses are different for each guarantee option.

1. Sales Charges

Sales charge option	What you pay		How it works
Front End Sales Charge	Up to 5.0% of the amount you invest		You and your advisor decide on the rate The initial sales charge is deducted from the amount you invest. It is paid as a commission
Deferred Sales Charge (DSC) *	If you sell within: 1 year of buying 2 years of buying 3 years of buying 4 years of buying 5 years of buying 6 years of buying 7 years of buying After 7 years	% 5.50 5.00 5.00 4.00 4.00 3.00 2.00 0.00	The sales charge is deducted from the amount you sell You can sell up to 10% (20% for RRIF tax types) of your units each year without paying a sales charge You can switch to units of other funds within the same guarantee option and sales charge option without paying any sales charge. The sales charge schedule will be based on the date you invest in your first fund Any sales charge you pay goes to Manulife
Low Load Sales Charge *	If you sell within: 1 year of buying 2 years of buying 3 years of buying After 3 years	% 2.50 2.00 1.50 0.00	
No Load Sales Charge	There are no charges to you.		When you invest, Manulife pays a commission of up to 3.0%. Your servicing advisor may have to return a portion of the commission to Manulife if you sell units within the first 2 or 4 years from deposit, depending on the applicable chargeback schedule.

^{*} Back-end and low-load sales charge options no longer allow new deposits, subsequent deposits, new or existing PACs or switches in from other sales charge options. Switches within the same sales charge option are permitted. Existing investments in these sales charge options will remain invested and the existing sales charge schedule will apply to any withdrawals.

2. Ongoing Fund Expenses

The management expense ratio (MER) includes the management fee and operating expenses of the fund and, if applicable, any underlying fund(s). The MER includes the insurance cost for the guarantee. You don't pay these expenses directly. MERs and guarantee fees affect you because they reduce the return you get on your investment. For details about how the guarantees work, see your Information Folder and Contract.

Guarantee option	MER (Annual rate as a % of	Management fee	Fund fee
	the fund value)	(%)	rate (%)
InvestmentPlus	2.48	2.26	_

Trailing commission

Manulife pays a trailing commission of up to 1.00% of the value of your investments each year for as long as you own the fund. It is for the services and advice your advisor provides to you. The trailing commission is paid out of the management fee. You don't pay these expenses directly. The rate depends on the sales charge option you choose.

3. Other Fees

Trading Fees apply to all guarantee options and sales charge options and are paid to Manulife.

Fee	What you pay		
Frequent Trading Fee 2% of the value of units you trade for switches exceeding 5 per year.			
Early Withdrawal Fee 2% of the value of units you sell or transfer within 90 days of buying them.			

What if I change my mind?

You can change your mind about your investment in a fund within two business days of the earlier of the date you received confirmation or five business days after it is mailed. You can also change your mind about subsequent transactions you make under the contract within two business days of the earlier of the date you received confirmation or five business days after it is mailed. In this case, the right to cancel only applies to the new transaction.

Unless otherwise noted, the investment objective of the underlying fund is the same or substantially similar as the segregated fund objective. Refer to the underlying fund Prospectus and/or the Investment Policy Statement (IPS) for the complete objective and strategy of the underlying fund.

Objective: The Fund (unhedged for currency) seeks to provide a steady flow of income and long-term capital appreciation by investing primarily in a diversified portfolio of U.S. dividend paying securities.

Strategy: This Fund will invest in units of the underlying ETF or a substantially similar fund.

Information specific to Elite and F-Class sales charge options

Elite (available only to GIF Select InvestmentPlus contracts opened on or before October 3, 2014)

This section shows the information specific to the Elite sales charge option of this fund. When investing a minimum of \$1 million dollars you may qualify for Elite pricing which offers a lower management expense ratio than other sales charge options in the same product.

What you pay

• For the Elite front-end sales charge option, you pay up to 3.0% of the amount you invest.

Guarantee option	Minimum investment (\$)	MER (%)	Management fee (%)	Net asset value per unit (\$)	Units outstanding
InvestmentPlus	1,000,000	1.91	1.67	10.5439	31,635

F-Class

This section shows the information specific to the F-Class sales charge option of this fund. Funds in the F-Class sales charge option are available for investors who have feebased or wrap accounts with their dealer.

What you pay

- Sales charges are generally negotiated between you and your dealer
- Collection of these fees will occur within the dealer account and not from the contract
- These are separate fees in addition to the MER

Guarantee option	Minimum investment (\$)	MER (%)	Management fee (%)	Net asset value per unit (\$)	Units outstanding
InvestmentPlus	2,500	1.46	1.27	10.6460	10

For more information

This summary may not contain all the information you need. Please read the Information Folder and Contract or you may contact us at:

Manulife

500 King Street North, Waterloo ON N2J4C6 www.manulifeim.ca Canada, Outside of Quebec 1-888-790-4387 Quebec & French Business 1-800-355-6776

Manulife Dollar-Cost Averaging Program GIF Select

Effective June 1, 2023 or thereabout, the deferred and low load sales charge options, where offered, will no longer be available for purchase and subsequent deposit.

Quick Facts

Date Fund Available: May 2019Fund Manager: ManulifeTotal Fund Value: \$130,421,067Date Fund Created: May 2019Total Units Outstanding: 12,887,260Portfolio Turnover Rate: --

	•	0 ,			
Guarantee option	Minimum investment (\$)	MER (%)	Management fee (%)	Net asset value per unit (\$)	Units outstanding
InvestmentPlus	2,500	0.00	0.00	10.1202	5,916,994
IncomePlus	25,000	0.00	0.00	10.1287	601
EstatePlus	10,000	0.00	0.00	10.1202	2,524

Contracts opened on or after October 28, 2013 will not have access to funds in the IncomePlus Series unless it is a sale resulting from a transfer from an existing contract that holds the IncomePlus Series. EstatePlus Series is only available to clients with GIF Select contracts opened on or before May 13, 2016. For information on Elite and F-Class sales charge options, refer to page 3.

What does the fund invest in?

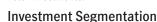
This Segregated Fund invests directly into a Manulife Bank demand deposit account.

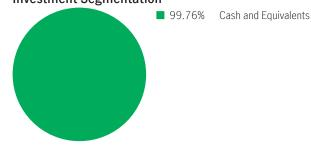
Top 10 investments

Canadian Dollar 99.76%

Total 99.76%

Total investments: 1





How has the fund performed?

This section tells you how the fund has performed over the past 3 years for a contractholder who has chosen InvestmentPlus Series. Returns are after the MER has been deducted.

It's important to note that this doesn't tell you how the fund will perform in the future. Also, your actual return will depend on the guarantee option and sales charge option you choose and on your personal tax situation.

Average return

A person who invested \$1,000 in the fund and chose the InvestmentPlus Series on May 27, 2019 has \$1,012.04 on December 31, 2022. This works out to an average of 0.33% per year.

Year-by-year returns Any values close to zero may not be visible.

This chart shows how the fund has performed in each of the past 3 years for a contractholder. In the past 3 years the Fund was up in value.



For illustration purposes only. Actual segregated fund performance could be expected to vary and will depend on the guarantee option you choose.

How risky is it?

The value of your investments can go down. Please see the Information Folder for further details.



Are there any guarantees?

This fund is being offered under an insurance contract. It comes with guarantees that may protect your investment if the markets go down. The MER includes a separate insurance fee that is charged for the guarantees. For details, please refer to the Information Folder and Contract.

Who is this fund for?

This fund may be right for a person seeking interest income with an emphasis on capital preservation.

The following tables show the fees and expenses you could pay to invest in or sell units of the fund, and will depend on the guarantee option and sales charge option you choose. The ongoing fees and expenses are different for each guarantee option.

1. Sales Charges

Sales charge option	What you pay		How it works
Front End Sales Charge	Up to 5.0% of the amount you invest		You and your advisor decide on the rate The initial sales charge is deducted from the amount you invest. It is paid as a commission
Deferred Sales Charge (DSC) *	If you sell within: 1 year of buying 2 years of buying 3 years of buying 4 years of buying 5 years of buying 6 years of buying 7 years of buying After 7 years	% 5.50 5.00 5.00 4.00 4.00 3.00 2.00 0.00	The sales charge is deducted from the amount you sell You can sell up to 10% (20% for RRIF tax types) of your units each year without paying a sales charge You can switch to units of other funds within the same guarantee option and sales charge option without paying any sales charge. The sales charge schedule will be based on the date you invest in your first fund Any sales charge you pay goes to Manulife
Low Load Sales Charge *	If you sell within: 1 year of buying 2 years of buying 3 years of buying After 3 years	% 2.50 2.00 1.50 0.00	
No Load Sales Charge	There are no charges to you.		When you invest, Manulife pays a commission of up to 3.0%. Your servicing advisor may have to return a portion of the commission to Manulife if you sell units within the first 2 or 4 years from deposit, depending on the applicable chargeback schedule.

^{*} Back-end and low-load sales charge options no longer allow new deposits, subsequent deposits, new or existing PACs or switches in from other sales charge options. Switches within the same sales charge option are permitted. Existing investments in these sales charge options will remain invested and the existing sales charge schedule will apply to any withdrawals.

2. Ongoing Fund Expenses

The management expense ratio (MER) includes the management fee and operating expenses of the fund and, if applicable, any underlying fund(s). The MER includes the insurance cost for the guarantee. You don't pay these expenses directly. MERs and guarantee fees affect you because they reduce the return you get on your investment.

Manulife is currently waiving the management fee of this fund, at its discretion. Rather, Manulife is receiving a negotiated fee from Manulife Bank at a level that allows the fund to provide an interest rate comparable to the returns of Canadian money

Guarantee option	the fund value)	(%)	rate (%)
InvestmentPlus	0.00	0.00	_
IncomePlus	0.00	0.00	0.55
EstatePlus	0.00	0.00	0.25

MER (Annual rate as a % of Management fee

market segregated funds with similar features. This fee arrangement may change or be terminated at any time. In the event the fee arrangement is terminated, a management fee not exceeding 1.0% may be charged to the fund. For details about how the guarantees work, see your Information Folder and Contract.

Trailing commission

Manulife pays a trailing commission of up to 0.50% of the value of your investments each year for as long as you own the fund. It is for the services and advice your advisor provides to you. The trailing commission is paid out of the management fee. You don't pay these expenses directly. The rate depends on the sales charge option you choose.

3. Other Fees

Trading Fees apply to all guarantee options and sales charge options and are paid to Manulife.

Fee	What you pay
Frequent Trading Fee	2% of the value of units you trade for switches exceeding 5 per year.
Early Withdrawal Fee	2% of the value of units you sell or transfer within 90 days of buying them.
Small Policy Fee	\$100 annual fee is applied to IncomePlus with a GWB Benefit Base that is below the initial deposit minimum. It is also applied to EstatePlus with a Death Benefit Guarantee that is below the initial deposit minimum.

What if I change my mind?

You can change your mind about your investment in a fund within two business days of the earlier of the date you received confirmation or five business days after it is mailed. You can also change your mind about subsequent transactions you make under the contract within two business days of the earlier of the date you received confirmation or five business days after it is mailed. In this case, the right to cancel only applies to the new transaction.

Objective: The fund seeks to provide investors with interest income by generally holding all of its portfolio assets on deposit in a demand deposit (cashable) account with an administered interest rate at its affiliate, Manulife Bank of Canada.

Strategy: The fund seeks to provide investors with interest income by generally holding all of its portfolio assets on deposit in a demand deposit (cashable) account where Manulife is receiving a negotiated fee from Manulife Bank at a level that allows the fund to provide an interest rate comparable to the returns of Canadian money market segregated funds with similar features. The strategy for this fund is available through the Investment Policy Statement (IPS).

Information specific to Elite and F-Class sales charge options

F-Class

This section shows the information specific to the F-Class sales charge option of this fund. Funds in the F-Class sales charge option are available for investors who have feebased or wrap accounts with their dealer.

What you pay

- Sales charges are generally negotiated between you and your dealer
- · Collection of these fees will occur within the dealer account and not from the contract
- These are separate fees in addition to the MER

Guarantee option	Minimum investment (\$)	MER (%)	Management fee (%)	Net asset value per unit (\$)	Units outstanding
InvestmentPlus	2,500	0.00	0.00	10.0810	10
IncomePlus	25,000	0.00	0.00	10.0828	10
EstatePlus	10,000	0.00	0.00	10.0810	_

For more information

This summary may not contain all the information you need. Please read the Information Folder and Contract or you may contact us at:

Manulife

500 King Street North, Waterloo ON N2J4C6 www.manulifeim.ca Canada, Outside of Quebec 1-888-790-4387 Quebec & French Business 1-800-355-6776

Manulife High Interest Savings GIF Select

Effective June 1, 2023 or thereabout, the deferred and low load sales charge options, where offered, will no longer be available for purchase and subsequent deposit.

Quick Facts

Date Fund Available: October 2009Fund Manager: ManulifeTotal Fund Value: \$641,459,948Date Fund Created: October 2006Total Units Outstanding: 58,379,477Portfolio Turnover Rate: --

		<u> </u>			
Guarantee option	Minimum investment (\$)	MER (%)	Management fee (%)	Net asset value per unit (\$)	Units outstanding
InvestmentPlus	2,500	0.00	0.00	11.2373	29,671,465
IncomePlus	25,000	0.00	0.00	10.7496	103,715
EstatePlus	10,000	0.00	0.00	11.2373	415,062

Contracts opened on or after October 28, 2013 will not have access to funds in the IncomePlus Series unless it is a sale resulting from a transfer from an existing contract that holds the IncomePlus Series. EstatePlus Series is only available to clients with GIF Select contracts opened on or before May 13, 2016. For information on Elite and F-Class sales charge options, refer to page 3.

What does the fund invest in?

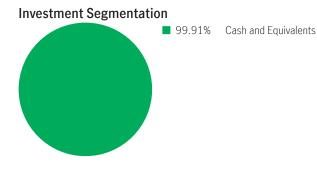
This Segregated Fund invests directly into a Manulife Bank demand deposit account.

Top 10 investments

Canadian Dollar 99.91%

Total 99.91%

Total investments: 1



How has the fund performed?

This section tells you how the fund has performed over the past 10 years for a contractholder who has chosen InvestmentPlus Series. Returns are after the MER has been deducted.

It's important to note that this doesn't tell you how the fund will perform in the future. Also, your actual return will depend on the guarantee option and sales charge option you choose and on your personal tax situation.

Average return

A person who invested \$1,000 in the fund and chose the InvestmentPlus Series 10 years ago has \$1,075.58 on December 31, 2022. This works out to an average of 0.73% per year.

Year-by-year returns Any values close to zero may not be visible.

This chart shows how the fund has performed in each of the past 10 years for a contractholder. In the past 10 years the Fund was up in value.



For illustration purposes only. Actual segregated fund performance could be expected to vary and will depend on the guarantee option you choose.

How risky is it?

The value of your investments can go down. Please see the Information Folder for further details.



Are there any guarantees?

This fund is being offered under an insurance contract. It comes with guarantees that may protect your investment if the markets go down. The MER includes a separate insurance fee that is charged for the guarantees. For details, please refer to the Information Folder and Contract.

Who is this fund for?

This fund may be right for a person seeking interest income with an emphasis on capital preservation.

The following tables show the fees and expenses you could pay to invest in or sell units of the fund, and will depend on the guarantee option and sales charge option you choose. The ongoing fees and expenses are different for each guarantee option.

1. Sales Charges

Sales charge option	What you pay		How it works
Front End Sales Charge	Up to 5.0% of the amount you invest		You and your advisor decide on the rate The initial sales charge is deducted from the amount you invest. It is paid as a commission
Deferred Sales Charge (DSC) *	If you sell within: 1 year of buying 2 years of buying 3 years of buying 4 years of buying 5 years of buying 6 years of buying 7 years of buying After 7 years	% 1.50 1.50 1.50 1.00 1.00 1.00 0.50 0.00	The sales charge is deducted from the amount you sell You can sell up to 10% (20% for RRIF tax types) of your units each year without paying a sales charge You can switch to units of other funds within the same guarantee option and sales charge option without paying any sales charge. The sales charge schedule will be based on the date you invest in your first fund Any sales charge you pay goes to Manulife
Low Load Sales Charge *	If you sell within: 1 year of buying 2 years of buying 3 years of buying After 3 years	% 1.00 0.50 0.50 0.00	
No Load Sales Charge	There are no charges to you.		If you sell units within the first 4 years from deposit, your servicing advisor may have to return a portion of the commission to Manulife.

^{*} Back-end and low-load sales charge options no longer allow new deposits, subsequent deposits, new or existing PACs or switches in from other sales charge options. Switches within the same sales charge option are permitted. Existing investments in these sales charge options will remain invested and the existing sales charge schedule will apply to any withdrawals.

2. Ongoing Fund Expenses

The management expense ratio (MER) includes the management fee and operating expenses of the fund and, if applicable, any underlying fund(s). The MER includes the insurance cost for the guarantee. You don't pay these expenses directly. MERs and guarantee fees affect you because they reduce the return you get on your investment.

Manulife is currently waiving the management fee of this fund, at its discretion. Rather, Manulife is receiving a negotiated fee from Manulife Bank at a level that allows the fund to provide an interest rate comparable to the returns of Canadian money

Guarantee option	MER (Annual rate as a % of the fund value)	Management fee (%)	Fund fee rate (%)
InvestmentPlus	0.00	0.00	_
IncomePlus	0.00	0.00	0.55
EstatePlus	0.00	0.00	0.25

market segregated funds with similar features. This fee arrangement may change or be terminated at any time. In the event the fee arrangement is terminated, a management fee not exceeding 1.0% may be charged to the fund. For details about how the guarantees work, see your Information Folder and Contract.

Trailing commission

Manulife pays a trailing commission of up to 0.25% of the value of your investments each year for as long as you own the fund. It is for the services and advice your advisor provides to you. The trailing commission is paid out of the management fee. You don't pay these expenses directly. The rate depends on the sales charge option you choose.

3. Other Fees

Trading Fees apply to all guarantee options and sales charge options and are paid to Manulife.

Fee	What you pay		
Frequent Trading Fee 2% of the value of units you trade for switches exceeding 5 per year.			
Early Withdrawal Fee	2% of the value of units you sell or transfer within 90 days of buying them.		
Small Policy Fee	\$100 annual fee is applied to IncomePlus with a GWB Benefit Base that is below the initial deposit minimum. It is also applied to EstatePlus with a Death Benefit Guarantee that is below the initial deposit minimum.		

What if I change my mind?

You can change your mind about your investment in a fund within two business days of the earlier of the date you received confirmation or five business days after it is mailed. You can also change your mind about subsequent transactions you make under the contract within two business days of the earlier of the date you received confirmation or five business days after it is mailed. In this case, the right to cancel only applies to the new transaction.

Objective: The fund seeks to provide investors with interest income by generally holding all of its portfolio assets on deposit in a demand deposit (cashable) account with an administered interest rate at its affiliate, Manulife Bank of Canada.

Strategy: The fund seeks to provide investors with interest income by generally holding all of its portfolio assets on deposit in a demand deposit (cashable) account where Manulife is receiving a negotiated fee from Manulife Bank at a level that allows the fund to provide an interest rate comparable to the returns of Canadian money market segregated funds with similar features. The strategy for this fund is available through the Investment Policy Statement (IPS).

Information specific to Elite and F-Class sales charge options

F-Class

This section shows the information specific to the F-Class sales charge option of this fund. Funds in the F-Class sales charge option are available for investors who have feebased or wrap accounts with their dealer.

What you pay

- Sales charges are generally negotiated between you and your dealer
- · Collection of these fees will occur within the dealer account and not from the contract
- These are separate fees in addition to the MER

Guarantee option	Minimum investment (\$)	MER (%)	Management fee (%)	Net asset value per unit (\$)	Units outstanding
InvestmentPlus	2,500	0.00	0.00	11.1155	57,305
IncomePlus	25,000	0.00	0.00	10.7213	10
EstatePlus	10,000	0.00	0.00	11.1155	_

For more information

This summary may not contain all the information you need. Please read the Information Folder and Contract or you may contact us at:

Manulife

500 King Street North, Waterloo ON N2J4C6 www.manulifeim.ca Canada, Outside of Quebec 1-888-790-4387 Quebec & French Business 1-800-355-6776

Manulife Bond GIF Select

Effective June 1, 2023 or thereabout, the deferred and low load sales charge options, where offered, will no longer be available for purchase and subsequent deposit.

Ouick Facts

Date Fund Available: October 2010Underlying Fund Manager: Manulife Investment Management LimitedTotal Fund Value: \$104,140,109Date Fund Created: October 2010Total Units Outstanding: 10,371,287Portfolio Turnover Rate: 4.07%

			-		
Guarantee option	Minimum investment (\$)	MER (%)	Management fee (%)	Net asset value per unit (\$)	Units outstanding
InvestmentPlus	2,500	2.11	1.62	10.6491	1,447,084
IncomePlus	25,000	2.11	1.62	10.0208	58,705
EstatePlus	10,000	2.11	1.62	10.6491	211,430

Contracts opened on or after October 28, 2013 will not have access to funds in the IncomePlus Series unless it is a sale resulting from a transfer from an existing contract that holds the IncomePlus Series. EstatePlus Series is only available to clients with GIF Select contracts opened on or before May 13, 2016. For information on Elite and F-Class sales charge options, refer to page 3.

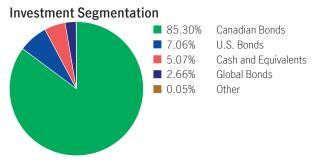
What does the fund invest in?

This segregated fund has a "fund-of-fund" structure and invests into the Manulife Bond Fund. The underlying mutual fund trust holds primarily Canadian fixed income investments.

Top 10 investments (of the underlying fund)

rop 10 investments (or the underlying rand)	
Canada Housing Trust No.1, 3.55%, 9/15/2032	2.15%
Province of Ontario, 3.75%, 12/2/2053	1.84%
Zeus Receivables Trust, 1/3/2023	1.68%
Province of Ontario, 2.55%, 12/2/2052	1.34%
Province of Quebec, 3.5%, 12/1/2045	1.25%
Province of Ontario, 3.45%, 6/2/2045	1.11%
Toronto-Dominion Bank (FRN), 0.03%, 4/22/2030	1.04%
Province of British Columbia, 2.75%, 6/18/2052	1.04%
Province of Alberta, 2.95%, 6/1/2052	0.94%
National Bank of Canada, 5.3%, 11/3/2025	0.89%
Total	13.27%

Total investments: 439



Are there any guarantees?

This fund is being offered under an insurance contract. It comes with guarantees that may protect your investment if the markets go down. The MER includes a separate insurance fee that is charged for the guarantees. For details, please refer to the Information Folder and Contract.

How has the fund performed?

This section tells you how the fund has performed over the past 10 years for a contractholder who has chosen InvestmentPlus Series. Returns are after the MER has been deducted.

It's important to note that this doesn't tell you how the fund will perform in the future. Also, your actual return will depend on the guarantee option and sales charge option you choose and on your personal tax situation.

Average return

A person who invested \$1,000 in the fund and chose the InvestmentPlus Series 10 years ago has \$994.77 on December 31, 2022. This works out to an average of -0.05% per year.

Year-by-year returns Any values close to zero may not be visible.

This chart shows how the fund has performed in each of the past 10 years for a contractholder who chose the InvestmentPlus Series. In the last 10 years the fund was up in value 5 years and down in value 5 years.



For illustration purposes only. Actual segregated fund performance could be expected to vary and will depend on the guarantee option you choose.

How risky is it?

The value of your investments can go down. Please see the Information Folder for further details.



Who is this fund for?

This fund may be right for a person seeking interest income with an emphasis on capital preservation.

The following tables show the fees and expenses you could pay to invest in or sell units of the fund, and will depend on the guarantee option and sales charge option you choose. The ongoing fees and expenses are different for each guarantee option.

1. Sales Charges

Sales charge option	What you pay		How it works
Front End Sales Charge	Up to 5.0% of the amount you invest		You and your advisor decide on the rate The initial sales charge is deducted from the amount you invest. It is paid as a commission
Deferred Sales Charge (DSC) *	If you sell within: 1 year of buying 2 years of buying 3 years of buying 4 years of buying 5 years of buying 6 years of buying 7 years of buying After 7 years	% 5.50 5.00 5.00 4.00 4.00 3.00 2.00 0.00	The sales charge is deducted from the amount you sell You can sell up to 10% (20% for RRIF tax types) of your units each year without paying a sales charge You can switch to units of other funds within the same guarantee option and sales charge option without paying any sales charge. The sales charge schedule will be based on the date you invest in your first fund Any sales charge you pay goes to Manulife
Low Load Sales Charge *	If you sell within: 1 year of buying 2 years of buying 3 years of buying After 3 years	% 2.50 2.00 1.50 0.00	
No Load Sales Charge	There are no charges to you.		When you invest, Manulife pays a commission of up to 3.0%. Your servicing advisor may have to return a portion of the commission to Manulife if you sell units within the first 2 or 4 years from deposit, depending on the applicable chargeback schedule.

^{*} Back-end and low-load sales charge options no longer allow new deposits, subsequent deposits, new or existing PACs or switches in from other sales charge options. Switches within the same sales charge option are permitted. Existing investments in these sales charge options will remain invested and the existing sales charge schedule will apply to any withdrawals.

2. Ongoing Fund Expenses

The management expense ratio (MER) includes the management fee and operating expenses of the fund and, if applicable, any underlying fund(s). The MER includes the insurance cost for the guarantee. You don't pay these expenses directly. Additional fees will apply to the IncomePlus and EstatePlus guarantee options and are paid out of the contract each year. The fund fee rate for this fund is a Level 1. MERs and guarantee fees affect you because they reduce the return you get on your investment. For details about how the guarantees work, see your Information Folder and Contract.

Guarantee option	MER (Annual rate as a % of the fund value)	Management fee (%)	Fund fee rate (%)
InvestmentPlus	2.11	1.62	_
IncomePlus	2.11	1.62	0.55
EstatePlus	2.11	1.62	0.25

Trailing commission

Manulife pays a trailing commission of up to 0.50% of the value of your investments each year for as long as you own the fund. It is for the services and advice your advisor provides to you. The trailing commission is paid out of the management fee. You don't pay these expenses directly. The rate depends on the sales charge option you choose.

3. Other Fees

Trading Fees apply to all guarantee options and sales charge options and are paid to Manulife.

Fee	What you pay
Frequent Trading Fee	2% of the value of units you trade for switches exceeding 5 per year.
Early Withdrawal Fee	2% of the value of units you sell or transfer within 90 days of buying them.
Small Policy Fee	\$100 annual fee is applied to IncomePlus with a GWB Benefit Base that is below the initial deposit minimum. It is also applied to EstatePlus with a Death Benefit Guarantee that is below the initial deposit minimum.

What if I change my mind?

You can change your mind about your investment in a fund within two business days of the earlier of the date you received confirmation or five business days after it is mailed. You can also change your mind about subsequent transactions you make under the contract within two business days of the earlier of the date you received confirmation or five business days after it is mailed. In this case, the right to cancel only applies to the new transaction.

Unless otherwise noted, the investment objective of the underlying fund is the same or substantially similar as the segregated fund objective. Refer to the underlying fund Prospectus and/or the Investment Policy Statement (IPS) for the complete objective and strategy of the underlying fund.

Objective: The Fund seeks to earn the highest level of income consistent with the preservation of capital with some capital appreciation by investing primarily in bonds and debentures of various terms issued or guaranteed by Canadian federal, provincial or municipal governments or corporations.

Strategy: This Fund will invest in units of the underlying mutual fund or a substantially similar fund.

Information specific to Elite and F-Class sales charge options

Elite (available only to GIF Select InvestmentPlus contracts opened on or before October 3, 2014)

This section shows the information specific to the Elite sales charge option of this fund. When investing a minimum of \$1 million dollars you may qualify for Elite pricing which offers a lower management expense ratio than other sales charge options in the same product.

What you pay

- For the Elite front-end sales charge option, you pay up to 3.0% of the amount you invest.
- For the Elite back-end and Elite low-load sales charge options, refer to the sales charge table on page 2 for details.
- These are separate fees in addition to the MER.

Guarantee option	Minimum investment (\$)	MER (%)	Management fee (%)	Net asset value per unit (\$)	Units outstanding
InvestmentPlus	1,000,000	1.52	1.24	11.3819	100,567
IncomePlus	1,000,000	1.62	1.24	10.9181	10
EstatePlus	1,000,000	1.52	1.24	11.3819	24,667

F-Class

This section shows the information specific to the F-Class sales charge option of this fund. Funds in the F-Class sales charge option are available for investors who have feebased or wrap accounts with their dealer.

What you pay

- Sales charges are generally negotiated between you and your dealer
- Collection of these fees will occur within the dealer account and not from the contract
- These are separate fees in addition to the MER

Guarantee option	Minimum investment (\$)	MER (%)	Management fee (%)	Net asset value per unit (\$)	Units outstanding
InvestmentPlus	2,500	1.27	0.95	11.4991	7,557
IncomePlus	25,000	1.29	0.95	11.0580	10
EstatePlus	10,000	1.27	0.95	11.4991	_

For more information

This summary may not contain all the information you need. Please read the Information Folder and Contract or you may contact us at:

Manulife

500 King Street North, Waterloo ON N2J4C6 www.manulifeim.ca Canada, Outside of Quebec 1-888-790-4387 Quebec & French Business 1-800-355-6776

Manulife Fidelity Canadian Bond GIF Select

Effective June 1, 2023 or thereabout, the deferred and low load sales charge options, where offered, will no longer be available for purchase and subsequent deposit.

Quick Facts

Date Fund Available: October 2009Underlying Fund Manager: Fidelity Investments Canada ULCTotal Fund Value: \$65,128,506Date Fund Created: January 1997Total Units Outstanding: 5,327,473Portfolio Turnover Rate: 5.67%

Guarantee option	Minimum investment (\$)	MER (%)	Management fee (%)	Net asset value per unit (\$)	Units outstanding
InvestmentPlus	2,500	2.30	1.79	11.2431	806,386
IncomePlus	25,000	2.32	1.79	9.8599	37,144
EstatePlus	10,000	2.30	1.79	11.2431	184,043

Contracts opened on or after October 28, 2013 will not have access to funds in the IncomePlus Series unless it is a sale resulting from a transfer from an existing contract that holds the IncomePlus Series. EstatePlus Series is only available to clients with GIF Select contracts opened on or before May 13, 2016. For information on Elite and F-Class sales charge options, refer to page 3.

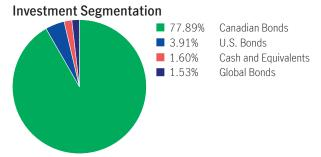
What does the fund invest in?

This segregated fund has a "fund-of-fund" structure and invests into the Fidelity Canadian Bond Fund. The underlying mutual fund trust holds primarily Canadian fixed income investments.

Top 10 investments (of the underlying fund)

Canada Housing Trust No.1, 3.55%, 9/15/2032	3.07%
Gov. of Canada, 1.5%, 12/1/2031	1.72%
Gov. of Canada, 1.75%, 12/1/2053	1.38%
Province of Ontario, 2.6%, 6/2/2025	1.32%
Province of Ontario, 2.7%, 6/2/2029	1.29%
Canada Housing Trust No.1, 1.55%, 12/15/2026	1.15%
Province of Ontario, 1.75%, 9/8/2025	1.09%
Province of Quebec, 5%, 12/1/2041	1.08%
Gov. of Canada, 1.25%, 12/1/2047	1.07%
Canada Housing Trust No.1, 0.03%, 3/15/2028	0.96%
Total	14.12%

Total investments: 463



Are there any guarantees?

This fund is being offered under an insurance contract. It comes with guarantees that may protect your investment if the markets go down. The MER includes a separate insurance fee that is charged for the guarantees. For details, please refer to the Information Folder and Contract.

How has the fund performed?

This section tells you how the fund has performed over the past 10 years for a contractholder who has chosen InvestmentPlus Series. Returns are after the MER has been deducted.

It's important to note that this doesn't tell you how the fund will perform in the future. Also, your actual return will depend on the guarantee option and sales charge option you choose and on your personal tax situation.

Average return

A person who invested \$1,000 in the fund and chose the InvestmentPlus Series 10 years ago has \$980.43 on December 31, 2022. This works out to an average of -0.20% per year.

Year-by-year returns Any values close to zero may not be visible.

This chart shows how the fund has performed in each of the past 10 years for a contractholder who chose the InvestmentPlus Series. In the last 10 years the fund was up in value 6 years and down in value 4 years.



For illustration purposes only. Actual segregated fund performance could be expected to vary and will depend on the guarantee option you choose.

How risky is it?

The value of your investments can go down. Please see the Information Folder for further details.



Who is this fund for?

This fund may be right for a person seeking interest income with an emphasis on capital preservation.

The following tables show the fees and expenses you could pay to invest in or sell units of the fund, and will depend on the guarantee option and sales charge option you choose. The ongoing fees and expenses are different for each guarantee option.

1. Sales Charges

Sales charge option	What you pay		How it works
Front End Sales Charge	Up to 5.0% of the amount you invest		You and your advisor decide on the rate The initial sales charge is deducted from the amount you invest. It is paid as a commission
Deferred Sales Charge (DSC) *	If you sell within: 1 year of buying 2 years of buying 3 years of buying 4 years of buying 5 years of buying 6 years of buying 7 years of buying After 7 years	% 5.50 5.00 5.00 4.00 4.00 3.00 2.00 0.00	The sales charge is deducted from the amount you sell You can sell up to 10% (20% for RRIF tax types) of your units each year without paying a sales charge You can switch to units of other funds within the same guarantee option and sales charge option without paying any sales charge. The sales charge schedule will be based on the date you invest in your first fund Any sales charge you pay goes to Manulife
Low Load Sales Charge *	If you sell within: 1 year of buying 2 years of buying 3 years of buying After 3 years	% 2.50 2.00 1.50 0.00	
No Load Sales Charge	There are no charges to you.		When you invest, Manulife pays a commission of up to 3.0%. Your servicing advisor may have to return a portion of the commission to Manulife if you sell units within the first 2 or 4 years from deposit, depending on the applicable chargeback schedule.

^{*} Back-end and low-load sales charge options no longer allow new deposits, subsequent deposits, new or existing PACs or switches in from other sales charge options. Switches within the same sales charge option are permitted. Existing investments in these sales charge options will remain invested and the existing sales charge schedule will apply to any withdrawals.

2. Ongoing Fund Expenses

The management expense ratio (MER) includes the management fee and operating expenses of the fund and, if applicable, any underlying fund(s). The MER includes the insurance cost for the guarantee. You don't pay these expenses directly. Additional fees will apply to the IncomePlus and EstatePlus guarantee options and are paid out of the contract each year. The fund fee rate for this fund is a Level 1. MERs and guarantee fees affect you because they reduce the return you get on your investment. For details about how the guarantees work, see your Information Folder and Contract.

MER (Annual rate as a % of the fund value)	Management fee (%)	Fund fee rate (%)
2.30	1.79	_
2.32	1.79	0.55
2.30	1.79	0.25
	2.30	2.30 1.79 2.32 1.79

Trailing commission

Manulife pays a trailing commission of up to 0.50% of the value of your investments each year for as long as you own the fund. It is for the services and advice your advisor provides to you. The trailing commission is paid out of the management fee. You don't pay these expenses directly. The rate depends on the sales charge option you choose.

3. Other Fees

Trading Fees apply to all guarantee options and sales charge options and are paid to Manulife.

Fee	What you pay
Frequent Trading Fee	2% of the value of units you trade for switches exceeding 5 per year.
Early Withdrawal Fee	2% of the value of units you sell or transfer within 90 days of buying them.
Small Policy Fee	\$100 annual fee is applied to IncomePlus with a GWB Benefit Base that is below the initial deposit minimum. It is also applied to EstatePlus with a Death Benefit Guarantee that is below the initial deposit minimum.

What if I change my mind?

You can change your mind about your investment in a fund within two business days of the earlier of the date you received confirmation or five business days after it is mailed. You can also change your mind about subsequent transactions you make under the contract within two business days of the earlier of the date you received confirmation or five business days after it is mailed. In this case, the right to cancel only applies to the new transaction.

Unless otherwise noted, the investment objective of the underlying fund is the same or substantially similar as the segregated fund objective. Refer to the underlying fund Prospectus and/or the Investment Policy Statement (IPS) for the complete objective and strategy of the underlying fund.

Objective: The Fund aims to provide a steady flow of income. It invests primarily in Canadian fixed income securities.

Strategy: This Fund will invest in units of the underlying mutual fund or a substantially similar fund.

Information specific to Elite and F-Class sales charge options

Elite (available only to GIF Select InvestmentPlus contracts opened on or before October 3, 2014)

This section shows the information specific to the Elite sales charge option of this fund. When investing a minimum of \$1 million dollars you may qualify for Elite pricing which offers a lower management expense ratio than other sales charge options in the same product.

What you pay

- For the Elite front-end sales charge option, you pay up to 3.0% of the amount you invest.
- For the Elite back-end and Elite low-load sales charge options, refer to the sales charge table on page 2 for details.
- These are separate fees in addition to the MER.

Guarantee option	Minimum investment (\$)	MER (%)	Management fee (%)	Net asset value per unit (\$)	Units outstanding
InvestmentPlus	1,000,000	1.72	1.38	12.0822	10
IncomePlus	1,000,000	1.81	1.38	10.9569	10
EstatePlus	1,000,000	1.72	1.38	12.0822	_

F-Class

This section shows the information specific to the F-Class sales charge option of this fund. Funds in the F-Class sales charge option are available for investors who have feebased or wrap accounts with their dealer.

What you pay

- Sales charges are generally negotiated between you and your dealer
- Collection of these fees will occur within the dealer account and not from the contract
- These are separate fees in addition to the MER

Guarantee option	Minimum investment (\$)	MER (%)	Management fee (%)	Net asset value per unit (\$)	Units outstanding
InvestmentPlus	2,500	1.81	1.38	11.6913	10
IncomePlus	25,000	1.81	1.38	10.9569	10
EstatePlus	10,000	1.81	1.38	11.6913	_

For more information

This summary may not contain all the information you need. Please read the Information Folder and Contract or you may contact us at:

Manulife

500 King Street North, Waterloo ON N2J4C6 www.manulifeim.ca Canada, Outside of Quebec 1-888-790-4387 Quebec & French Business 1-800-355-6776

Manulife Corporate Bond GIF Select

Effective June 1, 2023 or thereabout, the deferred and low load sales charge options, where offered, will no longer be available for purchase and subsequent deposit.

Quick Facts

Date Fund Available: October 2009 Underlying Fund Manager: Manulife Investment Management Limited Total Fund Value: \$77,086,278

Date Fund Created: January 2005 Total Units Outstanding: 5,007,266 Portfolio Turnover Rate: 7.87%

Guarantee option	Minimum investment (\$)	MER (%)	Management fee (%)	Net asset value per unit (\$)	Units outstanding
InvestmentPlus	2,500	2.13	1.64	14.6359	1,657,807

Contracts opened on or after October 28, 2013 will not have access to funds in the IncomePlus Series unless it is a sale resulting from a transfer from an existing contract that holds the IncomePlus Series. EstatePlus Series is only available to clients with GIF Select contracts opened on or before May 13, 2016. For information on Elite and F-Class sales charge options, refer to page 3.

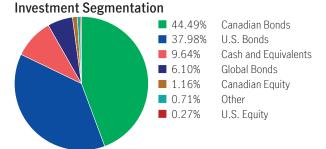
What does the fund invest in?

This segregated fund has a "fund-of-fund" structure and invests into the Manulife Corporate Bond Fund. The underlying mutual fund trust holds primarily Canadian and U.S. fixed income investments.

Top 10 investments (of the underlying fund)

		, .		,	
Federal Home Loan Banks, 1	/6/2023				3.67%
Cenovus Energy Inc., 3.5%, 2	2/7/2028				1.90%
Federal Home Loan Banks, 1	/23/2023				1.60%
Rogers Communications Inc.	(FRN), 5.25%, 3	3/15/2	2082		1.59%
United States Treasury Note,	2.88%, 5/15/2	2032			1.36%
Bank of Nova Scotia (The), 4	.5%, 12/16/20	25			1.11%
Morguard Corporation, 0.04	%, 9/28/2023				1.03%
United States Treasury Note,	3%, 8/15/205	2			1.00%
Athene Global Funding, 2.1%	, 9/24/2025				0.94%
First Capital REIT, 3.75%, 7/	12/2027				0.76%
Total					14 96%

Total investments: 383



Are there any guarantees?

This fund is being offered under an insurance contract. It comes with guarantees that may protect your investment if the markets go down. The MER includes a separate insurance fee that is charged for the guarantees. For details, please refer to the Information Folder and Contract.

How has the fund performed?

This section tells you how the fund has performed over the past 10 years for a contractholder who has chosen InvestmentPlus Series. Returns are after the MER has been deducted.

It's important to note that this doesn't tell you how the fund will perform in the future.

Also, your actual return will depend on the guarantee option and sales charge option you choose and on your personal tax situation.

Average return

A person who invested \$1,000 in the fund and chose the InvestmentPlus Series 10 years ago has \$1,165.45 on December 31, 2022. This works out to an average of 1.54% per year.

Year-by-year returns Any values close to zero may not be visible.

This chart shows how the fund has performed in each of the past 10 years for a contractholder who chose the InvestmentPlus Series. In the last 10 years the fund was up in value 7 years and down in value 3 years.



For illustration purposes only. Actual segregated fund performance could be expected to vary and will depend on the guarantee option you choose.

How risky is it?

The value of your investments can go down. Please see the Information Folder for further details.



Who is this fund for?

This fund may be right for a person seeking interest income with an emphasis on capital preservation.

The following tables show the fees and expenses you could pay to invest in or sell units of the fund, and will depend on the guarantee option and sales charge option you choose. The ongoing fees and expenses are different for each guarantee option.

1. Sales Charges

Sales charge option	What you pay		How it works
Front End Sales Charge	Up to 5.0% of the amount you invest		You and your advisor decide on the rate The initial sales charge is deducted from the amount you invest. It is paid as a commission
Deferred Sales Charge (DSC) *	If you sell within: 1 year of buying 2 years of buying 3 years of buying 4 years of buying 5 years of buying 6 years of buying 7 years of buying After 7 years	% 5.50 5.00 5.00 4.00 4.00 3.00 2.00 0.00	The sales charge is deducted from the amount you sell You can sell up to 10% (20% for RRIF tax types) of your units each year without paying a sales charge You can switch to units of other funds within the same guarantee option and sales charge option without paying any sales charge. The sales charge schedule will be based on the date you invest in your first fund Any sales charge you pay goes to Manulife
Low Load Sales Charge *	If you sell within: 1 year of buying 2 years of buying 3 years of buying After 3 years	% 2.50 2.00 1.50 0.00	
No Load Sales Charge	There are no charges to you.		When you invest, Manulife pays a commission of up to 3.0%. Your servicing advisor may have to return a portion of the commission to Manulife if you sell units within the first 2 or 4 years from deposit, depending on the applicable chargeback schedule.

^{*} Back-end and low-load sales charge options no longer allow new deposits, subsequent deposits, new or existing PACs or switches in from other sales charge options. Switches within the same sales charge option are permitted. Existing investments in these sales charge options will remain invested and the existing sales charge schedule will apply to any withdrawals.

2. Ongoing Fund Expenses

The management expense ratio (MER) includes the management fee and operating expenses of the fund and, if applicable, any underlying fund(s). The MER includes the insurance cost for the guarantee. You don't pay these expenses directly. MERs and guarantee fees affect you because they reduce the return you get on your investment. For details about how the guarantees work, see your Information Folder and Contract.

Guarantee option	MER (Annual rate as a % of	Management fee	Fund fee
	the fund value)	(%)	rate (%)
InvestmentPlus	2.13	1.64	_

Trailing commission

Manulife pays a trailing commission of up to 0.50% of the value of your investments each year for as long as you own the fund. It is for the services and advice your advisor provides to you. The trailing commission is paid out of the management fee. You don't pay these expenses directly. The rate depends on the sales charge option you choose.

3. Other Fees

Trading Fees apply to all guarantee options and sales charge options and are paid to Manulife.

Fee	What you pay			
Frequent Trading Fee 2% of the value of units you trade for switches exceeding 5 per year.				
Early Withdrawal Fee 2% of the value of units you sell or transfer within 90 days of buying them.				

What if I change my mind?

You can change your mind about your investment in a fund within two business days of the earlier of the date you received confirmation or five business days after it is mailed. You can also change your mind about subsequent transactions you make under the contract within two business days of the earlier of the date you received confirmation or five business days after it is mailed. In this case, the right to cancel only applies to the new transaction.

Unless otherwise noted, the investment objective of the underlying fund is the same or substantially similar as the segregated fund objective. Refer to the underlying fund Prospectus and/or the Investment Policy Statement (IPS) for the complete objective and strategy of the underlying fund.

Objective: The Fund seeks to obtain long-term returns and a steady flow of income. The Fund invests primarily in a diversified portfolio of Canadian and U.S. investment grade corporate and high yield bonds.

Strategy: This Fund will invest in units of the underlying mutual fund or a substantially similar fund.

Information specific to Elite and F-Class sales charge options

Elite (available only to GIF Select InvestmentPlus contracts opened on or before October 3, 2014)

This section shows the information specific to the Elite sales charge option of this fund. When investing a minimum of \$1 million dollars you may qualify for Elite pricing which offers a lower management expense ratio than other sales charge options in the same product.

What you pay

- For the Elite front-end sales charge option, you pay up to 3.0% of the amount you invest.
- For the Elite back-end and Elite low-load sales charge options, refer to the sales charge table on page 2 for details.
- These are separate fees in addition to the MER.

Guarantee option	Minimum investment (\$)	MER (%)	Management fee (%)	Net asset value per unit (\$)	Units outstanding
InvestmentPlus	1,000,000	1.58	1.24	15.7038	69,241

F-Class

This section shows the information specific to the F-Class sales charge option of this fund. Funds in the F-Class sales charge option are available for investors who have feebased or wrap accounts with their dealer.

What you pay

- Sales charges are generally negotiated between you and your dealer
- Collection of these fees will occur within the dealer account and not from the contract
- These are separate fees in addition to the MER

Guarantee option	Minimum investment (\$)	MER (%)	Management fee (%)	Net asset value per unit (\$)	Units outstanding
InvestmentPlus	2,500	1.35	0.97	14.2082	7,564

For more information

This summary may not contain all the information you need. Please read the Information Folder and Contract or you may contact us at:

Manulife

500 King Street North, Waterloo ON N2J4C6 www.manulifeim.ca Canada, Outside of Quebec 1-888-790-4387

Quebec & French Business 1-800-355-6776

Manulife U.S. Unconstrained Bond GIF Select

Effective June 1, 2023 or thereabout, the deferred and low load sales charge options, where offered, will no longer be available for purchase and subsequent deposit.

Quick Facts

Date Fund Available: October 2013Underlying Fund Manager: Manulife Investment Management LimitedTotal Fund Value: \$18,673,577Date Fund Created: October 2013Total Units Outstanding: 1,416,789Portfolio Turnover Rate: 10.18%

Guarantee option	Minimum investment (\$)	MER (%)	Management fee (%)	Net asset value per unit (\$)	Units outstanding
InvestmentPlus	2,500	2.28	1.80	13.3508	1,102,857

Contracts opened on or after October 28, 2013 will not have access to funds in the IncomePlus Series unless it is a sale resulting from a transfer from an existing contract that holds the IncomePlus Series. EstatePlus Series is only available to clients with GIF Select contracts opened on or before May 13, 2016. For information on Elite and F-Class sales charge options, refer to page 3.

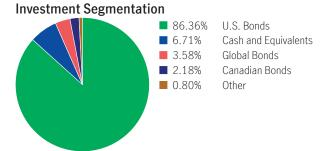
What does the fund invest in?

This segregated fund has a "fund-of-fund" structure and invests into the Manulife U.S. Unconstrained Bond Fund. The underlying mutual fund trust holds primarily U.S. fixed income investments.

Top 10 investments (of the underlying fund)

1.15%
1.10%
1.02%
0.93%
0.83%
0.82%
0.82%
0.78%
0.77%
0.75%
8.96%

Total investments: 251



Are there any guarantees?

This fund is being offered under an insurance contract. It comes with guarantees that may protect your investment if the markets go down. The MER includes a separate insurance fee that is charged for the guarantees. For details, please refer to the Information Folder and Contract.

How has the fund performed?

This section tells you how the fund has performed over the past 9 years for a contractholder who has chosen InvestmentPlus Series. Returns are after the MER has been deducted.

It's important to note that this doesn't tell you how the fund will perform in the future.

Also, your actual return will depend on the guarantee option and sales charge option you choose and on your personal tax situation.

Average return

A person who invested \$1,000 in the fund and chose the InvestmentPlus Series on October 7, 2013 has \$1,335.19 on December 31, 2022. This works out to an average of 3.18% per year.

Year-by-year returns Any values close to zero may not be visible.

This chart shows how the fund has performed in each of the past 9 years for a contractholder who chose the InvestmentPlus Series. In the last 9 years the fund was up in value 7 years and down in value 2 years.



For illustration purposes only. Actual segregated fund performance could be expected to vary and will depend on the guarantee option you choose.

How risky is it?

The value of your investments can go down. Please see the Information Folder for further details.



Who is this fund for?

This fund may be right for a person seeking interest income with an emphasis on capital preservation.

The following tables show the fees and expenses you could pay to invest in or sell units of the fund, and will depend on the guarantee option and sales charge option you choose. The ongoing fees and expenses are different for each guarantee option.

1. Sales Charges

Sales charge option	What you pay		How it works
Front End Sales Charge	Up to 5.0% of the amount you invest		You and your advisor decide on the rate The initial sales charge is deducted from the amount you invest. It is paid as a commission
Deferred Sales Charge (DSC) *	If you sell within: 1 year of buying 2 years of buying 3 years of buying 4 years of buying 5 years of buying 6 years of buying 7 years of buying After 7 years	% 5.50 5.00 5.00 4.00 4.00 3.00 2.00 0.00	The sales charge is deducted from the amount you sell You can sell up to 10% (20% for RRIF tax types) of your units each year without paying a sales charge You can switch to units of other funds within the same guarantee option and sales charge option without paying any sales charge. The sales charge schedule will be based on the date you invest in your first fund Any sales charge you pay goes to Manulife
Low Load Sales Charge *	If you sell within: 1 year of buying 2 years of buying 3 years of buying After 3 years	% 2.50 2.00 1.50 0.00	
No Load Sales Charge	There are no charges to you.		When you invest, Manulife pays a commission of up to 3.0%. Your servicing advisor may have to return a portion of the commission to Manulife if you sell units within the first 2 or 4 years from deposit, depending on the applicable chargeback schedule.

^{*} Back-end and low-load sales charge options no longer allow new deposits, subsequent deposits, new or existing PACs or switches in from other sales charge options. Switches within the same sales charge option are permitted. Existing investments in these sales charge options will remain invested and the existing sales charge schedule will apply to any withdrawals.

2. Ongoing Fund Expenses

The management expense ratio (MER) includes the management fee and operating expenses of the fund and, if applicable, any underlying fund(s). The MER includes the insurance cost for the guarantee. You don't pay these expenses directly. MERs and guarantee fees affect you because they reduce the return you get on your investment. For details about how the guarantees work, see your Information Folder and Contract.

Guarantee option	MER (Annual rate as a % of	Management fee	Fund fee
	the fund value)	(%)	rate (%)
InvestmentPlus	2.28	1.80	_

Trailing commission

Manulife pays a trailing commission of up to 0.50% of the value of your investments each year for as long as you own the fund. It is for the services and advice your advisor provides to you. The trailing commission is paid out of the management fee. You don't pay these expenses directly. The rate depends on the sales charge option you choose.

3. Other Fees

Trading Fees apply to all guarantee options and sales charge options and are paid to Manulife.

Fee	What you pay			
Frequent Trading Fee 2% of the value of units you trade for switches exceeding 5 per year.				
Early Withdrawal Fee 2% of the value of units you sell or transfer within 90 days of buying them.				

What if I change my mind?

You can change your mind about your investment in a fund within two business days of the earlier of the date you received confirmation or five business days after it is mailed. You can also change your mind about subsequent transactions you make under the contract within two business days of the earlier of the date you received confirmation or five business days after it is mailed. In this case, the right to cancel only applies to the new transaction.

Unless otherwise noted, the investment objective of the underlying fund is the same or substantially similar as the segregated fund objective. Refer to the underlying fund Prospectus and/or the Investment Policy Statement (IPS) for the complete objective and strategy of the underlying fund.

Objective: The Fund seeks to provide long-term total return consisting of income and the potential for capital appreciation by investing primarily in a portfolio of U.S. investment grade and high yield debt securities.

Strategy: This Fund will invest in units of the underlying mutual fund or a substantially similar fund.

Information specific to Elite and F-Class sales charge options

Elite (available only to GIF Select InvestmentPlus contracts opened on or before October 3, 2014)

This section shows the information specific to the Elite sales charge option of this fund. When investing a minimum of \$1 million dollars you may qualify for Elite pricing which offers a lower management expense ratio than other sales charge options in the same product.

What you pay

- For the Elite front-end sales charge option, you pay up to 3.0% of the amount you invest.
- For the Elite back-end and Elite low-load sales charge options, refer to the sales charge table on page 2 for details.
- These are separate fees in addition to the MER.

Guarantee option	Minimum investment (\$)	MER (%)	Management fee (%)	Net asset value per unit (\$)	Units outstanding
InvestmentPlus	1,000,000	1.80	1.40	14.1010	10

F-Class

This section shows the information specific to the F-Class sales charge option of this fund. Funds in the F-Class sales charge option are available for investors who have feebased or wrap accounts with their dealer.

What you pay

- Sales charges are generally negotiated between you and your dealer
- Collection of these fees will occur within the dealer account and not from the contract
- These are separate fees in addition to the MER

Guarantee option	Minimum investment (\$)	MER (%)	Management fee (%)	Net asset value per unit (\$)	Units outstanding
InvestmentPlus	2,500	1.48	1.12	14.8220	10

For more information

This summary may not contain all the information you need. Please read the Information Folder and Contract or you may contact us at:

Manulife

500 King Street North, Waterloo ON N2J4C6 www.manulifeim.ca Canada, Outside of Quebec 1-888-790-4387

Quebec & French Business 1-800-355-6776

Manulife Global Unconstrained Bond GIF Select

Effective June 1, 2023 or thereabout, the deferred and low load sales charge options, where offered, will no longer be available for purchase and subsequent deposit.

Quick Facts

Date Fund Available: May 2019 Underlying Fund Manager: Manulife Investment Management Limited Total Fund Value: \$6,040,068

Date Fund Created: May 2019 Total Units Outstanding: 632,356 Portfolio Turnover Rate: 19.69%

Guarantee option	Minimum investment (\$)	MER (%)	Management fee (%)	Net asset value per unit (\$)	Units outstanding
InvestmentPlus	2,500	2.17	1.93	9.5353	586,822

Contracts opened on or after October 28, 2013 will not have access to funds in the IncomePlus Series unless it is a sale resulting from a transfer from an existing contract that holds the IncomePlus Series. EstatePlus Series is only available to clients with GIF Select contracts opened on or before May 13, 2016. For information on Elite and F-Class sales charge options, refer to page 3.

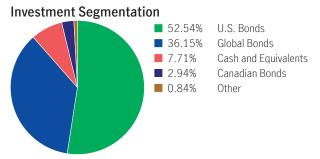
What does the fund invest in?

This segregated fund has a "fund-of-fund" structure and invests into the Manulife Global Unconstrained Bond Fund. The underlying mutual fund trust holds primarily Canadian fixed income investments.

Top 10 investments (of the underlying fund)

Total	6 94%
ING Groep N.V. (FRN), 6.5%, 12/31/2049	0.49%
Cemex S.A.B. de C.V., 3.88%, 7/11/2031	0.51%
Qorvo Inc., 3.38%, 4/1/2031	0.53%
Barclays PLC (FRN), 8%, 12/31/2049	0.53%
Bank of America Corp. (FRN), 6.1%, 12/29/2049	0.54%
Occidental Petroleum Corp., 6.63%, 9/1/2030	0.56%
HCA Inc., 3.5%, 9/1/2030	0.60%
5/2/2025	
Sixsigma Networks Mexico S.A. de C.V. (KIO Networks), 7.5%,	0.61%
Lamb Weston Holdings Inc., 4.13%, 1/31/2030	0.70%
United States Treasury Note, 0.25%, 3/15/2024	1.87%

Total investments: 470



Are there any guarantees?

This fund is being offered under an insurance contract. It comes with guarantees that may protect your investment if the markets go down. The MER includes a separate insurance fee that is charged for the guarantees. For details, please refer to the Information Folder and Contract.

How has the fund performed?

This section tells you how the fund has performed over the past 3 years for a contractholder who has chosen InvestmentPlus Series. Returns are after the MER has been deducted.

It's important to note that this doesn't tell you how the fund will perform in the future.

Also, your actual return will depend on the guarantee option and sales charge option you choose and on your personal tax situation.

Average return

A person who invested \$1,000 in the fund and chose the InvestmentPlus Series on May 27, 2019 has \$953.46 on December 31, 2022. This works out to an average of -1.32% per year.

Year-by-year returns Any values close to zero may not be visible.

This chart shows how the fund has performed in each of the past 3 years for a contractholder who chose the InvestmentPlus Series. In the last 3 years the fund was up in value 1 year and down in value 2 years.



For illustration purposes only. Actual segregated fund performance could be expected to vary and will depend on the guarantee option you choose.

How risky is it?

The value of your investments can go down. Please see the Information Folder for further details.



Who is this fund for?

This fund may be right for a person seeking income, diversification and return potential by investing in fixed income securities. They are comfortable with a low level of investment risk

The following tables show the fees and expenses you could pay to invest in or sell units of the fund, and will depend on the guarantee option and sales charge option you choose. The ongoing fees and expenses are different for each guarantee option.

1. Sales Charges

Sales charge option	What you pay		How it works
Front End Sales Charge	Up to 5.0% of the amount you invest		You and your advisor decide on the rate The initial sales charge is deducted from the amount you invest. It is paid as a commission
Deferred Sales Charge (DSC) *	If you sell within: 1 year of buying 2 years of buying 3 years of buying 4 years of buying 5 years of buying 6 years of buying 7 years of buying After 7 years	% 5.50 5.00 5.00 4.00 4.00 3.00 2.00 0.00	The sales charge is deducted from the amount you sell You can sell up to 10% (20% for RRIF tax types) of your units each year without paying a sales charge You can switch to units of other funds within the same guarantee option and sales charge option without paying any sales charge. The sales charge schedule will be based on the date you invest in your first fund Any sales charge you pay goes to Manulife
Low Load Sales Charge *	If you sell within: 1 year of buying 2 years of buying 3 years of buying After 3 years	% 2.50 2.00 1.50 0.00	
No Load Sales Charge	There are no charges to you.		When you invest, Manulife pays a commission of up to 3.0%. Your servicing advisor may have to return a portion of the commission to Manulife if you sell units within the first 2 or 4 years from deposit, depending on the applicable chargeback schedule.

^{*} Back-end and low-load sales charge options no longer allow new deposits, subsequent deposits, new or existing PACs or switches in from other sales charge options. Switches within the same sales charge option are permitted. Existing investments in these sales charge options will remain invested and the existing sales charge schedule will apply to any withdrawals.

2. Ongoing Fund Expenses

The management expense ratio (MER) includes the management fee and operating expenses of the fund and, if applicable, any underlying fund(s). The MER includes the insurance cost for the guarantee. You don't pay these expenses directly. MERs and guarantee fees affect you because they reduce the return you get on your investment. For details about how the guarantees work, see your Information Folder and Contract.

Guarantee option	MER (Annual rate as a % of	Management fee	Fund fee
	the fund value)	(%)	rate (%)
InvestmentPlus	2.17	1.93	_

Trailing commission

Manulife pays a trailing commission of up to 0.50% of the value of your investments each year for as long as you own the fund. It is for the services and advice your advisor provides to you. The trailing commission is paid out of the management fee. You don't pay these expenses directly. The rate depends on the sales charge option you choose.

3. Other Fees

Trading Fees apply to all guarantee options and sales charge options and are paid to Manulife.

Fee	What you pay			
Frequent Trading Fee 2% of the value of units you trade for switches exceeding 5 per year.				
Early Withdrawal Fee 2% of the value of units you sell or transfer within 90 days of buying them.				

What if I change my mind?

You can change your mind about your investment in a fund within two business days of the earlier of the date you received confirmation or five business days after it is mailed. You can also change your mind about subsequent transactions you make under the contract within two business days of the earlier of the date you received confirmation or five business days after it is mailed. In this case, the right to cancel only applies to the new transaction.

Unless otherwise noted, the investment objective of the underlying fund is the same or substantially similar as the segregated fund objective. Refer to the underlying fund Prospectus and/or the Investment Policy Statement (IPS) for the complete objective and strategy of the underlying fund.

Objective: The Fund's investment objectives are to provide securityholders with monthly distributions and to preserve capital while providing the opportunity for long-term capital appreciation.

Strategy: This Fund will invest in units of the underlying mutual fund or a substantially similar fund.

Information specific to Elite and F-Class sales charge options

Elite (available only to GIF Select InvestmentPlus contracts opened on or before October 3, 2014)

This section shows the information specific to the Elite sales charge option of this fund. When investing a minimum of \$1 million dollars you may qualify for Elite pricing which offers a lower management expense ratio than other sales charge options in the same product.

What you pay

- For the Elite front-end sales charge option, you pay up to 3.0% of the amount you invest.
- For the Elite back-end and Elite low-load sales charge options, refer to the sales charge table on page 2 for details.
- These are separate fees in addition to the MER.

Guarantee option	Minimum investment (\$)	MER (%)	Management fee (%)	Net asset value per unit (\$)	Units outstanding
InvestmentPlus	1,000,000	1.74	1.52	9.9220	10

F-Class

This section shows the information specific to the F-Class sales charge option of this fund. Funds in the F-Class sales charge option are available for investors who have feebased or wrap accounts with their dealer.

What you pay

- Sales charges are generally negotiated between you and your dealer
- Collection of these fees will occur within the dealer account and not from the contract
- These are separate fees in addition to the MER

Guarantee option	Minimum investment (\$)	MER (%)	Management fee (%)	Net asset value per unit (\$)	Units outstanding
InvestmentPlus	2,500	1.35	1.17	9.8349	33,193

For more information

This summary may not contain all the information you need. Please read the Information Folder and Contract or you may contact us at:

Manulife

500 King Street North, Waterloo ON N2J4C6 www.manulifeim.ca Canada, Outside of Quebec 1-888-790-4387

Quebec & French Business 1-800-355-6776

Manulife Mackenzie Income GIF Select

Effective June 1, 2023 or thereabout, the deferred and low load sales charge options, where offered, will no longer be available for purchase and subsequent deposit.

Ouick Facts

Date Fund Available: October 2009Fund Manager: ManulifeTotal Fund Value: \$194,146,842Date Fund Created: May 2002Total Units Outstanding: 12,737,188Portfolio Turnover Rate: 3.55%

Guarantee option	Minimum investment (\$)	MER (%)	Management fee (%)	Net asset value per unit (\$)	Units outstanding
InvestmentPlus	2,500	2.46	1.93	15.1416	2,819,532
IncomePlus	25,000	2.45	1.93	13.1430	90,109
EstatePlus	10,000	2.46	1.93	15.1416	702,957

Contracts opened on or after October 28, 2013 will not have access to funds in the IncomePlus Series unless it is a sale resulting from a transfer from an existing contract that holds the IncomePlus Series. EstatePlus Series is only available to clients with GIF Select contracts opened on or before May 13, 2016. For information on Elite and F-Class sales charge options, refer to page 3.

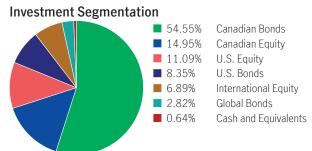
What does the fund invest in?

This segregated fund has a "fund-of-fund" structure that invests into the Manulife Sentinel Income Fund unit trust. The underlying unit trust holds primarily Canadian equities and Canadian fixed income investments.

Top 10 investments (of the underlying fund)

	,
Gov. of Canada, 1.5%, 12/1/2031	4.60%
Province of Ontario, 3.75%, 12/2/2053	2.97%
Province of Quebec, 3.25%, 9/1/2032	2.88%
Gov. of Canada, 2%, 6/1/2032	2.39%
Province of Quebec, 4.4%, 12/1/2055	1.88%
Royal Bank of Canada	1.53%
Province of Alberta, 3.1%, 6/1/2050	1.50%
Province of British Columbia, 1.55%, 6/18	3/2031 1.29%
Canada Housing Trust No.1, 1.1%, 3/15/	2031 1.03%
Province of Ontario, 3.75%, 6/2/2032	0.99%
Total	21.06%

Total investments: 613



Are there any guarantees?

This fund is being offered under an insurance contract. It comes with guarantees that may protect your investment if the markets go down. The MER includes a separate insurance fee that is charged for the guarantees. For details, please refer to the Information Folder and Contract.

How has the fund performed?

This section tells you how the fund has performed over the past 10 years for a contractholder who has chosen InvestmentPlus Series. Returns are after the MER has been deducted.

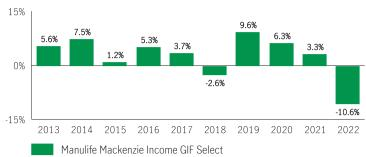
It's important to note that this doesn't tell you how the fund will perform in the future. Also, your actual return will depend on the guarantee option and sales charge option you choose and on your personal tax situation.

Average return

A person who invested \$1,000 in the fund and chose the InvestmentPlus Series 10 years ago has \$1,313.69 on December 31, 2022. This works out to an average of 2.77% per year.

Year-by-year returns Any values close to zero may not be visible.

This chart shows how the fund has performed in each of the past 10 years for a contractholder who chose the InvestmentPlus Series. In the last 10 years the fund was up in value 8 years and down in value 2 years.



For illustration purposes only. Actual segregated fund performance could be expected to vary and will depend on the guarantee option you choose.

How risky is it?

The value of your investments can go down. Please see the Information Folder for further details.



Who is this fund for?

This fund may be right for a person seeking a balance of growth and interest income and who is comfortable with the ups and downs of the equity and bond markets.

The following tables show the fees and expenses you could pay to invest in or sell units of the fund, and will depend on the guarantee option and sales charge option you choose. The ongoing fees and expenses are different for each guarantee option.

1. Sales Charges

Sales charge option	What you pay		How it works
Front End Sales Charge	Up to 5.0% of the amount you invest		You and your advisor decide on the rate The initial sales charge is deducted from the amount you invest. It is paid as a commission
Deferred Sales Charge (DSC) *	If you sell within: 1 year of buying 2 years of buying 3 years of buying 4 years of buying 5 years of buying 6 years of buying 7 years of buying After 7 years	% 5.50 5.00 5.00 4.00 4.00 3.00 2.00 0.00	The sales charge is deducted from the amount you sell You can sell up to 10% (20% for RRIF tax types) of your units each year without paying a sales charge You can switch to units of other funds within the same guarantee option and sales charge option without paying any sales charge. The sales charge schedule will be based on the date you invest in your first fund Any sales charge you pay goes to Manulife
Low Load Sales Charge *	If you sell within: 1 year of buying 2 years of buying 3 years of buying After 3 years	% 2.50 2.00 1.50 0.00	
No Load Sales Charge	There are no charges to you.		When you invest, Manulife pays a commission of up to 3.0%. Your servicing advisor may have to return a portion of the commission to Manulife if you sell units within the first 2 or 4 years from deposit, depending on the applicable chargeback schedule.

^{*} Back-end and low-load sales charge options no longer allow new deposits, subsequent deposits, new or existing PACs or switches in from other sales charge options. Switches within the same sales charge option are permitted. Existing investments in these sales charge options will remain invested and the existing sales charge schedule will apply to any withdrawals.

2. Ongoing Fund Expenses

The management expense ratio (MER) includes the management fee and operating expenses of the fund and, if applicable, any underlying fund(s). The MER includes the insurance cost for the guarantee. You don't pay these expenses directly. Additional fees will apply to the IncomePlus and EstatePlus guarantee options and are paid out of the contract each year. The fund fee rate for this fund is a Level 2. MERs and guarantee fees affect you because they reduce the return you get on your investment. For details about how the guarantees work, see your Information Folder and Contract.

Guarantee option	MER (Annual rate as a % of the fund value)	Management fee (%)	Fund fee rate (%)
InvestmentPlus	2.46	1.93	_
IncomePlus	2.45	1.93	0.75
EstatePlus	2.46	1.93	0.35

Trailing commission

Manulife pays a trailing commission of up to 1.00% of the value of your investments each year for as long as you own the fund. It is for the services and advice your advisor provides to you. The trailing commission is paid out of the management fee. You don't pay these expenses directly. The rate depends on the sales charge option you choose.

3. Other Fees

Trading Fees apply to all guarantee options and sales charge options and are paid to Manulife.

Fee	What you pay
Frequent Trading Fee	2% of the value of units you trade for switches exceeding 5 per year.
Early Withdrawal Fee	2% of the value of units you sell or transfer within 90 days of buying them.
Small Policy Fee	\$100 annual fee is applied to IncomePlus with a GWB Benefit Base that is below the initial deposit minimum. It is also applied to EstatePlus with a Death Benefit Guarantee that is below the initial deposit minimum.

What if I change my mind?

You can change your mind about your investment in a fund within two business days of the earlier of the date you received confirmation or five business days after it is mailed. You can also change your mind about subsequent transactions you make under the contract within two business days of the earlier of the date you received confirmation or five business days after it is mailed. In this case, the right to cancel only applies to the new transaction.

Objective: This Fund seeks a steady flow of income with reasonable safety of capital by investing primarily in a combination of fixed-income and equity securities of issuers anywhere in the world.

Strategy: When selecting equity securities, the portfolio advisor uses a five step value-oriented investment selection approach which involves studying industries and companies to gain a deeper understanding of fundamental conditions and competitive forces, estimating the value of the companies using a cash flow analysis, comparing those values to current stock prices to ensure both significant potential upside and to provide a margin of safety, ensuring consistency in the overall analysis across all prospective investments; and, finally when selecting securities for the portfolio, emphasizing securities with a higher yield. The strategy for this fund is available through the Investment Policy Statement (IPS).

Information specific to Elite and F-Class sales charge options

Elite (available only to GIF Select InvestmentPlus contracts opened on or before October 3, 2014)

This section shows the information specific to the Elite sales charge option of this fund. When investing a minimum of \$1 million dollars you may qualify for Elite pricing which offers a lower management expense ratio than other sales charge options in the same product.

What you pay

- For the Elite front-end sales charge option, you pay up to 3.0% of the amount you invest.
- For the Elite back-end and Elite low-load sales charge options, refer to the sales charge table on page 2 for details.
- These are separate fees in addition to the MER.

Guarantee option	Minimum investment (\$)	MER (%)	Management fee (%)	Net asset value per unit (\$)	Units outstanding
InvestmentPlus	1,000,000	1.96	1.59	16.2433	41,120
IncomePlus	1,000,000	1.97	1.59	14.1162	10
EstatePlus	1,000,000	1.96	1.59	16.2433	47,605

F-Class

This section shows the information specific to the F-Class sales charge option of this fund. Funds in the F-Class sales charge option are available for investors who have feebased or wrap accounts with their dealer.

What you pay

- Sales charges are generally negotiated between you and your dealer
- Collection of these fees will occur within the dealer account and not from the contract
- These are separate fees in addition to the MER

Guarantee option	Minimum investment (\$)	MER (%)	Management fee (%)	Net asset value per unit (\$)	Units outstanding
InvestmentPlus	2,500	1.45	1.17	15.9404	10
IncomePlus	25,000	1.44	1.17	14.7331	10
EstatePlus	10,000	1.45	1.17	15.9404	_

For more information

This summary may not contain all the information you need. Please read the Information Folder and Contract or you may contact us at:

Manulife

500 King Street North, Waterloo ON N2J4C6 www.manulifeim.ca Canada, Outside of Quebec 1-888-790-4387 Quebec & French Business 1-800-355-6776

Manulife Simplicity Conservative Portfolio GIF Select

Effective June 1, 2023 or thereabout, the deferred and low load sales charge options, where offered, will no longer be available for purchase and subsequent deposit.

Ouick Facts

Date Fund Available: October 2009 Underlying Fund Manager: Manulife Investment Management Limited Total Fund Value: \$267,492,647

Date Fund Created: October 2006 Total Units Outstanding: 18,829,429 Portfolio Turnover Rate: 6.87%

Guarantee option	Minimum investment (\$)	MER (%)	Management fee (%)	Net asset value per unit (\$)	Units outstanding
InvestmentPlus	2,500	2.21	1.69	14.0163	8,044,864
IncomePlus	25,000	2.21	1.69	12.1865	221,869
EstatePlus	10,000	2.21	1.69	14.0163	996,714

Contracts opened on or after October 28, 2013 will not have access to funds in the IncomePlus Series unless it is a sale resulting from a transfer from an existing contract that holds the IncomePlus Series. EstatePlus Series is only available to clients with GIF Select contracts opened on or before May 13, 2016. For information on Elite and F-Class sales charge options, refer to page 3.

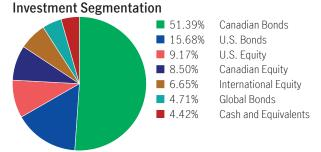
What does the fund invest in?

This segregated fund has a "fund of fund" structure and invests into the Manulife Simplicity Conservative Portfolio. The underlying mutual fund trust holds primarily Canadian fixed income and money market funds.

Top 10 investments (of the underlying fund)

Manulife Bond Fund	29.96%
Manulife Canadian Universe Bond Fund	19.30%
Manulife Strategic Income Fund	10.02%
Manulife Global Equity Class	6.01%
Manulife Corporate Bond Fund	5.49%
Manulife Smart Short-Term Bond ETF	5.15%
Manulife U.S. Unconstrained Bond Fund	4.99%
Manulife Global Dividend Class	4.53%
Manulife Global Listed Infrastructure Fund	4.00%
Manulife Fundamental Equity Fund	2.78%
Total	92.24%

Total investments: 13



Are there any guarantees?

This fund is being offered under an insurance contract. It comes with guarantees that may protect your investment if the markets go down. The MER includes a separate insurance fee that is charged for the guarantees. For details, please refer to the Information Folder and Contract.

How has the fund performed?

This section tells you how the fund has performed over the past 10 years for a contractholder who has chosen InvestmentPlus Series. Returns are after the MER has been deducted.

It's important to note that this doesn't tell you how the fund will perform in the future. Also, your actual return will depend on the guarantee option and sales charge option you choose and on your personal tax situation.

Average return

A person who invested \$1,000 in the fund and chose the InvestmentPlus Series 10 years ago has \$1,220.49 on December 31, 2022. This works out to an average of 2.01% per year.

Year-by-year returns Any values close to zero may not be visible.

This chart shows how the fund has performed in each of the past 10 years for a contractholder who chose the InvestmentPlus Series. In the last 10 years the fund was up in value 8 years and down in value 2 years.



For illustration purposes only. Actual segregated fund performance could be expected to vary and will depend on the guarantee option you choose.

How risky is it?

The value of your investments can go down. Please see the Information Folder for further details.



Who is this fund for?

This fund may be right for a person seeking a balance of growth and interest income and who is comfortable with the ups and downs of the bond markets.

The following tables show the fees and expenses you could pay to invest in or sell units of the fund, and will depend on the guarantee option and sales charge option you choose. The ongoing fees and expenses are different for each guarantee option.

1. Sales Charges

Sales charge option	What you pay		How it works		
Front End Sales Charge	Up to 5.0% of the amount you invest		You and your advisor decide on the rate The initial sales charge is deducted from the amount you invest. It is paid as a commission		
Deferred Sales Charge (DSC) *	If you sell within: 1 year of buying 2 years of buying 3 years of buying 4 years of buying 5 years of buying 6 years of buying 7 years of buying After 7 years	% 5.50 5.00 5.00 4.00 4.00 3.00 2.00 0.00	The sales charge is deducted from the amount you sell You can sell up to 10% (20% for RRIF tax types) of your units each year without paying a sales charge You can switch to units of other funds within the same guarantee option and sales charge option without paying any sales charge. The sales charge schedule will be based on the date you invest in your first fund Any sales charge you pay goes to Manulife		
Low Load Sales Charge *	If you sell within: 1 year of buying 2 years of buying 3 years of buying After 3 years	% 2.50 2.00 1.50 0.00			
No Load Sales Charge	There are no charges to you.		When you invest, Manulife pays a commission of up to 3.0%. Your servicing advisor may have to return a portion of the commission to Manulife if you sell units within the first 2 or 4 years from deposit, depending on the applicable chargeback schedule.		

^{*} Back-end and low-load sales charge options no longer allow new deposits, subsequent deposits, new or existing PACs or switches in from other sales charge options. Switches within the same sales charge option are permitted. Existing investments in these sales charge options will remain invested and the existing sales charge schedule will apply to any withdrawals.

2. Ongoing Fund Expenses

The management expense ratio (MER) includes the management fee and operating expenses of the fund and, if applicable, any underlying fund(s). The MER includes the insurance cost for the guarantee. You don't pay these expenses directly. Additional fees will apply to the IncomePlus and EstatePlus guarantee options and are paid out of the contract each year. The fund fee rate for this fund is a Level 2. MERs and guarantee fees affect you because they reduce the return you get on your investment. For details about how the guarantees work, see your Information Folder and Contract.

Guarantee option	MER (Annual rate as a % of the fund value)	Management fee (%)	Fund fee rate (%)
InvestmentPlus	2.21	1.69	_
IncomePlus	2.21	1.69	0.75
EstatePlus	2.21	1.69	0.35
•			

Trailing commission

Manulife pays a trailing commission of up to 1.00% of the value of your investments each year for as long as you own the fund. It is for the services and advice your advisor provides to you. The trailing commission is paid out of the management fee. You don't pay these expenses directly. The rate depends on the sales charge option you choose.

3. Other Fees

Trading Fees apply to all guarantee options and sales charge options and are paid to Manulife.

Fee	What you pay
Frequent Trading Fee	2% of the value of units you trade for switches exceeding 5 per year.
Early Withdrawal Fee	2% of the value of units you sell or transfer within 90 days of buying them.
Small Policy Fee	\$100 annual fee is applied to IncomePlus with a GWB Benefit Base that is below the initial deposit minimum. It is also applied to EstatePlus with a Death Benefit Guarantee that is below the initial deposit minimum.

What if I change my mind?

You can change your mind about your investment in a fund within two business days of the earlier of the date you received confirmation or five business days after it is mailed. You can also change your mind about subsequent transactions you make under the contract within two business days of the earlier of the date you received confirmation or five business days after it is mailed. In this case, the right to cancel only applies to the new transaction.

Unless otherwise noted, the investment objective of the underlying fund is the same or substantially similar as the segregated fund objective. Refer to the underlying fund Prospectus and/or the Investment Policy Statement (IPS) for the complete objective and strategy of the underlying fund.

Objective: The Portfolio seeks to generate income with an emphasis on preserving capital. It is a strategic asset allocation portfolio. It invests its assets in other mutual funds, focusing on Canadian fixed income and money market funds. The Portfolio may also invest in Canadian and foreign equity funds within permitted ranges.

Strategy: This Fund will invest in units of the underlying mutual fund or a substantially similar fund.

Information specific to Elite and F-Class sales charge options

Elite (available only to GIF Select InvestmentPlus contracts opened on or before October 3, 2014)

This section shows the information specific to the Elite sales charge option of this fund. When investing a minimum of \$1 million dollars you may qualify for Elite pricing which offers a lower management expense ratio than other sales charge options in the same product.

What you pay

- For the Elite front-end sales charge option, you pay up to 3.0% of the amount you invest.
- For the Elite back-end and Elite low-load sales charge options, refer to the sales charge table on page 2 for details.
- These are separate fees in addition to the MER.

Guarantee option	Minimum investment (\$)	MER (%)	Management fee (%)	Net asset value per unit (\$)	Units outstanding
InvestmentPlus	1,000,000	1.68	1.36	14.9894	42,517
IncomePlus	1,000,000	1.71	1.36	13.0695	10
EstatePlus	1,000,000	1.68	1.36	14.9894	24,603

F-Class

This section shows the information specific to the F-Class sales charge option of this fund. Funds in the F-Class sales charge option are available for investors who have feebased or wrap accounts with their dealer.

What you pay

- · Sales charges are generally negotiated between you and your dealer
- Collection of these fees will occur within the dealer account and not from the contract
- These are separate fees in addition to the MER

Guarantee option	Minimum investment (\$)	MER (%)	Management fee (%)	Net asset value per unit (\$)	Units outstanding
InvestmentPlus	2,500	1.15	0.92	14.9286	727
IncomePlus	25,000	1.15	0.92	13.9224	10
EstatePlus	10,000	1.15	0.92	14.9286	_

For more information

This summary may not contain all the information you need. Please read the Information Folder and Contract or you may contact us at:

Manulife

500 King Street North, Waterloo ON N2J4C6 www.manulifeim.ca Canada, Outside of Quebec 1-888-790-4387 Quebec & French Business 1-800-355-6776

Manulife Simplicity Moderate Portfolio GIF Select

Effective June 1, 2023 or thereabout, the deferred and low load sales charge options, where offered, will no longer be available for purchase and subsequent deposit.

Ouick Facts

Date Fund Available: October 2009Underlying Fund Manager: Manulife Investment Management LimitedTotal Fund Value: \$203,222,176Date Fund Created: October 2006Total Units Outstanding: 12,567,057Portfolio Turnover Rate: 6.68%

Guarantee option	Minimum investment (\$)	MER (%)	Management fee (%)	Net asset value per unit (\$)	Units outstanding
InvestmentPlus	2,500	2.35	1.83	16.2137	2,553,599
IncomePlus	25,000	2.38	1.83	14.0452	88,233
EstatePlus	10,000	2.35	1.83	16.2137	798,676

Contracts opened on or after October 28, 2013 will not have access to funds in the IncomePlus Series unless it is a sale resulting from a transfer from an existing contract that holds the IncomePlus Series. EstatePlus Series is only available to clients with GIF Select contracts opened on or before May 13, 2016. For information on Elite and F-Class sales charge options, refer to page 3.

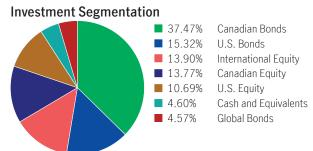
What does the fund invest in?

This segregated fund has a "fund-of-fund" structure and invests into the Manulife Simplicity Moderate Portfolio. The underlying mutual fund trust holds primarily Canadian equities and Canadian fixed income investments.

Top 10 investments (of the underlying fund)

Manulife Bond Fund	23.00%
Manulife Strategic Income Fund	10.08%
Manulife Canadian Universe Bond Fund	8.92%
Manulife Corporate Bond Fund	6.03%
Manulife U.S. Unconstrained Bond Fund	5.03%
Manulife Smart Short-Term Bond ETF	5.02%
Manulife Multifactor Canadian Large Cap	4.05%
MLF EAFE Equity Fund	4.00%
Manulife Canadian Investment Fund	3.98%
Manulife Covered Call U.S. Equity Fund	3.98%
Total	74.10%

Total investments: 19



Are there any guarantees?

This fund is being offered under an insurance contract. It comes with guarantees that may protect your investment if the markets go down. The MER includes a separate insurance fee that is charged for the guarantees. For details, please refer to the Information Folder and Contract.

How has the fund performed?

This section tells you how the fund has performed over the past 10 years for a contractholder who has chosen InvestmentPlus Series. Returns are after the MER has been deducted.

It's important to note that this doesn't tell you how the fund will perform in the future. Also, your actual return will depend on the guarantee option and sales charge option you choose and on your personal tax situation.

Average return

A person who invested \$1,000 in the fund and chose the InvestmentPlus Series 10 years ago has \$1,415.54 on December 31, 2022. This works out to an average of 3.54% per year.

Year-by-year returns Any values close to zero may not be visible.

This chart shows how the fund has performed in each of the past 10 years for a contractholder who chose the InvestmentPlus Series. In the last 10 years the fund was up in value 8 years and down in value 2 years.



For illustration purposes only. Actual segregated fund performance could be expected to vary and will depend on the guarantee option you choose.

How risky is it?

The value of your investments can go down. Please see the Information Folder for further details.



Who is this fund for?

This fund may be right for a person seeking a balance of growth and interest income and who is comfortable with the ups and downs of the equity and bond markets.

The following tables show the fees and expenses you could pay to invest in or sell units of the fund, and will depend on the guarantee option and sales charge option you choose. The ongoing fees and expenses are different for each guarantee option.

1. Sales Charges

Sales charge option	What you pay		How it works
Front End Sales Charge	Up to 5.0% of the amount you invest		You and your advisor decide on the rate The initial sales charge is deducted from the amount you invest. It is paid as a commission
Deferred Sales Charge (DSC) *	If you sell within: 1 year of buying 2 years of buying 3 years of buying 4 years of buying 5 years of buying 6 years of buying 7 years of buying After 7 years	% 5.50 5.00 5.00 4.00 4.00 3.00 2.00 0.00	The sales charge is deducted from the amount you sell You can sell up to 10% (20% for RRIF tax types) of your units each year without paying a sales charge You can switch to units of other funds within the same guarantee option and sales charge option without paying any sales charge. The sales charge schedule will be based on the date you invest in your first fund Any sales charge you pay goes to Manulife
Low Load Sales Charge *	If you sell within: 1 year of buying 2 years of buying 3 years of buying After 3 years	% 2.50 2.00 1.50 0.00	
No Load Sales Charge	There are no charges to you.		When you invest, Manulife pays a commission of up to 3.0%. Your servicing advisor may have to return a portion of the commission to Manulife if you sell units within the first 2 or 4 years from deposit, depending on the applicable chargeback schedule.

^{*} Back-end and low-load sales charge options no longer allow new deposits, subsequent deposits, new or existing PACs or switches in from other sales charge options. Switches within the same sales charge option are permitted. Existing investments in these sales charge options will remain invested and the existing sales charge schedule will apply to any withdrawals.

2. Ongoing Fund Expenses

The management expense ratio (MER) includes the management fee and operating expenses of the fund and, if applicable, any underlying fund(s). The MER includes the insurance cost for the guarantee. You don't pay these expenses directly. Additional fees will apply to the IncomePlus and EstatePlus guarantee options and are paid out of the contract each year. The fund fee rate for this fund is a Level 2. MERs and guarantee fees affect you because they reduce the return you get on your investment. For details about how the guarantees work, see your Information Folder and Contract.

Guarantee option	Guarantee option MER (Annual rate as a % of the fund value)		Fund fee rate (%)
InvestmentPlus	2.35	1.83	_
IncomePlus	2.38	1.83	0.75
EstatePlus	2.35	1.83	0.35

Trailing commission

Manulife pays a trailing commission of up to 1.00% of the value of your investments each year for as long as you own the fund. It is for the services and advice your advisor provides to you. The trailing commission is paid out of the management fee. You don't pay these expenses directly. The rate depends on the sales charge option you choose.

3. Other Fees

Trading Fees apply to all guarantee options and sales charge options and are paid to Manulife.

Fee What you pay			
Frequent Trading Fee 2% of the value of units you trade for switches exceeding 5 per year.			
Early Withdrawal Fee 2% of the value of units you sell or transfer within 90 days of buying them.			
Small Policy Fee	\$100 annual fee is applied to IncomePlus with a GWB Benefit Base that is below the initial deposit minimum. It is also applied to EstatePlus with a Death Benefit Guarantee that is below the initial deposit minimum.		

What if I change my mind?

You can change your mind about your investment in a fund within two business days of the earlier of the date you received confirmation or five business days after it is mailed. You can also change your mind about subsequent transactions you make under the contract within two business days of the earlier of the date you received confirmation or five business days after it is mailed. In this case, the right to cancel only applies to the new transaction.

Unless otherwise noted, the investment objective of the underlying fund is the same or substantially similar as the segregated fund objective. Refer to the underlying fund Prospectus and/or the Investment Policy Statement (IPS) for the complete objective and strategy of the underlying fund.

Objective: The Portfolio aims to generate income and to provide long-term growth consistent with preservation of capital. It is a strategic asset allocation portfolio. It invests its assets in other mutual funds, focusing on Canadian fixed income and money market funds, with a portion in Canadian equity funds. The Portfolio may also invest in foreign equity funds within permitted ranges. The portfolio advisor may move up to 25% of the net assets of the Portfolio into cash if it feels that market conditions warrant it.

Strategy: This Fund will invest in units of the underlying mutual fund or a substantially similar fund.

Information specific to Elite and F-Class sales charge options

Elite (available only to GIF Select InvestmentPlus contracts opened on or before October 3, 2014)

This section shows the information specific to the Elite sales charge option of this fund. When investing a minimum of \$1 million dollars you may qualify for Elite pricing which offers a lower management expense ratio than other sales charge options in the same product.

What you pay

- For the Elite front-end sales charge option, you pay up to 3.0% of the amount you invest.
- For the Elite back-end and Elite low-load sales charge options, refer to the sales charge table on page 2 for details.
- These are separate fees in addition to the MER.

Guarantee option	Minimum investment (\$)	MER (%)	Management fee (%)	Net asset value per unit (\$)	Units outstanding
InvestmentPlus	1,000,000	1.75	1.41	17.5737	199,508
IncomePlus	1,000,000	1.75	1.41	15.1969	10
EstatePlus	1,000,000	1.75	1.41	17.5737	211,568

F-Class

This section shows the information specific to the F-Class sales charge option of this fund. Funds in the F-Class sales charge option are available for investors who have feebased or wrap accounts with their dealer.

What you pay

- Sales charges are generally negotiated between you and your dealer
- Collection of these fees will occur within the dealer account and not from the contract
- These are separate fees in addition to the MER

Guarantee option	Minimum investment (\$)	MER (%)	Management fee (%)	Net asset value per unit (\$)	Units outstanding
InvestmentPlus	2,500	1.30	1.07	16.9231	10
IncomePlus	25,000	1.32	1.07	15.9057	10
EstatePlus	10,000	1.30	1.07	16.9231	_

For more information

This summary may not contain all the information you need. Please read the Information Folder and Contract or you may contact us at:

Manulife

500 King Street North, Waterloo ON N2J4C6 www.manulifeim.ca Canada, Outside of Quebec 1-888-790-4387

Ouebec & French Business 1-800-355-6776

Manulife Yield Opportunities GIF Select

Effective June 1, 2023 or thereabout, the deferred and low load sales charge options, where offered, will no longer be available for purchase and subsequent deposit.

Ouick Facts

Date Fund Available: October 2010 Underlying Fund Manager: Manulife Investment Management Limited Total Fund Value: \$349,614,327

Date Fund Created: October 2010 Total Units Outstanding: 24,491,959 Portfolio Turnover Rate: 8.55%

Guarantee option	Minimum investment (\$)	MER (%)	Management fee (%)	Net asset value per unit (\$)	Units outstanding
InvestmentPlus	2,500	2.45	1.73	15.0361	19,006,343

Contracts opened on or after October 28, 2013 will not have access to funds in the IncomePlus Series unless it is a sale resulting from a transfer from an existing contract that holds the IncomePlus Series. EstatePlus Series is only available to clients with GIF Select contracts opened on or before May 13, 2016. For information on Elite and F-Class sales charge options, refer to page 3.

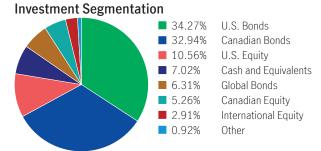
What does the fund invest in?

This segregated fund has a "fund-of-fund" structure and invests into the Manulife Yield Opportunities Fund. The underlying mutual fund trust holds primarily Canadian and foreign equities and fixed income investments.

Top 10 investments (of the underlying fund)

United States Treasury Note, 3%, 8/15/2052	2.82%
Freddie Mac, 1/23/2023	1.98%
Rogers Communications Inc. (FRN), 5.25%, 3/15/2082	1.79%
United States Treasury Note, 1.88%, 11/15/2051	1.78%
Gov. of Canada, 1.75%, 12/1/2053	1.56%
United States Treasury Note, 4%, 11/15/2052	1.43%
Nissan Motor Co. Ltd., 3.52%, 9/17/2025	1.33%
Federal Home Loan Banks, 1/10/2023	1.26%
Federal Home Loan Banks, 1/6/2023	1.07%
Gov. of Canada, 12/1/2053	0.83%
Total	15.84%

Total investments: 442



Are there any guarantees?

This fund is being offered under an insurance contract. It comes with guarantees that may protect your investment if the markets go down. The MER includes a separate insurance fee that is charged for the guarantees. For details, please refer to the Information Folder and Contract.

How has the fund performed?

This section tells you how the fund has performed over the past 10 years for a contractholder who has chosen InvestmentPlus Series. Returns are after the MER has been deducted.

It's important to note that this doesn't tell you how the fund will perform in the future.

Also, your actual return will depend on the guarantee option and sales charge option you choose and on your personal tax situation.

Average return

A person who invested \$1,000 in the fund and chose the InvestmentPlus Series 10 years ago has \$1,379.28 on December 31, 2022. This works out to an average of 3.27% per year.

Year-by-year returns Any values close to zero may not be visible.

This chart shows how the fund has performed in each of the past 10 years for a contractholder who chose the InvestmentPlus Series. In the last 10 years the fund was up in value 7 years and down in value 3 years.



For illustration purposes only. Actual segregated fund performance could be expected to vary and will depend on the guarantee option you choose.

How risky is it?

The value of your investments can go down. Please see the Information Folder for further details.



Who is this fund for?

This fund may be right for a person seeking a balance of growth and interest income and who is comfortable with the ups and downs of the equity and bond markets.

The following tables show the fees and expenses you could pay to invest in or sell units of the fund, and will depend on the guarantee option and sales charge option you choose. The ongoing fees and expenses are different for each guarantee option.

1. Sales Charges

Sales charge option	What you pay		How it works
Front End Sales Charge	Up to 5.0% of the amount you invest		You and your advisor decide on the rate The initial sales charge is deducted from the amount you invest. It is paid as a commission
Deferred Sales Charge (DSC) *	If you sell within: 1 year of buying 2 years of buying 3 years of buying 4 years of buying 5 years of buying 6 years of buying 7 years of buying After 7 years	% 5.50 5.00 5.00 4.00 4.00 3.00 2.00 0.00	The sales charge is deducted from the amount you sell You can sell up to 10% (20% for RRIF tax types) of your units each year without paying a sales charge You can switch to units of other funds within the same guarantee option and sales charge option without paying any sales charge. The sales charge schedule will be based on the date you invest in your first fund Any sales charge you pay goes to Manulife
Low Load Sales Charge *	If you sell within: 1 year of buying 2 years of buying 3 years of buying After 3 years	% 2.50 2.00 1.50 0.00	
No Load Sales Charge	There are no charges to you.		When you invest, Manulife pays a commission of up to 3.0%. Your servicing advisor may have to return a portion of the commission to Manulife if you sell units within the first 2 or 4 years from deposit, depending on the applicable chargeback schedule.

^{*} Back-end and low-load sales charge options no longer allow new deposits, subsequent deposits, new or existing PACs or switches in from other sales charge options. Switches within the same sales charge option are permitted. Existing investments in these sales charge options will remain invested and the existing sales charge schedule will apply to any withdrawals.

2. Ongoing Fund Expenses

The management expense ratio (MER) includes the management fee and operating expenses of the fund and, if applicable, any underlying fund(s). The MER includes the insurance cost for the guarantee. You don't pay these expenses directly. MERs and guarantee fees affect you because they reduce the return you get on your investment. For details about how the guarantees work, see your Information Folder and Contract.

Guarantee option	MER (Annual rate as a % of	Management fee	Fund fee
	the fund value)	(%)	rate (%)
InvestmentPlus	2.45	1.73	_

Trailing commission

Manulife pays a trailing commission of up to 1.00% of the value of your investments each year for as long as you own the fund. It is for the services and advice your advisor provides to you. The trailing commission is paid out of the management fee. You don't pay these expenses directly. The rate depends on the sales charge option you choose.

3. Other Fees

Trading Fees apply to all guarantee options and sales charge options and are paid to Manulife.

Fee	What you pay			
Frequent Trading Fee 2% of the value of units you trade for switches exceeding 5 per year.				
Early Withdrawal Fee	2% of the value of units you sell or transfer within 90 days of buying them.			

What if I change my mind?

You can change your mind about your investment in a fund within two business days of the earlier of the date you received confirmation or five business days after it is mailed. You can also change your mind about subsequent transactions you make under the contract within two business days of the earlier of the date you received confirmation or five business days after it is mailed. In this case, the right to cancel only applies to the new transaction.

Unless otherwise noted, the investment objective of the underlying fund is the same or substantially similar as the segregated fund objective. Refer to the underlying fund Prospectus and/or the Investment Policy Statement (IPS) for the complete objective and strategy of the underlying fund.

Objective: This Balanced Fund's primary objective is to generate income and its secondary objective is long term capital appreciation. The Fund will seek to achieve its objective by investing directly in a diversified portfolio primarily consisting of Canadian and/or global fixed income and/or equity securities. The Fund may also indirectly invest in such securities through investments in other investment funds.

Strategy: This Fund will invest in units of the underlying mutual fund or a substantially similar fund.

Information specific to Elite and F-Class sales charge options

Elite (available only to GIF Select InvestmentPlus contracts opened on or before October 3, 2014)

This section shows the information specific to the Elite sales charge option of this fund. When investing a minimum of \$1 million dollars you may qualify for Elite pricing which offers a lower management expense ratio than other sales charge options in the same product.

What you pay

- For the Elite front-end sales charge option, you pay up to 3.0% of the amount you invest.
- For the Elite back-end and Elite low-load sales charge options, refer to the sales charge table on page 2 for details.
- These are separate fees in addition to the MER.

Guarantee option	Minimum investment (\$)	MER (%)	Management fee (%)	Net asset value per unit (\$)	Units outstanding
InvestmentPlus	1,000,000	1.64	1.01	16.5855	229,550

F-Class

This section shows the information specific to the F-Class sales charge option of this fund. Funds in the F-Class sales charge option are available for investors who have feebased or wrap accounts with their dealer.

What you pay

- · Sales charges are generally negotiated between you and your dealer
- Collection of these fees will occur within the dealer account and not from the contract
- $\bullet\,$ These are separate fees in addition to the MER

Guarantee option	Minimum investment (\$)	MER (%)	Management fee (%)	Net asset value per unit (\$)	Units outstanding
InvestmentPlus	2,500	1.41	0.98	17.2118	23,082

For more information

This summary may not contain all the information you need. Please read the Information Folder and Contract or you may contact us at:

Manulife

500 King Street North, Waterloo ON N2J4C6 www.manulifeim.ca Canada, Outside of Quebec 1-888-790-4387 Ouebec & French Business 1-800-355-6776

Manulife Fidelity Canadian Asset Allocation GIF Select

Effective June 1, 2023 or thereabout, the deferred and low load sales charge options, where offered, will no longer be available for purchase and subsequent deposit.

Quick Facts

Date Fund Available: October 2009Underlying Fund Manager: Fidelity Investments Canada ULCTotal Fund Value: \$827,577,370Date Fund Created: January 1997Total Units Outstanding: 42,587,406Portfolio Turnover Rate: 6.22%

Guarantee option	Minimum investment (\$)	MER (%)	Management fee (%)	Net asset value per unit (\$)	Units outstanding
InvestmentPlus	2,500	2.84	2.24	17.4289	3,160,425
EstatePlus	10,000	2.84	2.24	17.4289	365,850

Contracts opened on or after October 28, 2013 will not have access to funds in the IncomePlus Series unless it is a sale resulting from a transfer from an existing contract that holds the IncomePlus Series. EstatePlus Series is only available to clients with GIF Select contracts opened on or before May 13, 2016. For information on Elite and F-Class sales charge options, refer to page 3.

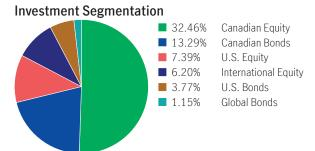
What does the fund invest in?

This segregated fund has a "fund-of-fund" structure and invests into the Fidelity Canadian Asset Allocation Fund. The underlying mutual fund trust holds primarily Canadian equities and Canadian fixed income investments.

Top 10 investments (of the underlying fund)

	•
Royal Bank of Canada	4.01%
Canadian Pacific Railway Ltd.	3.67%
Toronto-Dominion Bank Com New	3.56%
iShares Comex Gold Trust ETF	3.21%
Canadian Natural Resources Ltd.	2.53%
Canadian National Railwaypany	1.66%
Nutrien Ltd.	1.41%
Barrick Gold Corporation	1.23%
Agnico-Eagle Mines Ltd.	1.19%
Bank of Montreal	1.17%
Total	23.65%

Total investments: 1483



Are there any guarantees?

This fund is being offered under an insurance contract. It comes with guarantees that may protect your investment if the markets go down. The MER includes a separate insurance fee that is charged for the guarantees. For details, please refer to the Information Folder and Contract.

How has the fund performed?

This section tells you how the fund has performed over the past 10 years for a contractholder who has chosen InvestmentPlus Series. Returns are after the MER has been deducted.

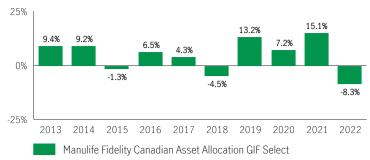
It's important to note that this doesn't tell you how the fund will perform in the future. Also, your actual return will depend on the guarantee option and sales charge option you choose and on your personal tax situation.

Average return

A person who invested \$1,000 in the fund and chose the InvestmentPlus Series 10 years ago has \$1,601.55 on December 31, 2022. This works out to an average of 4.82% per year.

Year-by-year returns Any values close to zero may not be visible.

This chart shows how the fund has performed in each of the past 10 years for a contractholder who chose the InvestmentPlus Series. In the last 10 years the fund was up in value 7 years and down in value 3 years.



For illustration purposes only. Actual segregated fund performance could be expected to vary and will depend on the guarantee option you choose.

How risky is it?

The value of your investments can go down. Please see the Information Folder for further details.



Who is this fund for?

This fund may be right for a person seeking a balance of growth and interest income and who is comfortable with the ups and downs of the equity and bond markets.

The following tables show the fees and expenses you could pay to invest in or sell units of the fund, and will depend on the guarantee option and sales charge option you choose. The ongoing fees and expenses are different for each guarantee option.

1. Sales Charges

Sales charge option	What you pay		How it works	
Front End Sales Charge	Up to 5.0% of the amount you invest		You and your advisor decide on the rate The initial sales charge is deducted from the amount you invest. It is paid as a commission	
Deferred Sales Charge (DSC) *	If you sell within: 1 year of buying 2 years of buying 3 years of buying 4 years of buying 5 years of buying 6 years of buying 7 years of buying After 7 years	% 5.50 5.00 5.00 4.00 4.00 3.00 2.00 0.00	The sales charge is deducted from the amount you sell You can sell up to 10% (20% for RRIF tax types) of your units each year without paying a sales charge You can switch to units of other funds within the same guarantee option and sales charge option without paying any sales charge. The sales charge schedule will be based on the date you invest in your first fund Any sales charge you pay goes to Manulife	
Low Load Sales Charge *	If you sell within: 1 year of buying 2 years of buying 3 years of buying After 3 years	% 2.50 2.00 1.50 0.00		
No Load Sales Charge	There are no charges to you.		When you invest, Manulife pays a commission of up to 3.0%. Your servicing advisor may have to return a portion of the commission to Manulife if you sell units within the first 2 or 4 years from deposit, depending on the applicable chargeback schedule.	

^{*} Back-end and low-load sales charge options no longer allow new deposits, subsequent deposits, new or existing PACs or switches in from other sales charge options. Switches within the same sales charge option are permitted. Existing investments in these sales charge options will remain invested and the existing sales charge schedule will apply to any withdrawals.

2. Ongoing Fund Expenses

The management expense ratio (MER) includes the management fee and operating expenses of the fund and, if applicable, any underlying fund(s). The MER includes the insurance cost for the guarantee. You don't pay these expenses directly. MERs and guarantee fees affect you because they reduce the return you get on your investment. For details about how the guarantees work, see your Information Folder and Contract.

Guarantee option	MER (Annual rate as a % of the fund value)	Management fee (%)	Fund fee rate (%)
InvestmentPlus	2.84	2.24	_
EstatePlus	2.84	2.24	0.65

Trailing commission

Manulife pays a trailing commission of up to 1.00% of the value of your investments each year for as long as you own the fund. It is for the services and advice your advisor provides to you. The trailing commission is paid out of the management fee. You don't pay these expenses directly. The rate depends on the sales charge option you choose.

3. Other Fees

Trading Fees apply to all guarantee options and sales charge options and are paid to Manulife.

Fee	What you pay			
Frequent Trading Fee 2% of the value of units you trade for switches exceeding 5 per year.				
Early Withdrawal Fee 2% of the value of units you sell or transfer within 90 days of buying them.				
Small Policy Fee \$100 annual fee is applied to EstatePlus with a Death Benefit Guarantee that is below the initial deposit minimum.				

What if I change my mind?

You can change your mind about your investment in a fund within two business days of the earlier of the date you received confirmation or five business days after it is mailed. You can also change your mind about subsequent transactions you make under the contract within two business days of the earlier of the date you received confirmation or five business days after it is mailed. In this case, the right to cancel only applies to the new transaction.

Unless otherwise noted, the investment objective of the underlying fund is the same or substantially similar as the segregated fund objective. Refer to the underlying fund Prospectus and/or the Investment Policy Statement (IPS) for the complete objective and strategy of the underlying fund.

Objective: The Fund aims to achieve high total investment return. The Fund uses an asset allocation approach. It invests primarily in a mix of Canadian equity securities, fixed-income securities and money market instruments.

Strategy: This Fund will invest in units of the underlying mutual fund or a substantially similar fund.

Information specific to Elite and F-Class sales charge options

Elite (available only to GIF Select InvestmentPlus contracts opened on or before October 3, 2014)

This section shows the information specific to the Elite sales charge option of this fund. When investing a minimum of \$1 million dollars you may qualify for Elite pricing which offers a lower management expense ratio than other sales charge options in the same product.

What you pay

- For the Elite front-end sales charge option, you pay up to 3.0% of the amount you invest.
- For the Elite back-end and Elite low-load sales charge options, refer to the sales charge table on page 2 for details.
- These are separate fees in addition to the MER.

Guarantee option	Minimum investment (\$)	MER (%)	Management fee (%)	Net asset value per unit (\$)	Units outstanding
InvestmentPlus	1,000,000	2.18	1.74	19.0083	85,493
EstatePlus	1,000,000	2.18	1.74	19.0083	19,616

F-Class

This section shows the information specific to the F-Class sales charge option of this fund. Funds in the F-Class sales charge option are available for investors who have feebased or wrap accounts with their dealer.

What you pay

- Sales charges are generally negotiated between you and your dealer
- Collection of these fees will occur within the dealer account and not from the contract
- These are separate fees in addition to the MER

Guarantee option	Minimum investment (\$)	MER (%)	Management fee (%)	Net asset value per unit (\$)	Units outstanding
InvestmentPlus	2,500	1.69	1.48	18.3352	10
EstatePlus	10,000	1.69	1.48	18.3352	_

For more information

This summary may not contain all the information you need. Please read the Information Folder and Contract or you may contact us at:

Manulife

500 King Street North, Waterloo ON N2J4C6 www.manulifeim.ca Canada, Outside of Quebec 1-888-790-4387 Ouebec & French Business 1-800-355-6776

Manulife Focused Bundle GIF Select

Effective June 1, 2023 or thereabout, the deferred and low load sales charge options, where offered, will no longer be available for purchase and subsequent deposit.

Quick Facts

Date Fund Available: October 2009Fund Manager: ManulifeTotal Fund Value: \$16,974,936Date Fund Created: October 2009Total Units Outstanding: 1,162,539Portfolio Turnover Rate: 20.39%

Guarantee option	Minimum investment (\$)	MER (%)	Management fee (%)	Net asset value per unit (\$)	Units outstanding
InvestmentPlus	2,500	2.91	1.89	15.0635	201,839
IncomePlus	25,000	2.92	1.89	13.1677	100,282
EstatePlus	10,000	2.91	1.89	15.0635	47,406

Contracts opened on or after October 28, 2013 will not have access to funds in the IncomePlus Series unless it is a sale resulting from a transfer from an existing contract that holds the IncomePlus Series. EstatePlus Series is only available to clients with GIF Select contracts opened on or before May 13, 2016. For information on Elite and F-Class sales charge options, refer to page 3.

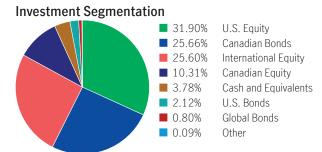
What does the fund invest in?

This segregated fund has a "fund-of-fund" structure that invests into a basket of funds which includes, but is not limited to, mutual funds. The underlying funds hold primarily Canadian equities and Canadian fixed income investments.

Top 10 investments

Total	100.13%
Manulife Dividend Income Plus Fund	19.89%
Manulife Bond Fund	30.16%
Manulife Global Franchise Fund	50.07%

Total investments: 3



Are there any guarantees?

This fund is being offered under an insurance contract. It comes with guarantees that may protect your investment if the markets go down. The MER includes a separate insurance fee that is charged for the guarantees. For details, please refer to the Information Folder and Contract.

How has the fund performed?

This section tells you how the fund has performed over the past 10 years for a contractholder who has chosen InvestmentPlus Series. Returns are after the MER has been deducted.

It's important to note that this doesn't tell you how the fund will perform in the future. Also, your actual return will depend on the guarantee option and sales charge option you choose and on your personal tax situation.

Average return

A person who invested \$1,000 in the fund and chose the InvestmentPlus Series 10 years ago has \$1,344.96 on December 31, 2022. This works out to an average of 3.01% per year.

Year-by-year returns Any values close to zero may not be visible.

This chart shows how the fund has performed in each of the past 10 years for a contractholder who chose the InvestmentPlus Series. In the last 10 years the fund was up in value 6 years and down in value 4 years.



For illustration purposes only. Actual segregated fund performance could be expected to vary and will depend on the guarantee option you choose.

How risky is it?

The value of your investments can go down. Please see the Information Folder for further details.



Who is this fund for?

The following tables show the fees and expenses you could pay to invest in or sell units of the fund, and will depend on the guarantee option and sales charge option you choose. The ongoing fees and expenses are different for each guarantee option.

1. Sales Charges

Sales charge option	What you pay		How it works
Front End Sales Charge	Up to 5.0% of the amount you invest		You and your advisor decide on the rate The initial sales charge is deducted from the amount you invest. It is paid as a commission
Deferred Sales Charge (DSC) *	If you sell within: 1 year of buying 2 years of buying 3 years of buying 4 years of buying 5 years of buying 6 years of buying 7 years of buying After 7 years	% 5.50 5.00 5.00 4.00 4.00 3.00 2.00 0.00	The sales charge is deducted from the amount you sell You can sell up to 10% (20% for RRIF tax types) of your units each year without paying a sales charge You can switch to units of other funds within the same guarantee option and sales charge option without paying any sales charge. The sales charge schedule will be based on the date you invest in your first fund Any sales charge you pay goes to Manulife
Low Load Sales Charge *	If you sell within: 1 year of buying 2 years of buying 3 years of buying After 3 years	% 2.50 2.00 1.50 0.00	
No Load Sales Charge	There are no charges to you.		When you invest, Manulife pays a commission of up to 3.0%. Your servicing advisor may have to return a portion of the commission to Manulife if you sell units within the first 2 or 4 years from deposit, depending on the applicable chargeback schedule.

^{*} Back-end and low-load sales charge options no longer allow new deposits, subsequent deposits, new or existing PACs or switches in from other sales charge options. Switches within the same sales charge option are permitted. Existing investments in these sales charge options will remain invested and the existing sales charge schedule will apply to any withdrawals.

2. Ongoing Fund Expenses

The management expense ratio (MER) includes the management fee and operating expenses of the fund and, if applicable, any underlying fund(s). The MER includes the insurance cost for the guarantee. You don't pay these expenses directly. Additional fees will apply to the IncomePlus and EstatePlus guarantee options and are paid out of the contract each year. The fund fee rate for this fund is a Level 4. MERs and guarantee fees affect you because they reduce the return you get on your investment. For details about how the guarantees work, see your Information Folder and Contract.

Guarantee option	MER (Annual rate as a % of the fund value)	Management fee (%)	Fund fee rate (%)
InvestmentPlus	2.91	1.89	_
IncomePlus	2.92	1.89	1.15
EstatePlus	2.91	1.89	0.55

Trailing commission

Manulife pays a trailing commission of up to 1.00% of the value of your investments each year for as long as you own the fund. It is for the services and advice your advisor provides to you. The trailing commission is paid out of the management fee. You don't pay these expenses directly. The rate depends on the sales charge option you choose.

3. Other Fees

Trading Fees apply to all guarantee options and sales charge options and are paid to Manulife.

Fee What you pay	
Frequent Trading Fee 2% of the value of units you trade for switches exceeding 5 per year.	
Early Withdrawal Fee 2% of the value of units you sell or transfer within 90 days of buying them.	
Small Policy Fee	\$100 annual fee is applied to IncomePlus with a GWB Benefit Base that is below the initial deposit minimum. It is also applied to EstatePlus with a Death Benefit Guarantee that is below the initial deposit minimum.

What if I change my mind?

You can change your mind about your investment in a fund within two business days of the earlier of the date you received confirmation or five business days after it is mailed. You can also change your mind about subsequent transactions you make under the contract within two business days of the earlier of the date you received confirmation or five business days after it is mailed. In this case, the right to cancel only applies to the new transaction.

Objective: The objective of this fund is to provide growth and interest income by investing in a bundle of underlying Manulife mutual funds.

Strategy: This fund will invest in units of multiple underlying funds. The strategy for this fund is available through the Investment Policy Statement (IPS).

Information specific to Elite and F-Class sales charge options

Elite (available only to GIF Select InvestmentPlus contracts opened on or before October 3, 2014)

This section shows the information specific to the Elite sales charge option of this fund. When investing a minimum of \$1 million dollars you may qualify for Elite pricing which offers a lower management expense ratio than other sales charge options in the same product.

What you pay

- For the Elite front-end sales charge option, you pay up to 3.0% of the amount you invest.
- For the Elite back-end and Elite low-load sales charge options, refer to the sales charge table on page 2 for details.
- These are separate fees in addition to the MER.

Guarantee option	Minimum investment (\$)	MER (%)	Management fee (%)	Net asset value per unit (\$)	Units outstanding
InvestmentPlus	1,000,000	2.10	1.27	16.4023	6,352
IncomePlus	1,000,000	2.26	1.27	14.1473	10
EstatePlus	1,000,000	2.10	1.27	16.4023	_

F-Class

This section shows the information specific to the F-Class sales charge option of this fund. Funds in the F-Class sales charge option are available for investors who have feebased or wrap accounts with their dealer.

What you pay

- Sales charges are generally negotiated between you and your dealer
- Collection of these fees will occur within the dealer account and not from the contract
- These are separate fees in addition to the MER

Guarantee option	Minimum investment (\$)	MER (%)	Management fee (%)	Net asset value per unit (\$)	Units outstanding
InvestmentPlus	2,500	1.88	1.12	16.1460	10
IncomePlus	25,000	1.88	1.12	15.2092	10
EstatePlus	10,000	1.88	1.12	16.1460	_

For more information

This summary may not contain all the information you need. Please read the Information Folder and Contract or you may contact us at:

Manulife

500 King Street North, Waterloo ON N2J4C6 www.manulifeim.ca

Canada, Outside of Quebec 1-888-790-4387 Quebec & French Business 1-800-355-6776

Manulife Fundamental Balanced Class GIF Select

Effective June 1, 2023 or thereabout, the deferred and low load sales charge options, where offered, will no longer be available for purchase and subsequent deposit.

Ouick Facts

Date Fund Available: May 2020 Underlying Fund Manager: Manulife Investment Management Limited Total Fund Value: \$13,878,068

Date Fund Created: May 2020 Total Units Outstanding: 1,162,059 Portfolio Turnover Rate: 10.05%

Guarantee option	Minimum investment (\$)	MER (%)	Management fee (%)	Net asset value per unit (\$)	Units outstanding
InvestmentPlus	2,500	2.63	2.32	11.9391	1,131,463

Contracts opened on or after October 28, 2013 will not have access to funds in the IncomePlus Series unless it is a sale resulting from a transfer from an existing contract that holds the IncomePlus Series. EstatePlus Series is only available to clients with GIF Select contracts opened on or before May 13, 2016. For information on Elite and F-Class sales charge options, refer to page 3.

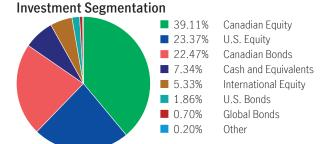
What does the fund invest in?

This segregated fund has a "fund-of-fund" structure and invests into the Manulife Fundamental Balanced Class. The underlying corporate class mutual fund holds primarily Canadian equities and Canadian fixed income investments.

Top 10 investments (of the underlying fund)

Canadian Natural Resources Ltd.	2.49%
Telus Corp.	2.49%
Accenture PLC Shs Class A	2.56%
TMX Group Limited	2.67%
Constellation Software Inc.	2.93%
Canadian National Railwaypany	3.02%
Oracle Corp.	3.23%
Zeus Receivables Trust, 1/3/2023	5.74%

Total investments: 489



Are there any guarantees?

This fund is being offered under an insurance contract. It comes with guarantees that may protect your investment if the markets go down. The MER includes a separate insurance fee that is charged for the guarantees. For details, please refer to the Information Folder and Contract.

How has the fund performed?

This section tells you how the fund has performed over the past 2 years for a contractholder who has chosen InvestmentPlus Series. Returns are after the MER has been deducted.

It's important to note that this doesn't tell you how the fund will perform in the future. Also, your actual return will depend on the guarantee option and sales charge option

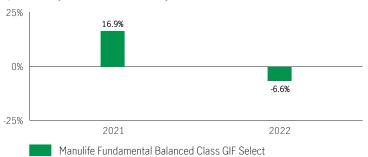
you choose and on your personal tax situation.

Average return

A person who invested \$1,000 in the fund and chose the InvestmentPlus Series on May 4, 2020 has \$1,194.35 on December 31, 2022. This works out to an average of 6.91% per year.

Year-by-year returns Any values close to zero may not be visible.

This chart shows how the fund has performed in each of the past 2 years for a contractholder who chose the InvestmentPlus Series. In the last 2 years the fund was up in value 1 year and down in value 1 year.



For illustration purposes only. Actual segregated fund performance could be expected to vary and will depend on the guarantee option you choose.

How risky is it?

The value of your investments can go down. Please see the Information Folder for further details.



Who is this fund for?

The following tables show the fees and expenses you could pay to invest in or sell units of the fund, and will depend on the guarantee option and sales charge option you choose. The ongoing fees and expenses are different for each guarantee option.

1. Sales Charges

Sales charge option	What you pay		How it works
Front End Sales Charge	Up to 5.0% of the amount you invest		You and your advisor decide on the rate The initial sales charge is deducted from the amount you invest. It is paid as a commission
Deferred Sales Charge (DSC) *	If you sell within: 1 year of buying 2 years of buying 3 years of buying 4 years of buying 5 years of buying 6 years of buying 7 years of buying After 7 years	% 5.50 5.00 5.00 4.00 4.00 3.00 2.00 0.00	The sales charge is deducted from the amount you sell You can sell up to 10% (20% for RRIF tax types) of your units each year without paying a sales charge You can switch to units of other funds within the same guarantee option and sales charge option without paying any sales charge. The sales charge schedule will be based on the date you invest in your first fund Any sales charge you pay goes to Manulife
Low Load Sales Charge *	If you sell within: 1 year of buying 2 years of buying 3 years of buying After 3 years	% 2.50 2.00 1.50 0.00	
No Load Sales Charge	There are no charges to you.		When you invest, Manulife pays a commission of up to 3.0%. Your servicing advisor may have to return a portion of the commission to Manulife if you sell units within the first 2 or 4 years from deposit, depending on the applicable chargeback schedule.

^{*} Back-end and low-load sales charge options no longer allow new deposits, subsequent deposits, new or existing PACs or switches in from other sales charge options. Switches within the same sales charge option are permitted. Existing investments in these sales charge options will remain invested and the existing sales charge schedule will apply to any withdrawals.

2. Ongoing Fund Expenses

The management expense ratio (MER) includes the management fee and operating expenses of the fund and, if applicable, any underlying fund(s). The MER includes the insurance cost for the guarantee. You don't pay these expenses directly. MERs and guarantee fees affect you because they reduce the return you get on your investment. For details about how the guarantees work, see your Information Folder and Contract.

Guarantee option	MER (Annual rate as a % of	Management fee	Fund fee
	the fund value)	(%)	rate (%)
InvestmentPlus	2.63	2.32	_

Trailing commission

Manulife pays a trailing commission of up to 1.00% of the value of your investments each year for as long as you own the fund. It is for the services and advice your advisor provides to you. The trailing commission is paid out of the management fee. You don't pay these expenses directly. The rate depends on the sales charge option you choose.

3. Other Fees

Trading Fees apply to all guarantee options and sales charge options and are paid to Manulife.

Fee	What you pay			
Frequent Trading Fee 2% of the value of units you trade for switches exceeding 5 per year.				
Early Withdrawal Fee 2% of the value of units you sell or transfer within 90 days of buying them.				

What if I change my mind?

You can change your mind about your investment in a fund within two business days of the earlier of the date you received confirmation or five business days after it is mailed. You can also change your mind about subsequent transactions you make under the contract within two business days of the earlier of the date you received confirmation or five business days after it is mailed. In this case, the right to cancel only applies to the new transaction.

Unless otherwise noted, the investment objective of the underlying fund is the same or substantially similar as the segregated fund objective. Refer to the underlying fund Prospectus and/or the Investment Policy Statement (IPS) for the complete objective and strategy of the underlying fund.

Objective: The Manulife Fundamental Balanced Class fund seeks to provide long-term total return by investing primarily in a diversified portfolio of Canadian equity, fixed income and money market securities.

Strategy: This Fund will invest in units of the underlying mutual fund or a substantially similar fund.

Information specific to Elite and F-Class sales charge options

Elite (available only to GIF Select InvestmentPlus contracts opened on or before October 3, 2014)

This section shows the information specific to the Elite sales charge option of this fund. When investing a minimum of \$1 million dollars you may qualify for Elite pricing which offers a lower management expense ratio than other sales charge options in the same product.

What you pay

- For the Elite front-end sales charge option, you pay up to 3.0% of the amount you invest.
- For the Elite back-end and Elite low-load sales charge options, refer to the sales charge table on page 2 for details.
- These are separate fees in addition to the MER.

Guarantee option	Minimum investment (\$)	MER (%)	Management fee (%)	Net asset value per unit (\$)	Units outstanding
InvestmentPlus	1,000,000	1.84	1.61	12.3150	10

F-Class

This section shows the information specific to the F-Class sales charge option of this fund. Funds in the F-Class sales charge option are available for investors who have feebased or wrap accounts with their dealer.

What you pay

- Sales charges are generally negotiated between you and your dealer
- Collection of these fees will occur within the dealer account and not from the contract
- These are separate fees in addition to the MER

Guarantee option	Minimum investment (\$)	MER (%)	Management fee (%)	Net asset value per unit (\$)	Units outstanding
InvestmentPlus	2,500	1.51	1.32	12.6575	4,576

For more information

This summary may not contain all the information you need. Please read the Information Folder and Contract or you may contact us at:

Manulife

500 King Street North, Waterloo ON N2J4C6 www.manulifeim.ca Canada, Outside of Quebec 1-888-790-4387

Quebec & French Business 1-800-355-6776

Manulife TD Dividend Income GIF Select

Effective June 1, 2023 or thereabout, the deferred and low load sales charge options, where offered, will no longer be available for purchase and subsequent deposit.

Ouick Facts

Date Fund Available: October 2009Underlying Fund Manager: TD Asset Management Inc.Total Fund Value: \$523,829,590Date Fund Created: July 2008Total Units Outstanding: 26,622,260Portfolio Turnover Rate: 7.18%

Guarantee option	Minimum investment (\$)	MER (%)	Management fee (%)	Net asset value per unit (\$)	Units outstanding
InvestmentPlus	2,500	2.89	2.02	20.3231	7,027,664
EstatePlus	10,000	2.89	2.02	20.3231	298,704

Contracts opened on or after October 28, 2013 will not have access to funds in the IncomePlus Series unless it is a sale resulting from a transfer from an existing contract that holds the IncomePlus Series. EstatePlus Series is only available to clients with GIF Select contracts opened on or before May 13, 2016. For information on Elite and F-Class sales charge options, refer to page 3.

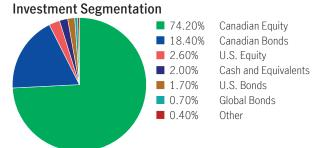
What does the fund invest in?

This segregated fund has a "fund-of-fund" structure and invests into the TD Dividend Income Fund. The underlying mutual fund trust holds primarily Canadian fixed income investments.

Top 10 investments (of the underlying fund)

Toronto-Dominion Bank	7.62%
Royal Bank of Canada	7.62%
Bank of Montreal	6.12%
Canadian Imperial Bank of Commerce	4.41%
Bank of Nova Scotia	3.91%
Canadian National Railway Company	3.81%
Enbridge Inc.	3.71%
Brookfield Corporation	3.71%
Canadian Pacific Railway Limited	3.31%
Suncor Energy Inc.	2.11%
Total	46.33%

Total investments: 605



Are there any guarantees?

This fund is being offered under an insurance contract. It comes with guarantees that may protect your investment if the markets go down. The MER includes a separate insurance fee that is charged for the guarantees. For details, please refer to the Information Folder and Contract.

How has the fund performed?

This section tells you how the fund has performed over the past 10 years for a contractholder who has chosen InvestmentPlus Series. Returns are after the MER has been deducted.

It's important to note that this doesn't tell you how the fund will perform in the future. Also, your actual return will depend on the guarantee option and sales charge option you choose and on your personal tax situation.

Average return

A person who invested \$1,000 in the fund and chose the InvestmentPlus Series 10 years ago has \$1,666.26 on December 31, 2022. This works out to an average of 5.24% per year.

Year-by-year returns Any values close to zero may not be visible.

This chart shows how the fund has performed in each of the past 10 years for a contractholder who chose the InvestmentPlus Series. In the last 10 years the fund was up in value 6 years and down in value 4 years.



For illustration purposes only. Actual segregated fund performance could be expected to vary and will depend on the guarantee option you choose.

How risky is it?

The value of your investments can go down. Please see the Information Folder for further details.



Who is this fund for?

The following tables show the fees and expenses you could pay to invest in or sell units of the fund, and will depend on the guarantee option and sales charge option you choose. The ongoing fees and expenses are different for each guarantee option.

1. Sales Charges

Sales charge option	What you pay		How it works
Front End Sales Charge	Up to 5.0% of the amount you invest		You and your advisor decide on the rate The initial sales charge is deducted from the amount you invest. It is paid as a commission
Deferred Sales Charge (DSC) *	If you sell within: 1 year of buying 2 years of buying 3 years of buying 4 years of buying 5 years of buying 6 years of buying 7 years of buying After 7 years	% 5.50 5.00 5.00 4.00 4.00 3.00 2.00 0.00	The sales charge is deducted from the amount you sell You can sell up to 10% (20% for RRIF tax types) of your units each year without paying a sales charge You can switch to units of other funds within the same guarantee option and sales charge option without paying any sales charge. The sales charge schedule will be based on the date you invest in your first fund Any sales charge you pay goes to Manulife
Low Load Sales Charge *	If you sell within: 1 year of buying 2 years of buying 3 years of buying After 3 years	% 2.50 2.00 1.50 0.00	
No Load Sales Charge	There are no charges to you.		When you invest, Manulife pays a commission of up to 3.0%. Your servicing advisor may have to return a portion of the commission to Manulife if you sell units within the first 2 or 4 years from deposit, depending on the applicable chargeback schedule.

^{*} Back-end and low-load sales charge options no longer allow new deposits, subsequent deposits, new or existing PACs or switches in from other sales charge options. Switches within the same sales charge option are permitted. Existing investments in these sales charge options will remain invested and the existing sales charge schedule will apply to any withdrawals.

2. Ongoing Fund Expenses

The management expense ratio (MER) includes the management fee and operating expenses of the fund and, if applicable, any underlying fund(s). The MER includes the insurance cost for the guarantee. You don't pay these expenses directly. MERs and guarantee fees affect you because they reduce the return you get on your investment. For details about how the guarantees work, see your Information Folder and Contract.

Guarantee option	MER (Annual rate as a % of the fund value)	Management fee (%)	Fund fee rate (%)
InvestmentPlus	2.89	2.02	_
EstatePlus	2.89	2.02	0.65

Trailing commission

Manulife pays a trailing commission of up to 1.00% of the value of your investments each year for as long as you own the fund. It is for the services and advice your advisor provides to you. The trailing commission is paid out of the management fee. You don't pay these expenses directly. The rate depends on the sales charge option you choose.

3. Other Fees

Trading Fees apply to all guarantee options and sales charge options and are paid to Manulife.

Fee	What you pay				
Frequent Trading Fee 2% of the value of units you trade for switches exceeding 5 per year.					
Early Withdrawal Fee 2% of the value of units you sell or transfer within 90 days of buying them.					
Small Policy Fee \$100 annual fee is applied to EstatePlus with a Death Benefit Guarantee that is below the initial deposit minimum.					

What if I change my mind?

You can change your mind about your investment in a fund within two business days of the earlier of the date you received confirmation or five business days after it is mailed. You can also change your mind about subsequent transactions you make under the contract within two business days of the earlier of the date you received confirmation or five business days after it is mailed. In this case, the right to cancel only applies to the new transaction.

Unless otherwise noted, the investment objective of the underlying fund is the same or substantially similar as the segregated fund objective. Refer to the underlying fund Prospectus and/or the Investment Policy Statement (IPS) for the complete objective and strategy of the underlying fund.

Objective: The fundamental investment objective is to seek to provide income with capital appreciation as a secondary objective, by investing primarily in income-producing securities.

Strategy: This Fund will invest in units of the underlying mutual fund or a substantially similar fund.

Information specific to Elite and F-Class sales charge options

Elite (available only to GIF Select InvestmentPlus contracts opened on or before October 3, 2014)

This section shows the information specific to the Elite sales charge option of this fund. When investing a minimum of \$1 million dollars you may qualify for Elite pricing which offers a lower management expense ratio than other sales charge options in the same product.

What you pay

- For the Elite front-end sales charge option, you pay up to 3.0% of the amount you invest.
- For the Elite back-end and Elite low-load sales charge options, refer to the sales charge table on page 2 for details.
- These are separate fees in addition to the MER.

Guarantee option	Minimum investment (\$)	MER (%)	Management fee (%)	Net asset value per unit (\$)	Units outstanding
InvestmentPlus	1,000,000	2.17	1.40	22.3302	40,708
EstatePlus	1,000,000	2.17	1.40	22.3302	37,315

F-Class

This section shows the information specific to the F-Class sales charge option of this fund. Funds in the F-Class sales charge option are available for investors who have feebased or wrap accounts with their dealer.

What you pay

- Sales charges are generally negotiated between you and your dealer
- Collection of these fees will occur within the dealer account and not from the contract
- These are separate fees in addition to the MER

Guarantee option	Minimum investment (\$)	MER (%)	Management fee (%)	Net asset value per unit (\$)	Units outstanding
InvestmentPlus	2,500	1.83	1.26	20.8662	9,049
EstatePlus	10,000	1.83	1.26	20.8662	_

For more information

This summary may not contain all the information you need. Please read the Information Folder and Contract or you may contact us at:

Manulife

500 King Street North, Waterloo ON N2J4C6 www.manulifeim.ca Canada, Outside of Quebec 1-888-790-4387 Quebec & French Business 1-800-355-6776

Manulife Balanced GIF Select (Multi-Manager)

Effective June 1, 2023 or thereabout, the deferred and low load sales charge options, where offered, will no longer be available for purchase and subsequent deposit.

Quick Facts

Date Fund Available: October 2009Fund Manager: ManulifeTotal Fund Value: \$170,263,682Date Fund Created: September 1986Total Units Outstanding: 7,714,649Portfolio Turnover Rate: 15.93%

Guarantee option	Minimum investment (\$)	MER (%)	Management fee (%)	Net asset value per unit (\$)	Units outstanding
InvestmentPlus	2,500	2.52	1.98	17.1906	1,380,722
IncomePlus	25,000	2.66	2.06	14.7617	138,970
EstatePlus	10,000	2.62	2.06	17.0549	229,545

Contracts opened on or after October 28, 2013 will not have access to funds in the IncomePlus Series unless it is a sale resulting from a transfer from an existing contract that holds the IncomePlus Series. EstatePlus Series is only available to clients with GIF Select contracts opened on or before May 13, 2016. For information on Elite and F-Class sales charge options, refer to page 3.

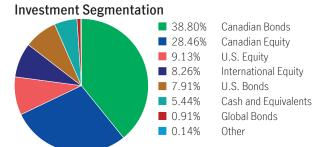
What does the fund invest in?

This segregated fund has a "fund-of-fund" structure that invests into a basket of funds which includes, but is not limited to, mutual funds, pooled funds and unit trusts. The underlying funds hold primarily Canadian equities and Canadian fixed income investments.

Top 10 investments

Manulifa Dividand Income Fund	0.000/
Manulife Dividend Income Fund	9.98%
Franklin Bissett Canadian Equity Fund	9.82%
Manulife Core Canadian Equity Fund	9.17%
MIM US Large Cap Core Pooled Fund	7.22%
Manulife U.S. Unconstrained Bond Fund	5.12%
National Bank Canadian All Cap Equity Fund	4.90%
National Bank SmartData International Equity Fund	3.60%
Manulife International Equity Fund	3.54%
Total	98.42%

Total investments: 9



Are there any guarantees?

This fund is being offered under an insurance contract. It comes with guarantees that may protect your investment if the markets go down. The MER includes a separate insurance fee that is charged for the guarantees. For details, please refer to the Information Folder and Contract.

How has the fund performed?

This section tells you how the fund has performed over the past 10 years for a contractholder who has chosen InvestmentPlus Series. Returns are after the MER has been deducted.

It's important to note that this doesn't tell you how the fund will perform in the future. Also, your actual return will depend on the guarantee option and sales charge option you choose and on your personal tax situation.

Average return

A person who invested \$1,000 in the fund and chose the InvestmentPlus Series 10 years ago has \$1,500.09 on December 31, 2022. This works out to an average of 4.14% per year.

Year-by-year returns Any values close to zero may not be visible.

This chart shows how the fund has performed in each of the past 10 years for a contractholder who chose the InvestmentPlus Series. In the last 10 years the fund was up in value 8 years and down in value 2 years.



For illustration purposes only. Actual segregated fund performance could be expected to vary and will depend on the guarantee option you choose.

How risky is it?

The value of your investments can go down. Please see the Information Folder for further details.



Who is this fund for?

The following tables show the fees and expenses you could pay to invest in or sell units of the fund, and will depend on the guarantee option and sales charge option you choose. The ongoing fees and expenses are different for each guarantee option.

1. Sales Charges

Sales charge option	What you pay		How it works
Front End Sales Charge	Up to 5.0% of the amount you invest		You and your advisor decide on the rate The initial sales charge is deducted from the amount you invest. It is paid as a commission
Deferred Sales Charge (DSC) *	If you sell within: 1 year of buying 2 years of buying 3 years of buying 4 years of buying 5 years of buying 6 years of buying 7 years of buying After 7 years	% 5.50 5.00 5.00 4.00 4.00 3.00 2.00 0.00	The sales charge is deducted from the amount you sell You can sell up to 10% (20% for RRIF tax types) of your units each year without paying a sales charge You can switch to units of other funds within the same guarantee option and sales charge option without paying any sales charge. The sales charge schedule will be based on the date you invest in your first fund Any sales charge you pay goes to Manulife
Low Load Sales Charge *	If you sell within: 1 year of buying 2 years of buying 3 years of buying After 3 years	% 2.50 2.00 1.50 0.00	
No Load Sales Charge	There are no charges to you.		When you invest, Manulife pays a commission of up to 3.0%. Your servicing advisor may have to return a portion of the commission to Manulife if you sell units within the first 2 or 4 years from deposit, depending on the applicable chargeback schedule.

^{*} Back-end and low-load sales charge options no longer allow new deposits, subsequent deposits, new or existing PACs or switches in from other sales charge options. Switches within the same sales charge option are permitted. Existing investments in these sales charge options will remain invested and the existing sales charge schedule will apply to any withdrawals.

2. Ongoing Fund Expenses

The management expense ratio (MER) includes the management fee and operating expenses of the fund and, if applicable, any underlying fund(s). The MER includes the insurance cost for the guarantee. You don't pay these expenses directly. Additional fees will apply to the IncomePlus and EstatePlus guarantee options and are paid out of the contract each year. The fund fee rate for this fund is a Level 3. MERs and guarantee fees affect you because they reduce the return you get on your investment. For details about how the guarantees work, see your Information Folder and Contract.

Guarantee option	MER (Annual rate as a % of the fund value)	Management fee (%)	Fund fee rate (%)
InvestmentPlus	2.52	1.98	_
IncomePlus	2.66	2.06	0.85
EstatePlus	2.62	2.06	0.45

Trailing commission

Manulife pays a trailing commission of up to 1.00% of the value of your investments each year for as long as you own the fund. It is for the services and advice your advisor provides to you. The trailing commission is paid out of the management fee. You don't pay these expenses directly. The rate depends on the sales charge option you choose.

3. Other Fees

Trading Fees apply to all guarantee options and sales charge options and are paid to Manulife.

Fee	What you pay
Frequent Trading Fee	2% of the value of units you trade for switches exceeding 5 per year.
Early Withdrawal Fee	2% of the value of units you sell or transfer within 90 days of buying them.
Small Policy Fee	\$100 annual fee is applied to IncomePlus with a GWB Benefit Base that is below the initial deposit minimum. It is also applied to EstatePlus with a Death Benefit Guarantee that is below the initial deposit minimum.

What if I change my mind?

You can change your mind about your investment in a fund within two business days of the earlier of the date you received confirmation or five business days after it is mailed. You can also change your mind about subsequent transactions you make under the contract within two business days of the earlier of the date you received confirmation or five business days after it is mailed. In this case, the right to cancel only applies to the new transaction.

Objective: The Fund invests in a combination of Equity and Fixed Income Securities in order to provide a high rate of return and maximum security of principal.

Strategy: This fund will invest in units of multiple underlying funds. The strategy for this fund is available through the Investment Policy Statement (IPS).

Information specific to Elite and F-Class sales charge options

Elite (available only to GIF Select InvestmentPlus contracts opened on or before October 3, 2014)

This section shows the information specific to the Elite sales charge option of this fund. When investing a minimum of \$1 million dollars you may qualify for Elite pricing which offers a lower management expense ratio than other sales charge options in the same product.

What you pay

- For the Elite front-end sales charge option, you pay up to 3.0% of the amount you invest.
- For the Elite back-end and Elite low-load sales charge options, refer to the sales charge table on page 2 for details.
- These are separate fees in addition to the MER.

Guarantee option	Minimum investment (\$)	MER (%)	Management fee (%)	Net asset value per unit (\$)	Units outstanding
InvestmentPlus	1,000,000	1.80	1.38	19.0328	15,495
IncomePlus	1,000,000	1.86	1.48	16.2102	10
EstatePlus	1,000,000	1.74	1.48	18.9873	26,817

F-Class

This section shows the information specific to the F-Class sales charge option of this fund. Funds in the F-Class sales charge option are available for investors who have feebased or wrap accounts with their dealer.

What you pay

- Sales charges are generally negotiated between you and your dealer
- Collection of these fees will occur within the dealer account and not from the contract
- These are separate fees in addition to the MER

Guarantee option	Minimum investment (\$)	MER (%)	Management fee (%)	Net asset value per unit (\$)	Units outstanding
InvestmentPlus	2,500	1.49	1.21	18.1720	10
IncomePlus	25,000	1.59	1.30	16.5855	10
EstatePlus	10,000	1.59	1.30	17.8671	9

For more information

This summary may not contain all the information you need. Please read the Information Folder and Contract or you may contact us at:

Manulife

500 King Street North, Waterloo ON N2J4C6 www.manulifeim.ca

Canada, Outside of Quebec 1-888-790-4387 Quebec & French Business 1-800-355-6776

Manulife Canadian Balanced GIF Select

Effective June 1, 2023 or thereabout, the deferred and low load sales charge options, where offered, will no longer be available for purchase and subsequent deposit.

Quick Facts

Date Fund Available: October 2010 Underlying Fund Manager: Manulife Investment Management Limited Total Fund Value: \$180,754,494

Date Fund Created: October 2010 Total Units Outstanding: 9,172,427 Portfolio Turnover Rate: 8.60%

Guarantee option	Minimum investment (\$)	MER (%)	Management fee (%)	Net asset value per unit (\$)	Units outstanding		
InvestmentPlus	2,500	2.55	1.79	19.9577	540,001		
IncomePlus	25,000	2.62	1.87	17.2043	61,442		
EstatePlus	10,000	2.65	1.87	19.7971	137,735		

Contracts opened on or after October 28, 2013 will not have access to funds in the IncomePlus Series unless it is a sale resulting from a transfer from an existing contract that holds the IncomePlus Series. EstatePlus Series is only available to clients with GIF Select contracts opened on or before May 13, 2016. For information on Elite and F-Class sales charge options, refer to page 3.

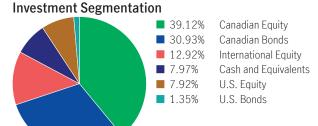
What does the fund invest in?

This segregated fund has a "fund-of-fund" structure and invests into the Manulife Canadian Balanced Fund. The underlying mutual fund trust holds primarily Canadian equities and Canadian fixed income investments.

Top 10 investments (of the underlying fund)

` ` `	,
Canada Housing Trust No.1, 1.95%, 12/15/2025	4.19%
Canadian Natural Resources Ltd.	2.12%
Gov. of Canada, 2/16/2023	2.11%
Royal Bank of Canada	2.02%
Alimentation Couche-Tard Inc.	1.94%
Toronto-Dominion Bank Com New	1.88%
CGI Inc. CI A Sub Vtg	1.83%
Gov. of Canada, 1/19/2023	1.66%
Canadian Pacific Railway Ltd.	1.55%
Finning International Inc. Com New	1.52%
Total	20.81%

Total investments: 254



Are there any guarantees?

This fund is being offered under an insurance contract. It comes with guarantees that may protect your investment if the markets go down. The MER includes a separate insurance fee that is charged for the guarantees. For details, please refer to the Information Folder and Contract.

How has the fund performed?

This section tells you how the fund has performed over the past 10 years for a contractholder who has chosen InvestmentPlus Series. Returns are after the MER has been deducted.

It's important to note that this doesn't tell you how the fund will perform in the future. Also, your actual return will depend on the guarantee option and sales charge option you choose and on your personal tax situation.

Average return

A person who invested \$1,000 in the fund and chose the InvestmentPlus Series 10 years ago has \$1,741.42 on December 31, 2022. This works out to an average of 5.70% per year.

Year-by-year returns Any values close to zero may not be visible.

This chart shows how the fund has performed in each of the past 10 years for a contractholder who chose the InvestmentPlus Series. In the last 10 years the fund was up in value 8 years and down in value 2 years.



For illustration purposes only. Actual segregated fund performance could be expected to vary and will depend on the guarantee option you choose.

How risky is it?

The value of your investments can go down. Please see the Information Folder for further details.



Who is this fund for?

The following tables show the fees and expenses you could pay to invest in or sell units of the fund, and will depend on the guarantee option and sales charge option you choose. The ongoing fees and expenses are different for each guarantee option.

1. Sales Charges

Sales charge option	What you pay		How it works
Front End Sales Charge	Up to 5.0% of the amount you invest		You and your advisor decide on the rate The initial sales charge is deducted from the amount you invest. It is paid as a commission
Deferred Sales Charge (DSC) *	If you sell within: 1 year of buying 2 years of buying 3 years of buying 4 years of buying 5 years of buying 6 years of buying 7 years of buying After 7 years	% 5.50 5.00 5.00 4.00 4.00 3.00 2.00 0.00	The sales charge is deducted from the amount you sell You can sell up to 10% (20% for RRIF tax types) of your units each year without paying a sales charge You can switch to units of other funds within the same guarantee option and sales charge option without paying any sales charge. The sales charge schedule will be based on the date you invest in your first fund Any sales charge you pay goes to Manulife
Low Load Sales Charge *	If you sell within: 1 year of buying 2 years of buying 3 years of buying After 3 years	% 2.50 2.00 1.50 0.00	

^{*} Back-end and low-load sales charge options no longer allow new deposits, subsequent deposits, new or existing PACs or switches in from other sales charge options. Switches within the same sales charge option are permitted. Existing investments in these sales charge options will remain invested and the existing sales charge schedule will apply to any withdrawals.

2. Ongoing Fund Expenses

The management expense ratio (MER) includes the management fee and operating expenses of the fund and, if applicable, any underlying fund(s). The MER includes the insurance cost for the guarantee. You don't pay these expenses directly. Additional fees will apply to the IncomePlus and EstatePlus guarantee options and are paid out of the contract each year. The fund fee rate for this fund is a Level 3. MERs and guarantee fees affect you because they reduce the return you get on your investment. For details about how the guarantees work, see your Information Folder and Contract.

Guarantee option	MER (Annual rate as a % of the fund value)	Management fee (%)	Fund fee rate (%)
InvestmentPlus	2.55	1.79	_
IncomePlus	2.62	1.87	0.85
EstatePlus	2.65	1.87	0.45

Trailing commission

Manulife pays a trailing commission of up to 1.00% of the value of your investments each year for as long as you own the fund. It is for the services and advice your advisor provides to you. The trailing commission is paid out of the management fee. You don't pay these expenses directly. The rate depends on the sales charge option you choose.

3. Other Fees

Trading Fees apply to all guarantee options and sales charge options and are paid to Manulife.

Fee	What you pay
Frequent Trading Fee	2% of the value of units you trade for switches exceeding 5 per year.
Early Withdrawal Fee	2% of the value of units you sell or transfer within 90 days of buying them.
Small Policy Fee	\$100 annual fee is applied to IncomePlus with a GWB Benefit Base that is below the initial deposit minimum. It is also applied to EstatePlus with a Death Benefit Guarantee that is below the initial deposit minimum.

What if I change my mind?

You can change your mind about your investment in a fund within two business days of the earlier of the date you received confirmation or five business days after it is mailed. You can also change your mind about subsequent transactions you make under the contract within two business days of the earlier of the date you received confirmation or five business days after it is mailed. In this case, the right to cancel only applies to the new transaction.

Unless otherwise noted, the investment objective of the underlying fund is the same or substantially similar as the segregated fund objective. Refer to the underlying fund Prospectus and/or the Investment Policy Statement (IPS) for the complete objective and strategy of the underlying fund.

Objective: The Fund seeks to achieve long-term growth and preservation of capital. The Fund will invest up to all of its assets in a diversified mix of other mutual funds, and may also invest in common shares, preferred shares, treasury bills, short-term notes, debentures, and bonds.

Strategy: This Fund will invest in units of the underlying mutual fund or a substantially similar fund.

Information specific to Elite and F-Class sales charge options

Elite (available only to GIF Select InvestmentPlus contracts opened on or before October 3, 2014)

This section shows the information specific to the Elite sales charge option of this fund. When investing a minimum of \$1 million dollars you may qualify for Elite pricing which offers a lower management expense ratio than other sales charge options in the same product.

What you pay

- For the Elite front-end sales charge option, you pay up to 3.0% of the amount you invest.
- For the Elite back-end and Elite low-load sales charge options, refer to the sales charge table on page 2 for details.
- These are separate fees in addition to the MER.

Guarantee option	Minimum investment (\$)	MER (%)	Management fee (%)	Net asset value per unit (\$)	Units outstanding
InvestmentPlus	1,000,000	1.79	1.07	22.0006	22,225
IncomePlus	1,000,000	1.89	1.15	18.7688	10
EstatePlus	1,000,000	1.89	1.15	21.8435	8

F-Class

This section shows the information specific to the F-Class sales charge option of this fund. Funds in the F-Class sales charge option are available for investors who have feebased or wrap accounts with their dealer.

What you pay

- Sales charges are generally negotiated between you and your dealer
- Collection of these fees will occur within the dealer account and not from the contract
- These are separate fees in addition to the MER

Guarantee option	Minimum investment (\$)	MER (%)	Management fee (%)	Net asset value per unit (\$)	Units outstanding
InvestmentPlus	2,500	1.46	1.03	23.1190	10
IncomePlus	25,000	1.46	1.03	19.5533	10
EstatePlus	10,000	1.46	1.03	22.8730	9

For more information

This summary may not contain all the information you need. Please read the Information Folder and Contract or you may contact us at:

Manulife

500 King Street North, Waterloo ON N2J4C6 www.manulifeim.ca Canada, Outside of Quebec 1-888-790-4387 Quebec & French Business 1-800-355-6776

Manulife CIBC Monthly Income GIF Select

Effective June 1, 2023 or thereabout, the deferred and low load sales charge options, where offered, will no longer be available for purchase and subsequent deposit.

Ouick Facts

Date Fund Available: October 2009Underlying Fund Manager: CIBC Global Asset Management Inc.Total Fund Value: \$45,199,717Date Fund Created: June 2008Total Units Outstanding: 3,134,286Portfolio Turnover Rate: 6.59%

Guarantee option	Minimum investment (\$)	MER (%)	Management fee (%)	Net asset value per unit (\$)	Units outstanding
InvestmentPlus	2,500	2.85	1.89	15.1840	554,504
IncomePlus	25,000	2.83	1.89	13.1529	38,711
EstatePlus	10,000	2.85	1.89	15.1840	83,992

Contracts opened on or after October 28, 2013 will not have access to funds in the IncomePlus Series unless it is a sale resulting from a transfer from an existing contract that holds the IncomePlus Series. EstatePlus Series is only available to clients with GIF Select contracts opened on or before May 13, 2016. For information on Elite and F-Class sales charge options, refer to page 3.

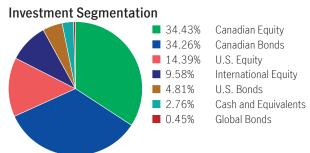
What does the fund invest in?

This segregated fund has a "fund-of-fund" structure and invests into the CIBC Monthly Income Fund. The underlying mutual fund trust holds primarily Canadian equities and Canadian fixed income investments.

Top 10 investments (of the underlying fund)

Royal Bank of Canada	2.99%
Toronto-Dominion Bank Com New	2.69%
Enbridge Inc.	1.94%
Canada Housing Trust No.1, 3.55%, 9/15/2032	1.75%
Canadian National Railwaypany	1.74%
Bank of Montreal	1.61%
Canadian Pacific Railway Ltd.	1.47%
Canadian Natural Resources Ltd.	1.44%
Canada Housing Trust No.1, 0.01%, 6/15/2025	1.20%
Gov. of Canada, 1.75%, 12/1/2053	1.20%
Total	18.02%

Total investments: 595



Are there any guarantees?

This fund is being offered under an insurance contract. It comes with guarantees that may protect your investment if the markets go down. The MER includes a separate insurance fee that is charged for the guarantees. For details, please refer to the Information Folder and Contract.

How has the fund performed?

This section tells you how the fund has performed over the past 10 years for a contractholder who has chosen InvestmentPlus Series. Returns are after the MER has been deducted.

It's important to note that this doesn't tell you how the fund will perform in the future. Also, your actual return will depend on the guarantee option and sales charge option you choose and on your personal tax situation.

Average return

A person who invested \$1,000 in the fund and chose the InvestmentPlus Series 10 years ago has \$1,320.85 on December 31, 2022. This works out to an average of 2.82% per year.

Year-by-year returns Any values close to zero may not be visible.

This chart shows how the fund has performed in each of the past 10 years for a contractholder who chose the InvestmentPlus Series. In the last 10 years the fund was up in value 7 years and down in value 3 years.



For illustration purposes only. Actual segregated fund performance could be expected to vary and will depend on the guarantee option you choose.

How risky is it?

The value of your investments can go down. Please see the Information Folder for further details.



Who is this fund for?

The following tables show the fees and expenses you could pay to invest in or sell units of the fund, and will depend on the guarantee option and sales charge option you choose. The ongoing fees and expenses are different for each guarantee option.

1. Sales Charges

Sales charge option	What you pay		How it works
Front End Sales Charge	Up to 5.0% of the amount you invest		You and your advisor decide on the rate The initial sales charge is deducted from the amount you invest. It is paid as a commission
Deferred Sales Charge (DSC) *	If you sell within: 1 year of buying 2 years of buying 3 years of buying 4 years of buying 5 years of buying 6 years of buying 7 years of buying After 7 years	% 5.50 5.00 5.00 4.00 4.00 3.00 2.00 0.00	The sales charge is deducted from the amount you sell You can sell up to 10% (20% for RRIF tax types) of your units each year without paying a sales charge You can switch to units of other funds within the same guarantee option and sales charge option without paying any sales charge. The sales charge schedule will be based on the date you invest in your first fund Any sales charge you pay goes to Manulife
Low Load Sales Charge *	If you sell within: 1 year of buying 2 years of buying 3 years of buying After 3 years	% 2.50 2.00 1.50 0.00	
No Load Sales Charge	There are no charges to you.		When you invest, Manulife pays a commission of up to 3.0%. Your servicing advisor may have to return a portion of the commission to Manulife if you sell units within the first 2 or 4 years from deposit, depending on the applicable chargeback schedule.

^{*} Back-end and low-load sales charge options no longer allow new deposits, subsequent deposits, new or existing PACs or switches in from other sales charge options. Switches within the same sales charge option are permitted. Existing investments in these sales charge options will remain invested and the existing sales charge schedule will apply to any withdrawals.

2. Ongoing Fund Expenses

The management expense ratio (MER) includes the management fee and operating expenses of the fund and, if applicable, any underlying fund(s). The MER includes the insurance cost for the guarantee. You don't pay these expenses directly. Additional fees will apply to the IncomePlus and EstatePlus guarantee options and are paid out of the contract each year. The fund fee rate for this fund is a Level 4. MERs and guarantee fees affect you because they reduce the return you get on your investment. For details about how the guarantees work, see your Information Folder and Contract.

Guarantee option	MER (Annual rate as a % of the fund value)	Management fee (%)	Fund fee rate (%)
InvestmentPlus	2.85	1.89	_
IncomePlus	2.83	1.89	1.15
EstatePlus	2.85	1.89	0.55

Trailing commission

Manulife pays a trailing commission of up to 1.00% of the value of your investments each year for as long as you own the fund. It is for the services and advice your advisor provides to you. The trailing commission is paid out of the management fee. You don't pay these expenses directly. The rate depends on the sales charge option you choose.

3. Other Fees

Trading Fees apply to all guarantee options and sales charge options and are paid to Manulife.

Fee What you pay		
Frequent Trading Fee 2% of the value of units you trade for switches exceeding 5 per year.		
Early Withdrawal Fee 2% of the value of units you sell or transfer within 90 days of buying them.		
Small Policy Fee	\$100 annual fee is applied to IncomePlus with a GWB Benefit Base that is below the initial deposit minimum. It is also applied to EstatePlus with a Death Benefit Guarantee that is below the initial deposit minimum.	

What if I change my mind?

You can change your mind about your investment in a fund within two business days of the earlier of the date you received confirmation or five business days after it is mailed. You can also change your mind about subsequent transactions you make under the contract within two business days of the earlier of the date you received confirmation or five business days after it is mailed. In this case, the right to cancel only applies to the new transaction.

Unless otherwise noted, the investment objective of the underlying fund is the same or substantially similar as the segregated fund objective. Refer to the underlying fund Prospectus and/or the Investment Policy Statement (IPS) for the complete objective and strategy of the underlying fund.

Objective: The fund seeks to provide a reasonably consistent level of monthly income while attempting to preserve capital by investing primarily in a diversified portfolio of debt and equity instruments.

Strategy: This Fund will invest in units of the underlying mutual fund or a substantially similar fund.

Information specific to Elite and F-Class sales charge options

Elite (available only to GIF Select InvestmentPlus contracts opened on or before October 3, 2014)

This section shows the information specific to the Elite sales charge option of this fund. When investing a minimum of \$1 million dollars you may qualify for Elite pricing which offers a lower management expense ratio than other sales charge options in the same product.

What you pay

- For the Elite front-end sales charge option, you pay up to 3.0% of the amount you invest.
- For the Elite back-end and Elite low-load sales charge options, refer to the sales charge table on page 2 for details.
- These are separate fees in addition to the MER.

Guarantee option	Minimum investment (\$)	MER (%)	Management fee (%)	Net asset value per unit (\$)	Units outstanding
InvestmentPlus	1,000,000	2.11	1.27	16.6890	5,401
IncomePlus	1,000,000	2.21	1.27	14.1134	10
EstatePlus	1,000,000	2.11	1.27	16.6890	3,404

F-Class

This section shows the information specific to the F-Class sales charge option of this fund. Funds in the F-Class sales charge option are available for investors who have feebased or wrap accounts with their dealer.

What you pay

- Sales charges are generally negotiated between you and your dealer
- Collection of these fees will occur within the dealer account and not from the contract
- These are separate fees in addition to the MER

Guarantee option	Minimum investment (\$)	MER (%)	Management fee (%)	Net asset value per unit (\$)	Units outstanding
InvestmentPlus	2,500	1.83	1.12	65.9700	10
IncomePlus	25,000	1.83	1.12	15.2049	10
EstatePlus	10,000	1.83	1.12	65.9700	_

For more information

This summary may not contain all the information you need. Please read the Information Folder and Contract or you may contact us at:

Manulife

500 King Street North, Waterloo ON N2J4C6 www.manulifeim.ca Canada, Outside of Quebec 1-888-790-4387 Quebec & French Business 1-800-355-6776

Manulife Fidelity Canadian Balanced GIF Select

Effective June 1, 2023 or thereabout, the deferred and low load sales charge options, where offered, will no longer be available for purchase and subsequent deposit.

Quick Facts

Date Fund Available: October 2009Underlying Fund Manager: Fidelity Investments Canada ULCTotal Fund Value: \$505,590,486Date Fund Created: July 2008Total Units Outstanding: 26,609,573Portfolio Turnover Rate: 3.85%

Guarantee option	Minimum investment (\$)	MER (%)	Management fee (%)	Net asset value per unit (\$)	Units outstanding
InvestmentPlus	2,500	2.80	2.02	19.3779	3,687,357
IncomePlus	25,000	2.77	2.02	16.0985	362,918
EstatePlus	10,000	2.80	2.02	19.3779	1,146,585

Contracts opened on or after October 28, 2013 will not have access to funds in the IncomePlus Series unless it is a sale resulting from a transfer from an existing contract that holds the IncomePlus Series. EstatePlus Series is only available to clients with GIF Select contracts opened on or before May 13, 2016. For information on Elite and F-Class sales charge options, refer to page 3.

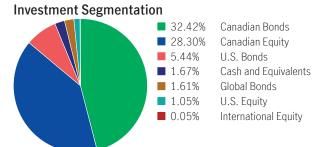
What does the fund invest in?

This segregated fund has a "fund-of-fund" structure and invests into the Fidelity Canadian Balanced Fund. The underlying mutual fund trust holds primarily Canadian equities and Canadian fixed income investments.

Top 10 investments (of the underlying fund)

10p = 0 (01 till 0 till	
Canadian Pacific Railway Ltd.	3.94%
Royal Bank of Canada	3.52%
Canadian Natural Resources Ltd.	3.41%
Toronto-Dominion Bank Com New	3.24%
Canadian National Railwaypany	2.31%
Nutrien Ltd.	1.97%
Franco-Nevada Corporation	1.40%
Canada Housing Trust No.1, 3.55%, 9/15/2032	1.27%
Loblaw Cos. Ltd.	1.21%
Agnico-Eagle Mines Ltd.	1.20%
Total	23.47%

Total investments: 960



Are there any guarantees?

This fund is being offered under an insurance contract. It comes with guarantees that may protect your investment if the markets go down. The MER includes a separate insurance fee that is charged for the guarantees. For details, please refer to the Information Folder and Contract.

How has the fund performed?

This section tells you how the fund has performed over the past 10 years for a contractholder who has chosen InvestmentPlus Series. Returns are after the MER has been deducted.

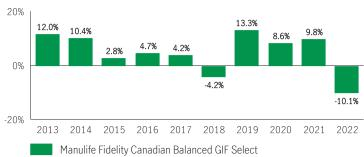
It's important to note that this doesn't tell you how the fund will perform in the future. Also, your actual return will depend on the guarantee option and sales charge option you choose and on your personal tax situation.

Average return

A person who invested \$1,000 in the fund and chose the InvestmentPlus Series 10 years ago has \$1,613.47 on December 31, 2022. This works out to an average of 4.90% per year.

Year-by-year returns Any values close to zero may not be visible.

This chart shows how the fund has performed in each of the past 10 years for a contractholder who chose the InvestmentPlus Series. In the last 10 years the fund was up in value 8 years and down in value 2 years.



For illustration purposes only. Actual segregated fund performance could be expected to vary and will depend on the guarantee option you choose.

How risky is it?

The value of your investments can go down. Please see the Information Folder for further details.



Who is this fund for?

The following tables show the fees and expenses you could pay to invest in or sell units of the fund, and will depend on the guarantee option and sales charge option you choose. The ongoing fees and expenses are different for each guarantee option.

1. Sales Charges

Sales charge option	What you pay		How it works
Front End Sales Charge	Up to 5.0% of the amount you invest		You and your advisor decide on the rate The initial sales charge is deducted from the amount you invest. It is paid as a commission
Deferred Sales Charge (DSC) *	If you sell within: 1 year of buying 2 years of buying 3 years of buying 4 years of buying 5 years of buying 6 years of buying 7 years of buying After 7 years	% 5.50 5.00 5.00 4.00 4.00 3.00 2.00 0.00	The sales charge is deducted from the amount you sell You can sell up to 10% (20% for RRIF tax types) of your units each year without paying a sales charge You can switch to units of other funds within the same guarantee option and sales charge option without paying any sales charge. The sales charge schedule will be based on the date you invest in your first fund Any sales charge you pay goes to Manulife
Low Load Sales Charge *	If you sell within: 1 year of buying 2 years of buying 3 years of buying After 3 years	% 2.50 2.00 1.50 0.00	
No Load Sales Charge	There are no charges to you.		When you invest, Manulife pays a commission of up to 3.0%. Your servicing advisor may have to return a portion of the commission to Manulife if you sell units within the first 2 or 4 years from deposit, depending on the applicable chargeback schedule.

^{*} Back-end and low-load sales charge options no longer allow new deposits, subsequent deposits, new or existing PACs or switches in from other sales charge options. Switches within the same sales charge option are permitted. Existing investments in these sales charge options will remain invested and the existing sales charge schedule will apply to any withdrawals.

2. Ongoing Fund Expenses

The management expense ratio (MER) includes the management fee and operating expenses of the fund and, if applicable, any underlying fund(s). The MER includes the insurance cost for the guarantee. You don't pay these expenses directly. Additional fees will apply to the IncomePlus and EstatePlus guarantee options and are paid out of the contract each year. The fund fee rate for this fund is a Level 3. MERs and guarantee fees affect you because they reduce the return you get on your investment. For details about how the guarantees work, see your Information Folder and Contract.

Guarantee option	MER (Annual rate as a % of the fund value)	Management fee (%)	Fund fee rate (%)
InvestmentPlus	2.80	2.02	_
IncomePlus	2.77	2.02	0.85
EstatePlus	2.80	2.02	0.45

Trailing commission

Manulife pays a trailing commission of up to 1.00% of the value of your investments each year for as long as you own the fund. It is for the services and advice your advisor provides to you. The trailing commission is paid out of the management fee. You don't pay these expenses directly. The rate depends on the sales charge option you choose.

3. Other Fees

Trading Fees apply to all guarantee options and sales charge options and are paid to Manulife.

Fee	What you pay
Frequent Trading Fee	2% of the value of units you trade for switches exceeding 5 per year.
Early Withdrawal Fee	2% of the value of units you sell or transfer within 90 days of buying them.
Small Policy Fee	\$100 annual fee is applied to IncomePlus with a GWB Benefit Base that is below the initial deposit minimum. It is also applied to EstatePlus with a Death Benefit Guarantee that is below the initial deposit minimum.

What if I change my mind?

You can change your mind about your investment in a fund within two business days of the earlier of the date you received confirmation or five business days after it is mailed. You can also change your mind about subsequent transactions you make under the contract within two business days of the earlier of the date you received confirmation or five business days after it is mailed. In this case, the right to cancel only applies to the new transaction.

Unless otherwise noted, the investment objective of the underlying fund is the same or substantially similar as the segregated fund objective. Refer to the underlying fund Prospectus and/or the Investment Policy Statement (IPS) for the complete objective and strategy of the underlying fund.

Objective: The Fund aims to achieve high total investment return. The Fund uses a balanced approach. It invests primarily in a mix of Canadian equity securities, investment grade bonds, high yield securities and money market instruments.

Strategy: This Fund will invest in units of the underlying mutual fund or a substantially similar fund.

Information specific to Elite and F-Class sales charge options

Elite (available only to GIF Select InvestmentPlus contracts opened on or before October 3, 2014)

This section shows the information specific to the Elite sales charge option of this fund. When investing a minimum of \$1 million dollars you may qualify for Elite pricing which offers a lower management expense ratio than other sales charge options in the same product.

What you pay

- For the Elite front-end sales charge option, you pay up to 3.0% of the amount you invest.
- For the Elite back-end and Elite low-load sales charge options, refer to the sales charge table on page 2 for details.
- These are separate fees in addition to the MER.

Guarantee option	Minimum investment (\$)	MER (%)	Management fee (%)	Net asset value per unit (\$)	Units outstanding
InvestmentPlus	1,000,000	2.05	1.40	21.3452	63,933
IncomePlus	1,000,000	2.00	1.40	17.3994	246
EstatePlus	1,000,000	2.05	1.40	21.3452	45,306

F-Class

This section shows the information specific to the F-Class sales charge option of this fund. Funds in the F-Class sales charge option are available for investors who have feebased or wrap accounts with their dealer.

What you pay

- Sales charges are generally negotiated between you and your dealer
- Collection of these fees will occur within the dealer account and not from the contract
- These are separate fees in addition to the MER

Guarantee option	Minimum investment (\$)	MER (%)	Management fee (%)	Net asset value per unit (\$)	Units outstanding
InvestmentPlus	2,500	1.69	1.26	19.9427	11
IncomePlus	25,000	1.77	1.26	17.8817	10
EstatePlus	10,000	1.69	1.26	19.9427	_

For more information

This summary may not contain all the information you need. Please read the Information Folder and Contract or you may contact us at:

Manulife

500 King Street North, Waterloo ON N2J4C6 www.manulifeim.ca Canada, Outside of Quebec 1-888-790-4387 Quebec & French Business 1-800-355-6776

Manulife Fidelity Monthly Income GIF Select

Effective June 1, 2023 or thereabout, the deferred and low load sales charge options, where offered, will no longer be available for purchase and subsequent deposit.

Ouick Facts

Date Fund Available: October 2009Underlying Fund Manager: Fidelity Investments Canada ULCTotal Fund Value: \$681,600,383Date Fund Created: October 2006Total Units Outstanding: 34,956,913Portfolio Turnover Rate: 9.01%

Guarantee option	Minimum investment (\$)	MER (%)	Management fee (%)	Net asset value per unit (\$)	Units outstanding
InvestmentPlus	2,500	2.77	2.19	19.8600	6,298,678
IncomePlus	25,000	2.76	2.19	14.9763	570,320
EstatePlus	10,000	2.77	2.19	19.8600	1,545,763

Contracts opened on or after October 28, 2013 will not have access to funds in the IncomePlus Series unless it is a sale resulting from a transfer from an existing contract that holds the IncomePlus Series. EstatePlus Series is only available to clients with GIF Select contracts opened on or before May 13, 2016. For information on Elite and F-Class sales charge options, refer to page 3.

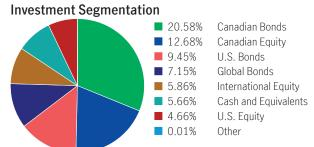
What does the fund invest in?

This segregated fund has a "fund-of-fund" structure and invests into the Fidelity Monthly Income Fund. The underlying mutual fund trust holds primarily Canadian equities and Canadian fixed income investments.

Top 10 investments (of the underlying fund)

iShares Comex Gold Trust ETF	2.20%
High Yield Investments Directly Held	1.85%
Bx Commercial Mortgage Trust 2022-Lp2, 2/15/2027	1.84%
Imperial Brands PLC Shs	1.48%
TC Energy Corp.	1.31%
Loblaw Cos. Ltd.	1.06%
STORE Capital Corp. REIT	0.96%
Agnico-Eagle Mines Ltd.	0.89%
Telus Corp.	0.85%
Toronto-Dominion Bank Com New	0.75%
Total	13.18%

Total investments: 1672



Are there any guarantees?

This fund is being offered under an insurance contract. It comes with guarantees that may protect your investment if the markets go down. The MER includes a separate insurance fee that is charged for the guarantees. For details, please refer to the Information Folder and Contract.

How has the fund performed?

This section tells you how the fund has performed over the past 10 years for a contractholder who has chosen InvestmentPlus Series. Returns are after the MER has been deducted.

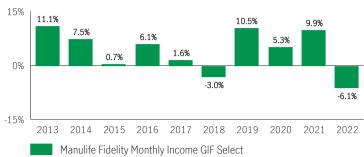
It's important to note that this doesn't tell you how the fund will perform in the future. Also, your actual return will depend on the guarantee option and sales charge option you choose and on your personal tax situation.

Average return

A person who invested \$1,000 in the fund and chose the InvestmentPlus Series 10 years ago has \$1,508.71 on December 31, 2022. This works out to an average of 4.20% per year.

Year-by-year returns Any values close to zero may not be visible.

This chart shows how the fund has performed in each of the past 10 years for a contractholder who chose the InvestmentPlus Series. In the last 10 years the fund was up in value 8 years and down in value 2 years.



For illustration purposes only. Actual segregated fund performance could be expected to vary and will depend on the guarantee option you choose.

How risky is it?

The value of your investments can go down. Please see the Information Folder for further details.



Who is this fund for?

The following tables show the fees and expenses you could pay to invest in or sell units of the fund, and will depend on the guarantee option and sales charge option you choose. The ongoing fees and expenses are different for each guarantee option.

1. Sales Charges

Sales charge option	What you pay		How it works
Front End Sales Charge	Up to 5.0% of the amount you invest		You and your advisor decide on the rate The initial sales charge is deducted from the amount you invest. It is paid as a commission
Deferred Sales Charge (DSC) *	If you sell within: 1 year of buying 2 years of buying 3 years of buying 4 years of buying 5 years of buying 6 years of buying 7 years of buying After 7 years	% 5.50 5.00 5.00 4.00 4.00 3.00 2.00 0.00	The sales charge is deducted from the amount you sell You can sell up to 10% (20% for RRIF tax types) of your units each year without paying a sales charge You can switch to units of other funds within the same guarantee option and sales charge option without paying any sales charge. The sales charge schedule will be based on the date you invest in your first fund Any sales charge you pay goes to Manulife
Low Load Sales Charge *	If you sell within: 1 year of buying 2 years of buying 3 years of buying After 3 years	% 2.50 2.00 1.50 0.00	
No Load Sales Charge	There are no charges to you.		When you invest, Manulife pays a commission of up to 3.0%. Your servicing advisor may have to return a portion of the commission to Manulife if you sell units within the first 2 or 4 years from deposit, depending on the applicable chargeback schedule.

^{*} Back-end and low-load sales charge options no longer allow new deposits, subsequent deposits, new or existing PACs or switches in from other sales charge options. Switches within the same sales charge option are permitted. Existing investments in these sales charge options will remain invested and the existing sales charge schedule will apply to any withdrawals.

2. Ongoing Fund Expenses

The management expense ratio (MER) includes the management fee and operating expenses of the fund and, if applicable, any underlying fund(s). The MER includes the insurance cost for the guarantee. You don't pay these expenses directly. Additional fees will apply to the IncomePlus and EstatePlus guarantee options and are paid out of the contract each year. The fund fee rate for this fund is a Level 4. MERs and guarantee fees affect you because they reduce the return you get on your investment. For details about how the guarantees work, see your Information Folder and Contract.

Guarantee option	MER (Annual rate as a % of the fund value)	Management fee (%)	Fund fee rate (%)
InvestmentPlus	2.77	2.19	_
IncomePlus	2.76	2.19	1.15
EstatePlus	2.77	2.19	0.55

Trailing commission

Manulife pays a trailing commission of up to 1.00% of the value of your investments each year for as long as you own the fund. It is for the services and advice your advisor provides to you. The trailing commission is paid out of the management fee. You don't pay these expenses directly. The rate depends on the sales charge option you choose.

3. Other Fees

Trading Fees apply to all guarantee options and sales charge options and are paid to Manulife.

Fee	What you pay
Frequent Trading Fee	2% of the value of units you trade for switches exceeding 5 per year.
Early Withdrawal Fee	2% of the value of units you sell or transfer within 90 days of buying them.
Small Policy Fee	\$100 annual fee is applied to IncomePlus with a GWB Benefit Base that is below the initial deposit minimum. It is also applied to EstatePlus with a Death Benefit Guarantee that is below the initial deposit minimum.

What if I change my mind?

You can change your mind about your investment in a fund within two business days of the earlier of the date you received confirmation or five business days after it is mailed. You can also change your mind about subsequent transactions you make under the contract within two business days of the earlier of the date you received confirmation or five business days after it is mailed. In this case, the right to cancel only applies to the new transaction.

Unless otherwise noted, the investment objective of the underlying fund is the same or substantially similar as the segregated fund objective. Refer to the underlying fund Prospectus and/or the Investment Policy Statement (IPS) for the complete objective and strategy of the underlying fund.

Objective: The Fund aims to achieve a combination of a steady flow of income and the potential for capital gains. It invests primarily in a mix of Canadian equity securities, Canadian fixed income securities, U.S. commercial mortgage-backed securities, and U.S. higher yielding, lower quality fixed income securities, preferred stocks and convertible securities. The Fund can invest in these securities either directly or indirectly through investments in underlying funds.

Strategy: This Fund will invest in units of the underlying mutual fund or a substantially similar fund.

Information specific to Elite and F-Class sales charge options

Elite (available only to GIF Select InvestmentPlus contracts opened on or before October 3, 2014)

This section shows the information specific to the Elite sales charge option of this fund. When investing a minimum of \$1 million dollars you may qualify for Elite pricing which offers a lower management expense ratio than other sales charge options in the same product.

What you pay

- For the Elite front-end sales charge option, you pay up to 3.0% of the amount you invest.
- For the Elite back-end and Elite low-load sales charge options, refer to the sales charge table on page 2 for details.
- These are separate fees in addition to the MER.

Guarantee option	Minimum investment (\$)	MER (%)	Management fee (%)	Net asset value per unit (\$)	Units outstanding
InvestmentPlus	1,000,000	2.09	1.69	21.6659	41,054
IncomePlus	1,000,000	2.15	1.69	15.9701	34,270
EstatePlus	1,000,000	2.09	1.69	21.6659	147,506

F-Class

This section shows the information specific to the F-Class sales charge option of this fund. Funds in the F-Class sales charge option are available for investors who have feebased or wrap accounts with their dealer.

What you pay

- Sales charges are generally negotiated between you and your dealer
- Collection of these fees will occur within the dealer account and not from the contract
- These are separate fees in addition to the MER

Guarantee option	Minimum investment (\$)	MER (%)	Management fee (%)	Net asset value per unit (\$)	Units outstanding
InvestmentPlus	2,500	1.73	1.43	19.5583	64,210
IncomePlus	25,000	1.75	1.43	16.8680	10
EstatePlus	10,000	1.73	1.43	19.5583	_

For more information

This summary may not contain all the information you need. Please read the Information Folder and Contract or you may contact us at:

Manulife

500 King Street North, Waterloo ON N2J4C6 www.manulifeim.ca Canada, Outside of Quebec 1-888-790-4387

Quebec & French Business 1-800-355-6776

Manulife Fundamental Income GIF Select

Effective June 1, 2023 or thereabout, the deferred and low load sales charge options, where offered, will no longer be available for purchase and subsequent deposit.

Ouick Facts

Date Fund Available: August 2015 Underlying Fund Manager: Manulife Investment Management Limited Total Fund Value: \$825,042,213

Date Fund Created: August 2015 Total Units Outstanding: 63,384,382 Portfolio Turnover Rate: 5.80%

	•	0 ,			
Guarantee option	Minimum investment (\$)	MER (%)	Management fee (%)	Net asset value per unit (\$)	Units outstanding
InvestmentPlus	2,500	2.66	1.72	13.1132	5,904,142
IncomePlus	25,000	2.67	1.72	13.1187	575,517
EstatePlus	10,000	2.66	1.72	13.1132	1,240,765

Contracts opened on or after October 28, 2013 will not have access to funds in the IncomePlus Series unless it is a sale resulting from a transfer from an existing contract that holds the IncomePlus Series. EstatePlus Series is only available to clients with GIF Select contracts opened on or before May 13, 2016. For information on Elite and F-Class sales charge options, refer to page 3.

What does the fund invest in?

This segregated fund has a "fund-of-fund" structure and invests into the Manulife Fundamental Income Fund. The underlying mutual fund trust holds primarily Canadian equities and fixed income investments.

Top 10 investments (of the underlying fund)

	_	_	,	
Toronto-Dominion Bank Com New				4.07%
Canadian National Railwaypany				2.84%
Microsoft Corp.				2.14%
Oracle Corp.				2.08%
Constellation Software Inc.				1.98%
TMX Group Limited				1.90%
Bank of Montreal				1.81%
Empire Co. Ltd. CI A				1.69%
Telus Corp.				1.65%
Visa Inc. Com CI A				1.64%
Total				21.81%

Total investments: 402



Are there any guarantees?

This fund is being offered under an insurance contract. It comes with guarantees that may protect your investment if the markets go down. The MER includes a separate insurance fee that is charged for the guarantees. For details, please refer to the Information Folder and Contract.

How has the fund performed?

This section tells you how the fund has performed over the past 7 years for a contractholder who has chosen InvestmentPlus Series. Returns are after the MER has been deducted.

It's important to note that this doesn't tell you how the fund will perform in the future. Also, your actual return will depend on the guarantee option and sales charge option you choose and on your personal tax situation.

Average return

A person who invested \$1,000 in the fund and chose the InvestmentPlus Series on August 24, 2015 has \$1,311.45 on December 31, 2022. This works out to an average of 3.76% per year.

Year-by-year returns Any values close to zero may not be visible.

This chart shows how the fund has performed in each of the past 7 years for a contractholder who chose the InvestmentPlus Series. In the last 7 years the fund was up in value 5 years and down in value 2 years.



For illustration purposes only. Actual segregated fund performance could be expected to vary and will depend on the guarantee option you choose.

How risky is it?

The value of your investments can go down. Please see the Information Folder for further details.



Who is this fund for?

The following tables show the fees and expenses you could pay to invest in or sell units of the fund, and will depend on the guarantee option and sales charge option you choose. The ongoing fees and expenses are different for each guarantee option.

1. Sales Charges

Sales charge option	What you pay		How it works
Front End Sales Charge	Up to 5.0% of the amount you invest		You and your advisor decide on the rate The initial sales charge is deducted from the amount you invest. It is paid as a commission
Deferred Sales Charge (DSC) *	If you sell within: 1 year of buying 2 years of buying 3 years of buying 4 years of buying 5 years of buying 6 years of buying 7 years of buying After 7 years	% 5.50 5.00 5.00 4.00 4.00 3.00 2.00 0.00	The sales charge is deducted from the amount you sell You can sell up to 10% (20% for RRIF tax types) of your units each year without paying a sales charge You can switch to units of other funds within the same guarantee option and sales charge option without paying any sales charge. The sales charge schedule will be based on the date you invest in your first fund Any sales charge you pay goes to Manulife
Low Load Sales Charge *	If you sell within: 1 year of buying 2 years of buying 3 years of buying After 3 years	% 2.50 2.00 1.50 0.00	
No Load Sales Charge	There are no charges to you.		When you invest, Manulife pays a commission of up to 3.0%. Your servicing advisor may have to return a portion of the commission to Manulife if you sell units within the first 2 or 4 years from deposit, depending on the applicable chargeback schedule.

^{*} Back-end and low-load sales charge options no longer allow new deposits, subsequent deposits, new or existing PACs or switches in from other sales charge options. Switches within the same sales charge option are permitted. Existing investments in these sales charge options will remain invested and the existing sales charge schedule will apply to any withdrawals.

2. Ongoing Fund Expenses

The management expense ratio (MER) includes the management fee and operating expenses of the fund and, if applicable, any underlying fund(s). The MER includes the insurance cost for the guarantee. You don't pay these expenses directly. Additional fees will apply to the IncomePlus and EstatePlus guarantee options and are paid out of the contract each year. The fund fee rate for this fund is a Level 4. MERs and guarantee fees affect you because they reduce the return you get on your investment. For details about how the guarantees work, see your Information Folder and Contract.

Guarantee option	MER (Annual rate as a % of the fund value)	Management fee (%)	Fund fee rate (%)
InvestmentPlus	2.66	1.72	_
IncomePlus	2.67	1.72	1.15
EstatePlus	2.66	1.72	0.55

Trailing commission

Manulife pays a trailing commission of up to 1.00% of the value of your investments each year for as long as you own the fund. It is for the services and advice your advisor provides to you. The trailing commission is paid out of the management fee. You don't pay these expenses directly. The rate depends on the sales charge option you choose.

3. Other Fees

Trading Fees apply to all guarantee options and sales charge options and are paid to Manulife.

Fee	What you pay
Frequent Trading Fee	2% of the value of units you trade for switches exceeding 5 per year.
Early Withdrawal Fee	2% of the value of units you sell or transfer within 90 days of buying them.
Small Policy Fee	\$100 annual fee is applied to IncomePlus with a GWB Benefit Base that is below the initial deposit minimum. It is also applied to EstatePlus with a Death Benefit Guarantee that is below the initial deposit minimum.

What if I change my mind?

You can change your mind about your investment in a fund within two business days of the earlier of the date you received confirmation or five business days after it is mailed. You can also change your mind about subsequent transactions you make under the contract within two business days of the earlier of the date you received confirmation or five business days after it is mailed. In this case, the right to cancel only applies to the new transaction.

Unless otherwise noted, the investment objective of the underlying fund is the same or substantially similar as the segregated fund objective. Refer to the underlying fund Prospectus and/or the Investment Policy Statement (IPS) for the complete objective and strategy of the underlying fund.

Objective: This Balanced Fund aims to provide a regular flow of monthly revenue. The Fund invests primarily in equities and fixed income investments. These securities can be Canadian or foreign.

Strategy: This Fund will invest in units of the underlying mutual fund or a substantially similar fund.

Information specific to Elite and F-Class sales charge options

Elite (available only to GIF Select InvestmentPlus contracts opened on or before October 3, 2014)

This section shows the information specific to the Elite sales charge option of this fund. When investing a minimum of \$1 million dollars you may qualify for Elite pricing which offers a lower management expense ratio than other sales charge options in the same product.

What you pay

- For the Elite front-end sales charge option, you pay up to 3.0% of the amount you invest.
- For the Elite back-end and Elite low-load sales charge options, refer to the sales charge table on page 2 for details.
- These are separate fees in addition to the MER.

Guarantee option	Minimum investment (\$)	MER (%)	Management fee (%)	Net asset value per unit (\$)	Units outstanding
InvestmentPlus	1,000,000	1.87	1.04	13.8848	40,847
IncomePlus	1,000,000	1.94	1.04	14.1069	10
EstatePlus	1,000,000	1.87	1.04	13.8848	71,507

F-Class

This section shows the information specific to the F-Class sales charge option of this fund. Funds in the F-Class sales charge option are available for investors who have feebased or wrap accounts with their dealer.

What you pay

- Sales charges are generally negotiated between you and your dealer
- Collection of these fees will occur within the dealer account and not from the contract
- These are separate fees in addition to the MER

Guarantee option	Minimum investment (\$)	MER (%)	Management fee (%)	Net asset value per unit (\$)	Units outstanding
InvestmentPlus	2,500	1.58	0.81	14.1558	26,775
IncomePlus	25,000	1.58	0.81	14.4717	10
EstatePlus	10,000	1.58	0.81	14.1558	22,769

For more information

This summary may not contain all the information you need. Please read the Information Folder and Contract or you may contact us at:

Manulife

500 King Street North, Waterloo ON N2J4C6 www.manulifeim.ca Canada, Outside of Quebec 1-888-790-4387 Quebec & French Business 1-800-355-6776

Manulife Invesco Canadian Premier Balanced GIF Select

Effective June 1, 2023 or thereabout, the deferred and low load sales charge options, where offered, will no longer be available for purchase and subsequent deposit.

Ouick Facts

Date Fund Available: October 2009Underlying Fund Manager: Invesco Canada Ltd.Total Fund Value: \$132,968,221Date Fund Created: December 2000Total Units Outstanding: 7,681,512Portfolio Turnover Rate: 4.11%

Guarantee option	Minimum investment (\$)	MER (%)	Management fee (%)	Net asset value per unit (\$)	Units outstanding
InvestmentPlus	2,500	2.71	2.15	17.0731	609,913
IncomePlus	25,000	2.71	2.15	15.1382	23,770
EstatePlus	10,000	2.71	2.15	17.0731	160,677

Contracts opened on or after October 28, 2013 will not have access to funds in the IncomePlus Series unless it is a sale resulting from a transfer from an existing contract that holds the IncomePlus Series. EstatePlus Series is only available to clients with GIF Select contracts opened on or before May 13, 2016. For information on Elite and F-Class sales charge options, refer to page 3.

What does the fund invest in?

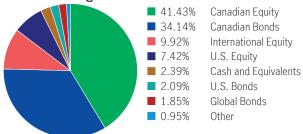
This segregated fund has a "fund-of-fund" structure and invests into the Invesco Canadian Premier Balanced Fund. The underlying mutual fund trust holds primarily Canadian equities and Canadian fixed income investments.

Top 10 investments (of the underlying fund)

Aritzia Inc. Sub Vtg Shs	2.47%
9	
Celestica Inc. Sub Vtg Shs	2.29%
Element Fleet Management Corp.	1.79%
Canadian Pacific Railway Ltd.	1.56%
Franco-Nevada Corporation	1.53%
Colliers International Group Inc. Sub Vtg Sh	1.49%
Brookfield Corporation Vtg Shs Cl A	1.46%
Toronto-Dominion Bank Com New	1.45%
Fairfax Financial Holdings Ltd. Sub Vtg	1.38%
Intact Financial Corporation	1.37%
Total	16.81%

Total investments: 290





Are there any guarantees?

This fund is being offered under an insurance contract. It comes with guarantees that may protect your investment if the markets go down. The MER includes a separate insurance fee that is charged for the guarantees. For details, please refer to the Information Folder and Contract.

How has the fund performed?

This section tells you how the fund has performed over the past 10 years for a contractholder who has chosen InvestmentPlus Series. Returns are after the MER has been deducted.

It's important to note that this doesn't tell you how the fund will perform in the future. Also, your actual return will depend on the guarantee option and sales charge option you choose and on your personal tax situation.

Average return

A person who invested \$1,000 in the fund and chose the InvestmentPlus Series 10 years ago has \$1,527.49 on December 31, 2022. This works out to an average of 4.33% per year.

Year-by-year returns Any values close to zero may not be visible.

This chart shows how the fund has performed in each of the past 10 years for a contractholder who chose the InvestmentPlus Series. In the last 10 years the fund was up in value 8 years and down in value 2 years.



For illustration purposes only. Actual segregated fund performance could be expected to vary and will depend on the guarantee option you choose.

How risky is it?

The value of your investments can go down. Please see the Information Folder for further details.



Who is this fund for?

The following tables show the fees and expenses you could pay to invest in or sell units of the fund, and will depend on the guarantee option and sales charge option you choose. The ongoing fees and expenses are different for each guarantee option.

1. Sales Charges

Sales charge option	What you pay		How it works
Front End Sales Charge	Up to 5.0% of the amount you invest		You and your advisor decide on the rate The initial sales charge is deducted from the amount you invest. It is paid as a commission
Deferred Sales Charge (DSC) *	If you sell within: 1 year of buying 2 years of buying 3 years of buying 4 years of buying 5 years of buying 6 years of buying 7 years of buying After 7 years	% 5.50 5.00 5.00 4.00 4.00 3.00 2.00 0.00	The sales charge is deducted from the amount you sell You can sell up to 10% (20% for RRIF tax types) of your units each year without paying a sales charge You can switch to units of other funds within the same guarantee option and sales charge option without paying any sales charge. The sales charge schedule will be based on the date you invest in your first fund Any sales charge you pay goes to Manulife
Low Load Sales Charge *	If you sell within: 1 year of buying 2 years of buying 3 years of buying After 3 years	% 2.50 2.00 1.50 0.00	
No Load Sales Charge	There are no charges to you.		When you invest, Manulife pays a commission of up to 3.0%. Your servicing advisor may have to return a portion of the commission to Manulife if you sell units within the first 2 or 4 years from deposit, depending on the applicable chargeback schedule.

^{*} Back-end and low-load sales charge options no longer allow new deposits, subsequent deposits, new or existing PACs or switches in from other sales charge options. Switches within the same sales charge option are permitted. Existing investments in these sales charge options will remain invested and the existing sales charge schedule will apply to any withdrawals.

2. Ongoing Fund Expenses

The management expense ratio (MER) includes the management fee and operating expenses of the fund and, if applicable, any underlying fund(s). The MER includes the insurance cost for the guarantee. You don't pay these expenses directly. Additional fees will apply to the IncomePlus and EstatePlus guarantee options and are paid out of the contract each year. The fund fee rate for this fund is a Level 3. MERs and guarantee fees affect you because they reduce the return you get on your investment. For details about how the guarantees work, see your Information Folder and Contract.

Guarantee option	MER (Annual rate as a % of the fund value)	Management fee (%)	Fund fee rate (%)
InvestmentPlus	2.71	2.15	_
IncomePlus	2.71	2.15	0.85
EstatePlus	2.71	2.15	0.45

Trailing commission

Manulife pays a trailing commission of up to 1.00% of the value of your investments each year for as long as you own the fund. It is for the services and advice your advisor provides to you. The trailing commission is paid out of the management fee. You don't pay these expenses directly. The rate depends on the sales charge option you choose.

3. Other Fees

Trading Fees apply to all guarantee options and sales charge options and are paid to Manulife.

Fee	What you pay
Frequent Trading Fee	2% of the value of units you trade for switches exceeding 5 per year.
Early Withdrawal Fee	2% of the value of units you sell or transfer within 90 days of buying them.
Small Policy Fee	\$100 annual fee is applied to IncomePlus with a GWB Benefit Base that is below the initial deposit minimum. It is also applied to EstatePlus with a Death Benefit Guarantee that is below the initial deposit minimum.

What if I change my mind?

You can change your mind about your investment in a fund within two business days of the earlier of the date you received confirmation or five business days after it is mailed. You can also change your mind about subsequent transactions you make under the contract within two business days of the earlier of the date you received confirmation or five business days after it is mailed. In this case, the right to cancel only applies to the new transaction.

Unless otherwise noted, the investment objective of the underlying fund is the same or substantially similar as the segregated fund objective. Refer to the underlying fund Prospectus and/or the Investment Policy Statement (IPS) for the complete objective and strategy of the underlying fund.

Objective: The Fund seeks to generate capital growth and income by investing mainly in Canadian equities with strong growth potential, high-quality Canadian government and corporate fixed-income securities, foreign equities, and high-quality U.S. government and corporate fixed-income securities.

Strategy: This Fund will invest in units of the underlying mutual fund or a substantially similar fund.

Information specific to Elite and F-Class sales charge options

Elite (available only to GIF Select InvestmentPlus contracts opened on or before October 3, 2014)

This section shows the information specific to the Elite sales charge option of this fund. When investing a minimum of \$1 million dollars you may qualify for Elite pricing which offers a lower management expense ratio than other sales charge options in the same product.

What you pay

- For the Elite front-end sales charge option, you pay up to 3.0% of the amount you invest.
- For the Elite back-end and Elite low-load sales charge options, refer to the sales charge table on page 2 for details.
- These are separate fees in addition to the MER.

Guarantee option	Minimum investment (\$)	MER (%)	Management fee (%)	Net asset value per unit (\$)	Units outstanding
InvestmentPlus	1,000,000	2.06	1.65	18.7242	10
IncomePlus	1,000,000	2.08	1.65	16.4075	10
EstatePlus	1,000,000	2.06	1.65	18.7242	_

F-Class

This section shows the information specific to the F-Class sales charge option of this fund. Funds in the F-Class sales charge option are available for investors who have feebased or wrap accounts with their dealer.

What you pay

- Sales charges are generally negotiated between you and your dealer
- Collection of these fees will occur within the dealer account and not from the contract
- These are separate fees in addition to the MER

Guarantee option	Minimum investment (\$)	MER (%)	Management fee (%)	Net asset value per unit (\$)	Units outstanding
InvestmentPlus	2,500	1.70	1.39	18.0550	10
IncomePlus	25,000	1.70	1.39	17.0485	10
EstatePlus	10,000	1.70	1.39	18.0550	_

For more information

This summary may not contain all the information you need. Please read the Information Folder and Contract or you may contact us at:

Manulife

500 King Street North, Waterloo ON N2J4C6 www.manulifeim.ca Canada, Outside of Quebec 1-888-790-4387 Quebec & French Business 1-800-355-6776

Manulife Monthly High Income GIF Select

Effective June 1, 2023 or thereabout, the deferred and low load sales charge options, where offered, will no longer be available for purchase and subsequent deposit.

Ouick Facts

Date Fund Available: October 2009Underlying Fund Manager: Manulife Investment Management LimitedTotal Fund Value: \$3,678,494,880Date Fund Created: December 2000Total Units Outstanding: 169,166,414Portfolio Turnover Rate: 3.93%

Guarantee option	Minimum investment (\$)	MER (%)	Management fee (%)	Net asset value per unit (\$)	Units outstanding
InvestmentPlus	2,500	2.61	2.05	20.9486	49,279,950
IncomePlus	25,000	2.59	2.05	17.1790	2,545,107
EstatePlus	10,000	2.61	2.05	20.9486	3,953,992

Contracts opened on or after October 28, 2013 will not have access to funds in the IncomePlus Series unless it is a sale resulting from a transfer from an existing contract that holds the IncomePlus Series. EstatePlus Series is only available to clients with GIF Select contracts opened on or before May 13, 2016. For information on Elite and F-Class sales charge options, refer to page 3.

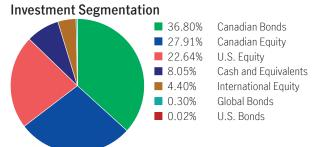
What does the fund invest in?

This segregated fund has a "fund-of-fund" structure and invests into the Manulife Monthly High Income Fund. The underlying mutual fund trust holds primarily Canadian equities and Canadian fixed income investments.

Top 10 investments (of the underlying fund)

Gov. of Canada, 4/13/2023	2.81%
Constellation Software Inc.	2.43%
Metro Inc.	1.78%
Canadian National Railwaypany	1.58%
BCE Inc. Com New	1.58%
Canadian Pacific Railway Ltd.	1.57%
Alimentation Couche-Tard Inc.	1.51%
Microsoft Corp.	1.46%
Costco Wholesale Corp.	1.45%
McKesson Corp.	1.45%
Total	17.61%

Total investments: 345



Are there any guarantees?

This fund is being offered under an insurance contract. It comes with guarantees that may protect your investment if the markets go down. The MER includes a separate insurance fee that is charged for the guarantees. For details, please refer to the Information Folder and Contract.

How has the fund performed?

This section tells you how the fund has performed over the past 10 years for a contractholder who has chosen InvestmentPlus Series. Returns are after the MER has been deducted.

It's important to note that this doesn't tell you how the fund will perform in the future. Also, your actual return will depend on the guarantee option and sales charge option you choose and on your personal tax situation.

Average return

A person who invested \$1,000 in the fund and chose the InvestmentPlus Series 10 years ago has \$1,726.10 on December 31, 2022. This works out to an average of 5.61% per year.

Year-by-year returns Any values close to zero may not be visible.

This chart shows how the fund has performed in each of the past 10 years for a contractholder who chose the InvestmentPlus Series. In the last 10 years the fund was up in value 7 years and down in value 3 years.



For illustration purposes only. Actual segregated fund performance could be expected to vary and will depend on the guarantee option you choose.

How risky is it?

The value of your investments can go down. Please see the Information Folder for further details.



Who is this fund for?

The following tables show the fees and expenses you could pay to invest in or sell units of the fund, and will depend on the guarantee option and sales charge option you choose. The ongoing fees and expenses are different for each guarantee option.

1. Sales Charges

Sales charge option	What you pay		How it works
Front End Sales Charge	Up to 5.0% of the amount you invest		You and your advisor decide on the rate The initial sales charge is deducted from the amount you invest. It is paid as a commission
Deferred Sales Charge (DSC) *	If you sell within: 1 year of buying 2 years of buying 3 years of buying 4 years of buying 5 years of buying 6 years of buying 7 years of buying After 7 years	% 5.50 5.00 5.00 4.00 4.00 3.00 2.00 0.00	The sales charge is deducted from the amount you sell You can sell up to 10% (20% for RRIF tax types) of your units each year without paying a sales charge You can switch to units of other funds within the same guarantee option and sales charge option without paying any sales charge. The sales charge schedule will be based on the date you invest in your first fund Any sales charge you pay goes to Manulife
Low Load Sales Charge *	If you sell within: 1 year of buying 2 years of buying 3 years of buying After 3 years	% 2.50 2.00 1.50 0.00	
No Load Sales Charge	There are no charges to you.		When you invest, Manulife pays a commission of up to 3.0%. Your servicing advisor may have to return a portion of the commission to Manulife if you sell units within the first 2 or 4 years from deposit, depending on the applicable chargeback schedule.

^{*} Back-end and low-load sales charge options no longer allow new deposits, subsequent deposits, new or existing PACs or switches in from other sales charge options. Switches within the same sales charge option are permitted. Existing investments in these sales charge options will remain invested and the existing sales charge schedule will apply to any withdrawals.

2. Ongoing Fund Expenses

The management expense ratio (MER) includes the management fee and operating expenses of the fund and, if applicable, any underlying fund(s). The MER includes the insurance cost for the guarantee. You don't pay these expenses directly. Additional fees will apply to the IncomePlus and EstatePlus guarantee options and are paid out of the contract each year. The fund fee rate for this fund is a Level 4. MERs and guarantee fees affect you because they reduce the return you get on your investment. For details about how the guarantees work, see your Information Folder and Contract.

Guarantee option	MER (Annual rate as a % of the fund value)	Management fee (%)	Fund fee rate (%)
InvestmentPlus	2.61	2.05	_
IncomePlus	2.59	2.05	1.15
EstatePlus	2.61	2.05	0.55
	2.01	2.00	0.00

Trailing commission

Manulife pays a trailing commission of up to 1.00% of the value of your investments each year for as long as you own the fund. It is for the services and advice your advisor provides to you. The trailing commission is paid out of the management fee. You don't pay these expenses directly. The rate depends on the sales charge option you choose.

3. Other Fees

Trading Fees apply to all guarantee options and sales charge options and are paid to Manulife.

Fee	What you pay		
Frequent Trading Fee 2% of the value of units you trade for switches exceeding 5 per year.			
Early Withdrawal Fee 2% of the value of units you sell or transfer within 90 days of buying them.			
Small Policy Fee	\$100 annual fee is applied to IncomePlus with a GWB Benefit Base that is below the initial deposit minimum. It is also applied to EstatePlus with a Death Benefit Guarantee that is below the initial deposit minimum.		

What if I change my mind?

You can change your mind about your investment in a fund within two business days of the earlier of the date you received confirmation or five business days after it is mailed. You can also change your mind about subsequent transactions you make under the contract within two business days of the earlier of the date you received confirmation or five business days after it is mailed. In this case, the right to cancel only applies to the new transaction.

Unless otherwise noted, the investment objective of the underlying fund is the same or substantially similar as the segregated fund objective. Refer to the underlying fund Prospectus and/or the Investment Policy Statement (IPS) for the complete objective and strategy of the underlying fund.

Objective: This Balanced Fund aims to provide steady flow of monthly income and capital growth. The Fund invests primarily in Canadian fixed income and large-cap Canadian equity securities. The Fund may also invest in securities of royalty trusts and real estate investment trusts ("REITs").

Strategy: This Fund will invest in units of the underlying mutual fund or a substantially similar fund.

Information specific to Elite and F-Class sales charge options

Elite (available only to GIF Select InvestmentPlus contracts opened on or before October 3, 2014)

This section shows the information specific to the Elite sales charge option of this fund. When investing a minimum of \$1 million dollars you may qualify for Elite pricing which offers a lower management expense ratio than other sales charge options in the same product.

What you pay

- For the Elite front-end sales charge option, you pay up to 3.0% of the amount you invest.
- For the Elite back-end and Elite low-load sales charge options, refer to the sales charge table on page 2 for details.
- These are separate fees in addition to the MER.

Guarantee option	Minimum investment (\$)	MER (%)	Management fee (%)	Net asset value per unit (\$)	Units outstanding
InvestmentPlus	1,000,000	1.82	1.47	23.2329	992,895
IncomePlus	1,000,000	1.78	1.47	18.5979	122,311
EstatePlus	1,000,000	1.82	1.47	23.2329	374,470

F-Class

This section shows the information specific to the F-Class sales charge option of this fund. Funds in the F-Class sales charge option are available for investors who have feebased or wrap accounts with their dealer.

What you pay

- Sales charges are generally negotiated between you and your dealer
- Collection of these fees will occur within the dealer account and not from the contract
- These are separate fees in addition to the MER

Guarantee option	Minimum investment (\$)	MER (%)	Management fee (%)	Net asset value per unit (\$)	Units outstanding
InvestmentPlus	2,500	1.53	1.25	21.4948	29,302
IncomePlus	25,000	1.55	1.25	19.1006	10
EstatePlus	10,000	1.53	1.25	21.4948	12,768

For more information

This summary may not contain all the information you need. Please read the Information Folder and Contract or you may contact us at:

Manulife

500 King Street North, Waterloo ON N2J4C6 www.manulifeim.ca Canada, Outside of Quebec 1-888-790-4387 Quebec & French Business 1-800-355-6776

Manulife TD Diversified Monthly Income GIF Select

Effective June 1, 2023 or thereabout, the deferred and low load sales charge options, where offered, will no longer be available for purchase and subsequent deposit.

Ouick Facts

Date Fund Available: October 2012 **Underlying Fund Manager:** TD Asset Management Inc. Total Fund Value: \$21.694.490 Date Fund Created: October 2012 Total Units Outstanding: 1,565,611 Portfolio Turnover Rate: 8.71%

Guarantee option	Minimum investment (\$)	MER (%)	Management fee (%)	Net asset value per unit (\$)	Units outstanding
InvestmentPlus	2,500	2.79	1.89	13.8583	413,747
IncomePlus	25,000	2.80	1.89	13.7709	114,503
EstatePlus	10,000	2.79	1.89	13.8583	138,067

Contracts opened on or after October 28, 2013 will not have access to funds in the IncomePlus Series unless it is a sale resulting from a transfer from an existing contract that holds the IncomePlus Series. EstatePlus Series is only available to clients with GIF Select contracts opened on or before May 13, 2016. For information on Elite and F-Class sales charge options, refer to page 3.

What does the fund invest in?

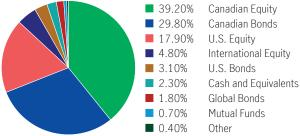
This segregated fund has a "fund-of-fund" structure and invests into the TD Diversified Monthly Income Fund. The underlying mutual fund trust holds primarily Canadian equities and Canadian fixed income investments.

Top 10 investments (of the underlying fund)

Royal Bank of Canada	5.41%
Toronto-Dominion Bank	4.71%
Canadian Pacific Railway Limited	4.31%
Canadian Natural Resources Limited	3.81%
Suncor Energy Inc.	3.21%
Waste Connections Inc.	2.81%
Imperial Oil Limited	2.41%
Cash (Bank Overdraft)	2.31%
Nutrien Limited	2.00%
Loblaw Companies Limited	2.00%
Total	32.98%

Total investments: 493





Are there any guarantees?

This fund is being offered under an insurance contract. It comes with guarantees that may protect your investment if the markets go down. The MER includes a separate insurance fee that is charged for the guarantees. For details, please refer to the Information Folder and Contract.

How has the fund performed?

This section tells you how the fund has performed over the past 10 years for a contractholder who has chosen InvestmentPlus Series. Returns are after the MER has been deducted.

It's important to note that this doesn't tell you how the fund will perform in the future. Also, your actual return will depend on the guarantee option and sales charge option you choose and on your personal tax situation.

Average return

A person who invested \$1,000 in the fund and chose the InvestmentPlus Series 10 years ago has \$1,381.57 on December 31, 2022. This works out to an average of

Year-by-year returns Any values close to zero may not be visible.

This chart shows how the fund has performed in each of the past 10 years for a contractholder who chose the InvestmentPlus Series. In the last 10 years the fund was up in value 7 years and down in value 3 years.



For illustration purposes only. Actual segregated fund performance could be expected to vary and will depend on the guarantee option you choose.

How risky is it?

The value of your investments can go down. Please see the Information Folder for further details.



Who is this fund for?

The following tables show the fees and expenses you could pay to invest in or sell units of the fund, and will depend on the guarantee option and sales charge option you choose. The ongoing fees and expenses are different for each guarantee option.

1. Sales Charges

Sales charge option	What you pay		How it works
Front End Sales Charge	Up to 5.0% of the amount you invest		You and your advisor decide on the rate The initial sales charge is deducted from the amount you invest. It is paid as a commission
Deferred Sales Charge (DSC) *	If you sell within: 1 year of buying 2 years of buying 3 years of buying 4 years of buying 5 years of buying 6 years of buying 7 years of buying After 7 years	% 5.50 5.00 5.00 4.00 4.00 3.00 2.00 0.00	The sales charge is deducted from the amount you sell You can sell up to 10% (20% for RRIF tax types) of your units each year without paying a sales charge You can switch to units of other funds within the same guarantee option and sales charge option without paying any sales charge. The sales charge schedule will be based on the date you invest in your first fund Any sales charge you pay goes to Manulife
Low Load Sales Charge *	If you sell within: 1 year of buying 2 years of buying 3 years of buying After 3 years	% 2.50 2.00 1.50 0.00	
No Load Sales Charge	There are no charges to you.		When you invest, Manulife pays a commission of up to 3.0%. Your servicing advisor may have to return a portion of the commission to Manulife if you sell units within the first 2 or 4 years from deposit, depending on the applicable chargeback schedule.

^{*} Back-end and low-load sales charge options no longer allow new deposits, subsequent deposits, new or existing PACs or switches in from other sales charge options. Switches within the same sales charge option are permitted. Existing investments in these sales charge options will remain invested and the existing sales charge schedule will apply to any withdrawals.

2. Ongoing Fund Expenses

The management expense ratio (MER) includes the management fee and operating expenses of the fund and, if applicable, any underlying fund(s). The MER includes the insurance cost for the guarantee. You don't pay these expenses directly. Additional fees will apply to the IncomePlus and EstatePlus guarantee options and are paid out of the contract each year. The fund fee rate for this fund is a Level 4. MERs and guarantee fees affect you because they reduce the return you get on your investment. For details about how the guarantees work, see your Information Folder and Contract.

Guarantee option	uarantee option MER (Annual rate as a % of the fund value)		Fund fee rate (%)
InvestmentPlus	2.79	1.89	_
IncomePlus	2.80	1.89	1.15
EstatePlus	2.79	1.89	0.55

Trailing commission

Manulife pays a trailing commission of up to 1.00% of the value of your investments each year for as long as you own the fund. It is for the services and advice your advisor provides to you. The trailing commission is paid out of the management fee. You don't pay these expenses directly. The rate depends on the sales charge option you choose.

3. Other Fees

Trading Fees apply to all guarantee options and sales charge options and are paid to Manulife.

Fee	What you pay		
Frequent Trading Fee 2% of the value of units you trade for switches exceeding 5 per year.			
Early Withdrawal Fee 2% of the value of units you sell or transfer within 90 days of buying them.			
Small Policy Fee	\$100 annual fee is applied to IncomePlus with a GWB Benefit Base that is below the initial deposit minimum. It is also applied to EstatePlus with a Death Benefit Guarantee that is below the initial deposit minimum.		

What if I change my mind?

You can change your mind about your investment in a fund within two business days of the earlier of the date you received confirmation or five business days after it is mailed. You can also change your mind about subsequent transactions you make under the contract within two business days of the earlier of the date you received confirmation or five business days after it is mailed. In this case, the right to cancel only applies to the new transaction.

Unless otherwise noted, the investment objective of the underlying fund is the same or substantially similar as the segregated fund objective. Refer to the underlying fund Prospectus and/or the Investment Policy Statement (IPS) for the complete objective and strategy of the underlying fund.

Objective: The fundamental investment objective is to seek to provide monthly income with capital appreciation as a secondary objective, by investing primarily in income-producing securities

Strategy: This Fund will invest in units of the underlying mutual fund or a substantially similar fund.

Information specific to Elite and F-Class sales charge options

Elite (available only to GIF Select InvestmentPlus contracts opened on or before October 3, 2014)

This section shows the information specific to the Elite sales charge option of this fund. When investing a minimum of \$1 million dollars you may qualify for Elite pricing which offers a lower management expense ratio than other sales charge options in the same product.

What you pay

- For the Elite front-end sales charge option, you pay up to 3.0% of the amount you invest.
- For the Elite back-end and Elite low-load sales charge options, refer to the sales charge table on page 2 for details.
- These are separate fees in addition to the MER.

Guarantee option	Minimum investment (\$)	MER (%)	Management fee (%)	Net asset value per unit (\$)	Units outstanding
InvestmentPlus	1,000,000	2.20	1.27	15.0160	10
IncomePlus	1,000,000	2.05	1.27	14.8861	2,544
EstatePlus	1,000,000	2.20	1.27	15.0160	_

F-Class

This section shows the information specific to the F-Class sales charge option of this fund. Funds in the F-Class sales charge option are available for investors who have feebased or wrap accounts with their dealer.

What you pay

- Sales charges are generally negotiated between you and your dealer
- Collection of these fees will occur within the dealer account and not from the contract
- These are separate fees in addition to the MER

Guarantee option	Minimum investment (\$)	MER (%)	Management fee (%)	Net asset value per unit (\$)	Units outstanding
InvestmentPlus	2,500	1.85	1.12	16.0140	10
IncomePlus	25,000	1.85	1.12	15.8019	10
EstatePlus	10,000	1.85	1.12	16.0140	_

For more information

This summary may not contain all the information you need. Please read the Information Folder and Contract or you may contact us at:

Manulife

500 King Street North, Waterloo ON N2J4C6 www.manulifeim.ca Canada, Outside of Quebec 1-888-790-4387 Quebec & French Business 1-800-355-6776

Manulife CI Canadian Asset Allocation GIF Select

Effective June 1, 2023 or thereabout, the deferred and low load sales charge options, where offered, will no longer be available for purchase and subsequent deposit.

Ouick Facts

Date Fund Available: October 2012Underlying Fund Manager: Cl Investments Inc.Total Fund Value: \$20,768,035Date Fund Created: October 2012Total Units Outstanding: 1,506,482Portfolio Turnover Rate: 14.06%

Guarantee option	Minimum investment (\$)	MER (%)	Management fee (%)	Net asset value per unit (\$)	Units outstanding
InvestmentPlus	2,500	2.84	1.89	14.4320	961,825

Contracts opened on or after October 28, 2013 will not have access to funds in the IncomePlus Series unless it is a sale resulting from a transfer from an existing contract that holds the IncomePlus Series. EstatePlus Series is only available to clients with GIF Select contracts opened on or before May 13, 2016. For information on Elite and F-Class sales charge options, refer to page 3.

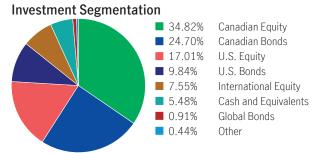
What does the fund invest in?

This segregated fund has a "fund-of-fund" structure and invests into the CI Canadian Asset Allocation Corporate Class Fund. The underlying corporate class mutual fund holds primarily Canadian equities and Canadian fixed income investments.

Top 10 investments (of the underlying fund)

p =	
United States Treasury Note, 1.88%, 2/15/2041	2.68%
United States Treasury Note, 2.88%, 5/15/2052	1.76%
United States Treasury Note, 3.88%, 9/30/2029	1.53%
United States Treasury Note, 1.63%, 11/15/2050	1.49%
Constellation Software Inc. (FRN), 13.3%, 3/31/2040	1.30%
Bank of Montreal, 3.19%, 3/1/2028	1.30%
Gov. of Canada, 2.00%, 9/1/2023	1.23%
Microsoft Corp.	1.20%
Royal Bank of Canada	1.19%
Bank of Nova Scotia (The) (FRN), 0.03%, 2/2/2028	1.18%
Total	14.86%

Total investments: 197



Are there any guarantees?

This fund is being offered under an insurance contract. It comes with guarantees that may protect your investment if the markets go down. The MER includes a separate insurance fee that is charged for the guarantees. For details, please refer to the Information Folder and Contract.

How has the fund performed?

This section tells you how the fund has performed over the past 10 years for a contractholder who has chosen InvestmentPlus Series. Returns are after the MER has been deducted.

It's important to note that this doesn't tell you how the fund will perform in the future.

Also, your actual return will depend on the guarantee option and sales charge option you choose and on your personal tax situation.

Average return

A person who invested \$1,000 in the fund and chose the InvestmentPlus Series 10 years ago has \$1,440.07 on December 31, 2022. This works out to an average of 3.71% per year.

Year-by-year returns Any values close to zero may not be visible.

This chart shows how the fund has performed in each of the past 10 years for a contractholder who chose the InvestmentPlus Series. In the last 10 years the fund was up in value 8 years and down in value 2 years.



For illustration purposes only. Actual segregated fund performance could be expected to vary and will depend on the guarantee option you choose.

How risky is it?

The value of your investments can go down. Please see the Information Folder for further details.



Who is this fund for?

The following tables show the fees and expenses you could pay to invest in or sell units of the fund, and will depend on the guarantee option and sales charge option you choose. The ongoing fees and expenses are different for each guarantee option.

1. Sales Charges

Sales charge option	What you pay		How it works
Front End Sales Charge	Up to 5.0% of the amount you invest		You and your advisor decide on the rate The initial sales charge is deducted from the amount you invest. It is paid as a commission
Deferred Sales Charge (DSC) *	If you sell within: 1 year of buying 2 years of buying 3 years of buying 4 years of buying 5 years of buying 6 years of buying 7 years of buying After 7 years	% 5.50 5.00 5.00 4.00 4.00 3.00 2.00 0.00	The sales charge is deducted from the amount you sell You can sell up to 10% (20% for RRIF tax types) of your units each year without paying a sales charge You can switch to units of other funds within the same guarantee option and sales charge option without paying any sales charge. The sales charge schedule will be based on the date you invest in your first fund Any sales charge you pay goes to Manulife
Low Load Sales Charge *	If you sell within: 1 year of buying 2 years of buying 3 years of buying After 3 years	% 2.50 2.00 1.50 0.00	
No Load Sales Charge	There are no charges to you.		When you invest, Manulife pays a commission of up to 3.0%. Your servicing advisor may have to return a portion of the commission to Manulife if you sell units within the first 2 or 4 years from deposit, depending on the applicable chargeback schedule.

^{*} Back-end and low-load sales charge options no longer allow new deposits, subsequent deposits, new or existing PACs or switches in from other sales charge options. Switches within the same sales charge option are permitted. Existing investments in these sales charge options will remain invested and the existing sales charge schedule will apply to any withdrawals.

2. Ongoing Fund Expenses

The management expense ratio (MER) includes the management fee and operating expenses of the fund and, if applicable, any underlying fund(s). The MER includes the insurance cost for the guarantee. You don't pay these expenses directly. MERs and guarantee fees affect you because they reduce the return you get on your investment. For details about how the guarantees work, see your Information Folder and Contract.

Guarantee option	MER (Annual rate as a % of	Management fee	Fund fee
	the fund value)	(%)	rate (%)
InvestmentPlus	2.84	1.89	_

Trailing commission

Manulife pays a trailing commission of up to 1.00% of the value of your investments each year for as long as you own the fund. It is for the services and advice your advisor provides to you. The trailing commission is paid out of the management fee. You don't pay these expenses directly. The rate depends on the sales charge option you choose.

3. Other Fees

Trading Fees apply to all guarantee options and sales charge options and are paid to Manulife.

Fee	What you pay			
Frequent Trading Fee 2% of the value of units you trade for switches exceeding 5 per year.				
Early Withdrawal Fee 2% of the value of units you sell or transfer within 90 days of buying them.				

What if I change my mind?

You can change your mind about your investment in a fund within two business days of the earlier of the date you received confirmation or five business days after it is mailed. You can also change your mind about subsequent transactions you make under the contract within two business days of the earlier of the date you received confirmation or five business days after it is mailed. In this case, the right to cancel only applies to the new transaction.

Unless otherwise noted, the investment objective of the underlying fund is the same or substantially similar as the segregated fund objective. Refer to the underlying fund Prospectus and/or the Investment Policy Statement (IPS) for the complete objective and strategy of the underlying fund.

Objective: This fund's objective is to achieve a superior total investment return by investing, directly or indirectly, in a combination of primarily Canadian equity and fixed income securities. Indirect investments may include convertible securities, derivatives, equity-related securities and securities of other mutual funds.

Strategy: This Fund will invest in units of the underlying mutual fund or a substantially similar fund.

Information specific to Elite and F-Class sales charge options

Elite (available only to GIF Select InvestmentPlus contracts opened on or before October 3, 2014)

This section shows the information specific to the Elite sales charge option of this fund. When investing a minimum of \$1 million dollars you may qualify for Elite pricing which offers a lower management expense ratio than other sales charge options in the same product.

What you pay

- For the Elite front-end sales charge option, you pay up to 3.0% of the amount you invest.
- For the Elite back-end and Elite low-load sales charge options, refer to the sales charge table on page 2 for details.
- These are separate fees in addition to the MER.

Guarantee option	Minimum investment (\$)	MER (%)	Management fee (%)	Net asset value per unit (\$)	Units outstanding
InvestmentPlus	1,000,000	2.07	1.27	15.4540	15,681

F-Class

This section shows the information specific to the F-Class sales charge option of this fund. Funds in the F-Class sales charge option are available for investors who have feebased or wrap accounts with their dealer.

What you pay

- Sales charges are generally negotiated between you and your dealer
- Collection of these fees will occur within the dealer account and not from the contract
- These are separate fees in addition to the MER

Guarantee option	Minimum investment (\$)	MER (%)	Management fee (%)	Net asset value per unit (\$)	Units outstanding
InvestmentPlus	2,500	1.85	1.12	16.1345	3,732

For more information

This summary may not contain all the information you need. Please read the Information Folder and Contract or you may contact us at:

Manulife

500 King Street North, Waterloo ON N2J4C6 www.manulifeim.ca Canada, Outside of Quebec 1-888-790-4387

Quebec & French Business 1-800-355-6776

Manulife Climate Action Balanced GIF Select

Effective June 1, 2023 or thereabout, the deferred and low load sales charge options, where offered, will no longer be available for purchase and subsequent deposit.

Quick Facts

Date Fund Available: September 2022 Underlying Fund Manager: Manulife Investment Management Limited Total Fund Value: \$739,166

Date Fund Created: September 2022 Total Units Outstanding: 97,259 Portfolio Turnover Rate: --

Guarantee option	Minimum investment (\$)	MER (%)	Management fee (%)	Net asset value per unit (\$)	Units outstanding
InvestmentPlus	2,500	2.65	2.38	7.5944	11,244

Contracts opened on or after October 28, 2013 will not have access to funds in the IncomePlus Series unless it is a sale resulting from a transfer from an existing contract that holds the IncomePlus Series. EstatePlus Series is only available to clients with GIF Select contracts opened on or before May 13, 2016. For information on Elite and F-Class sales charge options, refer to page 3.

What does the fund invest in?

This segregated fund has a "fund-of-fund" structure that invests into the Manulife Climate Action Balanced Fund. The underlying mutual fund trust holds primarily a diversified portfolio of global equity and fixed income securities of issuers that are making positive contributions to climate change.

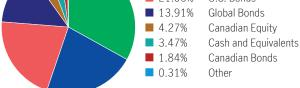
Top 10 investments (of the underlying fund)

Manulife Climate Action Fund 59.98%
Manulife Climate Action Bond Fund 39.95%

Total 99.93%

Total investments: 2

Investment Segmentation 33.15% U.S. Equity 22.23% International Equity 21.06% U.S. Bonds 13.01% Clobal Bonds



How has the fund performed?

This section tells you how the fund has performed over the past years. Returns are after the MER has been deducted.

It's important to note that this doesn't tell you how the fund will perform in the future. Also, your actual return will depend on the guarantee option and sales charge option you choose and on your personal tax situation.

Average return

The fund is not old enough to show performance history.

Year-by-year returns Any values close to zero may not be visible.

The fund is not old enough to show performance history.

Are there any guarantees?

This fund is being offered under an insurance contract. It comes with guarantees that may protect your investment if the markets go down. The MER includes a separate insurance fee that is charged for the guarantees. For details, please refer to the Information Folder and Contract.

How risky is it?

The value of your investments can go down. Please see the Information Folder for further details.



Who is this fund for?

This fund may be right for a person seeking the potential for growth and who is comfortable with the ups and downs of the global equity market.

The following tables show the fees and expenses you could pay to invest in or sell units of the fund, and will depend on the guarantee option and sales charge option you choose. The ongoing fees and expenses are different for each guarantee option.

1. Sales Charges

Sales charge option	What you pay		How it works
Front End Sales Charge	Up to 5.0% of the amount you invest		You and your advisor decide on the rate The initial sales charge is deducted from the amount you invest. It is paid as a commission
Deferred Sales Charge (DSC) *	If you sell within: 1 year of buying 2 years of buying 3 years of buying 4 years of buying 5 years of buying 6 years of buying 7 years of buying After 7 years	% 5.50 5.00 5.00 4.00 4.00 3.00 2.00 0.00	The sales charge is deducted from the amount you sell You can sell up to 10% (20% for RRIF tax types) of your units each year without paying a sales charge You can switch to units of other funds within the same guarantee option and sales charge option without paying any sales charge. The sales charge schedule will be based on the date you invest in your first fund Any sales charge you pay goes to Manulife
Low Load Sales Charge *	If you sell within: 1 year of buying 2 years of buying 3 years of buying After 3 years	% 2.50 2.00 1.50 0.00	
No Load Sales Charge	There are no charges to you.		When you invest, Manulife pays a commission of up to 3.0%. Your servicing advisor may have to return a portion of the commission to Manulife if you sell units within the first 2 or 4 years from deposit, depending on the applicable chargeback schedule.

^{*} Back-end and low-load sales charge options no longer allow new deposits, subsequent deposits, new or existing PACs or switches in from other sales charge options. Switches within the same sales charge option are permitted. Existing investments in these sales charge options will remain invested and the existing sales charge schedule will apply to any withdrawals.

2. Ongoing Fund Expenses

The management expense ratio (MER) includes the management fee and operating expenses of the fund and, if applicable, any underlying fund(s). The MER includes the insurance cost for the guarantee. You don't pay these expenses directly. MERs and guarantee fees affect you because they reduce the return you get on your investment. For details about how the guarantees work, see your Information Folder and Contract.

Guarantee option	MER (Annual rate as a % of	Management fee	Fund fee
	the fund value)	(%)	rate (%)
InvestmentPlus	2.65	2.38	_

Trailing commission

Manulife pays a trailing commission of up to 1.00% of the value of your investments each year for as long as you own the fund. It is for the services and advice your advisor provides to you. The trailing commission is paid out of the management fee. You don't pay these expenses directly. The rate depends on the sales charge option you choose.

3. Other Fees

Trading Fees apply to all guarantee options and sales charge options and are paid to Manulife.

Fee	What you pay
Frequent Trading Fee	2% of the value of units you trade for switches exceeding 5 per year.
Early Withdrawal Fee	2% of the value of units you sell or transfer within 90 days of buying them.

What if I change my mind?

You can change your mind about your investment in a fund within two business days of the earlier of the date you received confirmation or five business days after it is mailed. You can also change your mind about subsequent transactions you make under the contract within two business days of the earlier of the date you received confirmation or five business days after it is mailed. In this case, the right to cancel only applies to the new transaction.

Unless otherwise noted, the investment objective of the underlying fund is the same or substantially similar as the segregated fund objective. Refer to the underlying fund Prospectus and/or the Investment Policy Statement (IPS) for the complete objective and strategy of the underlying fund.

Objective: The Fund seeks to provide long-term capital growth and income by investing in a diversified portfolio of global equity and fixed income securities of issuers that are making positive contributions to climate change.

Strategy: This Fund will invest in units of the underlying mutual fund or a substantially similar fund.

Information specific to Elite and F-Class sales charge options

Elite (available only to GIF Select InvestmentPlus contracts opened on or before October 3, 2014)

This section shows the information specific to the Elite sales charge option of this fund. When investing a minimum of \$1 million dollars you may qualify for Elite pricing which offers a lower management expense ratio than other sales charge options in the same product.

What you pay

- For the Elite front-end sales charge option, you pay up to 3.0% of the amount you invest.
- For the Elite back-end and Elite low-load sales charge options, refer to the sales charge table on page 2 for details.
- These are separate fees in addition to the MER.

Guarantee option	Minimum investment (\$)	MER (%)	Management fee (%)	Net asset value per unit (\$)	Units outstanding
InvestmentPlus	1,000,000	1.88	1.68	7.6360	10

F-Class

This section shows the information specific to the F-Class sales charge option of this fund. Funds in the F-Class sales charge option are available for investors who have feebased or wrap accounts with their dealer.

What you pay

- Sales charges are generally negotiated between you and your dealer
- Collection of these fees will occur within the dealer account and not from the contract
- These are separate fees in addition to the MER

Guarantee option	Minimum investment (\$)	MER (%)	Management fee (%)	Net asset value per unit (\$)	Units outstanding
InvestmentPlus	2,500	1.55	1.38	7.6380	10

For more information

This summary may not contain all the information you need. Please read the Information Folder and Contract or you may contact us at:

Manulife

500 King Street North, Waterloo ON N2J4C6 www.manulifeim.ca Canada, Outside of Quebec 1-888-790-4387

Quebec & French Business 1-800-355-6776

Manulife Balanced Income Portfolio GIF Select

Effective June 1, 2023 or thereabout, the deferred and low load sales charge options, where offered, will no longer be available for purchase and subsequent deposit.

Quick Facts

Date Fund Available: October 2009Fund Manager: ManulifeTotal Fund Value: \$293,701,860Date Fund Created: January 2005Total Units Outstanding: 15,888,017Portfolio Turnover Rate: 11.19%

Guarantee option	Minimum investment (\$)	MER (%)	Management fee (%)	Net asset value per unit (\$)	Units outstanding
InvestmentPlus	2,500	2.42	1.87	18.2844	2,155,445
IncomePlus	25,000	2.45	1.87	15.0966	113,724
EstatePlus	10,000	2.42	1.87	18.2844	635,111

Contracts opened on or after October 28, 2013 will not have access to funds in the IncomePlus Series unless it is a sale resulting from a transfer from an existing contract that holds the IncomePlus Series. EstatePlus Series is only available to clients with GIF Select contracts opened on or before May 13, 2016. For information on Elite and F-Class sales charge options, refer to page 3.

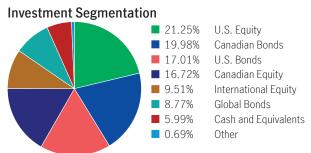
What does the fund invest in?

This segregated fund has a "fund-of-fund" structure that invests into a basket of funds which includes, but is not limited to, ETFs, mutual funds, pooled funds and unit trusts. The underlying funds hold primarily global equities and fixed income funds.

Top 10 investments

Vanguard International High Dividend Yield Fund	6.06%
Manulife Smart International Dividend ETF Unhedged Unit	3.63%
Enbridge Inc.	0.80%
Toronto-Dominion Bank Com New	0.75%
Thermo Fisher Scientific Inc.	0.74%
Cadence Design Systems Inc.	0.69%
United States Treasury Bill, 1/3/2023	0.69%
Danaher Corp.	0.69%
Canadian National Railwaypany	0.68%
Roper Technologies Inc.	0.68%
Total	15.42%

Total investments: 2299



Are there any guarantees?

This fund is being offered under an insurance contract. It comes with guarantees that may protect your investment if the markets go down. The MER includes a separate insurance fee that is charged for the guarantees. For details, please refer to the Information Folder and Contract.

How has the fund performed?

This section tells you how the fund has performed over the past 10 years for a contractholder who has chosen InvestmentPlus Series. Returns are after the MER has been deducted.

It's important to note that this doesn't tell you how the fund will perform in the future. Also, your actual return will depend on the guarantee option and sales charge option you choose and on your personal tax situation.

Average return

A person who invested \$1,000 in the fund and chose the InvestmentPlus Series 10 years ago has \$1,517.86 on December 31, 2022. This works out to an average of 4.26% per year.

Year-by-year returns Any values close to zero may not be visible.

This chart shows how the fund has performed in each of the past 10 years for a contractholder who chose the InvestmentPlus Series. In the last 10 years the fund was up in value 8 years and down in value 2 years.



For illustration purposes only. Actual segregated fund performance could be expected to vary and will depend on the guarantee option you choose.

How risky is it?

The value of your investments can go down. Please see the Information Folder for further details.



Who is this fund for?

The following tables show the fees and expenses you could pay to invest in or sell units of the fund, and will depend on the guarantee option and sales charge option you choose. The ongoing fees and expenses are different for each guarantee option.

1. Sales Charges

Sales charge option	What you pay		How it works
Front End Sales Charge	Up to 5.0% of the amount you invest		You and your advisor decide on the rate The initial sales charge is deducted from the amount you invest. It is paid as a commission
Deferred Sales Charge (DSC) *	If you sell within: 1 year of buying 2 years of buying 3 years of buying 4 years of buying 5 years of buying 6 years of buying 7 years of buying After 7 years	% 5.50 5.00 5.00 4.00 4.00 3.00 2.00 0.00	The sales charge is deducted from the amount you sell You can sell up to 10% (20% for RRIF tax types) of your units each year without paying a sales charge You can switch to units of other funds within the same guarantee option and sales charge option without paying any sales charge. The sales charge schedule will be based on the date you invest in your first fund Any sales charge you pay goes to Manulife
Low Load Sales Charge *	If you sell within: 1 year of buying 2 years of buying 3 years of buying After 3 years	% 2.50 2.00 1.50 0.00	
No Load Sales Charge	There are no charges to you.		When you invest, Manulife pays a commission of up to 3.0%. Your servicing advisor may have to return a portion of the commission to Manulife if you sell units within the first 2 or 4 years from deposit, depending on the applicable chargeback schedule.

^{*} Back-end and low-load sales charge options no longer allow new deposits, subsequent deposits, new or existing PACs or switches in from other sales charge options. Switches within the same sales charge option are permitted. Existing investments in these sales charge options will remain invested and the existing sales charge schedule will apply to any withdrawals.

2. Ongoing Fund Expenses

The management expense ratio (MER) includes the management fee and operating expenses of the fund and, if applicable, any underlying fund(s). The MER includes the insurance cost for the guarantee. You don't pay these expenses directly. Additional fees will apply to the IncomePlus and EstatePlus guarantee options and are paid out of the contract each year. The fund fee rate for this fund is a Level 3. MERs and guarantee fees affect you because they reduce the return you get on your investment. For details about how the guarantees work, see your Information Folder and Contract.

Guarantee option	MER (Annual rate as a % of the fund value)	Management fee (%)	Fund fee rate (%)
InvestmentPlus	2.42	1.87	_
IncomePlus	2.45	1.87	0.85
EstatePlus	2.42	1.87	0.45

Trailing commission

Manulife pays a trailing commission of up to 1.00% of the value of your investments each year for as long as you own the fund. It is for the services and advice your advisor provides to you. The trailing commission is paid out of the management fee. You don't pay these expenses directly. The rate depends on the sales charge option you choose.

3. Other Fees

Trading Fees apply to all guarantee options and sales charge options and are paid to Manulife.

Fee	What you pay
Frequent Trading Fee	2% of the value of units you trade for switches exceeding 5 per year.
Early Withdrawal Fee	2% of the value of units you sell or transfer within 90 days of buying them.
Small Policy Fee	\$100 annual fee is applied to IncomePlus with a GWB Benefit Base that is below the initial deposit minimum. It is also applied to EstatePlus with a Death Benefit Guarantee that is below the initial deposit minimum.

What if I change my mind?

You can change your mind about your investment in a fund within two business days of the earlier of the date you received confirmation or five business days after it is mailed. You can also change your mind about subsequent transactions you make under the contract within two business days of the earlier of the date you received confirmation or five business days after it is mailed. In this case, the right to cancel only applies to the new transaction.

Objective: The fund seeks to provide income generation and long-term growth consistent with preservation of capital. The Portfolio is a strategic asset allocation portfolio. It invests its assets in other mutual funds, focusing on fixed income and dividend paying Canadian equity funds.

Strategy: This fund will invest in units of multiple underlying funds. The strategy for this fund is available through the Investment Policy Statement (IPS).

Information specific to Elite and F-Class sales charge options

Elite (available only to GIF Select InvestmentPlus contracts opened on or before October 3, 2014)

This section shows the information specific to the Elite sales charge option of this fund. When investing a minimum of \$1 million dollars you may qualify for Elite pricing which offers a lower management expense ratio than other sales charge options in the same product.

What you pay

- For the Elite front-end sales charge option, you pay up to 3.0% of the amount you invest.
- For the Elite back-end and Elite low-load sales charge options, refer to the sales charge table on page 2 for details.
- These are separate fees in addition to the MER.

Guarantee option	Minimum investment (\$)	MER (%)	Management fee (%)	Net asset value per unit (\$)	Units outstanding
InvestmentPlus	1,000,000	1.75	1.42	19.9298	80,207
IncomePlus	1,000,000	1.81	1.42	16.0743	10
EstatePlus	1,000,000	1.75	1.42	19.9298	27,262

F-Class

This section shows the information specific to the F-Class sales charge option of this fund. Funds in the F-Class sales charge option are available for investors who have feebased or wrap accounts with their dealer.

What you pay

- Sales charges are generally negotiated between you and your dealer
- Collection of these fees will occur within the dealer account and not from the contract
- These are separate fees in addition to the MER

Guarantee option	Minimum investment (\$)	MER (%)	Management fee (%)	Net asset value per unit (\$)	Units outstanding
InvestmentPlus	2,500	1.28	1.10	18.5957	1,119
IncomePlus	25,000	1.37	1.10	16.6178	10
EstatePlus	10,000	1.28	1.10	18.5957	2,809

For more information

This summary may not contain all the information you need. Please read the Information Folder and Contract or you may contact us at:

Manulife

500 King Street North, Waterloo ON N2J4C6 www.manulifeim.ca

Canada, Outside of Quebec 1-888-790-4387 Quebec & French Business 1-800-355-6776

Manulife CI Canadian Income & Growth GIF Select

Effective June 1, 2023 or thereabout, the deferred and low load sales charge options, where offered, will no longer be available for purchase and subsequent deposit.

Ouick Facts

Date Fund Available: October 2009Underlying Fund Manager: Cl Investments Inc.Total Fund Value: \$389,979,846Date Fund Created: October 2006Total Units Outstanding: 20,289,432Portfolio Turnover Rate: 8.40%

Guarantee option	Minimum investment (\$)	MER (%)	Management fee (%)	Net asset value per unit (\$)	Units outstanding
InvestmentPlus	2,500	2.82	2.25	19.5121	2,511,938
EstatePlus	10,000	2.82	2.25	19.5121	319,674

Contracts opened on or after October 28, 2013 will not have access to funds in the IncomePlus Series unless it is a sale resulting from a transfer from an existing contract that holds the IncomePlus Series. EstatePlus Series is only available to clients with GIF Select contracts opened on or before May 13, 2016. For information on Elite and F-Class sales charge options, refer to page 3.

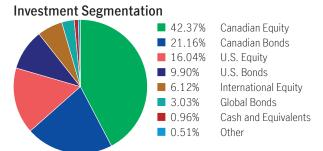
What does the fund invest in?

This segregated fund has a "fund-of-fund" structure and invests into the CI Canadian Income & Growth Fund. The underlying mutual fund trust holds primarily Canadian equities and Canadian fixed income investments.

Top 10 investments (of the underlying fund)

Manulife Financial Corporation	3.23%
CI GLOBAL FINANCIAL SECTOR ETF	2.72%
Fairfax Financial Holdings Ltd. Sub Vtg	2.20%
Canadian Natural Resources Ltd.	2.14%
Cenovus Energy Inc.	1.88%
Enbridge Inc.	1.83%
Bank of Nova Scotia (The)	1.75%
Bank of Montreal	1.74%
Teck Resources Ltd. CI B Sub Vtg	1.72%
Suncor Energy Inc.	1.57%
Total	20.81%

Total investments: 704



Are there any guarantees?

This fund is being offered under an insurance contract. It comes with guarantees that may protect your investment if the markets go down. The MER includes a separate insurance fee that is charged for the guarantees. For details, please refer to the Information Folder and Contract.

How has the fund performed?

This section tells you how the fund has performed over the past 10 years for a contractholder who has chosen InvestmentPlus Series. Returns are after the MER has been deducted.

It's important to note that this doesn't tell you how the fund will perform in the future. Also, your actual return will depend on the guarantee option and sales charge option you choose and on your personal tax situation.

Average return

A person who invested \$1,000 in the fund and chose the InvestmentPlus Series 10 years ago has \$1,605.80 on December 31, 2022. This works out to an average of 4.85% per year.

Year-by-year returns Any values close to zero may not be visible.

This chart shows how the fund has performed in each of the past 10 years for a contractholder who chose the InvestmentPlus Series. In the last 10 years the fund was up in value 7 years and down in value 3 years.



For illustration purposes only. Actual segregated fund performance could be expected to vary and will depend on the guarantee option you choose.

How risky is it?

The value of your investments can go down. Please see the Information Folder for further details.



Who is this fund for?

The following tables show the fees and expenses you could pay to invest in or sell units of the fund, and will depend on the guarantee option and sales charge option you choose. The ongoing fees and expenses are different for each guarantee option.

1. Sales Charges

Sales charge option	What you pay		How it works
Front End Sales Charge	Up to 5.0% of the amount you invest		You and your advisor decide on the rate The initial sales charge is deducted from the amount you invest. It is paid as a commission
Deferred Sales Charge (DSC) *	If you sell within: 1 year of buying 2 years of buying 3 years of buying 4 years of buying 5 years of buying 6 years of buying 7 years of buying After 7 years	% 5.50 5.00 5.00 4.00 4.00 3.00 2.00 0.00	The sales charge is deducted from the amount you sell You can sell up to 10% (20% for RRIF tax types) of your units each year without paying a sales charge You can switch to units of other funds within the same guarantee option and sales charge option without paying any sales charge. The sales charge schedule will be based on the date you invest in your first fund Any sales charge you pay goes to Manulife
Low Load Sales Charge *	If you sell within: 1 year of buying 2 years of buying 3 years of buying After 3 years	% 2.50 2.00 1.50 0.00	
No Load Sales Charge	There are no charges to you.		When you invest, Manulife pays a commission of up to 3.0%. Your servicing advisor may have to return a portion of the commission to Manulife if you sell units within the first 2 or 4 years from deposit, depending on the applicable chargeback schedule.

^{*} Back-end and low-load sales charge options no longer allow new deposits, subsequent deposits, new or existing PACs or switches in from other sales charge options. Switches within the same sales charge option are permitted. Existing investments in these sales charge options will remain invested and the existing sales charge schedule will apply to any withdrawals.

2. Ongoing Fund Expenses

The management expense ratio (MER) includes the management fee and operating expenses of the fund and, if applicable, any underlying fund(s). The MER includes the insurance cost for the guarantee. You don't pay these expenses directly. MERs and guarantee fees affect you because they reduce the return you get on your investment. For details about how the guarantees work, see your Information Folder and Contract.

Guarantee option	MER (Annual rate as a % of the fund value)	Management fee (%)	Fund fee rate (%)
InvestmentPlus	2.82	2.25	_
EstatePlus	2.82	2.25	0.65

Trailing commission

Manulife pays a trailing commission of up to 1.00% of the value of your investments each year for as long as you own the fund. It is for the services and advice your advisor provides to you. The trailing commission is paid out of the management fee. You don't pay these expenses directly. The rate depends on the sales charge option you choose.

3. Other Fees

Trading Fees apply to all guarantee options and sales charge options and are paid to Manulife.

Fee	What you pay
Frequent Trading Fee	2% of the value of units you trade for switches exceeding 5 per year.
Early Withdrawal Fee	2% of the value of units you sell or transfer within 90 days of buying them.
Small Policy Fee	\$100 annual fee is applied to EstatePlus with a Death Benefit Guarantee that is below the initial deposit minimum.

What if I change my mind?

You can change your mind about your investment in a fund within two business days of the earlier of the date you received confirmation or five business days after it is mailed. You can also change your mind about subsequent transactions you make under the contract within two business days of the earlier of the date you received confirmation or five business days after it is mailed. In this case, the right to cancel only applies to the new transaction.

Unless otherwise noted, the investment objective of the underlying fund is the same or substantially similar as the segregated fund objective. Refer to the underlying fund Prospectus and/or the Investment Policy Statement (IPS) for the complete objective and strategy of the underlying fund.

Objective: The fund seeks to provide a steady flow of current income while preserving capital by investing in a diversified portfolio of securities composed mainly of equity, equity-related and fixed income securities of Canadian issuers. The fund may also invest in foreign securities.

Strategy: This Fund will invest in units of the underlying mutual fund or a substantially similar fund.

Information specific to Elite and F-Class sales charge options

Elite (available only to GIF Select InvestmentPlus contracts opened on or before October 3, 2014)

This section shows the information specific to the Elite sales charge option of this fund. When investing a minimum of \$1 million dollars you may qualify for Elite pricing which offers a lower management expense ratio than other sales charge options in the same product.

What you pay

- For the Elite front-end sales charge option, you pay up to 3.0% of the amount you invest.
- For the Elite back-end and Elite low-load sales charge options, refer to the sales charge table on page 2 for details.
- These are separate fees in addition to the MER.

Guarantee option	Minimum investment (\$)	MER (%)	Management fee (%)	Net asset value per unit (\$)	Units outstanding
InvestmentPlus	1,000,000	2.11	1.74	21.4175	54,222
EstatePlus	1,000,000	2.11	1.74	21.4175	8,233

F-Class

This section shows the information specific to the F-Class sales charge option of this fund. Funds in the F-Class sales charge option are available for investors who have feebased or wrap accounts with their dealer.

What you pay

- Sales charges are generally negotiated between you and your dealer
- Collection of these fees will occur within the dealer account and not from the contract
- These are separate fees in addition to the MER

Guarantee option	Minimum investment (\$)	MER (%)	Management fee (%)	Net asset value per unit (\$)	Units outstanding
InvestmentPlus	2,500	1.74	1.49	20.0300	920
EstatePlus	10,000	1.74	1.49	20.0300	8,914

For more information

This summary may not contain all the information you need. Please read the Information Folder and Contract or you may contact us at:

Manulife

500 King Street North, Waterloo ON N2J4C6 www.manulifeim.ca Canada, Outside of Quebec 1-888-790-4387 Ouebec & French Business 1-800-355-6776

Manulife Global Balanced GIF Select

Effective June 1, 2023 or thereabout, the deferred and low load sales charge options, where offered, will no longer be available for purchase and subsequent deposit.

Ouick Facts

Date Fund Available: October 2013 Total Fund Value: \$1.170.924.868 Underlying Fund Manager: Manulife Investment Management Limited Date Fund Created: October 2013 Total Units Outstanding: 70,750,429 Portfolio Turnover Rate: 5.82%

Guarantee option	Minimum investment (\$)	MER (%)	Management fee (%)	Net asset value per unit (\$)	Units outstanding
InvestmentPlus	2,500	2.64	1.79	17.9720	45,580,222

Contracts opened on or after October 28, 2013 will not have access to funds in the IncomePlus Series unless it is a sale resulting from a transfer from an existing contract that holds the IncomePlus Series. EstatePlus Series is only available to clients with GIF Select contracts opened on or before May 13, 2016. For information on Elite and F-Class sales charge options, refer to page 3.

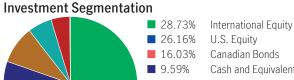
What does the fund invest in?

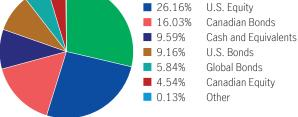
This segregated fund has a "fund-of-fund" structure and invests into the Manulife Global Balanced Fund. The underlying mutual fund trust holds primarily foreign equities and foreign fixed income investments.

Top 10 investments (of the underlying fund)

•	` , ,	,
Marsh & McLennan Cos.		3.03%
Alimentation Couche-Taro	finc.	2.39%
Aon PLC Shs Cl A		2.33%
Wolters Kluwer N.V. Shs		2.21%
CGI Inc. CI A Sub Vtg		2.14%
KDDI Corp. Shs		2.11%
Canada Housing Trust No	.1, 1.95%, 12/15/2025	2.11%
Gov. of Canada Treasury	Bill, 5/25/2023	1.97%
Microsoft Corp.		1.94%
Roche Holding AG Divider	nd Right Cert	1.90%
Total		22 13%

Total investments: 645





Are there any guarantees?

This fund is being offered under an insurance contract. It comes with guarantees that may protect your investment if the markets go down. The MER includes a separate insurance fee that is charged for the guarantees. For details, please refer to the Information Folder and Contract.

How has the fund performed?

This section tells you how the fund has performed over the past 9 years for a contractholder who has chosen InvestmentPlus Series. Returns are after the MER has been deducted.

It's important to note that this doesn't tell you how the fund will perform in the future.

Also, your actual return will depend on the guarantee option and sales charge option you choose and on your personal tax situation.

Average return

A person who invested \$1,000 in the fund and chose the InvestmentPlus Series on October 7, 2013 has \$1,797.51 on December 31, 2022. This works out to an average of 6.56% per year.

Year-by-year returns Any values close to zero may not be visible.

This chart shows how the fund has performed in each of the past 9 years for a contractholder who chose the InvestmentPlus Series. In the last 9 years the fund was up in value 8 years and down in value 1 year.



For illustration purposes only. Actual segregated fund performance could be expected to vary and will depend on the guarantee option you choose.

How risky is it?

The value of your investments can go down. Please see the Information Folder for further details.



Who is this fund for?

The following tables show the fees and expenses you could pay to invest in or sell units of the fund, and will depend on the guarantee option and sales charge option you choose. The ongoing fees and expenses are different for each guarantee option.

1. Sales Charges

Sales charge option	What you pay		How it works
Front End Sales Charge	Up to 5.0% of the amount you invest		You and your advisor decide on the rate The initial sales charge is deducted from the amount you invest. It is paid as a commission
Deferred Sales Charge (DSC) *	If you sell within: 1 year of buying 2 years of buying 3 years of buying 4 years of buying 5 years of buying 6 years of buying 7 years of buying After 7 years	% 5.50 5.00 5.00 4.00 4.00 3.00 2.00 0.00	The sales charge is deducted from the amount you sell You can sell up to 10% (20% for RRIF tax types) of your units each year without paying a sales charge You can switch to units of other funds within the same guarantee option and sales charge option without paying any sales charge. The sales charge schedule will be based on the date you invest in your first fund Any sales charge you pay goes to Manulife
Low Load Sales Charge *	If you sell within: 1 year of buying 2 years of buying 3 years of buying After 3 years	% 2.50 2.00 1.50 0.00	
No Load Sales Charge	There are no charges to you.		When you invest, Manulife pays a commission of up to 3.0%. Your servicing advisor may have to return a portion of the commission to Manulife if you sell units within the first 2 or 4 years from deposit, depending on the applicable chargeback schedule.

^{*} Back-end and low-load sales charge options no longer allow new deposits, subsequent deposits, new or existing PACs or switches in from other sales charge options. Switches within the same sales charge option are permitted. Existing investments in these sales charge options will remain invested and the existing sales charge schedule will apply to any withdrawals.

2. Ongoing Fund Expenses

The management expense ratio (MER) includes the management fee and operating expenses of the fund and, if applicable, any underlying fund(s). The MER includes the insurance cost for the guarantee. You don't pay these expenses directly. MERs and guarantee fees affect you because they reduce the return you get on your investment. For details about how the guarantees work, see your Information Folder and Contract.

Guarantee option	MER (Annual rate as a % of	Management fee	Fund fee
	the fund value)	(%)	rate (%)
InvestmentPlus	2.64	1.79	_

Trailing commission

Manulife pays a trailing commission of up to 1.00% of the value of your investments each year for as long as you own the fund. It is for the services and advice your advisor provides to you. The trailing commission is paid out of the management fee. You don't pay these expenses directly. The rate depends on the sales charge option you choose.

3. Other Fees

Trading Fees apply to all guarantee options and sales charge options and are paid to Manulife.

Fee	What you pay
Frequent Trading Fee	2% of the value of units you trade for switches exceeding 5 per year.
Early Withdrawal Fee	2% of the value of units you sell or transfer within 90 days of buying them.

What if I change my mind?

You can change your mind about your investment in a fund within two business days of the earlier of the date you received confirmation or five business days after it is mailed. You can also change your mind about subsequent transactions you make under the contract within two business days of the earlier of the date you received confirmation or five business days after it is mailed. In this case, the right to cancel only applies to the new transaction.

Unless otherwise noted, the investment objective of the underlying fund is the same or substantially similar as the segregated fund objective. Refer to the underlying fund Prospectus and/or the Investment Policy Statement (IPS) for the complete objective and strategy of the underlying fund.

Objective: The Fund seeks to provide a combination of income and capital appreciation by investing primarily in a global diversified portfolio of equity and fixed income securities.

Strategy: This Fund will invest in units of the underlying mutual fund or a substantially similar fund.

Information specific to Elite and F-Class sales charge options

Elite (available only to GIF Select InvestmentPlus contracts opened on or before October 3, 2014)

This section shows the information specific to the Elite sales charge option of this fund. When investing a minimum of \$1 million dollars you may qualify for Elite pricing which offers a lower management expense ratio than other sales charge options in the same product.

What you pay

- For the Elite front-end sales charge option, you pay up to 3.0% of the amount you invest.
- For the Elite back-end and Elite low-load sales charge options, refer to the sales charge table on page 2 for details.
- These are separate fees in addition to the MER.

Guarantee option	Minimum investment (\$)	MER (%)	Management fee (%)	Net asset value per unit (\$)	Units outstanding
InvestmentPlus	1,000,000	1.60	1.07	19.7654	334,783

F-Class

This section shows the information specific to the F-Class sales charge option of this fund. Funds in the F-Class sales charge option are available for investors who have feebased or wrap accounts with their dealer.

What you pay

- Sales charges are generally negotiated between you and your dealer
- Collection of these fees will occur within the dealer account and not from the contract
- These are separate fees in addition to the MER

Guarantee option	Minimum investment (\$)	MER (%)	Management fee (%)	Net asset value per unit (\$)	Units outstanding
InvestmentPlus	2,500	1.56	1.02	19.9270	120,753

For more information

This summary may not contain all the information you need. Please read the Information Folder and Contract or you may contact us at:

Manulife

500 King Street North, Waterloo ON N2J4C6 www.manulifeim.ca Canada, Outside of Quebec 1-888-790-4387

Quebec & French Business 1-800-355-6776

Manulife Global Managed Volatility GIF Select

Effective June 1, 2023 or thereabout, the deferred and low load sales charge options, where offered, will no longer be available for purchase and subsequent deposit.

Ouick Facts

Date Fund Available: September 2014 Underlying Fund Manager: Manulife Investment Management Limited Total Fund Value: \$53,846,080

Date Fund Created: October 2013 Total Units Outstanding: 4,588,519 Portfolio Turnover Rate: 4.63%

		<u> </u>	*		
Guarantee option	Minimum investment (\$)	MER (%)	Management fee (%)	Net asset value per unit (\$)	Units outstanding
InvestmentPlus	2,500	2.60	1.72	11.8063	110,101
IncomePlus	25,000	2.48	1.72	11.8238	20,016
EstatePlus	10,000	2.60	1.72	11.8063	39,537

Contracts opened on or after October 28, 2013 will not have access to funds in the IncomePlus Series unless it is a sale resulting from a transfer from an existing contract that holds the IncomePlus Series. EstatePlus Series is only available to clients with GIF Select contracts opened on or before May 13, 2016. For information on Elite and F-Class sales charge options, refer to page 3.

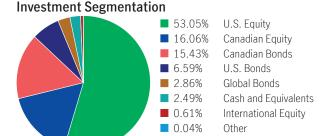
What does the fund invest in?

This segregated fund has a "fund-of-fund" structure and invests into the Manulife Global Managed Volatility Portfolio. The underlying mutual fund trust holds primarily ETFs to gain exposure to foreign equity and foreign fixed income investments.

Top 10 investments (of the underlying fund)

•	<u> </u>
SPDR BLOOMBERG INTL TREASURY BOND ETF	15.45%
Vanguard FTSE Developed Markets ETF	11.81%
VANECK J. P. MORGAN EM LCL CUR BND ETF	5.64%
Federal Home Loan Banks, 1/4/2023	3.77%
Vanguard Energy ETF	2.15%
Royal Bank of Canada	1.02%
Toronto-Dominion Bank Com New	0.92%
Vanguard Intermediate-Term Corporate Bond ETF	0.87%
Zeus Receivables Trust, 1/3/2023	0.63%
Apple Inc.	0.63%
Total	42.88%

Total investments: 14633



Are there any guarantees?

This fund is being offered under an insurance contract. It comes with guarantees that may protect your investment if the markets go down. The MER includes a separate insurance fee that is charged for the guarantees. For details, please refer to the Information Folder and Contract.

How has the fund performed?

This section tells you how the fund has performed over the past 8 years for a contractholder who has chosen InvestmentPlus Series. Returns are after the MER has been deducted.

It's important to note that this doesn't tell you how the fund will perform in the future. Also, your actual return will depend on the guarantee option and sales charge option you choose and on your personal tax situation.

Average return

A person who invested \$1,000 in the fund and chose the InvestmentPlus Series on September 19, 2014 has \$1,180.69 on December 31, 2022. This works out to an average of 2.03% per year.

Year-by-year returns Any values close to zero may not be visible.

This chart shows how the fund has performed in each of the past 8 years for a contractholder who chose the InvestmentPlus Series. In the last 8 years the fund was up in value 6 years and down in value 2 years.



For illustration purposes only. Actual segregated fund performance could be expected to vary and will depend on the guarantee option you choose.

How risky is it?

The value of your investments can go down. Please see the Information Folder for further details.



Who is this fund for?

This fund may be right for a person seeking the potential for growth and who is comfortable with the ups and downs of the equity and bond markets.

The following tables show the fees and expenses you could pay to invest in or sell units of the fund, and will depend on the guarantee option and sales charge option you choose. The ongoing fees and expenses are different for each guarantee option.

1. Sales Charges

Sales charge option	What you pay		How it works
Front End Sales Charge	Up to 5.0% of the amount you invest		You and your advisor decide on the rate The initial sales charge is deducted from the amount you invest. It is paid as a commission
Deferred Sales Charge (DSC) *	If you sell within: 1 year of buying 2 years of buying 3 years of buying 4 years of buying 5 years of buying 6 years of buying 7 years of buying After 7 years	% 5.50 5.00 5.00 4.00 4.00 3.00 2.00 0.00	The sales charge is deducted from the amount you sell You can sell up to 10% (20% for RRIF tax types) of your units each year without paying a sales charge You can switch to units of other funds within the same guarantee option and sales charge option without paying any sales charge. The sales charge schedule will be based on the date you invest in your first fund Any sales charge you pay goes to Manulife
Low Load Sales Charge *	If you sell within: 1 year of buying 2 years of buying 3 years of buying After 3 years	% 2.50 2.00 1.50 0.00	
No Load Sales Charge	There are no charges to you.		When you invest, Manulife pays a commission of up to 3.0%. Your servicing advisor may have to return a portion of the commission to Manulife if you sell units within the first 2 or 4 years from deposit, depending on the applicable chargeback schedule.

^{*} Back-end and low-load sales charge options no longer allow new deposits, subsequent deposits, new or existing PACs or switches in from other sales charge options. Switches within the same sales charge option are permitted. Existing investments in these sales charge options will remain invested and the existing sales charge schedule will apply to any withdrawals.

2. Ongoing Fund Expenses

The management expense ratio (MER) includes the management fee and operating expenses of the fund and, if applicable, any underlying fund(s). The MER includes the insurance cost for the guarantee. You don't pay these expenses directly. Additional fees will apply to the IncomePlus and EstatePlus guarantee options and are paid out of the contract each year. The fund fee rate for this fund is a Level 3. MERs and guarantee fees affect you because they reduce the return you get on your investment. For details about how the guarantees work, see your Information Folder and Contract.

Guarantee option MER (Annual rate as a % of the fund value)		Management fee (%)	Fund fee rate (%)
InvestmentPlus	2.60	1.72	_
IncomePlus	2.48	1.72	0.85
EstatePlus	2.60	1.72	0.45

Trailing commission

Manulife pays a trailing commission of up to 1.00% of the value of your investments each year for as long as you own the fund. It is for the services and advice your advisor provides to you. The trailing commission is paid out of the management fee. You don't pay these expenses directly. The rate depends on the sales charge option you choose.

3. Other Fees

Trading Fees apply to all guarantee options and sales charge options and are paid to Manulife.

Fee	What you pay
Frequent Trading Fee	2% of the value of units you trade for switches exceeding 5 per year.
Early Withdrawal Fee 2% of the value of units you sell or transfer within 90 days of buying them.	
Small Policy Fee	\$100 annual fee is applied to IncomePlus with a GWB Benefit Base that is below the initial deposit minimum. It is also applied to EstatePlus with a Death Benefit Guarantee that is below the initial deposit minimum.

What if I change my mind?

You can change your mind about your investment in a fund within two business days of the earlier of the date you received confirmation or five business days after it is mailed. You can also change your mind about subsequent transactions you make under the contract within two business days of the earlier of the date you received confirmation or five business days after it is mailed. In this case, the right to cancel only applies to the new transaction.

Unless otherwise noted, the investment objective of the underlying fund is the same or substantially similar as the segregated fund objective. Refer to the underlying fund Prospectus and/or the Investment Policy Statement (IPS) for the complete objective and strategy of the underlying fund.

Objective: This Fund seeks a balance between income and long-term capital growth while seeking to manage overall portfolio volatility.

Strategy: This Fund will invest in units of the underlying mutual fund or a substantially similar fund.

Information specific to Elite and F-Class sales charge options

Elite (available only to GIF Select InvestmentPlus contracts opened on or before October 3, 2014)

This section shows the information specific to the Elite sales charge option of this fund. When investing a minimum of \$1 million dollars you may qualify for Elite pricing which offers a lower management expense ratio than other sales charge options in the same product.

What you pay

- For the Elite front-end sales charge option, you pay up to 3.0% of the amount you invest.
- For the Elite back-end and Elite low-load sales charge options, refer to the sales charge table on page 2 for details.
- These are separate fees in addition to the MER.

Guarantee option	Minimum investment (\$)	MER (%)	Management fee (%)	Net asset value per unit (\$)	Units outstanding
InvestmentPlus	1,000,000	1.94	1.09	12.4636	10
IncomePlus	1,000,000	1.94	1.09	13.1483	10
EstatePlus	1,000,000	1.94	1.09	12.4636	5

F-Class

This section shows the information specific to the F-Class sales charge option of this fund. Funds in the F-Class sales charge option are available for investors who have feebased or wrap accounts with their dealer.

What you pay

- Sales charges are generally negotiated between you and your dealer
- Collection of these fees will occur within the dealer account and not from the contract
- · These are separate fees in addition to the MER

Guarantee option	Minimum investment (\$)	MER (%)	Management fee (%)	Net asset value per unit (\$)	Units outstanding
InvestmentPlus	2,500	1.57	0.81	12.8219	10
IncomePlus	25,000	1.63	0.81	13.1943	10
EstatePlus	10,000	1.57	0.81	12.8219	4,310

For more information

This summary may not contain all the information you need. Please read the Information Folder and Contract or you may contact us at:

Manulife

500 King Street North, Waterloo ON N2J4C6 www.manulifeim.ca Canada, Outside of Quebec 1-888-790-4387 Quebec & French Business 1-800-355-6776

Manulife Global Monthly High Income GIF Select

Effective June 1, 2023 or thereabout, the deferred and low load sales charge options, where offered, will no longer be available for purchase and subsequent deposit.

Ouick Facts

Date Fund Available: October 2013 Underlying Fund Manager: Manulife Investment Management Limited Total Fund Value: \$231,748,437

Date Fund Created: October 2013 Total Units Outstanding: 19,109,824 Portfolio Turnover Rate: 6.91%

Guarantee option	Minimum investment (\$)	MER (%)	Management fee (%)	Net asset value per unit (\$)	Units outstanding
InvestmentPlus	2,500	2.53	1.77	15.7605	8,507,633

Contracts opened on or after October 28, 2013 will not have access to funds in the IncomePlus Series unless it is a sale resulting from a transfer from an existing contract that holds the IncomePlus Series. EstatePlus Series is only available to clients with GIF Select contracts opened on or before May 13, 2016. For information on Elite and F-Class sales charge options, refer to page 3.

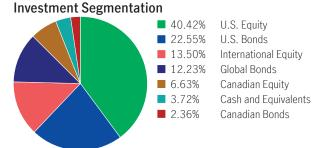
What does the fund invest in?

This segregated fund has a "fund-of-fund" structure and invests into the Manulife Global Monthly High Income Class. The underlying corporate class mutual fund holds primarily foreign equities and foreign fixed income investments.

Top 10 investments (of the underlying fund)

Microsoft Corp.	2.52%
Aon PLC Shs CI A	2.50%
McKesson Corp.	2.48%
Marsh & McLennan Cos.	2.46%
Bunzl PLC Shs	2.38%
Alphabet Inc. Cap Stk CI C	2.28%
Alimentation Couche-Tard Inc.	2.10%
Berkshire Hathaway Inc. CI B New	2.01%
Charles Schwab Corp.	1.98%
Amdocs Ltd. Shs	1.95%
Total	22.64%

Total investments: 556



Are there any guarantees?

This fund is being offered under an insurance contract. It comes with guarantees that may protect your investment if the markets go down. The MER includes a separate insurance fee that is charged for the guarantees. For details, please refer to the Information Folder and Contract.

How has the fund performed?

This section tells you how the fund has performed over the past 9 years for a contractholder who has chosen InvestmentPlus Series. Returns are after the MER has been deducted.

It's important to note that this doesn't tell you how the fund will perform in the future.

Also, your actual return will depend on the guarantee option and sales charge option you choose and on your personal tax situation.

Average return

A person who invested \$1,000 in the fund and chose the InvestmentPlus Series on October 7, 2013 has \$1,576.26 on December 31, 2022. This works out to an average of 5.05% per year.

Year-by-year returns Any values close to zero may not be visible.

This chart shows how the fund has performed in each of the past 9 years for a contractholder who chose the InvestmentPlus Series. In the last 9 years the fund was up in value 5 years and down in value 4 years.



For illustration purposes only. Actual segregated fund performance could be expected to vary and will depend on the guarantee option you choose.

How risky is it?

The value of your investments can go down. Please see the Information Folder for further details.



Who is this fund for?

The following tables show the fees and expenses you could pay to invest in or sell units of the fund, and will depend on the guarantee option and sales charge option you choose. The ongoing fees and expenses are different for each guarantee option.

1. Sales Charges

Sales charge option	What you pay		How it works
Front End Sales Charge	Up to 5.0% of the amount you invest		You and your advisor decide on the rate The initial sales charge is deducted from the amount you invest. It is paid as a commission
Deferred Sales Charge (DSC) *	If you sell within: 1 year of buying 2 years of buying 3 years of buying 4 years of buying 5 years of buying 6 years of buying 7 years of buying After 7 years	% 5.50 5.00 5.00 4.00 4.00 3.00 2.00 0.00	The sales charge is deducted from the amount you sell You can sell up to 10% (20% for RRIF tax types) of your units each year without paying a sales charge You can switch to units of other funds within the same guarantee option and sales charge option without paying any sales charge. The sales charge schedule will be based on the date you invest in your first fund Any sales charge you pay goes to Manulife
Low Load Sales Charge *	If you sell within: 1 year of buying 2 years of buying 3 years of buying After 3 years	% 2.50 2.00 1.50 0.00	
No Load Sales Charge	There are no charges to you.		When you invest, Manulife pays a commission of up to 3.0%. Your servicing advisor may have to return a portion of the commission to Manulife if you sell units within the first 2 or 4 years from deposit, depending on the applicable chargeback schedule.

^{*} Back-end and low-load sales charge options no longer allow new deposits, subsequent deposits, new or existing PACs or switches in from other sales charge options. Switches within the same sales charge option are permitted. Existing investments in these sales charge options will remain invested and the existing sales charge schedule will apply to any withdrawals.

2. Ongoing Fund Expenses

The management expense ratio (MER) includes the management fee and operating expenses of the fund and, if applicable, any underlying fund(s). The MER includes the insurance cost for the guarantee. You don't pay these expenses directly. MERs and guarantee fees affect you because they reduce the return you get on your investment. For details about how the guarantees work, see your Information Folder and Contract.

Guarantee option	MER (Annual rate as a % of	Management fee	Fund fee
	the fund value)	(%)	rate (%)
InvestmentPlus	2.53	1.77	_

Trailing commission

Manulife pays a trailing commission of up to 1.00% of the value of your investments each year for as long as you own the fund. It is for the services and advice your advisor provides to you. The trailing commission is paid out of the management fee. You don't pay these expenses directly. The rate depends on the sales charge option you choose.

3. Other Fees

Trading Fees apply to all guarantee options and sales charge options and are paid to Manulife.

Fee	What you pay	
Frequent Trading Fee	equent Trading Fee 2% of the value of units you trade for switches exceeding 5 per year.	
Early Withdrawal Fee 2% of the value of units you sell or transfer within 90 days of buying them.		

What if I change my mind?

You can change your mind about your investment in a fund within two business days of the earlier of the date you received confirmation or five business days after it is mailed. You can also change your mind about subsequent transactions you make under the contract within two business days of the earlier of the date you received confirmation or five business days after it is mailed. In this case, the right to cancel only applies to the new transaction.

Unless otherwise noted, the investment objective of the underlying fund is the same or substantially similar as the segregated fund objective. Refer to the underlying fund Prospectus and/or the Investment Policy Statement (IPS) for the complete objective and strategy of the underlying fund.

Objective: The Fund seeks to provide long-term total return by investing primarily in a diversified portfolio of Canadian and foreign equity, fixed income and money market securities.

Strategy: This Fund will invest in units of the underlying mutual fund or a substantially similar fund.

Information specific to Elite and F-Class sales charge options

Elite (available only to GIF Select InvestmentPlus contracts opened on or before October 3, 2014)

This section shows the information specific to the Elite sales charge option of this fund. When investing a minimum of \$1 million dollars you may qualify for Elite pricing which offers a lower management expense ratio than other sales charge options in the same product.

What you pay

- For the Elite front-end sales charge option, you pay up to 3.0% of the amount you invest.
- For the Elite back-end and Elite low-load sales charge options, refer to the sales charge table on page 2 for details.
- These are separate fees in addition to the MER.

Guarantee option	Minimum investment (\$)	MER (%)	Management fee (%)	Net asset value per unit (\$)	Units outstanding
InvestmentPlus	1,000,000	1.58	1.12	17.1846	77,463

F-Class

This section shows the information specific to the F-Class sales charge option of this fund. Funds in the F-Class sales charge option are available for investors who have feebased or wrap accounts with their dealer.

What you pay

- Sales charges are generally negotiated between you and your dealer
- Collection of these fees will occur within the dealer account and not from the contract
- These are separate fees in addition to the MER

Guarantee option	Minimum investment (\$)	MER (%)	Management fee (%)	Net asset value per unit (\$)	Units outstanding
InvestmentPlus	2,500	1.55	0.98	17.6551	5,593

For more information

This summary may not contain all the information you need. Please read the Information Folder and Contract or you may contact us at:

Manulife

500 King Street North, Waterloo ON N2J4C6 www.manulifeim.ca Canada, Outside of Quebec 1-888-790-4387

Quebec & French Business 1-800-355-6776

Manulife Global Strategic Balanced Yield GIF Select

Effective June 1, 2023 or thereabout, the deferred and low load sales charge options, where offered, will no longer be available for purchase and subsequent deposit.

Quick Facts

Date Fund Available: September 2014 Underlying Fund Manager: Manulife Investment Management Limited Total Fund Value: \$90,498,307

Date Fund Created: September 2014 Total Units Outstanding: 7,146,882 Portfolio Turnover Rate: 8.54%

Guarantee option	Minimum investment (\$)	MER (%)	Management fee (%)	Net asset value per unit (\$)	Units outstanding
InvestmentPlus	2,500	2.66	1.76	14.6494	2,190,788

Contracts opened on or after October 28, 2013 will not have access to funds in the IncomePlus Series unless it is a sale resulting from a transfer from an existing contract that holds the IncomePlus Series. EstatePlus Series is only available to clients with GIF Select contracts opened on or before May 13, 2016. For information on Elite and F-Class sales charge options, refer to page 3.

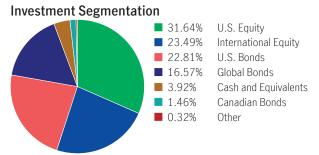
What does the fund invest in?

This segregated fund has a "fund-of-fund" structure and invests into the Manulife Global Strategic Balanced Yield Fund. The underlying mutual fund trust holds primarily foreign equities and fixed income investments.

Top 10 investments (of the underlying fund)

Microsoft Corp.	3.23%
Alphabet Inc. Cl A	2.44%
Sumitomo Mitsui Financial Group Inc. Shs	2.07%
Johnson & Johnson	2.01%
Oracle Corp.	1.91%
Otis Worldwide Corp.	1.72%
TotalEnergies SE Shs	1.68%
UnitedHealth Group Inc.	1.64%
ConocoPhillips	1.59%
Philip Morris International Inc.	1.57%
Total	19.86%

Total investments: 389



Are there any guarantees?

This fund is being offered under an insurance contract. It comes with guarantees that may protect your investment if the markets go down. The MER includes a separate insurance fee that is charged for the guarantees. For details, please refer to the Information Folder and Contract.

How has the fund performed?

This section tells you how the fund has performed over the past 8 years for a contractholder who has chosen InvestmentPlus Series. Returns are after the MER has been deducted.

It's important to note that this doesn't tell you how the fund will perform in the future.

Also, your actual return will depend on the guarantee option and sales charge option you choose and on your personal tax situation.

Average return

A person who invested \$1,000 in the fund and chose the InvestmentPlus Series on September 19, 2014 has \$1,465.12 on December 31, 2022. This works out to an average of 4.72% per year.

Year-by-year returns Any values close to zero may not be visible.

This chart shows how the fund has performed in each of the past 8 years for a contractholder who chose the InvestmentPlus Series. In the last 8 years the fund was up in value 6 years and down in value 2 years.



For illustration purposes only. Actual segregated fund performance could be expected to vary and will depend on the guarantee option you choose.

How risky is it?

The value of your investments can go down. Please see the Information Folder for further details.



Who is this fund for?

The following tables show the fees and expenses you could pay to invest in or sell units of the fund, and will depend on the guarantee option and sales charge option you choose. The ongoing fees and expenses are different for each guarantee option.

1. Sales Charges

Sales charge option	What you pay		How it works
Front End Sales Charge	Up to 5.0% of the amount you invest		You and your advisor decide on the rate The initial sales charge is deducted from the amount you invest. It is paid as a commission
Deferred Sales Charge (DSC) *	If you sell within: 1 year of buying 2 years of buying 3 years of buying 4 years of buying 5 years of buying 6 years of buying 7 years of buying After 7 years	% 5.50 5.00 5.00 4.00 4.00 3.00 2.00 0.00	The sales charge is deducted from the amount you sell You can sell up to 10% (20% for RRIF tax types) of your units each year without paying a sales charge You can switch to units of other funds within the same guarantee option and sales charge option without paying any sales charge. The sales charge schedule will be based on the date you invest in your first fund Any sales charge you pay goes to Manulife
Low Load Sales Charge *	If you sell within: 1 year of buying 2 years of buying 3 years of buying After 3 years	% 2.50 2.00 1.50 0.00	
No Load Sales Charge	There are no charges to you.		When you invest, Manulife pays a commission of up to 3.0%. Your servicing advisor may have to return a portion of the commission to Manulife if you sell units within the first 2 or 4 years from deposit, depending on the applicable chargeback schedule.

^{*} Back-end and low-load sales charge options no longer allow new deposits, subsequent deposits, new or existing PACs or switches in from other sales charge options. Switches within the same sales charge option are permitted. Existing investments in these sales charge options will remain invested and the existing sales charge schedule will apply to any withdrawals.

2. Ongoing Fund Expenses

The management expense ratio (MER) includes the management fee and operating expenses of the fund and, if applicable, any underlying fund(s). The MER includes the insurance cost for the guarantee. You don't pay these expenses directly. MERs and guarantee fees affect you because they reduce the return you get on your investment. For details about how the guarantees work, see your Information Folder and Contract.

Guarantee option	MER (Annual rate as a % of	Management fee	Fund fee
	the fund value)	(%)	rate (%)
InvestmentPlus	2.66	1.76	_

Trailing commission

Manulife pays a trailing commission of up to 1.00% of the value of your investments each year for as long as you own the fund. It is for the services and advice your advisor provides to you. The trailing commission is paid out of the management fee. You don't pay these expenses directly. The rate depends on the sales charge option you choose.

3. Other Fees

Trading Fees apply to all guarantee options and sales charge options and are paid to Manulife.

Fee	What you pay
Frequent Trading Fee	2% of the value of units you trade for switches exceeding 5 per year.
Early Withdrawal Fee	2% of the value of units you sell or transfer within 90 days of buying them.

What if I change my mind?

You can change your mind about your investment in a fund within two business days of the earlier of the date you received confirmation or five business days after it is mailed. You can also change your mind about subsequent transactions you make under the contract within two business days of the earlier of the date you received confirmation or five business days after it is mailed. In this case, the right to cancel only applies to the new transaction.

Unless otherwise noted, the investment objective of the underlying fund is the same or substantially similar as the segregated fund objective. Refer to the underlying fund Prospectus and/or the Investment Policy Statement (IPS) for the complete objective and strategy of the underlying fund.

Objective: The Fund seeks to provide a combination of income and capital appreciation by investing primarily in a diversified portfolio of global dividend paying equity securities and fixed income securities.

Strategy: This Fund will invest in units of the underlying mutual fund or a substantially similar fund.

Information specific to Elite and F-Class sales charge options

Elite (available only to GIF Select InvestmentPlus contracts opened on or before October 3, 2014)

This section shows the information specific to the Elite sales charge option of this fund. When investing a minimum of \$1 million dollars you may qualify for Elite pricing which offers a lower management expense ratio than other sales charge options in the same product.

What you pay

- For the Elite front-end sales charge option, you pay up to 3.0% of the amount you invest.
- For the Elite back-end and Elite low-load sales charge options, refer to the sales charge table on page 2 for details.
- These are separate fees in addition to the MER.

Guarantee option	Minimum investment (\$)	MER (%)	Management fee (%)	Net asset value per unit (\$)	Units outstanding
InvestmentPlus	1,000,000	1.99	1.13	15.9070	10

F-Class

This section shows the information specific to the F-Class sales charge option of this fund. Funds in the F-Class sales charge option are available for investors who have feebased or wrap accounts with their dealer.

What you pay

- Sales charges are generally negotiated between you and your dealer
- Collection of these fees will occur within the dealer account and not from the contract
- These are separate fees in addition to the MER

Guarantee option	Minimum investment (\$)	MER (%)	Management fee (%)	Net asset value per unit (\$)	Units outstanding
InvestmentPlus	2,500	1.57	0.86	16.0138	2,808

For more information

This summary may not contain all the information you need. Please read the Information Folder and Contract or you may contact us at:

Manulife

500 King Street North, Waterloo ON N2J4C6 www.manulifeim.ca Canada, Outside of Quebec 1-888-790-4387

Quebec & French Business 1-800-355-6776

Manulife Simplicity Balanced Portfolio GIF Select

Effective June 1, 2023 or thereabout, the deferred and low load sales charge options, where offered, will no longer be available for purchase and subsequent deposit.

Ouick Facts

Date Fund Available: October 2009 Underlying Fund Manager: Manulife Investment Management Limited Total Fund Value: \$883,092,778

Date Fund Created: October 2006 Total Units Outstanding: 51,143,567 Portfolio Turnover Rate: 5.51%

Guarantee option	Minimum investment (\$)	MER (%)	Management fee (%)	Net asset value per unit (\$)	Units outstanding
InvestmentPlus	2,500	2.67	2.11	17.7590	5,775,767
IncomePlus	25,000	2.68	2.11	15.4387	249,990
EstatePlus	10,000	2.67	2.11	17.7590	1,139,258

Contracts opened on or after October 28, 2013 will not have access to funds in the IncomePlus Series unless it is a sale resulting from a transfer from an existing contract that holds the IncomePlus Series. EstatePlus Series is only available to clients with GIF Select contracts opened on or before May 13, 2016. For information on Elite and F-Class sales charge options, refer to page 3.

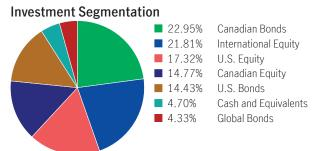
What does the fund invest in?

This segregated fund has a "fund-of-fund" structure and invests into the Manulife Simplicity Balanced Portfolio. The underlying mutual fund trust holds primarily Canadian equities and Canadian fixed income investments.

Top 10 investments (of the underlying fund)

Manulife Bond Fund	16.96%
Manulife Strategic Income Fund	10.06%
Manulife U.S. All Cap Equity Fund	6.91%
Manulife Corporate Bond Fund	6.02%
Manulife Global Dividend Class	5.96%
Manulife World Investment Class	5.94%
Manulife U.S. Unconstrained Bond Fund	5.02%
Manulife Covered Call U.S. Equity Fund	4.97%
Manulife Multifactor Canadian Large Cap	4.31%
Manulife Fundamental Equity Fund	4.23%
Total	70.37%

Total investments: 19



Are there any guarantees?

This fund is being offered under an insurance contract. It comes with guarantees that may protect your investment if the markets go down. The MER includes a separate insurance fee that is charged for the guarantees. For details, please refer to the Information Folder and Contract.

How has the fund performed?

This section tells you how the fund has performed over the past 10 years for a contractholder who has chosen InvestmentPlus Series. Returns are after the MER has been deducted.

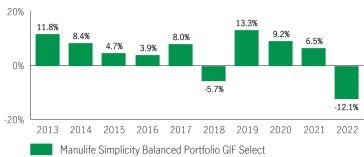
It's important to note that this doesn't tell you how the fund will perform in the future. Also, your actual return will depend on the guarantee option and sales charge option you choose and on your personal tax situation.

Average return

A person who invested \$1,000 in the fund and chose the InvestmentPlus Series 10 years ago has \$1,556.81 on December 31, 2022. This works out to an average of 4.53% per year.

Year-by-year returns Any values close to zero may not be visible.

This chart shows how the fund has performed in each of the past 10 years for a contractholder who chose the InvestmentPlus Series. In the last 10 years the fund was up in value 8 years and down in value 2 years.



For illustration purposes only. Actual segregated fund performance could be expected to vary and will depend on the guarantee option you choose.

How risky is it?

The value of your investments can go down. Please see the Information Folder for further details.



Who is this fund for?

The following tables show the fees and expenses you could pay to invest in or sell units of the fund, and will depend on the guarantee option and sales charge option you choose. The ongoing fees and expenses are different for each guarantee option.

1. Sales Charges

Sales charge option	What you pay		How it works
Front End Sales Charge	Up to 5.0% of the amount you invest		You and your advisor decide on the rate The initial sales charge is deducted from the amount you invest. It is paid as a commission
Deferred Sales Charge (DSC) *	If you sell within: 1 year of buying 2 years of buying 3 years of buying 4 years of buying 5 years of buying 6 years of buying 7 years of buying After 7 years	% 5.50 5.00 5.00 4.00 4.00 3.00 2.00 0.00	The sales charge is deducted from the amount you sell You can sell up to 10% (20% for RRIF tax types) of your units each year without paying a sales charge You can switch to units of other funds within the same guarantee option and sales charge option without paying any sales charge. The sales charge schedule will be based on the date you invest in your first fund Any sales charge you pay goes to Manulife
Low Load Sales Charge *	If you sell within: 1 year of buying 2 years of buying 3 years of buying After 3 years	% 2.50 2.00 1.50 0.00	
No Load Sales Charge	There are no charges to you.		When you invest, Manulife pays a commission of up to 3.0%. Your servicing advisor may have to return a portion of the commission to Manulife if you sell units within the first 2 or 4 years from deposit, depending on the applicable chargeback schedule.

^{*} Back-end and low-load sales charge options no longer allow new deposits, subsequent deposits, new or existing PACs or switches in from other sales charge options. Switches within the same sales charge option are permitted. Existing investments in these sales charge options will remain invested and the existing sales charge schedule will apply to any withdrawals.

2. Ongoing Fund Expenses

The management expense ratio (MER) includes the management fee and operating expenses of the fund and, if applicable, any underlying fund(s). The MER includes the insurance cost for the guarantee. You don't pay these expenses directly. Additional fees will apply to the IncomePlus and EstatePlus guarantee options and are paid out of the contract each year. The fund fee rate for this fund is a Level 3. MERs and guarantee fees affect you because they reduce the return you get on your investment. For details about how the guarantees work, see your Information Folder and Contract.

Guarantee option	MER (Annual rate as a % of the fund value)	Management fee (%)	Fund fee rate (%)
InvestmentPlus	2.67	2.11	_
IncomePlus	2.68	2.11	0.85
EstatePlus	2.67	2.11	0.45

Trailing commission

Manulife pays a trailing commission of up to 1.00% of the value of your investments each year for as long as you own the fund. It is for the services and advice your advisor provides to you. The trailing commission is paid out of the management fee. You don't pay these expenses directly. The rate depends on the sales charge option you choose.

3. Other Fees

Trading Fees apply to all guarantee options and sales charge options and are paid to Manulife.

Fee	What you pay
Frequent Trading Fee	2% of the value of units you trade for switches exceeding 5 per year.
Early Withdrawal Fee	2% of the value of units you sell or transfer within 90 days of buying them.
Small Policy Fee	\$100 annual fee is applied to IncomePlus with a GWB Benefit Base that is below the initial deposit minimum. It is also applied to EstatePlus with a Death Benefit Guarantee that is below the initial deposit minimum.

What if I change my mind?

You can change your mind about your investment in a fund within two business days of the earlier of the date you received confirmation or five business days after it is mailed. You can also change your mind about subsequent transactions you make under the contract within two business days of the earlier of the date you received confirmation or five business days after it is mailed. In this case, the right to cancel only applies to the new transaction.

Unless otherwise noted, the investment objective of the underlying fund is the same or substantially similar as the segregated fund objective. Refer to the underlying fund Prospectus and/or the Investment Policy Statement (IPS) for the complete objective and strategy of the underlying fund.

Objective: The Portfolio aims to achieve long term growth consistent with safety of capital. It is a strategic asset allocation portfolio. It invests its assets in other mutual funds managed by Manulife focusing on Canadian equity and fixed income funds. The Portfolio may also invest in foreign equity and money market funds within permitted ranges. The portfolio advisor may move up to 25% of the net assets of the Portfolio into cash if it feels that market conditions warrant it.

Strategy: This Fund will invest in units of the underlying mutual fund or a substantially similar fund.

Information specific to Elite and F-Class sales charge options

Elite (available only to GIF Select InvestmentPlus contracts opened on or before October 3, 2014)

This section shows the information specific to the Elite sales charge option of this fund. When investing a minimum of \$1 million dollars you may qualify for Elite pricing which offers a lower management expense ratio than other sales charge options in the same product.

What you pay

- For the Elite front-end sales charge option, you pay up to 3.0% of the amount you invest.
- For the Elite back-end and Elite low-load sales charge options, refer to the sales charge table on page 2 for details.
- These are separate fees in addition to the MER.

Guarantee option	Minimum investment (\$)	MER (%)	Management fee (%)	Net asset value per unit (\$)	Units outstanding
InvestmentPlus	1,000,000	1.84	1.49	19.7901	83,521
IncomePlus	1,000,000	1.92	1.49	17.0920	10
EstatePlus	1,000,000	1.84	1.49	19.7901	262,628

F-Class

This section shows the information specific to the F-Class sales charge option of this fund. Funds in the F-Class sales charge option are available for investors who have feebased or wrap accounts with their dealer.

What you pay

- Sales charges are generally negotiated between you and your dealer
- Collection of these fees will occur within the dealer account and not from the contract
- These are separate fees in addition to the MER

Guarantee option	Minimum investment (\$)	MER (%)	Management fee (%)	Net asset value per unit (\$)	Units outstanding
InvestmentPlus	2,500	1.65	1.35	18.4270	10
IncomePlus	25,000	1.65	1.35	17.4184	10
EstatePlus	10,000	1.65	1.35	18.4270	_

For more information

This summary may not contain all the information you need. Please read the Information Folder and Contract or you may contact us at:

Manulife

500 King Street North, Waterloo ON N2J4C6 www.manulifeim.ca Canada, Outside of Quebec 1-888-790-4387

Ouebec & French Business 1-800-355-6776

Manulife Simplicity Global Balanced Portfolio GIF Select

Effective June 1, 2023 or thereabout, the deferred and low load sales charge options, where offered, will no longer be available for purchase and subsequent deposit.

Ouick Facts

Date Fund Available: October 2009Underlying Fund Manager: Manulife Investment Management LimitedTotal Fund Value: \$539,633,595Date Fund Created: April 2007Total Units Outstanding: 30,682,226Portfolio Turnover Rate: 5.82%

		<u> </u>			
Guarantee option	Minimum investment (\$)	MER (%)	Management fee (%)	Net asset value per unit (\$)	Units outstanding
InvestmentPlus	2,500	2.82	2.12	18.9131	3,351,757
IncomePlus	25,000	2.82	2.12	16.0113	416,135
EstatePlus	10,000	2.82	2.12	18.9131	1,270,400

Contracts opened on or after October 28, 2013 will not have access to funds in the IncomePlus Series unless it is a sale resulting from a transfer from an existing contract that holds the IncomePlus Series. EstatePlus Series is only available to clients with GIF Select contracts opened on or before May 13, 2016. For information on Elite and F-Class sales charge options, refer to page 3.

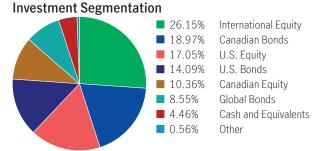
What does the fund invest in?

This segregated fund has a "fund-of-fund" structure and invests into the Manulife Simplicity Global Balanced Portfolio. The underlying mutual fund trust holds primarily foreign equities and Canadian fixed income investments.

Top 10 investments (of the underlying fund)

Manulife Bond Fund	11.99%
Manulife World Investment Class	6.93%
Manulife U.S. All Cap Equity Fund	6.92%
Manulife Strategic Income Fund	6.05%
Manulife Corporate Bond Fund	6.03%
Manulife Emerging Markets Fund	5.99%
Manulife Covered Call U.S. Equity Fund	5.96%
Manulife Canadian Unconstrained Bond Fund	5.01%
Manulife Global Listed Infrastructure Fund	4.96%
MIM Emerging Markets Corporate Debt Pooled Fund	4.94%
Total	64.78%

Total investments: 20



Are there any guarantees?

This fund is being offered under an insurance contract. It comes with guarantees that may protect your investment if the markets go down. The MER includes a separate insurance fee that is charged for the guarantees. For details, please refer to the Information Folder and Contract.

How has the fund performed?

This section tells you how the fund has performed over the past 10 years for a contractholder who has chosen InvestmentPlus Series. Returns are after the MER has been deducted.

It's important to note that this doesn't tell you how the fund will perform in the future. Also, your actual return will depend on the guarantee option and sales charge option you choose and on your personal tax situation.

Average return

A person who invested \$1,000 in the fund and chose the InvestmentPlus Series 10 years ago has \$1,618.47 on December 31, 2022. This works out to an average of 4.93% per year.

Year-by-year returns Any values close to zero may not be visible.

This chart shows how the fund has performed in each of the past 10 years for a contractholder who chose the InvestmentPlus Series. In the last 10 years the fund was up in value 8 years and down in value 2 years.



For illustration purposes only. Actual segregated fund performance could be expected to vary and will depend on the guarantee option you choose.

How risky is it?

The value of your investments can go down. Please see the Information Folder for further details.



Who is this fund for?

The following tables show the fees and expenses you could pay to invest in or sell units of the fund, and will depend on the guarantee option and sales charge option you choose. The ongoing fees and expenses are different for each guarantee option.

1. Sales Charges

Sales charge option	What you pay		How it works
Front End Sales Charge	Up to 5.0% of the amount you invest		You and your advisor decide on the rate The initial sales charge is deducted from the amount you invest. It is paid as a commission
Deferred Sales Charge (DSC) *	If you sell within: 1 year of buying 2 years of buying 3 years of buying 4 years of buying 5 years of buying 6 years of buying 7 years of buying After 7 years	% 5.50 5.00 5.00 4.00 4.00 3.00 2.00 0.00	The sales charge is deducted from the amount you sell You can sell up to 10% (20% for RRIF tax types) of your units each year without paying a sales charge You can switch to units of other funds within the same guarantee option and sales charge option without paying any sales charge. The sales charge schedule will be based on the date you invest in your first fund Any sales charge you pay goes to Manulife
Low Load Sales Charge *	If you sell within: 1 year of buying 2 years of buying 3 years of buying After 3 years	% 2.50 2.00 1.50 0.00	
No Load Sales Charge	There are no charges to you.		When you invest, Manulife pays a commission of up to 3.0%. Your servicing advisor may have to return a portion of the commission to Manulife if you sell units within the first 2 or 4 years from deposit, depending on the applicable chargeback schedule.

^{*} Back-end and low-load sales charge options no longer allow new deposits, subsequent deposits, new or existing PACs or switches in from other sales charge options. Switches within the same sales charge option are permitted. Existing investments in these sales charge options will remain invested and the existing sales charge schedule will apply to any withdrawals.

2. Ongoing Fund Expenses

The management expense ratio (MER) includes the management fee and operating expenses of the fund and, if applicable, any underlying fund(s). The MER includes the insurance cost for the guarantee. You don't pay these expenses directly. Additional fees will apply to the IncomePlus and EstatePlus guarantee options and are paid out of the contract each year. The fund fee rate for this fund is a Level 4. MERs and guarantee fees affect you because they reduce the return you get on your investment. For details about how the guarantees work, see your Information Folder and Contract.

Guarantee option	MER (Annual rate as a % of the fund value)	Management fee (%)	Fund fee rate (%)
InvestmentPlus	2.82	2.12	_
IncomePlus	2.82	2.12	1.15
EstatePlus	2.82	2.12	0.55

Trailing commission

Manulife pays a trailing commission of up to 1.00% of the value of your investments each year for as long as you own the fund. It is for the services and advice your advisor provides to you. The trailing commission is paid out of the management fee. You don't pay these expenses directly. The rate depends on the sales charge option you choose.

3. Other Fees

Trading Fees apply to all guarantee options and sales charge options and are paid to Manulife.

Fee	What you pay			
Frequent Trading Fee 2% of the value of units you trade for switches exceeding 5 per year.				
Early Withdrawal Fee 2% of the value of units you sell or transfer within 90 days of buying them.				
Small Policy Fee	\$100 annual fee is applied to IncomePlus with a GWB Benefit Base that is below the initial deposit minimum. It is also applied to EstatePlus with a Death Benefit Guarantee that is below the initial deposit minimum.			

What if I change my mind?

You can change your mind about your investment in a fund within two business days of the earlier of the date you received confirmation or five business days after it is mailed. You can also change your mind about subsequent transactions you make under the contract within two business days of the earlier of the date you received confirmation or five business days after it is mailed. In this case, the right to cancel only applies to the new transaction.

Unless otherwise noted, the investment objective of the underlying fund is the same or substantially similar as the segregated fund objective. Refer to the underlying fund Prospectus and/or the Investment Policy Statement (IPS) for the complete objective and strategy of the underlying fund.

Objective: The Portfolio aims to obtain long term returns consistent with safety of capital. It is a strategic asset allocation portfolio. It invests its assets in other mutual funds (the "Underlying Funds") focusing on global equity and fixed income funds. The portfolio advisor may move up to 25% of the net assets of the Portfolio into cash if it feels that market conditions warrant.

Strategy: This Fund will invest in units of the underlying mutual fund or a substantially similar fund.

Information specific to Elite and F-Class sales charge options

Elite (available only to GIF Select InvestmentPlus contracts opened on or before October 3, 2014)

This section shows the information specific to the Elite sales charge option of this fund. When investing a minimum of \$1 million dollars you may qualify for Elite pricing which offers a lower management expense ratio than other sales charge options in the same product.

What you pay

- For the Elite front-end sales charge option, you pay up to 3.0% of the amount you invest.
- For the Elite back-end and Elite low-load sales charge options, refer to the sales charge table on page 2 for details.
- These are separate fees in addition to the MER.

Guarantee option	Minimum investment (\$)	MER (%)	Management fee (%)	Net asset value per unit (\$)	Units outstanding
InvestmentPlus	1,000,000	2.04	1.53	20.9897	45,011
IncomePlus	1,000,000	2.08	1.53	17.7055	10
EstatePlus	1,000,000	2.04	1.53	20.9897	81,583

F-Class

This section shows the information specific to the F-Class sales charge option of this fund. Funds in the F-Class sales charge option are available for investors who have feebased or wrap accounts with their dealer.

What you pay

- Sales charges are generally negotiated between you and your dealer
- Collection of these fees will occur within the dealer account and not from the contract
- These are separate fees in addition to the MER

Guarantee option	Minimum investment (\$)	MER (%)	Management fee (%)	Net asset value per unit (\$)	Units outstanding
InvestmentPlus	2,500	1.79	1.36	19.5577	2,399
IncomePlus	25,000	1.80	1.36	18.1615	10
EstatePlus	10,000	1.79	1.36	19.5577	_

For more information

This summary may not contain all the information you need. Please read the Information Folder and Contract or you may contact us at:

Manulife

500 King Street North, Waterloo ON N2J4C6 www.manulifeim.ca Canada, Outside of Quebec 1-888-790-4387

Quebec & French Business 1-800-355-6776

Manulife Strategic Balanced Yield GIF Select

Effective June 1, 2023 or thereabout, the deferred and low load sales charge options, where offered, will no longer be available for purchase and subsequent deposit.

Ouick Facts

Date Fund Available: October 2012 Underlying Fund Manager: Manulife Investment Management Limited Total Fund Value: \$429,740,268

Date Fund Created: October 2012 Total Units Outstanding: 22,576,595 Portfolio Turnover Rate: 9.68%

Guarantee option	Minimum investment (\$)	MER (%)	Management fee (%)	Net asset value per unit (\$)	Units outstanding
InvestmentPlus	2,500	2.60	1.80	19.8218	15,715,422

Contracts opened on or after October 28, 2013 will not have access to funds in the IncomePlus Series unless it is a sale resulting from a transfer from an existing contract that holds the IncomePlus Series. EstatePlus Series is only available to clients with GIF Select contracts opened on or before May 13, 2016. For information on Elite and F-Class sales charge options, refer to page 3.

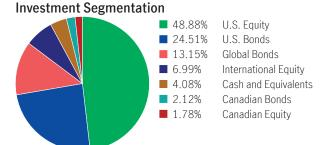
What does the fund invest in?

This segregated fund has a "fund-of-fund" structure and invests into the Manulife Strategic Balanced Yield Fund. The underlying mutual fund trust holds primarily foreign equities and foreign fixed income investments.

Top 10 investments (of the underlying fund)

Total	22.19%
Lennar Corp. CI A	1.74%
Cheniere Energy Inc. Com New	1.78%
Apple Inc.	2.00%
American Tower Corp. REIT	2.13%
Walmart Inc.	2.16%
Amazon.com Inc.	2.16%
Comcast Corp. CI A	2.28%
Crown Castle Inc. REIT	2.48%
Alphabet Inc. Cl A	2.49%
KKR & Co. Inc.	2.98%

Total investments: 500



Are there any guarantees?

This fund is being offered under an insurance contract. It comes with guarantees that may protect your investment if the markets go down. The MER includes a separate insurance fee that is charged for the guarantees. For details, please refer to the Information Folder and Contract.

How has the fund performed?

This section tells you how the fund has performed over the past 10 years for a contractholder who has chosen InvestmentPlus Series. Returns are after the MER has been deducted.

It's important to note that this doesn't tell you how the fund will perform in the future.

Also, your actual return will depend on the guarantee option and sales charge option you choose and on your personal tax situation.

Average return

A person who invested \$1,000 in the fund and chose the InvestmentPlus Series 10 years ago has \$1,917.72 on December 31, 2022. This works out to an average of 6.73% per year.

Year-by-year returns Any values close to zero may not be visible.

This chart shows how the fund has performed in each of the past 10 years for a contractholder who chose the InvestmentPlus Series. In the last 10 years the fund was up in value 8 years and down in value 2 years.



For illustration purposes only. Actual segregated fund performance could be expected to vary and will depend on the guarantee option you choose.

How risky is it?

The value of your investments can go down. Please see the Information Folder for further details.



Who is this fund for?

The following tables show the fees and expenses you could pay to invest in or sell units of the fund, and will depend on the guarantee option and sales charge option you choose. The ongoing fees and expenses are different for each guarantee option.

1. Sales Charges

Sales charge option	What you pay		How it works
Front End Sales Charge	Up to 5.0% of the amount you invest		You and your advisor decide on the rate The initial sales charge is deducted from the amount you invest. It is paid as a commission
Deferred Sales Charge (DSC) *	If you sell within: 1 year of buying 2 years of buying 3 years of buying 4 years of buying 5 years of buying 6 years of buying 7 years of buying After 7 years	% 5.50 5.00 5.00 4.00 4.00 3.00 2.00 0.00	The sales charge is deducted from the amount you sell You can sell up to 10% (20% for RRIF tax types) of your units each year without paying a sales charge You can switch to units of other funds within the same guarantee option and sales charge option without paying any sales charge. The sales charge schedule will be based on the date you invest in your first fund Any sales charge you pay goes to Manulife
Low Load Sales Charge *	If you sell within: 1 year of buying 2 years of buying 3 years of buying After 3 years	% 2.50 2.00 1.50 0.00	
No Load Sales Charge	There are no charges to you.		When you invest, Manulife pays a commission of up to 3.0%. Your servicing advisor may have to return a portion of the commission to Manulife if you sell units within the first 2 or 4 years from deposit, depending on the applicable chargeback schedule.

^{*} Back-end and low-load sales charge options no longer allow new deposits, subsequent deposits, new or existing PACs or switches in from other sales charge options. Switches within the same sales charge option are permitted. Existing investments in these sales charge options will remain invested and the existing sales charge schedule will apply to any withdrawals.

2. Ongoing Fund Expenses

The management expense ratio (MER) includes the management fee and operating expenses of the fund and, if applicable, any underlying fund(s). The MER includes the insurance cost for the guarantee. You don't pay these expenses directly. MERs and guarantee fees affect you because they reduce the return you get on your investment. For details about how the guarantees work, see your Information Folder and Contract.

Guarantee option	MER (Annual rate as a % of	Management fee	Fund fee
	the fund value)	(%)	rate (%)
InvestmentPlus	2.60	1.80	_

Trailing commission

Manulife pays a trailing commission of up to 1.00% of the value of your investments each year for as long as you own the fund. It is for the services and advice your advisor provides to you. The trailing commission is paid out of the management fee. You don't pay these expenses directly. The rate depends on the sales charge option you choose.

3. Other Fees

Trading Fees apply to all guarantee options and sales charge options and are paid to Manulife.

Fee	What you pay		
Frequent Trading Fee 2% of the value of units you trade for switches exceeding 5 per year.			
Early Withdrawal Fee 2% of the value of units you sell or transfer within 90 days of buying them.			

What if I change my mind?

You can change your mind about your investment in a fund within two business days of the earlier of the date you received confirmation or five business days after it is mailed. You can also change your mind about subsequent transactions you make under the contract within two business days of the earlier of the date you received confirmation or five business days after it is mailed. In this case, the right to cancel only applies to the new transaction.

Unless otherwise noted, the investment objective of the underlying fund is the same or substantially similar as the segregated fund objective. Refer to the underlying fund Prospectus and/or the Investment Policy Statement (IPS) for the complete objective and strategy of the underlying fund.

Objective: The Fund seeks to provide a combination of income and capital appreciation by investing primarily in a diversified portfolio of dividend paying equity securities and fixed income securities.

Strategy: This Fund will invest in units of the underlying mutual fund or a substantially similar fund.

Information specific to Elite and F-Class sales charge options

Elite (available only to GIF Select InvestmentPlus contracts opened on or before October 3, 2014)

This section shows the information specific to the Elite sales charge option of this fund. When investing a minimum of \$1 million dollars you may qualify for Elite pricing which offers a lower management expense ratio than other sales charge options in the same product.

What you pay

- For the Elite front-end sales charge option, you pay up to 3.0% of the amount you invest.
- For the Elite back-end and Elite low-load sales charge options, refer to the sales charge table on page 2 for details.
- These are separate fees in addition to the MER.

Guarantee option	Minimum investment (\$)	MER (%)	Management fee (%)	Net asset value per unit (\$)	Units outstanding
InvestmentPlus	1,000,000	1.82	1.08	21.4185	265,187

F-Class

This section shows the information specific to the F-Class sales charge option of this fund. Funds in the F-Class sales charge option are available for investors who have feebased or wrap accounts with their dealer.

What you pay

- Sales charges are generally negotiated between you and your dealer
- Collection of these fees will occur within the dealer account and not from the contract
- These are separate fees in addition to the MER

Guarantee option	Minimum investment (\$)	MER (%)	Management fee (%)	Net asset value per unit (\$)	Units outstanding
InvestmentPlus	2,500	1.53	1.06	22.0103	7,435

For more information

This summary may not contain all the information you need. Please read the Information Folder and Contract or you may contact us at:

Manulife

500 King Street North, Waterloo ON N2J4C6 www.manulifeim.ca Canada, Outside of Quebec 1-888-790-4387 Quebec & French Business 1-800-355-6776

Manulife Strategic Dividend Bundle GIF Select

Effective June 1, 2023 or thereabout, the deferred and low load sales charge options, where offered, will no longer be available for purchase and subsequent deposit.

Quick Facts

Date Fund Available: August 2015 Underlying Fund Manager: Manulife Investment Management Limited Total Fund Value: \$532,700,624

Date Fund Created: August 2015 Total Units Outstanding: 38,146,008 Portfolio Turnover Rate: 5.08%

Guarantee option	Minimum investment (\$)	MER (%)	Management fee (%)	Net asset value per unit (\$)	Units outstanding
InvestmentPlus	2,500	2.58	1.63	14.0165	32,542,188

Contracts opened on or after October 28, 2013 will not have access to funds in the IncomePlus Series unless it is a sale resulting from a transfer from an existing contract that holds the IncomePlus Series. EstatePlus Series is only available to clients with GIF Select contracts opened on or before May 13, 2016. For information on Elite and F-Class sales charge options, refer to page 3.

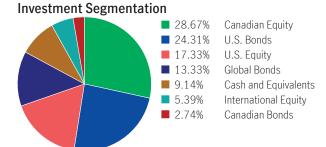
What does the fund invest in?

This segregated fund has a "fund-of-fund" structure and invests into the Manulife Strategic Dividend Bundle. The underlying mutual fund trusts hold primarily Canadian and foreign equities as well as fixed income investments.

Top 10 investments (of the underlying fund)

Total	100.17%
Manulife Global Unconstrained Bond Fund	10.00%
Manulife Dividend Income Plus Fund	20.04%
Manulife Strategic Income Fund	30.05%
Manulife Dividend Income Fund	40.09%

Total investments: 4



Are there any guarantees?

This fund is being offered under an insurance contract. It comes with guarantees that may protect your investment if the markets go down. The MER includes a separate insurance fee that is charged for the guarantees. For details, please refer to the Information Folder and Contract.

How has the fund performed?

This section tells you how the fund has performed over the past 7 years for a contractholder who has chosen InvestmentPlus Series. Returns are after the MER has been deducted.

It's important to note that this doesn't tell you how the fund will perform in the future. Also, your actual return will depend on the guarantee option and sales charge option

Also, your actual return will depend on the guarantee option and sales ch you choose and on your personal tax situation.

Average return

A person who invested \$1,000 in the fund and chose the InvestmentPlus Series on August 24, 2015 has \$1,401.83 on December 31, 2022. This works out to an average of 4.70% per year.

Year-by-year returns Any values close to zero may not be visible.

This chart shows how the fund has performed in each of the past 7 years for a contractholder who chose the InvestmentPlus Series. In the last 7 years the fund was up in value 5 years and down in value 2 years.



For illustration purposes only. Actual segregated fund performance could be expected to vary and will depend on the guarantee option you choose.

How risky is it?

The value of your investments can go down. Please see the Information Folder for further details.



Who is this fund for?

The following tables show the fees and expenses you could pay to invest in or sell units of the fund, and will depend on the guarantee option and sales charge option you choose. The ongoing fees and expenses are different for each guarantee option.

1. Sales Charges

Sales charge option	What you pay		How it works
Front End Sales Charge	Up to 5.0% of the amount you invest		You and your advisor decide on the rate The initial sales charge is deducted from the amount you invest. It is paid as a commission
Deferred Sales Charge (DSC) *	If you sell within: 1 year of buying 2 years of buying 3 years of buying 4 years of buying 5 years of buying 6 years of buying 7 years of buying After 7 years	% 5.50 5.00 5.00 4.00 4.00 3.00 2.00 0.00	The sales charge is deducted from the amount you sell You can sell up to 10% (20% for RRIF tax types) of your units each year without paying a sales charge You can switch to units of other funds within the same guarantee option and sales charge option without paying any sales charge. The sales charge schedule will be based on the date you invest in your first fund Any sales charge you pay goes to Manulife
Low Load Sales Charge *	If you sell within: 1 year of buying 2 years of buying 3 years of buying After 3 years	% 2.50 2.00 1.50 0.00	
No Load Sales Charge	There are no charges to you.		When you invest, Manulife pays a commission of up to 3.0%. Your servicing advisor may have to return a portion of the commission to Manulife if you sell units within the first 2 or 4 years from deposit, depending on the applicable chargeback schedule.

^{*} Back-end and low-load sales charge options no longer allow new deposits, subsequent deposits, new or existing PACs or switches in from other sales charge options. Switches within the same sales charge option are permitted. Existing investments in these sales charge options will remain invested and the existing sales charge schedule will apply to any withdrawals.

2. Ongoing Fund Expenses

The management expense ratio (MER) includes the management fee and operating expenses of the fund and, if applicable, any underlying fund(s). The MER includes the insurance cost for the guarantee. You don't pay these expenses directly. MERs and guarantee fees affect you because they reduce the return you get on your investment. For details about how the guarantees work, see your Information Folder and Contract.

Guarantee option	MER (Annual rate as a % of	Management fee	Fund fee
	the fund value)	(%)	rate (%)
InvestmentPlus	2.58	1.63	_

Trailing commission

Manulife pays a trailing commission of up to 1.00% of the value of your investments each year for as long as you own the fund. It is for the services and advice your advisor provides to you. The trailing commission is paid out of the management fee. You don't pay these expenses directly. The rate depends on the sales charge option you choose.

3. Other Fees

Trading Fees apply to all guarantee options and sales charge options and are paid to Manulife.

Fee	What you pay		
Frequent Trading Fee 2% of the value of units you trade for switches exceeding 5 per year.			
Early Withdrawal Fee 2% of the value of units you sell or transfer within 90 days of buying them.			

What if I change my mind?

You can change your mind about your investment in a fund within two business days of the earlier of the date you received confirmation or five business days after it is mailed. You can also change your mind about subsequent transactions you make under the contract within two business days of the earlier of the date you received confirmation or five business days after it is mailed. In this case, the right to cancel only applies to the new transaction.

Unless otherwise noted, the investment objective of the underlying fund is the same or substantially similar as the segregated fund objective. Refer to the underlying fund Prospectus and/or the Investment Policy Statement (IPS) for the complete objective and strategy of the underlying fund.

Objective: This Balanced Fund seeks to provide a combination of income and capital appreciation. The Fund seeks to accomplish its objective by investing primarily in securities of other mutual funds to gain exposure to Canadian and foreign equity and fixed income securities.

Strategy: This Fund will invest in units of the underlying mutual fund or a substantially similar fund.

Information specific to Elite and F-Class sales charge options

Elite (available only to GIF Select InvestmentPlus contracts opened on or before October 3, 2014)

This section shows the information specific to the Elite sales charge option of this fund. When investing a minimum of \$1 million dollars you may qualify for Elite pricing which offers a lower management expense ratio than other sales charge options in the same product.

What you pay

- For the Elite front-end sales charge option, you pay up to 3.0% of the amount you invest.
- For the Elite back-end and Elite low-load sales charge options, refer to the sales charge table on page 2 for details.
- These are separate fees in addition to the MER.

Guarantee option	Minimum investment (\$)	MER (%)	Management fee (%)	Net asset value per unit (\$)	Units outstanding
InvestmentPlus	1,000,000	1.75	0.95	14.8868	306,356

F-Class

This section shows the information specific to the F-Class sales charge option of this fund. Funds in the F-Class sales charge option are available for investors who have feebased or wrap accounts with their dealer.

What you pay

- Sales charges are generally negotiated between you and your dealer
- Collection of these fees will occur within the dealer account and not from the contract
- These are separate fees in addition to the MER

Guarantee option	Minimum investment (\$)	MER (%)	Management fee (%)	Net asset value per unit (\$)	Units outstanding
InvestmentPlus	2,500	1.48	0.72	15.1597	181,195

For more information

This summary may not contain all the information you need. Please read the Information Folder and Contract or you may contact us at:

Manulife

500 King Street North, Waterloo ON N2J4C6 www.manulifeim.ca

Canada, Outside of Quebec 1-888-790-4387 Quebec & French Business 1-800-355-6776

Manulife U.S. Monthly High Income GIF Select

Effective June 1, 2023 or thereabout, the deferred and low load sales charge options, where offered, will no longer be available for purchase and subsequent deposit.

Ouick Facts

Date Fund Available: April 2014 Underlying Fund Manager: Manulife Investment Management Limited Total Fund Value: \$1,624,248,726

Date Fund Created: April 2014 Total Units Outstanding: 103,525,825 Portfolio Turnover Rate: 4.14%

Guarantee option	Minimum investment (\$)	MER (%)	Management fee (%)	Net asset value per unit (\$)	Units outstanding
InvestmentPlus	2,500	2.66	1.73	16.4722	38,141,070
IncomePlus	25,000	2.64	1.76	15.6483	829,836
EstatePlus	10,000	2.63	1.76	15.6489	1,507,646

Contracts opened on or after October 28, 2013 will not have access to funds in the IncomePlus Series unless it is a sale resulting from a transfer from an existing contract that holds the IncomePlus Series. EstatePlus Series is only available to clients with GIF Select contracts opened on or before May 13, 2016. For information on Elite and F-Class sales charge options, refer to page 3.

What does the fund invest in?

This segregated fund has a "fund-of-fund" structure and invests into the Manulife U.S. Monthly High Income Fund. The underlying mutual fund trust holds primarily U.S. equities and U.S. fixed income investments.

Top 10 investments (of the underlying fund)

United States Treasury Note, 3%, 8/15/2052	3.98%
Federal Home Loan Banks, 1/10/2023	3.77%
Cadence Design Systems Inc.	1.72%
United States Treasury Note, 4.13%, 11/15/2032	1.69%
Danaher Corp.	1.68%
Thermo Fisher Scientific Inc.	1.68%
Roper Technologies Inc.	1.67%
Cintas Corp.	1.60%
Home Depot Inc.	1.59%
United States Treasury Note, 3.38%, 8/15/2042	1.58%
Total	20.96%

Total investments: 1017

Investment Segmentation 56.16% U.S. Bonds 28.48% U.S. Equity 7.14% Cash and Equivalents 3.99% Global Bonds 2.10% International Equity 1.07% Canadian Equity 0.64% Canadian Bonds 0.61% Other

Are there any guarantees?

This fund is being offered under an insurance contract. It comes with guarantees that may protect your investment if the markets go down. The MER includes a separate insurance fee that is charged for the guarantees. For details, please refer to the Information Folder and Contract.

How has the fund performed?

This section tells you how the fund has performed over the past 8 years for a contractholder who has chosen InvestmentPlus Series. Returns are after the MER has been deducted.

It's important to note that this doesn't tell you how the fund will perform in the future. Also, your actual return will depend on the guarantee option and sales charge option you choose and on your personal tax situation.

Average return

A person who invested \$1,000 in the fund and chose the InvestmentPlus Series on April 7, 2014 has \$1,647.48 on December 31, 2022. This works out to an average of 5.88% per year.

Year-by-year returns Any values close to zero may not be visible.

This chart shows how the fund has performed in each of the past 8 years for a contractholder who chose the InvestmentPlus Series. In the last 8 years the fund was up in value 6 years and down in value 2 years.



For illustration purposes only. Actual segregated fund performance could be expected to vary and will depend on the guarantee option you choose.

How risky is it?

The value of your investments can go down. Please see the Information Folder for further details.



Who is this fund for?

This fund may be right for a person seeking a balance of growth and interest income and who is comfortable with the ups and downs of the equity and bond markets.

The following tables show the fees and expenses you could pay to invest in or sell units of the fund, and will depend on the guarantee option and sales charge option you choose. The ongoing fees and expenses are different for each guarantee option.

1. Sales Charges

Sales charge option	What you pay		How it works
Front End Sales Charge	Up to 5.0% of the amount you invest		You and your advisor decide on the rate The initial sales charge is deducted from the amount you invest. It is paid as a commission
Deferred Sales Charge (DSC) *	If you sell within: 1 year of buying 2 years of buying 3 years of buying 4 years of buying 5 years of buying 6 years of buying 7 years of buying After 7 years	% 5.50 5.00 5.00 4.00 4.00 3.00 2.00 0.00	The sales charge is deducted from the amount you sell You can sell up to 10% (20% for RRIF tax types) of your units each year without paying a sales charge You can switch to units of other funds within the same guarantee option and sales charge option without paying any sales charge. The sales charge schedule will be based on the date you invest in your first fund Any sales charge you pay goes to Manulife
Low Load Sales Charge *	If you sell within: 1 year of buying 2 years of buying 3 years of buying After 3 years	% 2.50 2.00 1.50 0.00	
No Load Sales Charge	There are no charges to you.		When you invest, Manulife pays a commission of up to 3.0%. Your servicing advisor may have to return a portion of the commission to Manulife if you sell units within the first 2 or 4 years from deposit, depending on the applicable chargeback schedule.

^{*} Back-end and low-load sales charge options no longer allow new deposits, subsequent deposits, new or existing PACs or switches in from other sales charge options. Switches within the same sales charge option are permitted. Existing investments in these sales charge options will remain invested and the existing sales charge schedule will apply to any withdrawals.

2. Ongoing Fund Expenses

The management expense ratio (MER) includes the management fee and operating expenses of the fund and, if applicable, any underlying fund(s). The MER includes the insurance cost for the guarantee. You don't pay these expenses directly. Additional fees will apply to the IncomePlus and EstatePlus guarantee options and are paid out of the contract each year. The fund fee rate for this fund is a Level 4. MERs and guarantee fees affect you because they reduce the return you get on your investment. For details about how the guarantees work, see your Information Folder and Contract.

Guarantee option	MER (Annual rate as a % of the fund value)	Management fee (%)	Fund fee rate (%)
InvestmentPlus	2.66	1.73	_
IncomePlus	2.64	1.76	1.15
EstatePlus	2.63	1.76	0.55

Trailing commission

Manulife pays a trailing commission of up to 1.00% of the value of your investments each year for as long as you own the fund. It is for the services and advice your advisor provides to you. The trailing commission is paid out of the management fee. You don't pay these expenses directly. The rate depends on the sales charge option you choose.

3. Other Fees

Trading Fees apply to all guarantee options and sales charge options and are paid to Manulife.

Fee What you pay		
Frequent Trading Fee 2% of the value of units you trade for switches exceeding 5 per year.		
Early Withdrawal Fee 2% of the value of units you sell or transfer within 90 days of buying them.		
Small Policy Fee \$100 annual fee is applied to IncomePlus with a GWB Benefit Base that is below the initial deposit minimum. It is also applied to EstatePlu Benefit Guarantee that is below the initial deposit minimum.		

What if I change my mind?

You can change your mind about your investment in a fund within two business days of the earlier of the date you received confirmation or five business days after it is mailed. You can also change your mind about subsequent transactions you make under the contract within two business days of the earlier of the date you received confirmation or five business days after it is mailed. In this case, the right to cancel only applies to the new transaction.

Unless otherwise noted, the investment objective of the underlying fund is the same or substantially similar as the segregated fund objective. Refer to the underlying fund Prospectus and/or the Investment Policy Statement (IPS) for the complete objective and strategy of the underlying fund.

Objective: This Balanced Fund seeks to provide a combination of income and capital appreciation by investing primarily in a diversified portfolio of U.S. dividend paying and other equity securities as well as fixed income securities.

Strategy: This Fund will invest in units of the underlying mutual fund or a substantially similar fund.

Information specific to Elite and F-Class sales charge options

Elite (available only to GIF Select InvestmentPlus contracts opened on or before October 3, 2014)

This section shows the information specific to the Elite sales charge option of this fund. When investing a minimum of \$1 million dollars you may qualify for Elite pricing which offers a lower management expense ratio than other sales charge options in the same product.

What you pay

- For the Elite front-end sales charge option, you pay up to 3.0% of the amount you invest.
- For the Elite back-end and Elite low-load sales charge options, refer to the sales charge table on page 2 for details.
- These are separate fees in addition to the MER.

Guarantee option	Minimum investment (\$)	MER (%)	Management fee (%)	Net asset value per unit (\$)	Units outstanding
InvestmentPlus	1,000,000	1.97	1.09	17.4546	318,636
IncomePlus	1,000,000	1.99	1.13	16.6958	10
EstatePlus	1,000,000	1.98	1.13	16.5222	108,801

F-Class

This section shows the information specific to the F-Class sales charge option of this fund. Funds in the F-Class sales charge option are available for investors who have feebased or wrap accounts with their dealer.

What you pay

- Sales charges are generally negotiated between you and your dealer
- Collection of these fees will occur within the dealer account and not from the contract
- These are separate fees in addition to the MER

Guarantee option	Minimum investment (\$)	MER (%)	Management fee (%)	Net asset value per unit (\$)	Units outstanding
InvestmentPlus	2,500	1.60	0.82	17.8578	22,312
IncomePlus	25,000	1.59	0.82	17.4849	10
EstatePlus	10,000	1.50	0.82	17.1464	28,360

For more information

This summary may not contain all the information you need. Please read the Information Folder and Contract or you may contact us at:

Manulife

500 King Street North, Waterloo ON N2J4C6 www.manulifeim.ca Canada, Outside of Quebec 1-888-790-4387 Quebec & French Business 1-800-355-6776

Manulife Diversified Investment GIF Select

Effective June 1, 2023 or thereabout, the deferred and low load sales charge options, where offered, will no longer be available for purchase and subsequent deposit.

Quick Facts

Date Fund Available: October 2009Underlying Fund Manager: Manulife Investment Management LimitedTotal Fund Value: \$577,996,043Date Fund Created: July 2008Total Units Outstanding: 27,226,453Portfolio Turnover Rate: 3.87%

,		0 ,			
Guarantee option	Minimum investment (\$)	MER (%)	Management fee (%)	Net asset value per unit (\$)	Units outstanding
InvestmentPlus	2,500	2.63	1.83	21.5246	1,190,031
IncomePlus	25,000	2.71	1.90	17.4874	166,160
EstatePlus	10,000	2.73	1.90	21.3463	303,846

Contracts opened on or after October 28, 2013 will not have access to funds in the IncomePlus Series unless it is a sale resulting from a transfer from an existing contract that holds the IncomePlus Series. EstatePlus Series is only available to clients with GIF Select contracts opened on or before May 13, 2016. For information on Elite and F-Class sales charge options, refer to page 3.

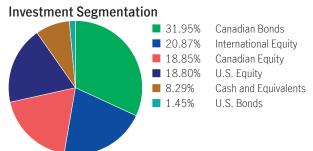
What does the fund invest in?

This segregated fund has a "fund-of-fund" structure and invests into the Manulife Diversified Investment Fund. The underlying mutual fund trust holds primarily foreign equities and Canadian fixed income investments.

Top 10 investments (of the underlying fund)

p =	
Canada Housing Trust No.1, 1.95%, 12/15/2025	4.26%
Gov. of Canada Treasury Bill, 5/25/2023	3.40%
Gov. of Canada Treasury Bill, 3/2/2023	1.73%
Gov. of Canada Treasury Bill, 3/30/2023	1.68%
Province of Ontario, 4.65%, 6/2/2041	1.48%
Province of Quebec, 1.5%, 9/1/2031	1.38%
Province of Quebec, 3.1%, 12/1/2051	1.19%
Gov. of Canada, 3.5%, 12/1/2045	1.17%
Province of Ontario, 4.6%, 6/2/2039	0.99%
Bank of Nova Scotia (The), 2.95%, 3/8/2027	0.99%
Total	18.26%

Total investments: 348



Are there any guarantees?

This fund is being offered under an insurance contract. It comes with guarantees that may protect your investment if the markets go down. The MER includes a separate insurance fee that is charged for the guarantees. For details, please refer to the Information Folder and Contract.

How has the fund performed?

This section tells you how the fund has performed over the past 10 years for a contractholder who has chosen InvestmentPlus Series. Returns are after the MER has been deducted.

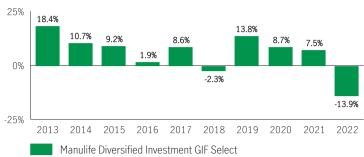
It's important to note that this doesn't tell you how the fund will perform in the future. Also, your actual return will depend on the guarantee option and sales charge option you choose and on your personal tax situation.

Average return

A person who invested \$1,000 in the fund and chose the InvestmentPlus Series 10 years ago has \$1,771.08 on December 31, 2022. This works out to an average of 5.88% per year.

Year-by-year returns Any values close to zero may not be visible.

This chart shows how the fund has performed in each of the past 10 years for a contractholder who chose the InvestmentPlus Series. In the last 10 years the fund was up in value 8 years and down in value 2 years.



For illustration purposes only. Actual segregated fund performance could be expected to vary and will depend on the guarantee option you choose.

How risky is it?

The value of your investments can go down. Please see the Information Folder for further details.



Who is this fund for?

This fund may be right for a person seeking a balance of growth and interest income and who is comfortable with the ups and downs of the equity and bond markets.

The following tables show the fees and expenses you could pay to invest in or sell units of the fund, and will depend on the guarantee option and sales charge option you choose. The ongoing fees and expenses are different for each guarantee option.

1. Sales Charges

Sales charge option	What you pay		How it works
Front End Sales Charge	Up to 5.0% of the amount you invest		You and your advisor decide on the rate The initial sales charge is deducted from the amount you invest. It is paid as a commission
Deferred Sales Charge (DSC) *	If you sell within: 1 year of buying 2 years of buying 3 years of buying 4 years of buying 5 years of buying 6 years of buying 7 years of buying After 7 years	% 5.50 5.00 5.00 4.00 4.00 3.00 2.00 0.00	The sales charge is deducted from the amount you sell You can sell up to 10% (20% for RRIF tax types) of your units each year without paying a sales charge You can switch to units of other funds within the same guarantee option and sales charge option without paying any sales charge. The sales charge schedule will be based on the date you invest in your first fund Any sales charge you pay goes to Manulife
Low Load Sales Charge *	If you sell within: 1 year of buying 2 years of buying 3 years of buying After 3 years	% 2.50 2.00 1.50 0.00	

^{*} Back-end and low-load sales charge options no longer allow new deposits, subsequent deposits, new or existing PACs or switches in from other sales charge options. Switches within the same sales charge option are permitted. Existing investments in these sales charge options will remain invested and the existing sales charge schedule will apply to any withdrawals.

2. Ongoing Fund Expenses

The management expense ratio (MER) includes the management fee and operating expenses of the fund and, if applicable, any underlying fund(s). The MER includes the insurance cost for the guarantee. You don't pay these expenses directly. Additional fees will apply to the IncomePlus and EstatePlus guarantee options and are paid out of the contract each year. The fund fee rate for this fund is a Level 4. MERs and guarantee fees affect you because they reduce the return you get on your investment. For details about how the guarantees work, see your Information Folder and Contract.

Guarantee option	MER (Annual rate as a % of the fund value)	Management fee (%)	Fund fee rate (%)
InvestmentPlus	2.63	1.83	_
IncomePlus	2.71	1.90	1.15
EstatePlus	2.73	1.90	0.55

Trailing commission

Manulife pays a trailing commission of up to 1.00% of the value of your investments each year for as long as you own the fund. It is for the services and advice your advisor provides to you. The trailing commission is paid out of the management fee. You don't pay these expenses directly. The rate depends on the sales charge option you choose.

3. Other Fees

Trading Fees apply to all guarantee options and sales charge options and are paid to Manulife.

Fee	What you pay					
Frequent Trading Fee 2% of the value of units you trade for switches exceeding 5 per year.						
Early Withdrawal Fee 2% of the value of units you sell or transfer within 90 days of buying them.						
Small Policy Fee	\$100 annual fee is applied to IncomePlus with a GWB Benefit Base that is below the initial deposit minimum. It is also applied to EstatePlus with a Death Benefit Guarantee that is below the initial deposit minimum.					

What if I change my mind?

You can change your mind about your investment in a fund within two business days of the earlier of the date you received confirmation or five business days after it is mailed. You can also change your mind about subsequent transactions you make under the contract within two business days of the earlier of the date you received confirmation or five business days after it is mailed. In this case, the right to cancel only applies to the new transaction.

Unless otherwise noted, the investment objective of the underlying fund is the same or substantially similar as the segregated fund objective. Refer to the underlying fund Prospectus and/or the Investment Policy Statement (IPS) for the complete objective and strategy of the underlying fund.

Objective: This Balanced Fund aims to achieve long-term growth. The Fund invests for high long-term, after-tax rates of return. The portfolio sub-advisor intends to achieve this objective by investing in a diversified mix of common shares, preferred shares, treasury bills, short-term notes, debentures and bonds. The Fund may also invest up to all of its assets in other Manulife funds.

Strategy: This Fund will invest in units of the underlying mutual fund or a substantially similar fund.

Information specific to Elite and F-Class sales charge options

Elite (available only to GIF Select InvestmentPlus contracts opened on or before October 3, 2014)

This section shows the information specific to the Elite sales charge option of this fund. When investing a minimum of \$1 million dollars you may qualify for Elite pricing which offers a lower management expense ratio than other sales charge options in the same product.

What you pay

- For the Elite front-end sales charge option, you pay up to 3.0% of the amount you invest.
- For the Elite back-end and Elite low-load sales charge options, refer to the sales charge table on page 2 for details.
- These are separate fees in addition to the MER.

Guarantee option	Minimum investment (\$)	MER (%)	Management fee (%)	Net asset value per unit (\$)	Units outstanding
InvestmentPlus	1,000,000	1.79	1.13	23.9686	90,975
IncomePlus	1,000,000	1.99	1.19	19.0546	10
EstatePlus	1,000,000	1.94	1.19	23.7304	45,015

F-Class

This section shows the information specific to the F-Class sales charge option of this fund. Funds in the F-Class sales charge option are available for investors who have feebased or wrap accounts with their dealer.

What you pay

- Sales charges are generally negotiated between you and your dealer
- Collection of these fees will occur within the dealer account and not from the contract
- These are separate fees in addition to the MER

Guarantee option	Minimum investment (\$)	MER (%)	Management fee (%)	Net asset value per unit (\$)	Units outstanding
InvestmentPlus	2,500	1.57	1.06	22.5177	10
IncomePlus	25,000	1.57	1.06	19.8514	10
EstatePlus	10,000	1.57	1.06	22.6050	8

For more information

This summary may not contain all the information you need. Please read the Information Folder and Contract or you may contact us at:

Manulife

500 King Street North, Waterloo ON N2J4C6 www.manulifeim.ca Canada, Outside of Quebec 1-888-790-4387

Quebec & French Business 1-800-355-6776

Manulife Fidelity Disciplined Equity Bundle GIF Select

Effective June 1, 2023 or thereabout, the deferred and low load sales charge options, where offered, will no longer be available for purchase and subsequent deposit.

Ouick Facts

Date Fund Available: October 2009Fund Manager: ManulifeTotal Fund Value: \$215,284,360Date Fund Created: July 2008Total Units Outstanding: 11,567,347Portfolio Turnover Rate: 11.83%

Guarantee option	Minimum investment (\$)	MER (%)	Management fee (%)	Net asset value per unit (\$)	Units outstanding
InvestmentPlus	2,500	2.92	1.89	19.9063	511,024
IncomePlus	25,000	2.96	1.89	17.4973	331,490
EstatePlus	10,000	2.92	1.89	19.9063	227,396

Contracts opened on or after October 28, 2013 will not have access to funds in the IncomePlus Series unless it is a sale resulting from a transfer from an existing contract that holds the IncomePlus Series. EstatePlus Series is only available to clients with GIF Select contracts opened on or before May 13, 2016. For information on Elite and F-Class sales charge options, refer to page 3.

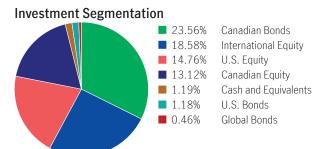
What does the fund invest in?

This segregated fund has a "fund-of-fund" structure that invests into a basket of funds which includes, but is not limited to, mutual funds. The underlying funds hold primarily foreign equities and Canadian fixed income investments.

Top 10 investments

Total	100.29%
Fidelity Canadian Disciplined Equity Fund	19.72%
Fidelity Canadian Bond Fund	30.29%
Fidelity Global Disciplined Equity® Fund	50.28%

Total investments: 3



Are there any guarantees?

This fund is being offered under an insurance contract. It comes with guarantees that may protect your investment if the markets go down. The MER includes a separate insurance fee that is charged for the guarantees. For details, please refer to the Information Folder and Contract.

How has the fund performed?

This section tells you how the fund has performed over the past 10 years for a contractholder who has chosen InvestmentPlus Series. Returns are after the MER has been deducted.

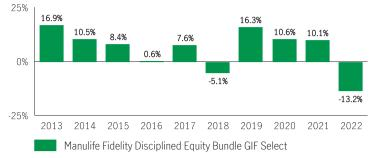
It's important to note that this doesn't tell you how the fund will perform in the future. Also, your actual return will depend on the guarantee option and sales charge option you choose and on your personal tax situation.

Average return

A person who invested \$1,000 in the fund and chose the InvestmentPlus Series 10 years ago has \$1,769.14 on December 31, 2022. This works out to an average of 5.87% per year.

Year-by-year returns Any values close to zero may not be visible.

This chart shows how the fund has performed in each of the past 10 years for a contractholder who chose the InvestmentPlus Series. In the last 10 years the fund was up in value 8 years and down in value 2 years.



For illustration purposes only. Actual segregated fund performance could be expected to vary and will depend on the guarantee option you choose.

How risky is it?

The value of your investments can go down. Please see the Information Folder for further details.



Who is this fund for?

This fund may be right for a person seeking a balance of growth and interest income and who is comfortable with the ups and downs of the equity and bond markets.

The following tables show the fees and expenses you could pay to invest in or sell units of the fund, and will depend on the guarantee option and sales charge option you choose. The ongoing fees and expenses are different for each guarantee option.

1. Sales Charges

Sales charge option	What you pay		How it works
Front End Sales Charge	Up to 5.0% of the amount you invest		You and your advisor decide on the rate The initial sales charge is deducted from the amount you invest. It is paid as a commission
Deferred Sales Charge (DSC) *	If you sell within: 1 year of buying 2 years of buying 3 years of buying 4 years of buying 5 years of buying 6 years of buying 7 years of buying After 7 years	% 5.50 5.00 5.00 4.00 4.00 3.00 2.00 0.00	The sales charge is deducted from the amount you sell You can sell up to 10% (20% for RRIF tax types) of your units each year without paying a sales charge You can switch to units of other funds within the same guarantee option and sales charge option without paying any sales charge. The sales charge schedule will be based on the date you invest in your first fund Any sales charge you pay goes to Manulife
Low Load Sales Charge *	If you sell within: 1 year of buying 2 years of buying 3 years of buying After 3 years	% 2.50 2.00 1.50 0.00	
No Load Sales Charge	There are no charges to you.		When you invest, Manulife pays a commission of up to 3.0%. Your servicing advisor may have to return a portion of the commission to Manulife if you sell units within the first 2 or 4 years from deposit, depending on the applicable chargeback schedule.

^{*} Back-end and low-load sales charge options no longer allow new deposits, subsequent deposits, new or existing PACs or switches in from other sales charge options. Switches within the same sales charge option are permitted. Existing investments in these sales charge options will remain invested and the existing sales charge schedule will apply to any withdrawals.

2. Ongoing Fund Expenses

The management expense ratio (MER) includes the management fee and operating expenses of the fund and, if applicable, any underlying fund(s). The MER includes the insurance cost for the guarantee. You don't pay these expenses directly. Additional fees will apply to the IncomePlus and EstatePlus guarantee options and are paid out of the contract each year. The fund fee rate for this fund is a Level 4. MERs and guarantee fees affect you because they reduce the return you get on your investment. For details about how the guarantees work, see your Information Folder and Contract.

Guarantee option	MER (Annual rate as a % of the fund value)	Management fee (%)	Fund fee rate (%)
InvestmentPlus	2.92	1.89	_
IncomePlus	2.96	1.89	1.15
EstatePlus	2.92	1.89	0.55

Trailing commission

Manulife pays a trailing commission of up to 1.00% of the value of your investments each year for as long as you own the fund. It is for the services and advice your advisor provides to you. The trailing commission is paid out of the management fee. You don't pay these expenses directly. The rate depends on the sales charge option you choose.

3. Other Fees

Trading Fees apply to all guarantee options and sales charge options and are paid to Manulife.

Fee	What you pay				
Frequent Trading Fee 2% of the value of units you trade for switches exceeding 5 per year.					
Early Withdrawal Fee	2% of the value of units you sell or transfer within 90 days of buying them.				
Small Policy Fee	\$100 annual fee is applied to IncomePlus with a GWB Benefit Base that is below the initial deposit minimum. It is also applied to EstatePlus with a Death Benefit Guarantee that is below the initial deposit minimum.				

What if I change my mind?

You can change your mind about your investment in a fund within two business days of the earlier of the date you received confirmation or five business days after it is mailed. You can also change your mind about subsequent transactions you make under the contract within two business days of the earlier of the date you received confirmation or five business days after it is mailed. In this case, the right to cancel only applies to the new transaction.

Objective: The bundle is an investment solution that incorporates components from three Fidelity Mutual Funds including a global equity fund, a Canadian equity fund, and a fixed income fund. Typically, this fund will maintain an asset mix of approximately 20% fixed income investments and 80% equities.

Strategy: This fund will invest in units of multiple underlying funds. The strategy for this fund is available through the Investment Policy Statement (IPS).

Information specific to Elite and F-Class sales charge options

Elite (available only to GIF Select InvestmentPlus contracts opened on or before October 3, 2014)

This section shows the information specific to the Elite sales charge option of this fund. When investing a minimum of \$1 million dollars you may qualify for Elite pricing which offers a lower management expense ratio than other sales charge options in the same product.

What you pay

- For the Elite front-end sales charge option, you pay up to 3.0% of the amount you invest.
- For the Elite back-end and Elite low-load sales charge options, refer to the sales charge table on page 2 for details.
- These are separate fees in addition to the MER.

Guarantee option	Minimum investment (\$)	MER (%)	Management fee (%)	Net asset value per unit (\$)	Units outstanding
InvestmentPlus	1,000,000	2.17	1.27	21.8472	10
IncomePlus	1,000,000	2.26	1.27	18.8509	10
EstatePlus	1,000,000	2.17	1.27	21.8472	6,802

F-Class

This section shows the information specific to the F-Class sales charge option of this fund. Funds in the F-Class sales charge option are available for investors who have feebased or wrap accounts with their dealer.

What you pay

- Sales charges are generally negotiated between you and your dealer
- Collection of these fees will occur within the dealer account and not from the contract
- These are separate fees in addition to the MER

Guarantee option	Minimum investment (\$)	MER (%)	Management fee (%)	Net asset value per unit (\$)	Units outstanding
InvestmentPlus	2,500	1.87	1.12	20.9206	10
IncomePlus	25,000	1.88	1.12	19.6891	10
EstatePlus	10,000	1.87	1.12	20.9206	_

For more information

This summary may not contain all the information you need. Please read the Information Folder and Contract or you may contact us at:

Manulife

500 King Street North, Waterloo ON N2J4C6 www.manulifeim.ca

Canada, Outside of Quebec 1-888-790-4387 Quebec & French Business 1-800-355-6776

Manulife National Bank Bundle GIF Select

Effective June 1, 2023 or thereabout, the deferred and low load sales charge options, where offered, will no longer be available for purchase and subsequent deposit.

Quick Facts

Date Fund Available: October 2016Fund Manager: ManulifeTotal Fund Value: \$297,967,178Date Fund Created: October 2016Total Units Outstanding: 21,098,249Portfolio Turnover Rate: 13.53%

		<u> </u>			
Guarantee option	Minimum investment (\$)	MER (%)	Management fee (%)	Net asset value per unit (\$)	Units outstanding
InvestmentPlus	2,500	2.91	2.08	14.1423	1,318,328
IncomePlus	25,000	2.93	2.09	14.1251	495,595
EstatePlus	10,000	2.91	2.08	14.1423	1,100,789

Contracts opened on or after October 28, 2013 will not have access to funds in the IncomePlus Series unless it is a sale resulting from a transfer from an existing contract that holds the IncomePlus Series. EstatePlus Series is only available to clients with GIF Select contracts opened on or before May 13, 2016. For information on Elite and F-Class sales charge options, refer to page 3.

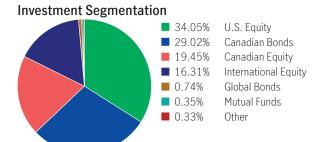
What does the fund invest in?

This segregated fund has a "fund-of-fund" structure that invests into a basket of funds which includes, but is not limited to, mutual funds. The underlying funds hold primarily foreign equities and Canadian fixed income investments.

Top 10 investments

Total	100.28%
National Bank Canadian All Cap Equity Fund	19.57%
National Bank Bond Fund	30.32%
National Bank Global Equity Fund	50.40%

Total investments: 3



Are there any guarantees?

This fund is being offered under an insurance contract. It comes with guarantees that may protect your investment if the markets go down. The MER includes a separate insurance fee that is charged for the guarantees. For details, please refer to the Information Folder and Contract.

How has the fund performed?

This section tells you how the fund has performed over the past 6 years for a contractholder who has chosen InvestmentPlus Series. Returns are after the MER has been deducted.

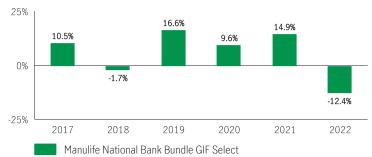
It's important to note that this doesn't tell you how the fund will perform in the future. Also, your actual return will depend on the guarantee option and sales charge option you choose and on your personal tax situation.

Average return

A person who invested \$1,000 in the fund and chose the InvestmentPlus Series on October 14, 2016 has \$1,414.45 on December 31, 2022. This works out to an average of 5.74% per year.

Year-by-year returns Any values close to zero may not be visible.

This chart shows how the fund has performed in each of the past 6 years for a contractholder who chose the InvestmentPlus Series. In the last 6 years the fund was up in value 4 years and down in value 2 years.



For illustration purposes only. Actual segregated fund performance could be expected to vary and will depend on the guarantee option you choose.

How risky is it?

The value of your investments can go down. Please see the Information Folder for further details.



Who is this fund for?

This fund may be right for a person seeking a balance of growth and interest income and who is comfortable with the ups and downs of the equity and bond markets.

The following tables show the fees and expenses you could pay to invest in or sell units of the fund, and will depend on the guarantee option and sales charge option you choose. The ongoing fees and expenses are different for each guarantee option.

1. Sales Charges

Sales charge option	What you pay		How it works
Front End Sales Charge	Up to 5.0% of the amount you invest		You and your advisor decide on the rate The initial sales charge is deducted from the amount you invest. It is paid as a commission
Deferred Sales Charge (DSC) *	If you sell within: 1 year of buying 2 years of buying 3 years of buying 4 years of buying 5 years of buying 6 years of buying 7 years of buying After 7 years	% 5.50 5.00 5.00 4.00 4.00 3.00 2.00 0.00	The sales charge is deducted from the amount you sell You can sell up to 10% (20% for RRIF tax types) of your units each year without paying a sales charge You can switch to units of other funds within the same guarantee option and sales charge option without paying any sales charge. The sales charge schedule will be based on the date you invest in your first fund Any sales charge you pay goes to Manulife
Low Load Sales Charge *	If you sell within: 1 year of buying 2 years of buying 3 years of buying After 3 years	% 2.50 2.00 1.50 0.00	
No Load Sales Charge	There are no charges to you.		When you invest, Manulife pays a commission of up to 3.0%. Your servicing advisor may have to return a portion of the commission to Manulife if you sell units within the first 2 or 4 years from deposit, depending on the applicable chargeback schedule.

^{*} Back-end and low-load sales charge options no longer allow new deposits, subsequent deposits, new or existing PACs or switches in from other sales charge options. Switches within the same sales charge option are permitted. Existing investments in these sales charge options will remain invested and the existing sales charge schedule will apply to any withdrawals.

2. Ongoing Fund Expenses

The management expense ratio (MER) includes the management fee and operating expenses of the fund and, if applicable, any underlying fund(s). The MER includes the insurance cost for the guarantee. You don't pay these expenses directly. Additional fees will apply to the IncomePlus and EstatePlus guarantee options and are paid out of the contract each year. The fund fee rate for this fund is a Level 4. MERs and guarantee fees affect you because they reduce the return you get on your investment. For details about how the guarantees work, see your Information Folder and Contract.

Guarantee option	MER (Annual rate as a % of the fund value)	Management fee (%)	Fund fee rate (%)
InvestmentPlus	2.91	2.08	_
IncomePlus	2.93	2.09	1.15
EstatePlus	2.91	2.08	0.55

Trailing commission

Manulife pays a trailing commission of up to 1.00% of the value of your investments each year for as long as you own the fund. It is for the services and advice your advisor provides to you. The trailing commission is paid out of the management fee. You don't pay these expenses directly. The rate depends on the sales charge option you choose.

3. Other Fees

Trading Fees apply to all guarantee options and sales charge options and are paid to Manulife.

Fee	What you pay
Frequent Trading Fee	2% of the value of units you trade for switches exceeding 5 per year.
Early Withdrawal Fee	2% of the value of units you sell or transfer within 90 days of buying them.
Small Policy Fee	\$100 annual fee is applied to IncomePlus with a GWB Benefit Base that is below the initial deposit minimum. It is also applied to EstatePlus with a Death Benefit Guarantee that is below the initial deposit minimum.

What if I change my mind?

You can change your mind about your investment in a fund within two business days of the earlier of the date you received confirmation or five business days after it is mailed. You can also change your mind about subsequent transactions you make under the contract within two business days of the earlier of the date you received confirmation or five business days after it is mailed. In this case, the right to cancel only applies to the new transaction.

Objective: The bundle is an investment solution that incorporates components from three National Bank Mutual Funds including a global equity fund, a Canadian equity fund, and a fixed income fund. Typically, this fund will maintain an asset mix of approximately 20% fixed income investments and 80% equities.

Strategy: This fund will invest in units of multiple underlying funds. The strategy for this fund is available through the Investment Policy Statement (IPS).

Information specific to Elite and F-Class sales charge options

Elite (available only to GIF Select InvestmentPlus contracts opened on or before October 3, 2014)

This section shows the information specific to the Elite sales charge option of this fund. When investing a minimum of \$1 million dollars you may qualify for Elite pricing which offers a lower management expense ratio than other sales charge options in the same product.

What you pay

- For the Elite front-end sales charge option, you pay up to 3.0% of the amount you invest.
- For the Elite back-end and Elite low-load sales charge options, refer to the sales charge table on page 2 for details.
- These are separate fees in addition to the MER.

Guarantee option	Minimum investment (\$)	MER (%)	Management fee (%)	Net asset value per unit (\$)	Units outstanding
InvestmentPlus	1,000,000	2.17	1.39	14.8043	57,590
IncomePlus	1,000,000	2.38	1.44	14.8647	10,613
EstatePlus	1,000,000	2.17	1.39	14.8043	63,821

F-Class

This section shows the information specific to the F-Class sales charge option of this fund. Funds in the F-Class sales charge option are available for investors who have feebased or wrap accounts with their dealer.

What you pay

- Sales charges are generally negotiated between you and your dealer
- Collection of these fees will occur within the dealer account and not from the contract
- These are separate fees in addition to the MER

Guarantee option	Minimum investment (\$)	MER (%)	Management fee (%)	Net asset value per unit (\$)	Units outstanding
InvestmentPlus	2,500	1.82	1.20	15.1901	4,170
IncomePlus	25,000	1.92	1.27	15.2780	10
EstatePlus	10,000	1.82	1.20	15.1901	7,303

For more information

This summary may not contain all the information you need. Please read the Information Folder and Contract or you may contact us at:

Manulife

500 King Street North, Waterloo ON N2J4C6 www.manulifeim.ca

Canada, Outside of Quebec 1-888-790-4387 Quebec & French Business 1-800-355-6776

Manulife Opportunities Bundle GIF Select

Effective June 1, 2023 or thereabout, the deferred and low load sales charge options, where offered, will no longer be available for purchase and subsequent deposit.

Quick Facts

Date Fund Available: October 2009Fund Manager: ManulifeTotal Fund Value: \$270,623,436Date Fund Created: July 2008Total Units Outstanding: 14,443,604Portfolio Turnover Rate: 10.84%

Guarantee option	Minimum investment (\$)	MER (%)	Management fee (%)	Net asset value per unit (\$)	Units outstanding
InvestmentPlus	2,500	2.79	1.89	19.3168	786,263
IncomePlus	25,000	2.78	1.89	17.5419	286,807
EstatePlus	10,000	2.79	1.89	19.3168	228,224

Contracts opened on or after October 28, 2013 will not have access to funds in the IncomePlus Series unless it is a sale resulting from a transfer from an existing contract that holds the IncomePlus Series. EstatePlus Series is only available to clients with GIF Select contracts opened on or before May 13, 2016. For information on Elite and F-Class sales charge options, refer to page 3.

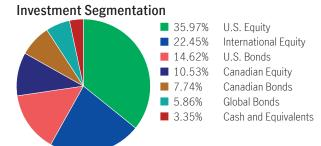
What does the fund invest in?

This segregated fund has a "fund-of-fund" structure that invests into a basket of funds which includes, but is not limited to, mutual funds. The underlying funds hold primarily foreign equities and Canadian fixed income investments.

Top 10 investments

Total	100.28%
Manulife Corporate Bond Fund	15.28%
Manulife Strategic Income Fund	15.35%
Manulife Fundamental Equity Fund	19.79%
Manulife Global Dividend Fund	49.85%

Total investments: 4



Are there any guarantees?

This fund is being offered under an insurance contract. It comes with guarantees that may protect your investment if the markets go down. The MER includes a separate insurance fee that is charged for the guarantees. For details, please refer to the Information Folder and Contract.

How has the fund performed?

This section tells you how the fund has performed over the past 10 years for a contractholder who has chosen InvestmentPlus Series. Returns are after the MER has been deducted.

It's important to note that this doesn't tell you how the fund will perform in the future. Also, your actual return will depend on the guarantee option and sales charge option you choose and on your personal tax situation.

Average return

A person who invested \$1,000 in the fund and chose the InvestmentPlus Series 10 years ago has \$1,784.01 on December 31, 2022. This works out to an average of 5.96% per year.

Year-by-year returns Any values close to zero may not be visible.

This chart shows how the fund has performed in each of the past 10 years for a contractholder who chose the InvestmentPlus Series. In the last 10 years the fund was up in value 8 years and down in value 2 years.



For illustration purposes only. Actual segregated fund performance could be expected to vary and will depend on the guarantee option you choose.

How risky is it?

The value of your investments can go down. Please see the Information Folder for further details.



Who is this fund for?

This fund may be right for a person seeking a balance of growth and interest income and who is comfortable with the ups and downs of the equity and bond markets.

The following tables show the fees and expenses you could pay to invest in or sell units of the fund, and will depend on the guarantee option and sales charge option you choose. The ongoing fees and expenses are different for each guarantee option.

1. Sales Charges

Sales charge option	What you pay		How it works
Front End Sales Charge	Up to 5.0% of the amount you invest		You and your advisor decide on the rate The initial sales charge is deducted from the amount you invest. It is paid as a commission
Deferred Sales Charge (DSC) *	If you sell within: 1 year of buying 2 years of buying 3 years of buying 4 years of buying 5 years of buying 6 years of buying 7 years of buying After 7 years	% 5.50 5.00 5.00 4.00 4.00 3.00 2.00 0.00	The sales charge is deducted from the amount you sell You can sell up to 10% (20% for RRIF tax types) of your units each year without paying a sales charge You can switch to units of other funds within the same guarantee option and sales charge option without paying any sales charge. The sales charge schedule will be based on the date you invest in your first fund Any sales charge you pay goes to Manulife
Low Load Sales Charge *	If you sell within: 1 year of buying 2 years of buying 3 years of buying After 3 years	% 2.50 2.00 1.50 0.00	
No Load Sales Charge	There are no charges to you.		When you invest, Manulife pays a commission of up to 3.0%. Your servicing advisor may have to return a portion of the commission to Manulife if you sell units within the first 2 or 4 years from deposit, depending on the applicable chargeback schedule.

^{*} Back-end and low-load sales charge options no longer allow new deposits, subsequent deposits, new or existing PACs or switches in from other sales charge options. Switches within the same sales charge option are permitted. Existing investments in these sales charge options will remain invested and the existing sales charge schedule will apply to any withdrawals.

2. Ongoing Fund Expenses

The management expense ratio (MER) includes the management fee and operating expenses of the fund and, if applicable, any underlying fund(s). The MER includes the insurance cost for the guarantee. You don't pay these expenses directly. Additional fees will apply to the IncomePlus and EstatePlus guarantee options and are paid out of the contract each year. The fund fee rate for this fund is a Level 4. MERs and guarantee fees affect you because they reduce the return you get on your investment. For details about how the guarantees work, see your Information Folder and Contract.

Guarantee option	MER (Annual rate as a % of the fund value)	Management fee (%)	Fund fee rate (%)
InvestmentPlus	2.79	1.89	_
IncomePlus	2.78	1.89	1.15
EstatePlus	2.79	1.89	0.55

Trailing commission

Manulife pays a trailing commission of up to 1.00% of the value of your investments each year for as long as you own the fund. It is for the services and advice your advisor provides to you. The trailing commission is paid out of the management fee. You don't pay these expenses directly. The rate depends on the sales charge option you choose.

3. Other Fees

Trading Fees apply to all guarantee options and sales charge options and are paid to Manulife.

Fee	What you pay
Frequent Trading Fee	2% of the value of units you trade for switches exceeding 5 per year.
Early Withdrawal Fee	2% of the value of units you sell or transfer within 90 days of buying them.
Small Policy Fee	\$100 annual fee is applied to IncomePlus with a GWB Benefit Base that is below the initial deposit minimum. It is also applied to EstatePlus with a Death Benefit Guarantee that is below the initial deposit minimum.

What if I change my mind?

You can change your mind about your investment in a fund within two business days of the earlier of the date you received confirmation or five business days after it is mailed. You can also change your mind about subsequent transactions you make under the contract within two business days of the earlier of the date you received confirmation or five business days after it is mailed. In this case, the right to cancel only applies to the new transaction.

Objective: The bundle is an investment solution that incorporates components from four Manulife Mutual Funds including two global equity funds, a Canadian equity fund, and a fixed income fund. Typically, this fund will maintain an asset mix of approximately 20% fixed income investments and 80% equities.

Strategy: This fund will invest in units of multiple underlying funds. The strategy for this fund is available through the Investment Policy Statement (IPS).

Information specific to Elite and F-Class sales charge options

Elite (available only to GIF Select InvestmentPlus contracts opened on or before October 3, 2014)

This section shows the information specific to the Elite sales charge option of this fund. When investing a minimum of \$1 million dollars you may qualify for Elite pricing which offers a lower management expense ratio than other sales charge options in the same product.

What you pay

- For the Elite front-end sales charge option, you pay up to 3.0% of the amount you invest.
- For the Elite back-end and Elite low-load sales charge options, refer to the sales charge table on page 2 for details.
- These are separate fees in addition to the MER.

Guarantee option	Minimum investment (\$)	MER (%)	Management fee (%)	Net asset value per unit (\$)	Units outstanding
InvestmentPlus	1,000,000	1.94	1.17	21.5902	11,664
IncomePlus	1,000,000	2.05	1.17	18.9261	17,592
EstatePlus	1,000,000	1.94	1.17	21.5902	_

F-Class

This section shows the information specific to the F-Class sales charge option of this fund. Funds in the F-Class sales charge option are available for investors who have feebased or wrap accounts with their dealer.

What you pay

- Sales charges are generally negotiated between you and your dealer
- Collection of these fees will occur within the dealer account and not from the contract
- These are separate fees in addition to the MER

Guarantee option	Minimum investment (\$)	MER (%)	Management fee (%)	Net asset value per unit (\$)	Units outstanding
InvestmentPlus	2,500	1.77	1.12	18.8920	4,942
IncomePlus	25,000	1.77	1.12	19.9501	10
EstatePlus	10,000	1.77	1.12	18.8920	_

For more information

This summary may not contain all the information you need. Please read the Information Folder and Contract or you may contact us at:

Manulife

500 King Street North, Waterloo ON N2J4C6 www.manulifeim.ca

Canada, Outside of Quebec 1-888-790-4387 Quebec & French Business 1-800-355-6776

Manulife Simplicity Growth Portfolio GIF Select

Effective June 1, 2023 or thereabout, the deferred and low load sales charge options, where offered, will no longer be available for purchase and subsequent deposit.

Ouick Facts

Date Fund Available: October 2009 Total Fund Value: \$729.617.504 Underlying Fund Manager: Manulife Investment Management Limited Date Fund Created: October 2006 Total Units Outstanding: 39.979.880 Portfolio Turnover Rate: 6.87%

Guarantee option	Minimum investment (\$)	MER (%)	Management fee (%)	Net asset value per unit (\$)	Units outstanding	
InvestmentPlus	2,500	2.77	2.19	20.0524	2,635,427	
IncomePlus	25,000	2.77	2.19	17.5517	257,690	
EstatePlus	10,000	2.77	2.19	20.0524	394,627	

Contracts opened on or after October 28, 2013 will not have access to funds in the IncomePlus Series unless it is a sale resulting from a transfer from an existing contract that holds the IncomePlus Series. EstatePlus Series is only available to clients with GIF Select contracts opened on or before May 13, 2016. For information on Elite and F-Class sales charge options, refer to page 3.

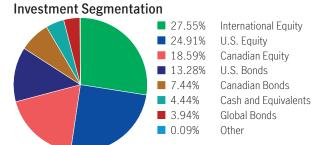
What does the fund invest in?

This segregated fund has a "fund-of-fund" structure and invests into the Manulife Simplicity Growth Portfolio. The underlying mutual fund trust holds primarily foreign equities.

Top 10 investments (of the underlying fund)

Manulife Strategic Income Fund	10.08%
Manulife U.S. All Cap Equity Fund	7.88%
Manulife Covered Call U.S. Equity Fund	6.99%
Manulife Corporate Bond Fund	6.03%
Manulife Global Dividend Class	5.99%
Manulife World Investment Class	5.97%
Manulife Multifactor Canadian Large Cap	5.48%
Manulife U.S. Unconstrained Bond Fund	5.03%
MLF EAFE Equity Fund	5.01%
Manulife Fundamental Equity Fund	4.97%
Total	63.44%

Total investments: 21



Are there any guarantees?

This fund is being offered under an insurance contract. It comes with guarantees that may protect your investment if the markets go down. The MER includes a separate insurance fee that is charged for the guarantees. For details, please refer to the Information Folder and Contract.

How has the fund performed?

This section tells you how the fund has performed over the past 10 years for a contractholder who has chosen InvestmentPlus Series. Returns are after the MER has been deducted.

It's important to note that this doesn't tell you how the fund will perform in the future. Also, your actual return will depend on the guarantee option and sales charge option you choose and on your personal tax situation.

Average return

A person who invested \$1,000 in the fund and chose the InvestmentPlus Series 10 years ago has \$1,773.42 on December 31, 2022. This works out to an average of

Year-by-year returns Any values close to zero may not be visible.

This chart shows how the fund has performed in each of the past 10 years for a contractholder who chose the InvestmentPlus Series. In the last 10 years the fund was up in value 8 years and down in value 2 years.



For illustration purposes only. Actual segregated fund performance could be expected to vary and will depend on the guarantee option you choose.

How risky is it?

The value of your investments can go down. Please see the Information Folder for further details.



Who is this fund for?

This fund may be right for a person seeking a balance of growth and interest income and who is comfortable with the ups and downs of the equity and bond markets.

The following tables show the fees and expenses you could pay to invest in or sell units of the fund, and will depend on the guarantee option and sales charge option you choose. The ongoing fees and expenses are different for each guarantee option.

1. Sales Charges

Sales charge option	What you pay		How it works
Front End Sales Charge	Up to 5.0% of the amount you invest		You and your advisor decide on the rate The initial sales charge is deducted from the amount you invest. It is paid as a commission
Deferred Sales Charge (DSC) *	If you sell within: 1 year of buying 2 years of buying 3 years of buying 4 years of buying 5 years of buying 6 years of buying 7 years of buying After 7 years	% 5.50 5.00 5.00 4.00 4.00 3.00 2.00 0.00	The sales charge is deducted from the amount you sell You can sell up to 10% (20% for RRIF tax types) of your units each year without paying a sales charge You can switch to units of other funds within the same guarantee option and sales charge option without paying any sales charge. The sales charge schedule will be based on the date you invest in your first fund Any sales charge you pay goes to Manulife
Low Load Sales Charge *	If you sell within: 1 year of buying 2 years of buying 3 years of buying After 3 years	% 2.50 2.00 1.50 0.00	
No Load Sales Charge	There are no charges to you.		When you invest, Manulife pays a commission of up to 3.0%. Your servicing advisor may have to return a portion of the commission to Manulife if you sell units within the first 2 or 4 years from deposit, depending on the applicable chargeback schedule.

^{*} Back-end and low-load sales charge options no longer allow new deposits, subsequent deposits, new or existing PACs or switches in from other sales charge options. Switches within the same sales charge option are permitted. Existing investments in these sales charge options will remain invested and the existing sales charge schedule will apply to any withdrawals.

2. Ongoing Fund Expenses

The management expense ratio (MER) includes the management fee and operating expenses of the fund and, if applicable, any underlying fund(s). The MER includes the insurance cost for the guarantee. You don't pay these expenses directly. Additional fees will apply to the IncomePlus and EstatePlus guarantee options and are paid out of the contract each year. The fund fee rate for this fund is a Level 4. MERs and guarantee fees affect you because they reduce the return you get on your investment. For details about how the guarantees work, see your Information Folder and Contract.

Guarantee option	MER (Annual rate as a % of the fund value)	Management fee (%)	Fund fee rate (%)
InvestmentPlus	2.77	2.19	_
IncomePlus	2.77	2.19	1.15
EstatePlus	2.77	2.19	0.55
-			

Trailing commission

Manulife pays a trailing commission of up to 1.00% of the value of your investments each year for as long as you own the fund. It is for the services and advice your advisor provides to you. The trailing commission is paid out of the management fee. You don't pay these expenses directly. The rate depends on the sales charge option you choose.

3. Other Fees

Trading Fees apply to all guarantee options and sales charge options and are paid to Manulife.

Fee	What you pay	
Frequent Trading Fee 2% of the value of units you trade for switches exceeding 5 per year.		
Early Withdrawal Fee 2% of the value of units you sell or transfer within 90 days of buying them.		
Small Policy Fee	\$100 annual fee is applied to IncomePlus with a GWB Benefit Base that is below the initial deposit minimum. It is also applied to EstatePlus with a Death Benefit Guarantee that is below the initial deposit minimum.	

What if I change my mind?

You can change your mind about your investment in a fund within two business days of the earlier of the date you received confirmation or five business days after it is mailed. You can also change your mind about subsequent transactions you make under the contract within two business days of the earlier of the date you received confirmation or five business days after it is mailed. In this case, the right to cancel only applies to the new transaction.

Unless otherwise noted, the investment objective of the underlying fund is the same or substantially similar as the segregated fund objective. Refer to the underlying fund Prospectus and/or the Investment Policy Statement (IPS) for the complete objective and strategy of the underlying fund.

Objective: The Portfolio aims to provide long-term capital growth and increased foreign content exposure. It is a strategic asset allocation portfolio. It invests its assets in other mutual funds managed by us focusing on Canadian and foreign equity funds. The portfolio advisor may move up to 25% of the net assets of the Portfolio into cash if it feels that market conditions warrant it.

Strategy: This Fund will invest in units of the underlying mutual fund or a substantially similar fund.

Information specific to Elite and F-Class sales charge options

Elite (available only to GIF Select InvestmentPlus contracts opened on or before October 3, 2014)

This section shows the information specific to the Elite sales charge option of this fund. When investing a minimum of \$1 million dollars you may qualify for Elite pricing which offers a lower management expense ratio than other sales charge options in the same product.

What you pay

- For the Elite front-end sales charge option, you pay up to 3.0% of the amount you invest.
- For the Elite back-end and Elite low-load sales charge options, refer to the sales charge table on page 2 for details.
- These are separate fees in addition to the MER.

Guarantee option	Minimum investment (\$)	MER (%)	Management fee (%)	Net asset value per unit (\$)	Units outstanding
InvestmentPlus	1,000,000	1.98	1.64	22.2748	136,387
IncomePlus	1,000,000	2.02	1.64	19.2239	10
EstatePlus	1,000,000	1.98	1.64	22.2748	20,337

F-Class

This section shows the information specific to the F-Class sales charge option of this fund. Funds in the F-Class sales charge option are available for investors who have feebased or wrap accounts with their dealer.

What you pay

- Sales charges are generally negotiated between you and your dealer
- Collection of these fees will occur within the dealer account and not from the contract
- These are separate fees in addition to the MER

Guarantee option	Minimum investment (\$)	MER (%)	Management fee (%)	Net asset value per unit (\$)	Units outstanding
InvestmentPlus	2,500	1.64	1.43	20.8431	10
IncomePlus	25,000	1.75	1.43	19.7644	10
EstatePlus	10,000	1.64	1.43	20.8431	17,178

For more information

This summary may not contain all the information you need. Please read the Information Folder and Contract or you may contact us at:

Manulife

500 King Street North, Waterloo ON N2J4C6 www.manulifeim.ca Canada, Outside of Quebec 1-888-790-4387

Quebec & French Business 1-800-355-6776

Manulife Canadian Equity Class GIF Select

Effective June 1, 2023 or thereabout, the deferred and low load sales charge options, where offered, will no longer be available for purchase and subsequent deposit.

Ouick Facts

Date Fund Available: May 2020 Underlying Fund Manager: Manulife Investment Management Limited Total Fund Value: \$42,722,267

Date Fund Created: May 2020 Total Units Outstanding: 3,063,173 Portfolio Turnover Rate: 7.26%

Guarantee option	Minimum investment (\$)	MER (%)	Management fee (%)	Net asset value per unit (\$)	Units outstanding
InvestmentPlus	2,500	2.72	2.46	13.9459	3,025,991

Contracts opened on or after October 28, 2013 will not have access to funds in the IncomePlus Series unless it is a sale resulting from a transfer from an existing contract that holds the IncomePlus Series. EstatePlus Series is only available to clients with GIF Select contracts opened on or before May 13, 2016. For information on Elite and F-Class sales charge options, refer to page 3.

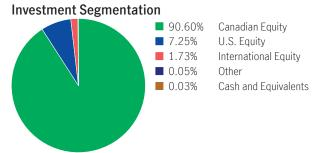
What does the fund invest in?

This segregated fund has a "fund-of-fund" structure and invests into the Manulife Canadian Equity Class. The underlying corprorate class mutual fund holds primarily Canadian equities.

Top 10 investments (of the underlying fund)

Toronto-Dominion Bank Com New	7.19%
Canadian National Railwaypany	5.61%
Canadian Natural Resources Ltd.	5.32%
Constellation Software Inc.	4.58%
Sun Life Financial Inc.	4.10%
Telus Corp.	3.85%
TMX Group Limited	3.61%
National Bank of Canada	3.11%
Brookfield Corporation Vtg Shs Cl A	3.06%
Empire Co. Ltd. CI A	3.03%
Total	43.45%

Total investments: 43



Are there any guarantees?

This fund is being offered under an insurance contract. It comes with guarantees that may protect your investment if the markets go down. The MER includes a separate insurance fee that is charged for the guarantees. For details, please refer to the Information Folder and Contract.

How has the fund performed?

This section tells you how the fund has performed over the past 2 years for a contractholder who has chosen InvestmentPlus Series. Returns are after the MER has been deducted.

It's important to note that this doesn't tell you how the fund will perform in the future. Also, your actual return will depend on the guarantee option and sales charge option

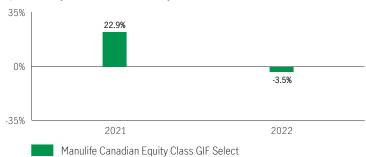
you choose and on your personal tax situation.

Average return

A person who invested \$1,000 in the fund and chose the InvestmentPlus Series on May 4, 2020 has \$1,395.55 on December 31, 2022. This works out to an average of 13.36% per year.

Year-by-year returns Any values close to zero may not be visible.

This chart shows how the fund has performed in each of the past 2 years for a contractholder who chose the InvestmentPlus Series. In the last 2 years the fund was up in value 1 year and down in value 1 year.



For illustration purposes only. Actual segregated fund performance could be expected to vary and will depend on the guarantee option you choose.

How risky is it?

The value of your investments can go down. Please see the Information Folder for further details.



Who is this fund for?

This fund may be right for a person seeking the potential for growth and who is comfortable with the ups and downs of the equity market.

The following tables show the fees and expenses you could pay to invest in or sell units of the fund, and will depend on the guarantee option and sales charge option you choose. The ongoing fees and expenses are different for each guarantee option.

1. Sales Charges

Sales charge option	What you pay		How it works
Front End Sales Charge	Up to 5.0% of the amount you invest		You and your advisor decide on the rate The initial sales charge is deducted from the amount you invest. It is paid as a commission
Deferred Sales Charge (DSC) *	If you sell within: 1 year of buying 2 years of buying 3 years of buying 4 years of buying 5 years of buying 6 years of buying 7 years of buying After 7 years	% 5.50 5.00 5.00 4.00 4.00 3.00 2.00 0.00	The sales charge is deducted from the amount you sell You can sell up to 10% (20% for RRIF tax types) of your units each year without paying a sales charge You can switch to units of other funds within the same guarantee option and sales charge option without paying any sales charge. The sales charge schedule will be based on the date you invest in your first fund Any sales charge you pay goes to Manulife
Low Load Sales Charge *	If you sell within: 1 year of buying 2 years of buying 3 years of buying After 3 years	% 2.50 2.00 1.50 0.00	
No Load Sales Charge	There are no charges to you.		When you invest, Manulife pays a commission of up to 3.0%. Your servicing advisor may have to return a portion of the commission to Manulife if you sell units within the first 2 or 4 years from deposit, depending on the applicable chargeback schedule.

^{*} Back-end and low-load sales charge options no longer allow new deposits, subsequent deposits, new or existing PACs or switches in from other sales charge options. Switches within the same sales charge option are permitted. Existing investments in these sales charge options will remain invested and the existing sales charge schedule will apply to any withdrawals.

2. Ongoing Fund Expenses

The management expense ratio (MER) includes the management fee and operating expenses of the fund and, if applicable, any underlying fund(s). The MER includes the insurance cost for the guarantee. You don't pay these expenses directly. MERs and guarantee fees affect you because they reduce the return you get on your investment. For details about how the guarantees work, see your Information Folder and Contract.

Guarantee option	MER (Annual rate as a % of	Management fee	Fund fee
	the fund value)	(%)	rate (%)
InvestmentPlus	2.72	2.46	_

Trailing commission

Manulife pays a trailing commission of up to 1.00% of the value of your investments each year for as long as you own the fund. It is for the services and advice your advisor provides to you. The trailing commission is paid out of the management fee. You don't pay these expenses directly. The rate depends on the sales charge option you choose.

3. Other Fees

Trading Fees apply to all guarantee options and sales charge options and are paid to Manulife.

Fee	What you pay
Frequent Trading Fee	2% of the value of units you trade for switches exceeding 5 per year.
Early Withdrawal Fee	2% of the value of units you sell or transfer within 90 days of buying them.

What if I change my mind?

You can change your mind about your investment in a fund within two business days of the earlier of the date you received confirmation or five business days after it is mailed. You can also change your mind about subsequent transactions you make under the contract within two business days of the earlier of the date you received confirmation or five business days after it is mailed. In this case, the right to cancel only applies to the new transaction.

Unless otherwise noted, the investment objective of the underlying fund is the same or substantially similar as the segregated fund objective. Refer to the underlying fund Prospectus and/or the Investment Policy Statement (IPS) for the complete objective and strategy of the underlying fund.

Objective: The objective of the Manulife Canadian Equity Class fund is to seek long-term capital appreciation by investing primarily in Canadian equity securities. The fund may seek to accomplish its objective by investing in securities of other mutual funds.

Strategy: This Fund will invest in units of the underlying mutual fund or a substantially similar fund.

Information specific to Elite and F-Class sales charge options

Elite (available only to GIF Select InvestmentPlus contracts opened on or before October 3, 2014)

This section shows the information specific to the Elite sales charge option of this fund. When investing a minimum of \$1 million dollars you may qualify for Elite pricing which offers a lower management expense ratio than other sales charge options in the same product.

What you pay

- For the Elite front-end sales charge option, you pay up to 3.0% of the amount you invest.
- For the Elite back-end and Elite low-load sales charge options, refer to the sales charge table on page 2 for details.
- These are separate fees in addition to the MER.

Guarantee option	Minimum investment (\$)	MER (%)	Management fee (%)	Net asset value per unit (\$)	Units outstanding
InvestmentPlus	1,000,000	2.01	1.76	14.2530	10

F-Class

This section shows the information specific to the F-Class sales charge option of this fund. Funds in the F-Class sales charge option are available for investors who have feebased or wrap accounts with their dealer.

What you pay

- Sales charges are generally negotiated between you and your dealer
- Collection of these fees will occur within the dealer account and not from the contract
- These are separate fees in addition to the MER

Guarantee option	Minimum investment (\$)	MER (%)	Management fee (%)	Net asset value per unit (\$)	Units outstanding
InvestmentPlus	2,500	1.58	1.38	14.5469	6,019

For more information

This summary may not contain all the information you need. Please read the Information Folder and Contract or you may contact us at:

Manulife

500 King Street North, Waterloo ON N2J4C6 www.manulifeim.ca Canada, Outside of Quebec 1-888-790-4387

Quebec & French Business 1-800-355-6776

Manulife Canadian Investment Class GIF Select

Effective June 1, 2023 or thereabout, the deferred and low load sales charge options, where offered, will no longer be available for purchase and subsequent deposit.

Ouick Facts

Date Fund Available: October 2009 Underlying Fund Manager: Manulife Investment Management Limited Total Fund Value: \$77,159,414

Date Fund Created: July 2008 Total Units Outstanding: 3,150,687 Portfolio Turnover Rate: 6.91%

Guarantee option	Minimum investment (\$)	MER (%)	Management fee (%)	Net asset value per unit (\$)	Units outstanding
InvestmentPlus	2,500	2.91	2.21	27.0392	514,619

Contracts opened on or after October 28, 2013 will not have access to funds in the IncomePlus Series unless it is a sale resulting from a transfer from an existing contract that holds the IncomePlus Series. EstatePlus Series is only available to clients with GIF Select contracts opened on or before May 13, 2016. For information on Elite and F-Class sales charge options, refer to page 3.

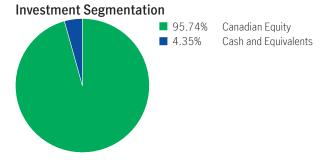
What does the fund invest in?

This segregated fund has a "fund-of-fund" structure and invests into the Manulife Canadian Investment Class. The underlying corporate class mutual fund holds primarily Canadian equities.

Top 10 investments (of the underlying fund)

Total	40.73%
CGI Inc. CI A Sub Vtg	3.45%
Alimentation Couche-Tard Inc.	3.58%
Bank of Montreal	3.60%
Suncor Energy Inc.	3.64%
Loblaw Cos. Ltd.	3.66%
Finning International Inc. Com New	3.82%
Canadian Pacific Railway Ltd.	3.90%
Toronto-Dominion Bank Com New	4.71%
Royal Bank of Canada	5.06%
Canadian Natural Resources Ltd.	5.32%

Total investments: 48



Are there any guarantees?

This fund is being offered under an insurance contract. It comes with guarantees that may protect your investment if the markets go down. The MER includes a separate insurance fee that is charged for the guarantees. For details, please refer to the Information Folder and Contract.

How has the fund performed?

This section tells you how the fund has performed over the past 10 years for a contractholder who has chosen InvestmentPlus Series. Returns are after the MER has been deducted.

It's important to note that this doesn't tell you how the fund will perform in the future.

Also, your actual return will depend on the guarantee option and sales charge option you choose and on your personal tax situation.

Average return

A person who invested \$1,000 in the fund and chose the InvestmentPlus Series 10 years ago has \$2,041.65 on December 31,2022. This works out to an average of 7.40% per year.

Year-by-year returns Any values close to zero may not be visible.

This chart shows how the fund has performed in each of the past 10 years for a contractholder who chose the InvestmentPlus Series. In the last 10 years the fund was up in value 7 years and down in value 3 years.



For illustration purposes only. Actual segregated fund performance could be expected to vary and will depend on the guarantee option you choose.

How risky is it?

The value of your investments can go down. Please see the Information Folder for further details.



Who is this fund for?

This fund may be right for a person seeking the potential for growth and who is comfortable with the ups and downs of the equity market.

The following tables show the fees and expenses you could pay to invest in or sell units of the fund, and will depend on the guarantee option and sales charge option you choose. The ongoing fees and expenses are different for each guarantee option.

1. Sales Charges

Sales charge option	What you pay		How it works		
Front End Sales Charge	Up to 5.0% of the amount you invest		You and your advisor decide on the rate The initial sales charge is deducted from the amount you invest. It is paid as a commission		
Deferred Sales Charge (DSC) *	If you sell within: 1 year of buying 2 years of buying 3 years of buying 4 years of buying 5 years of buying 6 years of buying 7 years of buying After 7 years	% 5.50 5.00 5.00 4.00 4.00 3.00 2.00 0.00	The sales charge is deducted from the amount you sell You can sell up to 10% (20% for RRIF tax types) of your units each year without paying a sales charge You can switch to units of other funds within the same guarantee option and sales charge option without paying any sales charge. The sales charge schedule will be based on the date you invest in your first fund Any sales charge you pay goes to Manulife		
Low Load Sales Charge *	If you sell within: 1 year of buying 2 years of buying 3 years of buying After 3 years	% 2.50 2.00 1.50 0.00			

^{*} Back-end and low-load sales charge options no longer allow new deposits, subsequent deposits, new or existing PACs or switches in from other sales charge options. Switches within the same sales charge option are permitted. Existing investments in these sales charge options will remain invested and the existing sales charge schedule will apply to any withdrawals.

2. Ongoing Fund Expenses

The management expense ratio (MER) includes the management fee and operating expenses of the fund and, if applicable, any underlying fund(s). The MER includes the insurance cost for the guarantee. You don't pay these expenses directly. MERs and guarantee fees affect you because they reduce the return you get on your investment. For details about how the guarantees work, see your Information Folder and Contract.

Guarantee option	MER (Annual rate as a % of	Management fee	Fund fee
	the fund value)	(%)	rate (%)
InvestmentPlus	2.91	2.21	_

Trailing commission

Manulife pays a trailing commission of up to 1.00% of the value of your investments each year for as long as you own the fund. It is for the services and advice your advisor provides to you. The trailing commission is paid out of the management fee. You don't pay these expenses directly. The rate depends on the sales charge option you choose.

3. Other Fees

Trading Fees apply to all guarantee options and sales charge options and are paid to Manulife.

Fee	What you pay
Frequent Trading Fee	2% of the value of units you trade for switches exceeding 5 per year.
Early Withdrawal Fee	2% of the value of units you sell or transfer within 90 days of buying them.

What if I change my mind?

You can change your mind about your investment in a fund within two business days of the earlier of the date you received confirmation or five business days after it is mailed. You can also change your mind about subsequent transactions you make under the contract within two business days of the earlier of the date you received confirmation or five business days after it is mailed. In this case, the right to cancel only applies to the new transaction.

Unless otherwise noted, the investment objective of the underlying fund is the same or substantially similar as the segregated fund objective. Refer to the underlying fund Prospectus and/or the Investment Policy Statement (IPS) for the complete objective and strategy of the underlying fund.

Objective: This Canadian Equity Fund aims to obtain long-term capital growth. The Fund seeks to provide above average long-term returns by investing in large-cap securities of Canadian companies. Treasury bills or short-term investments, not exceeding three years to maturity, may also be used from time to time.

Strategy: This Fund will invest in units of the underlying mutual fund or a substantially similar fund.

Information specific to Elite and F-Class sales charge options

Elite (available only to GIF Select InvestmentPlus contracts opened on or before October 3, 2014)

This section shows the information specific to the Elite sales charge option of this fund. When investing a minimum of \$1 million dollars you may qualify for Elite pricing which offers a lower management expense ratio than other sales charge options in the same product.

What you pay

- For the Elite front-end sales charge option, you pay up to 3.0% of the amount you invest.
- For the Elite back-end and Elite low-load sales charge options, refer to the sales charge table on page 2 for details.
- These are separate fees in addition to the MER.

Guarantee option	Minimum investment (\$)	MER (%)	Management fee (%)	Net asset value per unit (\$)	Units outstanding
InvestmentPlus	1,000,000	2.06	1.50	30.0985	5,766

F-Class

This section shows the information specific to the F-Class sales charge option of this fund. Funds in the F-Class sales charge option are available for investors who have feebased or wrap accounts with their dealer.

What you pay

- Sales charges are generally negotiated between you and your dealer
- Collection of these fees will occur within the dealer account and not from the contract
- These are separate fees in addition to the MER

Guarantee option	Minimum investment (\$)	MER (%)	Management fee (%)	Net asset value per unit (\$)	Units outstanding
InvestmentPlus	2,500	1.75	1.33	26.9990	10

For more information

This summary may not contain all the information you need. Please read the Information Folder and Contract or you may contact us at:

Manulife

500 King Street North, Waterloo ON N2J4C6 www.manulifeim.ca Canada, Outside of Quebec 1-888-790-4387 Quebec & French Business 1-800-355-6776

Manulife Fidelity Canadian Disciplined Equity GIF Select

Effective June 1, 2023 or thereabout, the deferred and low load sales charge options, where offered, will no longer be available for purchase and subsequent deposit.

Ouick Facts

Date Fund Available: October 2009Underlying Fund Manager: Fidelity Investments Canada ULCTotal Fund Value: \$115,722,842Date Fund Created: July 2008Total Units Outstanding: 5,772,696Portfolio Turnover Rate: 8.85%

Guarantee option	Minimum investment (\$)	MER (%)	Management fee (%)	Net asset value per unit (\$)	Units outstanding
InvestmentPlus	2,500	3.08	2.19	22.6030	1,532,319

Contracts opened on or after October 28, 2013 will not have access to funds in the IncomePlus Series unless it is a sale resulting from a transfer from an existing contract that holds the IncomePlus Series. EstatePlus Series is only available to clients with GIF Select contracts opened on or before May 13, 2016. For information on Elite and F-Class sales charge options, refer to page 3.

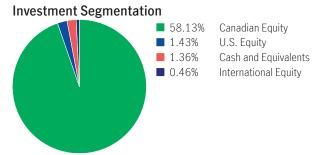
What does the fund invest in?

This segregated fund has a "fund-of-fund" structure and invests into the Fidelity Canadian Disciplined Equity Fund. The underlying mutual fund trust holds primarily Canadian equities.

Top 10 investments (of the underlying fund)

Royal Bank of Canada	7.47%
Toronto-Dominion Bank Com New	7.26%
Canadian Pacific Railway Ltd.	5.98%
Canadian National Railwaypany	4.68%
Canadian Natural Resources Ltd.	4.07%
Agnico-Eagle Mines Ltd.	3.24%
Bank of Montreal	2.99%
Nutrien Ltd.	2.98%
Loblaw Cos. Ltd.	2.82%
Intact Financial Corporation	1.84%
Total	43.33%

Total investments: 78



Are there any guarantees?

This fund is being offered under an insurance contract. It comes with guarantees that may protect your investment if the markets go down. The MER includes a separate insurance fee that is charged for the guarantees. For details, please refer to the Information Folder and Contract.

How has the fund performed?

This section tells you how the fund has performed over the past 10 years for a contractholder who has chosen InvestmentPlus Series. Returns are after the MER has been deducted.

It's important to note that this doesn't tell you how the fund will perform in the future. Also, your actual return will depend on the guarantee option and sales charge option you choose and on your personal tax situation.

Average return

A person who invested \$1,000 in the fund and chose the InvestmentPlus Series 10 years ago has \$1,990.27 on December 31, 2022. This works out to an average of 7.13% per year.

Year-by-year returns Any values close to zero may not be visible.

This chart shows how the fund has performed in each of the past 10 years for a contractholder who chose the InvestmentPlus Series. In the last 10 years the fund was up in value 7 years and down in value 3 years.



For illustration purposes only. Actual segregated fund performance could be expected to vary and will depend on the guarantee option you choose.

How risky is it?

The value of your investments can go down. Please see the Information Folder for further details.



Who is this fund for?

This fund may be right for a person seeking the potential for growth and who is comfortable with the ups and downs of the equity market.

The following tables show the fees and expenses you could pay to invest in or sell units of the fund, and will depend on the guarantee option and sales charge option you choose. The ongoing fees and expenses are different for each guarantee option.

1. Sales Charges

Sales charge option	What you pay		How it works
Front End Sales Charge	Up to 5.0% of the amount you invest		You and your advisor decide on the rate The initial sales charge is deducted from the amount you invest. It is paid as a commission
Deferred Sales Charge (DSC) *	If you sell within: 1 year of buying 2 years of buying 3 years of buying 4 years of buying 5 years of buying 6 years of buying 7 years of buying After 7 years	% 5.50 5.00 5.00 4.00 4.00 3.00 2.00 0.00	The sales charge is deducted from the amount you sell You can sell up to 10% (20% for RRIF tax types) of your units each year without paying a sales charge You can switch to units of other funds within the same guarantee option and sales charge option without paying any sales charge. The sales charge schedule will be based on the date you invest in your first fund Any sales charge you pay goes to Manulife
Low Load Sales Charge *	If you sell within: 1 year of buying 2 years of buying 3 years of buying After 3 years	% 2.50 2.00 1.50 0.00	
No Load Sales Charge	There are no charges to you.		When you invest, Manulife pays a commission of up to 3.0%. Your servicing advisor may have to return a portion of the commission to Manulife if you sell units within the first 2 or 4 years from deposit, depending on the applicable chargeback schedule.

^{*} Back-end and low-load sales charge options no longer allow new deposits, subsequent deposits, new or existing PACs or switches in from other sales charge options. Switches within the same sales charge option are permitted. Existing investments in these sales charge options will remain invested and the existing sales charge schedule will apply to any withdrawals.

2. Ongoing Fund Expenses

The management expense ratio (MER) includes the management fee and operating expenses of the fund and, if applicable, any underlying fund(s). The MER includes the insurance cost for the guarantee. You don't pay these expenses directly. MERs and guarantee fees affect you because they reduce the return you get on your investment. For details about how the guarantees work, see your Information Folder and Contract.

Guarantee option	MER (Annual rate as a % of	Management fee	Fund fee
	the fund value)	(%)	rate (%)
InvestmentPlus	3.08	2.19	_

Trailing commission

Manulife pays a trailing commission of up to 1.00% of the value of your investments each year for as long as you own the fund. It is for the services and advice your advisor provides to you. The trailing commission is paid out of the management fee. You don't pay these expenses directly. The rate depends on the sales charge option you choose.

3. Other Fees

Trading Fees apply to all guarantee options and sales charge options and are paid to Manulife.

Fee	What you pay
Frequent Trading Fee	2% of the value of units you trade for switches exceeding 5 per year.
Early Withdrawal Fee	2% of the value of units you sell or transfer within 90 days of buying them.

What if I change my mind?

You can change your mind about your investment in a fund within two business days of the earlier of the date you received confirmation or five business days after it is mailed. You can also change your mind about subsequent transactions you make under the contract within two business days of the earlier of the date you received confirmation or five business days after it is mailed. In this case, the right to cancel only applies to the new transaction.

Unless otherwise noted, the investment objective of the underlying fund is the same or substantially similar as the segregated fund objective. Refer to the underlying fund Prospectus and/or the Investment Policy Statement (IPS) for the complete objective and strategy of the underlying fund.

Objective: The fund aims to achieve long term capital growth. It invests primarily in equity securities of Canadian companies.

Strategy: This Fund will invest in units of the underlying mutual fund or a substantially similar fund.

Information specific to Elite and F-Class sales charge options

Elite (available only to GIF Select InvestmentPlus contracts opened on or before October 3, 2014)

This section shows the information specific to the Elite sales charge option of this fund. When investing a minimum of \$1 million dollars you may qualify for Elite pricing which offers a lower management expense ratio than other sales charge options in the same product.

What you pay

- For the Elite front-end sales charge option, you pay up to 3.0% of the amount you invest.
- For the Elite back-end and Elite low-load sales charge options, refer to the sales charge table on page 2 for details.
- These are separate fees in addition to the MER.

Guarantee option	Minimum investment (\$)	MER (%)	Management fee (%)	Net asset value per unit (\$)	Units outstanding
InvestmentPlus	1,000,000	2.42	1.57	24.6744	103,709

F-Class

This section shows the information specific to the F-Class sales charge option of this fund. Funds in the F-Class sales charge option are available for investors who have feebased or wrap accounts with their dealer.

What you pay

- Sales charges are generally negotiated between you and your dealer
- Collection of these fees will occur within the dealer account and not from the contract
- These are separate fees in addition to the MER

Guarantee option	Minimum investment (\$)	MER (%)	Management fee (%)	Net asset value per unit (\$)	Units outstanding
InvestmentPlus	2,500	2.05	1.43	23.0312	818

For more information

This summary may not contain all the information you need. Please read the Information Folder and Contract or you may contact us at:

Manulife

500 King Street North, Waterloo ON N2J4C6 www.manulifeim.ca Canada, Outside of Quebec 1-888-790-4387

Quebec & French Business 1-800-355-6776

Manulife Fidelity True North GIF Select

Effective June 1, 2023 or thereabout, the deferred and low load sales charge options, where offered, will no longer be available for purchase and subsequent deposit.

Ouick Facts

Date Fund Available: October 2009Underlying Fund Manager: Fidelity Investments Canada ULCTotal Fund Value: \$228,627,819Date Fund Created: January 1997Total Units Outstanding: 7,420,501Portfolio Turnover Rate: 8.17%

Guarantee option	Minimum investment (\$)	MER (%)	Management fee (%)	Net asset value per unit (\$)	Units outstanding
InvestmentPlus	2,500	3.08	2.21	24.0074	2,686,267

Contracts opened on or after October 28, 2013 will not have access to funds in the IncomePlus Series unless it is a sale resulting from a transfer from an existing contract that holds the IncomePlus Series. EstatePlus Series is only available to clients with GIF Select contracts opened on or before May 13, 2016. For information on Elite and F-Class sales charge options, refer to page 3.

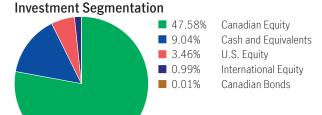
What does the fund invest in?

This segregated fund has a "fund-of-fund" structure and invests into the Fidelity True North Fund. The underlying mutual fund trust holds primarily Canadian equities.

Top 10 investments (of the underlying fund)

•	`	, .	,
Royal Bank of Canada			6.44%
Toronto-Dominion Ban	k Com New		4.82%
Canadian Pacific Railw	ay Ltd.		4.69%
Canadian Natural Reso	ources Ltd.		3.56%
Canadian National Rail	waypany		3.32%
Intact Financial Corpor	ation		2.69%
Nutrien Ltd.			2.49%
Agnico-Eagle Mines Ltd	d.		2.32%
Franco-Nevada Corpor	ation		1.82%
TMX Group Limited			1.73%
Total			33 87%

Total investments: 91



Are there any guarantees?

This fund is being offered under an insurance contract. It comes with guarantees that may protect your investment if the markets go down. The MER includes a separate insurance fee that is charged for the guarantees. For details, please refer to the Information Folder and Contract.

How has the fund performed?

This section tells you how the fund has performed over the past 10 years for a contractholder who has chosen InvestmentPlus Series. Returns are after the MER has been deducted.

It's important to note that this doesn't tell you how the fund will perform in the future. Also, your actual return will depend on the guarantee option and sales charge option you choose and on your personal tax situation.

Average return

A person who invested \$1,000 in the fund and chose the InvestmentPlus Series 10 years ago has \$2,072.29 on December 31, 2022. This works out to an average of 7.56% per year.

Year-by-year returns Any values close to zero may not be visible.

This chart shows how the fund has performed in each of the past 10 years for a contractholder who chose the InvestmentPlus Series. In the last 10 years the fund was up in value 7 years and down in value 3 years.



For illustration purposes only. Actual segregated fund performance could be expected to vary and will depend on the guarantee option you choose.

How risky is it?

The value of your investments can go down. Please see the Information Folder for further details.



Who is this fund for?

This fund may be right for a person seeking the potential for growth and who is comfortable with the ups and downs of the equity market.

The following tables show the fees and expenses you could pay to invest in or sell units of the fund, and will depend on the guarantee option and sales charge option you choose. The ongoing fees and expenses are different for each guarantee option.

1. Sales Charges

Sales charge option	What you pay		How it works
Front End Sales Charge	Up to 5.0% of the amount you invest		You and your advisor decide on the rate The initial sales charge is deducted from the amount you invest. It is paid as a commission
Deferred Sales Charge (DSC) *	If you sell within: 1 year of buying 2 years of buying 3 years of buying 4 years of buying 5 years of buying 6 years of buying 7 years of buying After 7 years	% 5.50 5.00 5.00 4.00 4.00 3.00 2.00 0.00	The sales charge is deducted from the amount you sell You can sell up to 10% (20% for RRIF tax types) of your units each year without paying a sales charge You can switch to units of other funds within the same guarantee option and sales charge option without paying any sales charge. The sales charge schedule will be based on the date you invest in your first fund Any sales charge you pay goes to Manulife
Low Load Sales Charge *	If you sell within: 1 year of buying 2 years of buying 3 years of buying After 3 years	% 2.50 2.00 1.50 0.00	
No Load Sales Charge	There are no charges to you.		When you invest, Manulife pays a commission of up to 3.0%. Your servicing advisor may have to return a portion of the commission to Manulife if you sell units within the first 2 or 4 years from deposit, depending on the applicable chargeback schedule.

^{*} Back-end and low-load sales charge options no longer allow new deposits, subsequent deposits, new or existing PACs or switches in from other sales charge options. Switches within the same sales charge option are permitted. Existing investments in these sales charge options will remain invested and the existing sales charge schedule will apply to any withdrawals.

2. Ongoing Fund Expenses

The management expense ratio (MER) includes the management fee and operating expenses of the fund and, if applicable, any underlying fund(s). The MER includes the insurance cost for the guarantee. You don't pay these expenses directly. MERs and guarantee fees affect you because they reduce the return you get on your investment. For details about how the guarantees work, see your Information Folder and Contract.

Guarantee option	MER (Annual rate as a % of	Management fee	Fund fee
	the fund value)	(%)	rate (%)
InvestmentPlus	3.08	2.21	_

Trailing commission

Manulife pays a trailing commission of up to 1.00% of the value of your investments each year for as long as you own the fund. It is for the services and advice your advisor provides to you. The trailing commission is paid out of the management fee. You don't pay these expenses directly. The rate depends on the sales charge option you choose.

3. Other Fees

Trading Fees apply to all guarantee options and sales charge options and are paid to Manulife.

Fee	What you pay
Frequent Trading Fee	2% of the value of units you trade for switches exceeding 5 per year.
Early Withdrawal Fee	2% of the value of units you sell or transfer within 90 days of buying them.

What if I change my mind?

You can change your mind about your investment in a fund within two business days of the earlier of the date you received confirmation or five business days after it is mailed. You can also change your mind about subsequent transactions you make under the contract within two business days of the earlier of the date you received confirmation or five business days after it is mailed. In this case, the right to cancel only applies to the new transaction.

Unless otherwise noted, the investment objective of the underlying fund is the same or substantially similar as the segregated fund objective. Refer to the underlying fund Prospectus and/or the Investment Policy Statement (IPS) for the complete objective and strategy of the underlying fund.

Objective: The Fund aims to achieve long-term capital growth. It invests primarily in equity securities of Canadian companies.

Strategy: This Fund will invest in units of the underlying mutual fund or a substantially similar fund.

Information specific to Elite and F-Class sales charge options

Elite (available only to GIF Select InvestmentPlus contracts opened on or before October 3, 2014)

This section shows the information specific to the Elite sales charge option of this fund. When investing a minimum of \$1 million dollars you may qualify for Elite pricing which offers a lower management expense ratio than other sales charge options in the same product.

What you pay

- For the Elite front-end sales charge option, you pay up to 3.0% of the amount you invest.
- For the Elite back-end and Elite low-load sales charge options, refer to the sales charge table on page 2 for details.
- These are separate fees in addition to the MER.

Guarantee option	Minimum investment (\$)	MER (%)	Management fee (%)	Net asset value per unit (\$)	Units outstanding
InvestmentPlus	1,000,000	2.42	1.59	26.5236	76,460

F-Class

This section shows the information specific to the F-Class sales charge option of this fund. Funds in the F-Class sales charge option are available for investors who have feebased or wrap accounts with their dealer.

What you pay

- Sales charges are generally negotiated between you and your dealer
- · Collection of these fees will occur within the dealer account and not from the contract
- These are separate fees in addition to the MER

Guarantee option	Minimum investment (\$)	MER (%)	Management fee (%)	Net asset value per unit (\$)	Units outstanding
InvestmentPlus	2,500	2.05	1.45	24.9503	10

For more information

This summary may not contain all the information you need. Please read the Information Folder and Contract or you may contact us at:

Manulife

500 King Street North, Waterloo ON N2J4C6 www.manulifeim.ca Canada, Outside of Quebec 1-888-790-4387

Quebec & French Business 1-800-355-6776

Manulife Dividend Income GIF Select

Effective June 1, 2023 or thereabout, the deferred and low load sales charge options, where offered, will no longer be available for purchase and subsequent deposit.

Ouick Facts

Date Fund Available: October 2013 Underlying Fund Manager: Manulife Investment Management Limited Total Fund Value: \$1,120,662,875

Date Fund Created: April 2013 Total Units Outstanding: 50,769,769

Portfolio Turnover Rate: 6.81%

Guarantee option	Minimum investment (\$)	MER (%)	Management fee (%)	Net asset value per unit (\$)	Units outstanding
InvestmentPlus	2,500	2.78	2.22	22.1967	38,455,486

Contracts opened on or after October 28, 2013 will not have access to funds in the IncomePlus Series unless it is a sale resulting from a transfer from an existing contract that holds the IncomePlus Series. EstatePlus Series is only available to clients with GIF Select contracts opened on or before May 13, 2016. For information on Elite and F-Class sales charge options, refer to page 3.

What does the fund invest in?

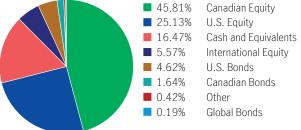
This segregated fund has a "fund-of-fund" structure and invests into the Manulife Dividend Income Fund. The underlying mutual fund trust holds primarily Canadian equities.

Top 10 investments (of the underlying fund)

, , , , , , , , , , , , , , , , , , , ,	
FirstService Corporation	4.21%
Thomson Reuters Corp. Com New	4.12%
Cadence Design Systems Inc.	4.08%
Danaher Corp.	4.06%
Roper Technologies Inc.	4.06%
Thermo Fisher Scientific Inc.	4.05%
Waste Connections Inc.	4.04%
Constellation Software Inc.	4.02%
Canadian Pacific Railway Ltd.	4.01%
Canadian National Railwaypany	3.99%
Total	40.65%

Total investments: 100

Investment Segmentation 4



Are there any guarantees?

This fund is being offered under an insurance contract. It comes with guarantees that may protect your investment if the markets go down. The MER includes a separate insurance fee that is charged for the guarantees. For details, please refer to the Information Folder and Contract.

How has the fund performed?

This section tells you how the fund has performed over the past 9 years for a contractholder who has chosen InvestmentPlus Series. Returns are after the MER has been deducted.

It's important to note that this doesn't tell you how the fund will perform in the future.

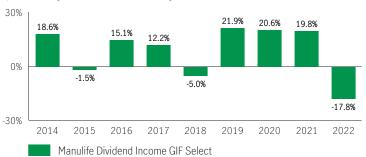
Also, your actual return will depend on the guarantee option and sales charge option you choose and on your personal tax situation.

Average return

A person who invested \$1,000 in the fund and chose the InvestmentPlus Series on October 7, 2013 has \$2,220.20 on December 31, 2022. This works out to an average of 9.02% per year.

Year-by-year returns Any values close to zero may not be visible.

This chart shows how the fund has performed in each of the past 9 years for a contractholder who chose the InvestmentPlus Series. In the last 9 years the fund was up in value 6 years and down in value 3 years.



For illustration purposes only. Actual segregated fund performance could be expected to vary and will depend on the guarantee option you choose.

How risky is it?

The value of your investments can go down. Please see the Information Folder for further details.



Who is this fund for?

This fund may be right for a person seeking the potential for growth and who is comfortable with the ups and downs of the equity market.

The following tables show the fees and expenses you could pay to invest in or sell units of the fund, and will depend on the guarantee option and sales charge option you choose. The ongoing fees and expenses are different for each guarantee option.

1. Sales Charges

Sales charge option	What you pay		How it works
Front End Sales Charge	Up to 5.0% of the amount you invest		You and your advisor decide on the rate The initial sales charge is deducted from the amount you invest. It is paid as a commission
Deferred Sales Charge (DSC) *	If you sell within: 1 year of buying 2 years of buying 3 years of buying 4 years of buying 5 years of buying 6 years of buying 7 years of buying After 7 years	% 5.50 5.00 5.00 4.00 4.00 3.00 2.00 0.00	The sales charge is deducted from the amount you sell You can sell up to 10% (20% for RRIF tax types) of your units each year without paying a sales charge You can switch to units of other funds within the same guarantee option and sales charge option without paying any sales charge. The sales charge schedule will be based on the date you invest in your first fund Any sales charge you pay goes to Manulife
Low Load Sales Charge *	If you sell within: 1 year of buying 2 years of buying 3 years of buying After 3 years	% 2.50 2.00 1.50 0.00	
No Load Sales Charge	There are no charges to you.		When you invest, Manulife pays a commission of up to 3.0%. Your servicing advisor may have to return a portion of the commission to Manulife if you sell units within the first 2 or 4 years from deposit, depending on the applicable chargeback schedule.

^{*} Back-end and low-load sales charge options no longer allow new deposits, subsequent deposits, new or existing PACs or switches in from other sales charge options. Switches within the same sales charge option are permitted. Existing investments in these sales charge options will remain invested and the existing sales charge schedule will apply to any withdrawals.

2. Ongoing Fund Expenses

The management expense ratio (MER) includes the management fee and operating expenses of the fund and, if applicable, any underlying fund(s). The MER includes the insurance cost for the guarantee. You don't pay these expenses directly. MERs and guarantee fees affect you because they reduce the return you get on your investment. For details about how the guarantees work, see your Information Folder and Contract.

Guarantee option	MER (Annual rate as a % of	Management fee	Fund fee
	the fund value)	(%)	rate (%)
InvestmentPlus	2.78	2.22	_

Trailing commission

Manulife pays a trailing commission of up to 1.00% of the value of your investments each year for as long as you own the fund. It is for the services and advice your advisor provides to you. The trailing commission is paid out of the management fee. You don't pay these expenses directly. The rate depends on the sales charge option you choose.

3. Other Fees

Trading Fees apply to all guarantee options and sales charge options and are paid to Manulife.

Fee	What you pay	
Frequent Trading Fee	uent Trading Fee 2% of the value of units you trade for switches exceeding 5 per year.	
Early Withdrawal Fee 2% of the value of units you sell or transfer within 90 days of buying them.		

What if I change my mind?

You can change your mind about your investment in a fund within two business days of the earlier of the date you received confirmation or five business days after it is mailed. You can also change your mind about subsequent transactions you make under the contract within two business days of the earlier of the date you received confirmation or five business days after it is mailed. In this case, the right to cancel only applies to the new transaction.

Unless otherwise noted, the investment objective of the underlying fund is the same or substantially similar as the segregated fund objective. Refer to the underlying fund Prospectus and/or the Investment Policy Statement (IPS) for the complete objective and strategy of the underlying fund.

Objective: This Canadian Equity Fund seeks to provide a combination of income and long-term capital appreciation. The Fund will invest in a diversified portfolio, of which the equity portion will be comprised of mainly Canadian dividend paying common and preferred equity securities. The Fund may also invest in real estate investment trusts ("REITs") and royalty trusts. A portion of the Fund's assets may also be held in foreign securities.

Strategy: This Fund will invest in units of the underlying mutual fund or a substantially similar fund.

Information specific to Elite and F-Class sales charge options

Elite (available only to GIF Select InvestmentPlus contracts opened on or before October 3, 2014)

This section shows the information specific to the Elite sales charge option of this fund. When investing a minimum of \$1 million dollars you may qualify for Elite pricing which offers a lower management expense ratio than other sales charge options in the same product.

What you pay

- For the Elite front-end sales charge option, you pay up to 3.0% of the amount you invest.
- For the Elite back-end and Elite low-load sales charge options, refer to the sales charge table on page 2 for details.
- These are separate fees in addition to the MER.

Guarantee option	Minimum investment (\$)	MER (%)	Management fee (%)	Net asset value per unit (\$)	Units outstanding
InvestmentPlus	1,000,000	1.71	1.54	24.5311	477,139

F-Class

This section shows the information specific to the F-Class sales charge option of this fund. Funds in the F-Class sales charge option are available for investors who have feebased or wrap accounts with their dealer.

What you pay

- · Sales charges are generally negotiated between you and your dealer
- Collection of these fees will occur within the dealer account and not from the contract
- These are separate fees in addition to the MER

Guarantee option	Minimum investment (\$)	MER (%)	Management fee (%)	Net asset value per unit (\$)	Units outstanding
InvestmentPlus	2,500	1.68	1.41	24.4124	76,746

For more information

This summary may not contain all the information you need. Please read the Information Folder and Contract or you may contact us at:

Manulife

500 King Street North, Waterloo ON N2J4C6 www.manulifeim.ca Canada, Outside of Quebec 1-888-790-4387 Quebec & French Business 1-800-355-6776

Manulife Fundamental Dividend GIF Select

Effective June 1, 2023 or thereabout, the deferred and low load sales charge options, where offered, will no longer be available for purchase and subsequent deposit.

Quick Facts

Date Fund Available: May 2019 Underlying Fund Manager: Manulife Investment Management Limited Total Fund Value: \$255,963,215

Date Fund Created: October 2007 Total Units Outstanding: 12,465,740 Portfolio Turnover Rate: 10.06%

Guarantee option	Minimum investment (\$)	MER (%)	Management fee (%)	Net asset value per unit (\$)	Units outstanding
InvestmentPlus	2,500	2.77	2.47	12.7499	2,103,584

Contracts opened on or after October 28, 2013 will not have access to funds in the IncomePlus Series unless it is a sale resulting from a transfer from an existing contract that holds the IncomePlus Series. EstatePlus Series is only available to clients with GIF Select contracts opened on or before May 13, 2016. For information on Elite and F-Class sales charge options, refer to page 3.

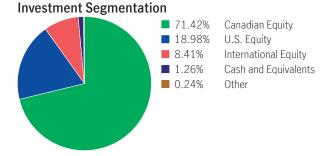
What does the fund invest in?

This segregated fund has a "fund-of-fund" structure and invests into the Manulife Fundamental Dividend Fund. The underlying mutual fund trust holds primarily Canadian and foreign equities.

Top 10 investments (of the underlying fund)

Toronto-Dominion Bank Com New	8.01%
Suncor Energy Inc.	5.88%
Enbridge Inc.	5.28%
Royal Bank of Canada	4.65%
Sun Life Financial Inc.	3.61%
Bank of Montreal	3.50%
Canadian National Railwaypany	3.24%
Telus Corp.	3.20%
Ahold Delhaize N.V. Sponsored ADR Sponsored Adr New 2016	3.08%
Oracle Corp.	3.06%
Total	43.51%

Total investments: 41



Are there any guarantees?

This fund is being offered under an insurance contract. It comes with guarantees that may protect your investment if the markets go down. The MER includes a separate insurance fee that is charged for the guarantees. For details, please refer to the Information Folder and Contract.

How has the fund performed?

This section tells you how the fund has performed over the past 3 years for a contractholder who has chosen InvestmentPlus Series. Returns are after the MER has been deducted.

It's important to note that this doesn't tell you how the fund will perform in the future.

Also, your actual return will depend on the guarantee option and sales charge option you choose and on your personal tax situation.

Average return

A person who invested \$1,000 in the fund and chose the InvestmentPlus Series on May 27, 2019 has \$1,275.46 on December 31, 2022. This works out to an average of 7.00% per year.

Year-by-year returns Any values close to zero may not be visible.

This chart shows how the fund has performed in each of the past 3 years for a contractholder who chose the InvestmentPlus Series. In the last 3 years the fund was up in value 1 year and down in value 2 years.



For illustration purposes only. Actual segregated fund performance could be expected to vary and will depend on the guarantee option you choose.

How risky is it?

The value of your investments can go down. Please see the Information Folder for further details.



Who is this fund for?

This Fund may be right for people seeking potential capital growth and income. They are comfortable with the risks of investing in equities.

The following tables show the fees and expenses you could pay to invest in or sell units of the fund, and will depend on the guarantee option and sales charge option you choose. The ongoing fees and expenses are different for each guarantee option.

1. Sales Charges

Sales charge option	What you pay		How it works
Front End Sales Charge	Up to 5.0% of the amount you invest		You and your advisor decide on the rate The initial sales charge is deducted from the amount you invest. It is paid as a commission
Deferred Sales Charge (DSC) *	If you sell within: 1 year of buying 2 years of buying 3 years of buying 4 years of buying 5 years of buying 6 years of buying 7 years of buying After 7 years	% 5.50 5.00 5.00 4.00 4.00 3.00 2.00 0.00	The sales charge is deducted from the amount you sell You can sell up to 10% (20% for RRIF tax types) of your units each year without paying a sales charge You can switch to units of other funds within the same guarantee option and sales charge option without paying any sales charge. The sales charge schedule will be based on the date you invest in your first fund Any sales charge you pay goes to Manulife
Low Load Sales Charge *	If you sell within: 1 year of buying 2 years of buying 3 years of buying After 3 years	% 2.50 2.00 1.50 0.00	
No Load Sales Charge	There are no charges to you.		When you invest, Manulife pays a commission of up to 3.0%. Your servicing advisor may have to return a portion of the commission to Manulife if you sell units within the first 2 or 4 years from deposit, depending on the applicable chargeback schedule.

^{*} Back-end and low-load sales charge options no longer allow new deposits, subsequent deposits, new or existing PACs or switches in from other sales charge options. Switches within the same sales charge option are permitted. Existing investments in these sales charge options will remain invested and the existing sales charge schedule will apply to any withdrawals.

2. Ongoing Fund Expenses

The management expense ratio (MER) includes the management fee and operating expenses of the fund and, if applicable, any underlying fund(s). The MER includes the insurance cost for the guarantee. You don't pay these expenses directly. MERs and guarantee fees affect you because they reduce the return you get on your investment. For details about how the guarantees work, see your Information Folder and Contract.

Guarantee option	MER (Annual rate as a % of	Management fee	Fund fee
	the fund value)	(%)	rate (%)
InvestmentPlus	2.77	2.47	_

Trailing commission

Manulife pays a trailing commission of up to 1.00% of the value of your investments each year for as long as you own the fund. It is for the services and advice your advisor provides to you. The trailing commission is paid out of the management fee. You don't pay these expenses directly. The rate depends on the sales charge option you choose.

3. Other Fees

Trading Fees apply to all guarantee options and sales charge options and are paid to Manulife.

Fee	What you pay	
Frequent Trading Fee 2% of the value of units you trade for switches exceeding 5 per year.		
Early Withdrawal Fee 2% of the value of units you sell or transfer within 90 days of buying them.		

What if I change my mind?

You can change your mind about your investment in a fund within two business days of the earlier of the date you received confirmation or five business days after it is mailed. You can also change your mind about subsequent transactions you make under the contract within two business days of the earlier of the date you received confirmation or five business days after it is mailed. In this case, the right to cancel only applies to the new transaction.

Unless otherwise noted, the investment objective of the underlying fund is the same or substantially similar as the segregated fund objective. Refer to the underlying fund Prospectus and/or the Investment Policy Statement (IPS) for the complete objective and strategy of the underlying fund.

Objective: This Canadian Equity Fund seeks to generate a combination of capital growth and income by primarily investing in a diversified portfolio of high-yielding equity and equity-type securities. The Fund may also invest in fixed income investments and money market instruments.

Strategy: This Fund will invest in units of the underlying mutual fund or a substantially similar fund.

Information specific to Elite and F-Class sales charge options

Elite (available only to GIF Select InvestmentPlus contracts opened on or before October 3, 2014)

This section shows the information specific to the Elite sales charge option of this fund. When investing a minimum of \$1 million dollars you may qualify for Elite pricing which offers a lower management expense ratio than other sales charge options in the same product.

What you pay

- For the Elite front-end sales charge option, you pay up to 3.0% of the amount you invest.
- For the Elite back-end and Elite low-load sales charge options, refer to the sales charge table on page 2 for details.
- These are separate fees in addition to the MER.

Guarantee option	Minimum investment (\$)	MER (%)	Management fee (%)	Net asset value per unit (\$)	Units outstanding
InvestmentPlus	1,000,000	2.20	1.93	12.9427	138,344

F-Class

This section shows the information specific to the F-Class sales charge option of this fund. Funds in the F-Class sales charge option are available for investors who have feebased or wrap accounts with their dealer.

What you pay

- Sales charges are generally negotiated between you and your dealer
- Collection of these fees will occur within the dealer account and not from the contract
- These are separate fees in addition to the MER

Guarantee option	Minimum investment (\$)	MER (%)	Management fee (%)	Net asset value per unit (\$)	Units outstanding
InvestmentPlus	2,500	1.68	1.47	13.3180	10

For more information

This summary may not contain all the information you need. Please read the Information Folder and Contract or you may contact us at:

Manulife

500 King Street North, Waterloo ON N2J4C6 www.manulifeim.ca Canada, Outside of Quebec 1-888-790-4387

Quebec & French Business 1-800-355-6776

Manulife Growth Opportunities GIF Select

Effective June 1, 2023 or thereabout, the deferred and low load sales charge options, where offered, will no longer be available for purchase and subsequent deposit.

Ouick Facts

Date Fund Available: October 2009Underlying Fund Manager: Manulife Investment Management LimitedTotal Fund Value: \$42,000,187Date Fund Created: July 2002Total Units Outstanding: 1,877,926Portfolio Turnover Rate: 12.69%

Guarantee option	Minimum investment (\$)	MER (%)	Management fee (%)	Net asset value per unit (\$)	Units outstanding
InvestmentPlus	2,500	2.91	2.34	19.5075	1,077,978

Contracts opened on or after October 28, 2013 will not have access to funds in the IncomePlus Series unless it is a sale resulting from a transfer from an existing contract that holds the IncomePlus Series. EstatePlus Series is only available to clients with GIF Select contracts opened on or before May 13, 2016. For information on Elite and F-Class sales charge options, refer to page 3.

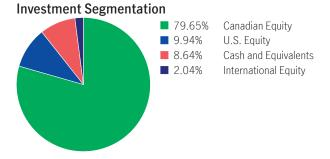
What does the fund invest in?

This segregated fund has a "fund-of-fund" structure and invests into the Manulife Growth Opportunities Fund. The underlying mutual fund trust holds primarily Canadian equities.

Top 10 investments (of the underlying fund)

Wheaton Precious Metals Corp.	3.45%
SSR Mining Inc.	3.36%
Gov. of Canada, 1/5/2023	3.12%
StorageVault Canada Inc.	2.88%
Enerplus Corporation	2.82%
Northland Power Inc.	2.73%
Jamieson Wellness Inc.	2.57%
Pet Valu Holdings Ltd.	2.54%
Innergex Renewable Energy Inc.	2.46%
Whitecap Resources Inc. Com New	2.41%
Total	28.34%

Total investments: 52



Are there any guarantees?

This fund is being offered under an insurance contract. It comes with guarantees that may protect your investment if the markets go down. The MER includes a separate insurance fee that is charged for the guarantees. For details, please refer to the Information Folder and Contract.

How has the fund performed?

This section tells you how the fund has performed over the past 10 years for a contractholder who has chosen InvestmentPlus Series. Returns are after the MER has been deducted.

It's important to note that this doesn't tell you how the fund will perform in the future.

Also, your actual return will depend on the guarantee option and sales charge option you choose and on your personal tax situation.

Average return

A person who invested \$1,000 in the fund and chose the InvestmentPlus Series 10 years ago has \$1,641.45 on December 31, 2022. This works out to an average of 5.08% per year.

Year-by-year returns Any values close to zero may not be visible.

This chart shows how the fund has performed in each of the past 10 years for a contractholder who chose the InvestmentPlus Series. In the last 10 years the fund was up in value 7 years and down in value 3 years.



For illustration purposes only. Actual segregated fund performance could be expected to vary and will depend on the guarantee option you choose.

How risky is it?

The value of your investments can go down. Please see the Information Folder for further details.



Who is this fund for?

The following tables show the fees and expenses you could pay to invest in or sell units of the fund, and will depend on the guarantee option and sales charge option you choose. The ongoing fees and expenses are different for each guarantee option.

1. Sales Charges

Sales charge option	What you pay		How it works
Front End Sales Charge	Up to 5.0% of the amount you invest		You and your advisor decide on the rate The initial sales charge is deducted from the amount you invest. It is paid as a commission
Deferred Sales Charge (DSC) *	If you sell within: 1 year of buying 2 years of buying 3 years of buying 4 years of buying 5 years of buying 6 years of buying 7 years of buying After 7 years	% 5.50 5.00 5.00 4.00 4.00 3.00 2.00 0.00	The sales charge is deducted from the amount you sell You can sell up to 10% (20% for RRIF tax types) of your units each year without paying a sales charge You can switch to units of other funds within the same guarantee option and sales charge option without paying any sales charge. The sales charge schedule will be based on the date you invest in your first fund Any sales charge you pay goes to Manulife
Low Load Sales Charge *	If you sell within: 1 year of buying 2 years of buying 3 years of buying After 3 years	% 2.50 2.00 1.50 0.00	
No Load Sales Charge	There are no charges to you.		When you invest, Manulife pays a commission of up to 3.0%. Your servicing advisor may have to return a portion of the commission to Manulife if you sell units within the first 2 or 4 years from deposit, depending on the applicable chargeback schedule.

^{*} Back-end and low-load sales charge options no longer allow new deposits, subsequent deposits, new or existing PACs or switches in from other sales charge options. Switches within the same sales charge option are permitted. Existing investments in these sales charge options will remain invested and the existing sales charge schedule will apply to any withdrawals.

2. Ongoing Fund Expenses

The management expense ratio (MER) includes the management fee and operating expenses of the fund and, if applicable, any underlying fund(s). The MER includes the insurance cost for the guarantee. You don't pay these expenses directly. MERs and guarantee fees affect you because they reduce the return you get on your investment. For details about how the guarantees work, see your Information Folder and Contract.

Guarantee option	MER (Annual rate as a % of	Management fee	Fund fee
	the fund value)	(%)	rate (%)
InvestmentPlus	2.91	2.34	_

Trailing commission

Manulife pays a trailing commission of up to 1.00% of the value of your investments each year for as long as you own the fund. It is for the services and advice your advisor provides to you. The trailing commission is paid out of the management fee. You don't pay these expenses directly. The rate depends on the sales charge option you choose.

3. Other Fees

Trading Fees apply to all guarantee options and sales charge options and are paid to Manulife.

Fee What you pay	
Frequent Trading Fee	2% of the value of units you trade for switches exceeding 5 per year.
Early Withdrawal Fee 2% of the value of units you sell or transfer within 90 days of buying them.	

What if I change my mind?

You can change your mind about your investment in a fund within two business days of the earlier of the date you received confirmation or five business days after it is mailed. You can also change your mind about subsequent transactions you make under the contract within two business days of the earlier of the date you received confirmation or five business days after it is mailed. In this case, the right to cancel only applies to the new transaction.

Unless otherwise noted, the investment objective of the underlying fund is the same or substantially similar as the segregated fund objective. Refer to the underlying fund Prospectus and/or the Investment Policy Statement (IPS) for the complete objective and strategy of the underlying fund.

Objective: This Canadian Equity Fund aims to obtain long-term capital growth. The Fund invests primarily in high quality securities and convertible instruments of small- and mid-cap Canadian companies.

Strategy: This Fund will invest in units of the underlying mutual fund or a substantially similar fund.

Information specific to Elite and F-Class sales charge options

Elite (available only to GIF Select InvestmentPlus contracts opened on or before October 3, 2014)

This section shows the information specific to the Elite sales charge option of this fund. When investing a minimum of \$1 million dollars you may qualify for Elite pricing which offers a lower management expense ratio than other sales charge options in the same product.

What you pay

- For the Elite front-end sales charge option, you pay up to 3.0% of the amount you invest.
- For the Elite back-end and Elite low-load sales charge options, refer to the sales charge table on page 2 for details.
- These are separate fees in addition to the MER.

Guarantee option	Minimum investment (\$)	MER (%)	Management fee (%)	Net asset value per unit (\$)	Units outstanding
InvestmentPlus	1,000,000	2.20	1.73	21.5455	10

F-Class

This section shows the information specific to the F-Class sales charge option of this fund. Funds in the F-Class sales charge option are available for investors who have feebased or wrap accounts with their dealer.

What you pay

- Sales charges are generally negotiated between you and your dealer
- Collection of these fees will occur within the dealer account and not from the contract
- These are separate fees in addition to the MER

Guarantee option	Minimum investment (\$)	MER (%)	Management fee (%)	Net asset value per unit (\$)	Units outstanding
InvestmentPlus	2,500	1.77	1.45	17.6040	10

For more information

This summary may not contain all the information you need. Please read the Information Folder and Contract or you may contact us at:

Manulife

500 King Street North, Waterloo ON N2J4C6 www.manulifeim.ca

Canada, Outside of Quebec 1-888-790-4387 Quebec & French Business 1-800-355-6776

Manulife CI Canadian Investment GIF Select

Effective June 1, 2023 or thereabout, the deferred and low load sales charge options, where offered, will no longer be available for purchase and subsequent deposit.

Ouick Facts

Date Fund Available: October 2009Underlying Fund Manager: Cl Investments Inc.Total Fund Value: \$50,138,247Date Fund Created: January 1998Total Units Outstanding: 2,343,538Portfolio Turnover Rate: 0.81%

Guarantee option	Minimum investment (\$)	MER (%)	Management fee (%)	Net asset value per unit (\$)	Units outstanding
InvestmentPlus	2,500	3.11	2.24	14.6493	488,599

Contracts opened on or after October 28, 2013 will not have access to funds in the IncomePlus Series unless it is a sale resulting from a transfer from an existing contract that holds the IncomePlus Series. EstatePlus Series is only available to clients with GIF Select contracts opened on or before May 13, 2016. For information on Elite and F-Class sales charge options, refer to page 3.

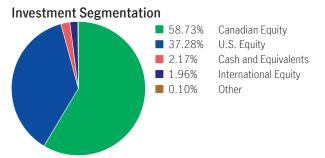
What does the fund invest in?

This segregated fund has a "fund-of-fund" structure and invests into the CI Canadian Investment Fund. The underlying mutual fund trust holds primarily Canadian and U.S. equities.

Top 10 investments (of the underlying fund)

	,
Royal Bank of Canada	4.25%
Humana Inc.	4.04%
Mastercard Inc. CI A	3.79%
Toronto-Dominion Bank Com New	3.79%
Microsoft Corp.	3.71%
Canadian Natural Resources Ltd.	3.36%
Danaher Corp.	3.35%
Constellation Software Inc.	3.24%
Amazon.com Inc.	3.15%
Thomson Reuters Corp. Com New	3.08%
Total	35.76%

Total investments: 38



Are there any guarantees?

This fund is being offered under an insurance contract. It comes with guarantees that may protect your investment if the markets go down. The MER includes a separate insurance fee that is charged for the guarantees. For details, please refer to the Information Folder and Contract.

How has the fund performed?

This section tells you how the fund has performed over the past 10 years for a contractholder who has chosen InvestmentPlus Series. Returns are after the MER has been deducted.

It's important to note that this doesn't tell you how the fund will perform in the future.

Also, your actual return will depend on the guarantee option and sales charge option you choose and on your personal tax situation.

Average return

A person who invested \$1,000 in the fund and chose the InvestmentPlus Series 10 years ago has \$1,315.54 on December 31, 2022. This works out to an average of 2.78% per year.

Year-by-year returns Any values close to zero may not be visible.

This chart shows how the fund has performed in each of the past 10 years for a contractholder who chose the InvestmentPlus Series. In the last 10 years the fund was up in value 6 years and down in value 4 years.



For illustration purposes only. Actual segregated fund performance could be expected to vary and will depend on the guarantee option you choose.

How risky is it?

The value of your investments can go down. Please see the Information Folder for further details.



Who is this fund for?

The following tables show the fees and expenses you could pay to invest in or sell units of the fund, and will depend on the guarantee option and sales charge option you choose. The ongoing fees and expenses are different for each guarantee option.

1. Sales Charges

Sales charge option	What you pay		How it works
Front End Sales Charge	Up to 5.0% of the amount you invest		You and your advisor decide on the rate The initial sales charge is deducted from the amount you invest. It is paid as a commission
Deferred Sales Charge (DSC) *	If you sell within: 1 year of buying 2 years of buying 3 years of buying 4 years of buying 5 years of buying 6 years of buying 7 years of buying After 7 years	% 5.50 5.00 5.00 4.00 4.00 3.00 2.00 0.00	The sales charge is deducted from the amount you sell You can sell up to 10% (20% for RRIF tax types) of your units each year without paying a sales charge You can switch to units of other funds within the same guarantee option and sales charge option without paying any sales charge. The sales charge schedule will be based on the date you invest in your first fund Any sales charge you pay goes to Manulife
Low Load Sales Charge *	If you sell within: 1 year of buying 2 years of buying 3 years of buying After 3 years	% 2.50 2.00 1.50 0.00	
No Load Sales Charge	There are no charges to you.		When you invest, Manulife pays a commission of up to 3.0%. Your servicing advisor may have to return a portion of the commission to Manulife if you sell units within the first 2 or 4 years from deposit, depending on the applicable chargeback schedule.

^{*} Back-end and low-load sales charge options no longer allow new deposits, subsequent deposits, new or existing PACs or switches in from other sales charge options. Switches within the same sales charge option are permitted. Existing investments in these sales charge options will remain invested and the existing sales charge schedule will apply to any withdrawals.

2. Ongoing Fund Expenses

The management expense ratio (MER) includes the management fee and operating expenses of the fund and, if applicable, any underlying fund(s). The MER includes the insurance cost for the guarantee. You don't pay these expenses directly. MERs and guarantee fees affect you because they reduce the return you get on your investment. For details about how the guarantees work, see your Information Folder and Contract.

Guarantee option	MER (Annual rate as a % of	Management fee	Fund fee
	the fund value)	(%)	rate (%)
InvestmentPlus	3.11	2.24	_

Trailing commission

Manulife pays a trailing commission of up to 1.00% of the value of your investments each year for as long as you own the fund. It is for the services and advice your advisor provides to you. The trailing commission is paid out of the management fee. You don't pay these expenses directly. The rate depends on the sales charge option you choose.

3. Other Fees

Trading Fees apply to all guarantee options and sales charge options and are paid to Manulife.

Fee	What you pay			
Frequent Trading Fee 2% of the value of units you trade for switches exceeding 5 per year.				
Early Withdrawal Fee 2% of the value of units you sell or transfer within 90 days of buying them.				

What if I change my mind?

You can change your mind about your investment in a fund within two business days of the earlier of the date you received confirmation or five business days after it is mailed. You can also change your mind about subsequent transactions you make under the contract within two business days of the earlier of the date you received confirmation or five business days after it is mailed. In this case, the right to cancel only applies to the new transaction.

Unless otherwise noted, the investment objective of the underlying fund is the same or substantially similar as the segregated fund objective. Refer to the underlying fund Prospectus and/or the Investment Policy Statement (IPS) for the complete objective and strategy of the underlying fund.

Objective: This fund's objective is to obtain maximum long-term capital growth. It invests primarily in equity and equity-related securities of high-quality, large and mid-capitalization Canadian companies that the portfolio advisor believes have good potential for future growth.

Strategy: This Fund will invest in units of the underlying mutual fund or a substantially similar fund.

Information specific to Elite and F-Class sales charge options

Elite (available only to GIF Select InvestmentPlus contracts opened on or before October 3, 2014)

This section shows the information specific to the Elite sales charge option of this fund. When investing a minimum of \$1 million dollars you may qualify for Elite pricing which offers a lower management expense ratio than other sales charge options in the same product.

What you pay

- For the Elite front-end sales charge option, you pay up to 3.0% of the amount you invest.
- For the Elite back-end and Elite low-load sales charge options, refer to the sales charge table on page 2 for details.
- These are separate fees in addition to the MER.

Guarantee option	Minimum investment (\$)	MER (%)	Management fee (%)	Net asset value per unit (\$)	Units outstanding
InvestmentPlus	1,000,000	2.30	1.62	16.0706	857

F-Class

This section shows the information specific to the F-Class sales charge option of this fund. Funds in the F-Class sales charge option are available for investors who have feebased or wrap accounts with their dealer.

What you pay

- Sales charges are generally negotiated between you and your dealer
- Collection of these fees will occur within the dealer account and not from the contract
- These are separate fees in addition to the MER

Guarantee option	Minimum investment (\$)	MER (%)	Management fee (%)	Net asset value per unit (\$)	Units outstanding
InvestmentPlus	2,500	2.10	1.48	15.8489	11

For more information

This summary may not contain all the information you need. Please read the Information Folder and Contract or you may contact us at:

Manulife

500 King Street North, Waterloo ON N2J4C6 www.manulifeim.ca Canada, Outside of Quebec 1-888-790-4387

Quebec & French Business 1-800-355-6776

Manulife Dividend Income Plus GIF Select

Effective June 1, 2023 or thereabout, the deferred and low load sales charge options, where offered, will no longer be available for purchase and subsequent deposit.

Ouick Facts

Date Fund Available: June 2018 Underlying Fund Manager: Manulife Investment Management Limited Total Fund Value: \$124,229,713

Date Fund Created: October 2013 Total Units Outstanding: 11,204,523 Portfolio Turnover Rate: 14.20%

Guarantee option	Minimum investment (\$)	MER (%)	Management fee (%)	Net asset value per unit (\$)	Units outstanding
InvestmentPlus	2,500	2.79	2.45	10.4522	7,237,994

Contracts opened on or after October 28, 2013 will not have access to funds in the IncomePlus Series unless it is a sale resulting from a transfer from an existing contract that holds the IncomePlus Series. EstatePlus Series is only available to clients with GIF Select contracts opened on or before May 13, 2016. For information on Elite and F-Class sales charge options, refer to page 3.

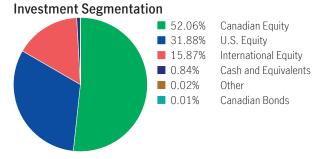
What does the fund invest in?

This segregated fund has a "fund-of-fund" structure and invests into the Manulife Dividend Income Plus Fund. The underlying mutual fund trust holds primarily Canadian equities.

Top 10 investments (of the underlying fund)

Constellation Software Inc.	3.97%
GFL Environmental Inc. Sub Vtg Shs	3.79%
Trisura Group Ltd. Com New	3.77%
FirstService Corporation	3.60%
Canadian Pacific Railway Ltd.	3.58%
Fairfax Financial Holdings Ltd. Sub Vtg	3.49%
Microsoft Corp.	3.27%
Brookfield Corporation Vtg Shs Cl A	3.24%
Restaurant Brands International Inc.	3.19%
Charles Schwab Corp.	2.96%
Total	34.85%

Total investments: 68



Are there any guarantees?

This fund is being offered under an insurance contract. It comes with guarantees that may protect your investment if the markets go down. The MER includes a separate insurance fee that is charged for the guarantees. For details, please refer to the Information Folder and Contract.

How has the fund performed?

This section tells you how the fund has performed over the past 4 years for a contractholder who has chosen InvestmentPlus Series. Returns are after the MER has been deducted.

It's important to note that this doesn't tell you how the fund will perform in the future.

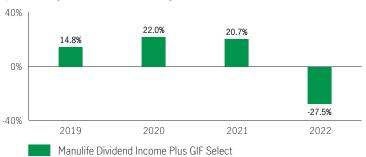
Also, your actual return will depend on the guarantee option and sales charge option you choose and on your personal tax situation.

Average return

A person who invested \$1,000 in the fund and chose the InvestmentPlus Series on June 22, 2018 has \$1,045.25 on December 31, 2022. This works out to an average of 0.98% per year.

Year-by-year returns Any values close to zero may not be visible.

This chart shows how the fund has performed in each of the past 4 years for a contractholder who chose the InvestmentPlus Series. In the last 4 years the fund was up in value 3 years and down in value 1 year.



For illustration purposes only. Actual segregated fund performance could be expected to vary and will depend on the guarantee option you choose.

How risky is it?

The value of your investments can go down. Please see the Information Folder for further details.



Who is this fund for?

The following tables show the fees and expenses you could pay to invest in or sell units of the fund, and will depend on the guarantee option and sales charge option you choose. The ongoing fees and expenses are different for each guarantee option.

1. Sales Charges

Sales charge option	What you pay		How it works
Front End Sales Charge	Up to 5.0% of the amount you invest		You and your advisor decide on the rate The initial sales charge is deducted from the amount you invest. It is paid as a commission
Deferred Sales Charge (DSC) *	If you sell within: 1 year of buying 2 years of buying 3 years of buying 4 years of buying 5 years of buying 6 years of buying 7 years of buying After 7 years	% 5.50 5.00 5.00 4.00 4.00 3.00 2.00 0.00	The sales charge is deducted from the amount you sell You can sell up to 10% (20% for RRIF tax types) of your units each year without paying a sales charge You can switch to units of other funds within the same guarantee option and sales charge option without paying any sales charge. The sales charge schedule will be based on the date you invest in your first fund Any sales charge you pay goes to Manulife
Low Load Sales Charge *	If you sell within: 1 year of buying 2 years of buying 3 years of buying After 3 years	% 2.50 2.00 1.50 0.00	
No Load Sales Charge	There are no charges to you.		When you invest, Manulife pays a commission of up to 3.0%. Your servicing advisor may have to return a portion of the commission to Manulife if you sell units within the first 2 or 4 years from deposit, depending on the applicable chargeback schedule.

^{*} Back-end and low-load sales charge options no longer allow new deposits, subsequent deposits, new or existing PACs or switches in from other sales charge options. Switches within the same sales charge option are permitted. Existing investments in these sales charge options will remain invested and the existing sales charge schedule will apply to any withdrawals.

2. Ongoing Fund Expenses

The management expense ratio (MER) includes the management fee and operating expenses of the fund and, if applicable, any underlying fund(s). The MER includes the insurance cost for the guarantee. You don't pay these expenses directly. MERs and guarantee fees affect you because they reduce the return you get on your investment. For details about how the guarantees work, see your Information Folder and Contract.

Guarantee option	MER (Annual rate as a % of	Management fee	Fund fee
	the fund value)	(%)	rate (%)
InvestmentPlus	2.79	2.45	_

Trailing commission

Manulife pays a trailing commission of up to 1.00% of the value of your investments each year for as long as you own the fund. It is for the services and advice your advisor provides to you. The trailing commission is paid out of the management fee. You don't pay these expenses directly. The rate depends on the sales charge option you choose.

3. Other Fees

Trading Fees apply to all guarantee options and sales charge options and are paid to Manulife.

Fee	What you pay			
Frequent Trading Fee 2% of the value of units you trade for switches exceeding 5 per year.				
Early Withdrawal Fee 2% of the value of units you sell or transfer within 90 days of buying them.				

What if I change my mind?

You can change your mind about your investment in a fund within two business days of the earlier of the date you received confirmation or five business days after it is mailed. You can also change your mind about subsequent transactions you make under the contract within two business days of the earlier of the date you received confirmation or five business days after it is mailed. In this case, the right to cancel only applies to the new transaction.

Unless otherwise noted, the investment objective of the underlying fund is the same or substantially similar as the segregated fund objective. Refer to the underlying fund Prospectus and/or the Investment Policy Statement (IPS) for the complete objective and strategy of the underlying fund.

Objective: This Canadian Equity Fund seeks to obtain capital appreciation, preservation and dividend income. The Fund will invest in a diversified portfolio, of which the equity portion will be comprised of mainly Canadian and U.S. equity securities. A portion of the Fund's assets may also be held in securities outside of North America.

Strategy: This Fund will invest in units of the underlying mutual fund or a substantially similar fund.

Information specific to Elite and F-Class sales charge options

Elite (available only to GIF Select InvestmentPlus contracts opened on or before October 3, 2014)

This section shows the information specific to the Elite sales charge option of this fund. When investing a minimum of \$1 million dollars you may qualify for Elite pricing which offers a lower management expense ratio than other sales charge options in the same product.

What you pay

- For the Elite front-end sales charge option, you pay up to 3.0% of the amount you invest.
- For the Elite back-end and Elite low-load sales charge options, refer to the sales charge table on page 2 for details.
- These are separate fees in addition to the MER.

Guarantee option	Minimum investment (\$)	MER (%)	Management fee (%)	Net asset value per unit (\$)	Units outstanding
InvestmentPlus	1,000,000	1.99	1.70	10.8090	10

F-Class

This section shows the information specific to the F-Class sales charge option of this fund. Funds in the F-Class sales charge option are available for investors who have feebased or wrap accounts with their dealer.

What you pay

- Sales charges are generally negotiated between you and your dealer
- Collection of these fees will occur within the dealer account and not from the contract
- These are separate fees in addition to the MER

Guarantee option	Minimum investment (\$)	MER (%)	Management fee (%)	Net asset value per unit (\$)	Units outstanding
InvestmentPlus	2,500	1.69	1.45	11.0102	1,963

For more information

This summary may not contain all the information you need. Please read the Information Folder and Contract or you may contact us at:

Manulife

500 King Street North, Waterloo ON N2J4C6 www.manulifeim.ca Canada, Outside of Quebec 1-888-790-4387

Quebec & French Business 1-800-355-6776

Manulife Fundamental Equity GIF Select

Effective June 1, 2023 or thereabout, the deferred and low load sales charge options, where offered, will no longer be available for purchase and subsequent deposit.

Ouick Facts

Date Fund Available: October 2009 Underlying Fund Manager: Manulife Investment Management Limited Total Fund Value: \$314,408,686

Date Fund Created: January 2004 Total Units Outstanding: 12,051,034 Portfolio Turnover Rate: 9.83%

Guarantee option	Minimum investment (\$)	MER (%)	Management fee (%)	Net asset value per unit (\$)	Units outstanding
InvestmentPlus	2,500	2.70	2.16	27.2574	3,582,475

Contracts opened on or after October 28, 2013 will not have access to funds in the IncomePlus Series unless it is a sale resulting from a transfer from an existing contract that holds the IncomePlus Series. EstatePlus Series is only available to clients with GIF Select contracts opened on or before May 13, 2016. For information on Elite and F-Class sales charge options, refer to page 3.

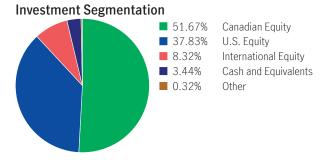
What does the fund invest in?

This segregated fund has a "fund-of-fund" structure and invests into the Manulife Fundamental Equity Fund. The underlying mutual fund trust holds primarily Canadian equities.

Top 10 investments (of the underlying fund)

•	•	_	_	,	
Oracle Corp.					5.13%
Canadian National Ra	ilwaypany				4.40%
Constellation Softwar	re Inc.				4.29%
TMX Group Limited					4.04%
Thermo Fisher Scient	ific Inc.				3.85%
Accenture PLC Shs C	lass A				3.61%
Telus Corp.					3.43%
Empire Co. Ltd. CI A					3.38%
Microsoft Corp.					3.22%
Visa Inc. Com CI A					2.87%
Total					38 22%

Total investments: 79



Are there any guarantees?

This fund is being offered under an insurance contract. It comes with guarantees that may protect your investment if the markets go down. The MER includes a separate insurance fee that is charged for the guarantees. For details, please refer to the Information Folder and Contract.

How has the fund performed?

This section tells you how the fund has performed over the past 10 years for a contractholder who has chosen InvestmentPlus Series. Returns are after the MER has been deducted.

It's important to note that this doesn't tell you how the fund will perform in the future.

Also, your actual return will depend on the guarantee option and sales charge option you choose and on your personal tax situation.

Average return

A person who invested \$1,000 in the fund and chose the InvestmentPlus Series 10 years ago has \$2,450.22 on December 31, 2022. This works out to an average of 9.38% per year.

Year-by-year returns Any values close to zero may not be visible.

This chart shows how the fund has performed in each of the past 10 years for a contractholder who chose the InvestmentPlus Series. In the last 10 years the fund was up in value 8 years and down in value 2 years.



For illustration purposes only. Actual segregated fund performance could be expected to vary and will depend on the guarantee option you choose.

How risky is it?

The value of your investments can go down. Please see the Information Folder for further details.



Who is this fund for?

The following tables show the fees and expenses you could pay to invest in or sell units of the fund, and will depend on the guarantee option and sales charge option you choose. The ongoing fees and expenses are different for each guarantee option.

1. Sales Charges

Sales charge option	What you pay		How it works
Front End Sales Charge	Up to 5.0% of the amount you invest		You and your advisor decide on the rate The initial sales charge is deducted from the amount you invest. It is paid as a commission
Deferred Sales Charge (DSC) *	If you sell within: 1 year of buying 2 years of buying 3 years of buying 4 years of buying 5 years of buying 6 years of buying 7 years of buying After 7 years	% 5.50 5.00 5.00 4.00 4.00 3.00 2.00 0.00	The sales charge is deducted from the amount you sell You can sell up to 10% (20% for RRIF tax types) of your units each year without paying a sales charge You can switch to units of other funds within the same guarantee option and sales charge option without paying any sales charge. The sales charge schedule will be based on the date you invest in your first fund Any sales charge you pay goes to Manulife
Low Load Sales Charge *	If you sell within: 1 year of buying 2 years of buying 3 years of buying After 3 years	% 2.50 2.00 1.50 0.00	
No Load Sales Charge	There are no charges to you.		When you invest, Manulife pays a commission of up to 3.0%. Your servicing advisor may have to return a portion of the commission to Manulife if you sell units within the first 2 or 4 years from deposit, depending on the applicable chargeback schedule.

^{*} Back-end and low-load sales charge options no longer allow new deposits, subsequent deposits, new or existing PACs or switches in from other sales charge options. Switches within the same sales charge option are permitted. Existing investments in these sales charge options will remain invested and the existing sales charge schedule will apply to any withdrawals.

2. Ongoing Fund Expenses

The management expense ratio (MER) includes the management fee and operating expenses of the fund and, if applicable, any underlying fund(s). The MER includes the insurance cost for the guarantee. You don't pay these expenses directly. MERs and guarantee fees affect you because they reduce the return you get on your investment. For details about how the guarantees work, see your Information Folder and Contract.

Guarantee option	MER (Annual rate as a % of	Management fee	Fund fee
	the fund value)	(%)	rate (%)
InvestmentPlus	2.70	2.16	_

Trailing commission

Manulife pays a trailing commission of up to 1.00% of the value of your investments each year for as long as you own the fund. It is for the services and advice your advisor provides to you. The trailing commission is paid out of the management fee. You don't pay these expenses directly. The rate depends on the sales charge option you choose.

3. Other Fees

Trading Fees apply to all guarantee options and sales charge options and are paid to Manulife.

Fee	What you pay			
Frequent Trading Fee	2% of the value of units you trade for switches exceeding 5 per year.			
Early Withdrawal Fee	2% of the value of units you sell or transfer within 90 days of buying them.			

What if I change my mind?

You can change your mind about your investment in a fund within two business days of the earlier of the date you received confirmation or five business days after it is mailed. You can also change your mind about subsequent transactions you make under the contract within two business days of the earlier of the date you received confirmation or five business days after it is mailed. In this case, the right to cancel only applies to the new transaction.

Unless otherwise noted, the investment objective of the underlying fund is the same or substantially similar as the segregated fund objective. Refer to the underlying fund Prospectus and/or the Investment Policy Statement (IPS) for the complete objective and strategy of the underlying fund.

Objective: The Fund seeks to obtain long-term capital appreciation by investing primarily in Canadian equity securities.

Strategy: This Fund will invest in units of the underlying mutual fund or a substantially similar fund.

Information specific to Elite and F-Class sales charge options

Elite (available only to GIF Select InvestmentPlus contracts opened on or before October 3, 2014)

This section shows the information specific to the Elite sales charge option of this fund. When investing a minimum of \$1 million dollars you may qualify for Elite pricing which offers a lower management expense ratio than other sales charge options in the same product.

What you pay

- For the Elite front-end sales charge option, you pay up to 3.0% of the amount you invest.
- For the Elite back-end and Elite low-load sales charge options, refer to the sales charge table on page 2 for details.
- These are separate fees in addition to the MER.

Guarantee option	Minimum investment (\$)	MER (%)	Management fee (%)	Net asset value per unit (\$)	Units outstanding
InvestmentPlus	1,000,000	2.02	1.55	29.9314	30,831

F-Class

This section shows the information specific to the F-Class sales charge option of this fund. Funds in the F-Class sales charge option are available for investors who have feebased or wrap accounts with their dealer.

What you pay

- Sales charges are generally negotiated between you and your dealer
- · Collection of these fees will occur within the dealer account and not from the contract
- These are separate fees in addition to the MER

Guarantee option	Minimum investment (\$)	MER (%)	Management fee (%)	Net asset value per unit (\$)	Units outstanding
InvestmentPlus	2,500	1.63	1.32	27.9710	10

For more information

This summary may not contain all the information you need. Please read the Information Folder and Contract or you may contact us at:

Manulife

500 King Street North, Waterloo ON N2J4C6 www.manulifeim.ca Canada, Outside of Quebec 1-888-790-4387

Quebec & French Business 1-800-355-6776

Manulife Invesco EQV Canadian Premier Equity Class GIF Select

Effective June 1, 2023 or thereabout, the deferred and low load sales charge options, where offered, will no longer be available for purchase and subsequent deposit.

Ouick Facts

Date Fund Available: October 2009Underlying Fund Manager: Invesco Canada Ltd.Total Fund Value: \$42,403,214Date Fund Created: January 1997Total Units Outstanding: 1,632,607Portfolio Turnover Rate: 2.37%

Guarantee option	Minimum investment (\$)	MER (%)	Management fee (%)	Net asset value per unit (\$)	Units outstanding
InvestmentPlus	2,500	2.88	2.32	21.6467	161,885

Contracts opened on or after October 28, 2013 will not have access to funds in the IncomePlus Series unless it is a sale resulting from a transfer from an existing contract that holds the IncomePlus Series. EstatePlus Series is only available to clients with GIF Select contracts opened on or before May 13, 2016. For information on Elite and F-Class sales charge options, refer to page 3.

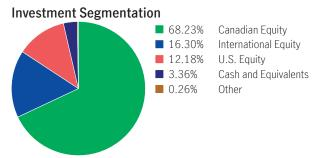
What does the fund invest in?

This segregated fund has a "fund-of-fund" structure and invests into the Invesco EQV Canadian Premier Equity Class. The underlying corporate class mutual fund holds primarily Canadian equities.

Top 10 investments (of the underlying fund)

Aritzia Inc. Sub Vtg Shs	4.05%
Celestica Inc. Sub Vtg Shs	3.77%
Element Fleet Management Corp.	2.95%
Canadian Pacific Railway Ltd.	2.56%
Franco-Nevada Corporation	2.53%
Colliers International Group Inc. Sub Vtg Sh	2.46%
Brookfield Corporation Vtg Shs Cl A	2.41%
Toronto-Dominion Bank Com New	2.40%
Fairfax Financial Holdings Ltd. Sub Vtg	2.28%
Intact Financial Corporation	2.26%
Total	27.67%

Total investments: 119



Are there any guarantees?

This fund is being offered under an insurance contract. It comes with guarantees that may protect your investment if the markets go down. The MER includes a separate insurance fee that is charged for the guarantees. For details, please refer to the Information Folder and Contract.

How has the fund performed?

This section tells you how the fund has performed over the past 10 years for a contractholder who has chosen InvestmentPlus Series. Returns are after the MER has been deducted.

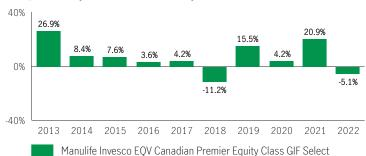
It's important to note that this doesn't tell you how the fund will perform in the future. Also, your actual return will depend on the guarantee option and sales charge option you choose and on your personal tax situation.

Average return

A person who invested \$1,000 in the fund and chose the InvestmentPlus Series 10 years ago has \$1,958.97 on December 31, 2022. This works out to an average of 6.96% per year.

Year-by-year returns Any values close to zero may not be visible.

This chart shows how the fund has performed in each of the past 10 years for a contractholder who chose the InvestmentPlus Series. In the last 10 years the fund was up in value 8 years and down in value 2 years.



For illustration purposes only. Actual segregated fund performance could be expected to vary and will depend on the guarantee option you choose.

How risky is it?

The value of your investments can go down. Please see the Information Folder for further details.



Who is this fund for?

The following tables show the fees and expenses you could pay to invest in or sell units of the fund, and will depend on the guarantee option and sales charge option you choose. The ongoing fees and expenses are different for each guarantee option.

1. Sales Charges

Sales charge option	What you pay		How it works
Front End Sales Charge	Up to 5.0% of the amount you invest		You and your advisor decide on the rate The initial sales charge is deducted from the amount you invest. It is paid as a commission
Deferred Sales Charge (DSC) *	If you sell within: 1 year of buying 2 years of buying 3 years of buying 4 years of buying 5 years of buying 6 years of buying 7 years of buying After 7 years	% 5.50 5.00 5.00 4.00 4.00 3.00 2.00 0.00	The sales charge is deducted from the amount you sell You can sell up to 10% (20% for RRIF tax types) of your units each year without paying a sales charge You can switch to units of other funds within the same guarantee option and sales charge option without paying any sales charge. The sales charge schedule will be based on the date you invest in your first fund Any sales charge you pay goes to Manulife
Low Load Sales Charge *	If you sell within: 1 year of buying 2 years of buying 3 years of buying After 3 years	% 2.50 2.00 1.50 0.00	
No Load Sales Charge	There are no charges to you.		When you invest, Manulife pays a commission of up to 3.0%. Your servicing advisor may have to return a portion of the commission to Manulife if you sell units within the first 2 or 4 years from deposit, depending on the applicable chargeback schedule.

^{*} Back-end and low-load sales charge options no longer allow new deposits, subsequent deposits, new or existing PACs or switches in from other sales charge options. Switches within the same sales charge option are permitted. Existing investments in these sales charge options will remain invested and the existing sales charge schedule will apply to any withdrawals.

2. Ongoing Fund Expenses

The management expense ratio (MER) includes the management fee and operating expenses of the fund and, if applicable, any underlying fund(s). The MER includes the insurance cost for the guarantee. You don't pay these expenses directly. MERs and guarantee fees affect you because they reduce the return you get on your investment. For details about how the guarantees work, see your Information Folder and Contract.

Guarantee option	MER (Annual rate as a % of	Management fee	Fund fee
	the fund value)	(%)	rate (%)
InvestmentPlus	2.88	2.32	_

Trailing commission

Manulife pays a trailing commission of up to 1.00% of the value of your investments each year for as long as you own the fund. It is for the services and advice your advisor provides to you. The trailing commission is paid out of the management fee. You don't pay these expenses directly. The rate depends on the sales charge option you choose.

3. Other Fees

Trading Fees apply to all guarantee options and sales charge options and are paid to Manulife.

Fee	What you pay			
Frequent Trading Fee	2% of the value of units you trade for switches exceeding 5 per year.			
Early Withdrawal Fee	2% of the value of units you sell or transfer within 90 days of buying them.			

What if I change my mind?

You can change your mind about your investment in a fund within two business days of the earlier of the date you received confirmation or five business days after it is mailed. You can also change your mind about subsequent transactions you make under the contract within two business days of the earlier of the date you received confirmation or five business days after it is mailed. In this case, the right to cancel only applies to the new transaction.

Unless otherwise noted, the investment objective of the underlying fund is the same or substantially similar as the segregated fund objective. Refer to the underlying fund Prospectus and/or the Investment Policy Statement (IPS) for the complete objective and strategy of the underlying fund.

Objective: The Fund seeks to generate long-term capital growth by investing mainly in equities of small-, medium- and large-cap Canadian companies that offer growth potential

Strategy: This Fund will invest in units of the underlying mutual fund or a substantially similar fund.

Information specific to Elite and F-Class sales charge options

Elite (available only to GIF Select InvestmentPlus contracts opened on or before October 3, 2014)

This section shows the information specific to the Elite sales charge option of this fund. When investing a minimum of \$1 million dollars you may qualify for Elite pricing which offers a lower management expense ratio than other sales charge options in the same product.

What you pay

- For the Elite front-end sales charge option, you pay up to 3.0% of the amount you invest.
- For the Elite back-end and Elite low-load sales charge options, refer to the sales charge table on page 2 for details.
- These are separate fees in addition to the MER.

Guarantee option	Minimum investment (\$)	MER (%)	Management fee (%)	Net asset value per unit (\$)	Units outstanding
InvestmentPlus	1,000,000	2.29	1.78	23.7342	11

F-Class

This section shows the information specific to the F-Class sales charge option of this fund. Funds in the F-Class sales charge option are available for investors who have feebased or wrap accounts with their dealer.

What you pay

- Sales charges are generally negotiated between you and your dealer
- Collection of these fees will occur within the dealer account and not from the contract
- These are separate fees in addition to the MER

Guarantee option	Minimum investment (\$)	MER (%)	Management fee (%)	Net asset value per unit (\$)	Units outstanding
InvestmentPlus	2,500	1.91	1.56	22.4360	10

For more information

This summary may not contain all the information you need. Please read the Information Folder and Contract or you may contact us at:

Manulife

500 King Street North, Waterloo ON N2J4C6 www.manulifeim.ca Canada, Outside of Quebec 1-888-790-4387

Quebec & French Business 1-800-355-6776

Manulife Fidelity American Disciplined Equity GIF Select

Effective June 1, 2023 or thereabout, the deferred and low load sales charge options, where offered, will no longer be available for purchase and subsequent deposit.

Quick Facts

Date Fund Available: October 2009Underlying Fund Manager: Fidelity Investments Canada ULCTotal Fund Value: \$80,434,870Date Fund Created: July 2008Total Units Outstanding: 2,291,671Portfolio Turnover Rate: 18.98%

Guarantee option	Minimum investment (\$)	MER (%)	Management fee (%)	Net asset value per unit (\$)	Units outstanding
InvestmentPlus	2,500	3.12	2.29	36.2333	1,961,691

Contracts opened on or after October 28, 2013 will not have access to funds in the IncomePlus Series unless it is a sale resulting from a transfer from an existing contract that holds the IncomePlus Series. EstatePlus Series is only available to clients with GIF Select contracts opened on or before May 13, 2016. For information on Elite and F-Class sales charge options, refer to page 3.

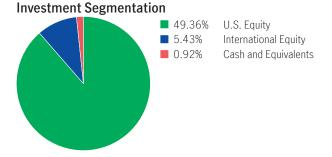
What does the fund invest in?

This segregated fund has a "fund-of-fund" structure and invests into the Fidelity American Disciplined Equity Fund. The underlying mutual fund trust holds primarily U.S. equities.

Top 10 investments (of the underlying fund)

Total	26.84%
Procter & Gamble Co.	1.55%
Eli Lilly & Co.	1.87%
AstraZeneca PLC Sponsored ADR Sponsored Adr	2.12%
NVIDIA Corp.	2.33%
Wells Fargo & Co.	2.39%
Boston Scientific Corp.	2.42%
Danaher Corp.	2.48%
Exxon Mobil Corp.	2.61%
JPMorgan Chase & Co.	2.84%
Microsoft Corp.	6.21%

Total investments: 146



Are there any guarantees?

This fund is being offered under an insurance contract. It comes with guarantees that may protect your investment if the markets go down. The MER includes a separate insurance fee that is charged for the guarantees. For details, please refer to the Information Folder and Contract.

How has the fund performed?

This section tells you how the fund has performed over the past 10 years for a contractholder who has chosen InvestmentPlus Series. Returns are after the MER has been deducted.

It's important to note that this doesn't tell you how the fund will perform in the future.

Also, your actual return will depend on the guarantee option and sales charge option you choose and on your personal tax situation.

Average return

A person who invested \$1,000 in the fund and chose the InvestmentPlus Series 10 years ago has \$3,073.85 on December 31, 2022. This works out to an average of 11.89% per year.

Year-by-year returns Any values close to zero may not be visible.

This chart shows how the fund has performed in each of the past 10 years for a contractholder who chose the InvestmentPlus Series. In the last 10 years the fund was up in value 7 years and down in value 3 years.



For illustration purposes only. Actual segregated fund performance could be expected to vary and will depend on the guarantee option you choose.

How risky is it?

The value of your investments can go down. Please see the Information Folder for further details.



Who is this fund for?

The following tables show the fees and expenses you could pay to invest in or sell units of the fund, and will depend on the guarantee option and sales charge option you choose. The ongoing fees and expenses are different for each guarantee option.

1. Sales Charges

Sales charge option	What you pay		How it works
Front End Sales Charge	Up to 5.0% of the amount you invest		You and your advisor decide on the rate The initial sales charge is deducted from the amount you invest. It is paid as a commission
Deferred Sales Charge (DSC) *	If you sell within: 1 year of buying 2 years of buying 3 years of buying 4 years of buying 5 years of buying 6 years of buying 7 years of buying After 7 years	% 5.50 5.00 5.00 4.00 4.00 3.00 2.00 0.00	The sales charge is deducted from the amount you sell You can sell up to 10% (20% for RRIF tax types) of your units each year without paying a sales charge You can switch to units of other funds within the same guarantee option and sales charge option without paying any sales charge. The sales charge schedule will be based on the date you invest in your first fund Any sales charge you pay goes to Manulife
Low Load Sales Charge *	If you sell within: 1 year of buying 2 years of buying 3 years of buying After 3 years	% 2.50 2.00 1.50 0.00	
No Load Sales Charge	There are no charges to you.		When you invest, Manulife pays a commission of up to 3.0%. Your servicing advisor may have to return a portion of the commission to Manulife if you sell units within the first 2 or 4 years from deposit, depending on the applicable chargeback schedule.

^{*} Back-end and low-load sales charge options no longer allow new deposits, subsequent deposits, new or existing PACs or switches in from other sales charge options. Switches within the same sales charge option are permitted. Existing investments in these sales charge options will remain invested and the existing sales charge schedule will apply to any withdrawals.

2. Ongoing Fund Expenses

The management expense ratio (MER) includes the management fee and operating expenses of the fund and, if applicable, any underlying fund(s). The MER includes the insurance cost for the guarantee. You don't pay these expenses directly. MERs and guarantee fees affect you because they reduce the return you get on your investment. For details about how the guarantees work, see your Information Folder and Contract.

Guarantee option	MER (Annual rate as a % of	Management fee	Fund fee
	the fund value)	(%)	rate (%)
InvestmentPlus	3.12	2.29	_

Trailing commission

Manulife pays a trailing commission of up to 1.00% of the value of your investments each year for as long as you own the fund. It is for the services and advice your advisor provides to you. The trailing commission is paid out of the management fee. You don't pay these expenses directly. The rate depends on the sales charge option you choose.

3. Other Fees

Trading Fees apply to all guarantee options and sales charge options and are paid to Manulife.

Fee	What you pay	
Frequent Trading Fee 2% of the value of units you trade for switches exceeding 5 per year.		
Early Withdrawal Fee 2% of the value of units you sell or transfer within 90 days of buying them.		

What if I change my mind?

You can change your mind about your investment in a fund within two business days of the earlier of the date you received confirmation or five business days after it is mailed. You can also change your mind about subsequent transactions you make under the contract within two business days of the earlier of the date you received confirmation or five business days after it is mailed. In this case, the right to cancel only applies to the new transaction.

Unless otherwise noted, the investment objective of the underlying fund is the same or substantially similar as the segregated fund objective. Refer to the underlying fund Prospectus and/or the Investment Policy Statement (IPS) for the complete objective and strategy of the underlying fund.

Objective: The fund aims to achieve long-term capital growth. It invests primarily in equity securities of U.S. companies.

Strategy: This Fund will invest in units of the underlying mutual fund or a substantially similar fund.

Information specific to Elite and F-Class sales charge options

Elite (available only to GIF Select InvestmentPlus contracts opened on or before October 3, 2014)

This section shows the information specific to the Elite sales charge option of this fund. When investing a minimum of \$1 million dollars you may qualify for Elite pricing which offers a lower management expense ratio than other sales charge options in the same product.

What you pay

- For the Elite front-end sales charge option, you pay up to 3.0% of the amount you invest.
- For the Elite back-end and Elite low-load sales charge options, refer to the sales charge table on page 2 for details.
- These are separate fees in addition to the MER.

Guarantee option	Minimum investment (\$)	MER (%)	Management fee (%)	Net asset value per unit (\$)	Units outstanding
InvestmentPlus	1,000,000	2.48	1.64	40.2225	16,890

F-Class

This section shows the information specific to the F-Class sales charge option of this fund. Funds in the F-Class sales charge option are available for investors who have feebased or wrap accounts with their dealer.

What you pay

- Sales charges are generally negotiated between you and your dealer
- · Collection of these fees will occur within the dealer account and not from the contract
- These are separate fees in addition to the MER

Guarantee option	Minimum investment (\$)	MER (%)	Management fee (%)	Net asset value per unit (\$)	Units outstanding
InvestmentPlus	2,500	2.09	1.52	39.1244	1,520

For more information

This summary may not contain all the information you need. Please read the Information Folder and Contract or you may contact us at:

Manulife

500 King Street North, Waterloo ON N2J4C6 www.manulifeim.ca Canada, Outside of Quebec 1-888-790-4387

Quebec & French Business 1-800-355-6776

Manulife U.S. All Cap Equity GIF Select

Due to the management fee adjustment in 2022, the MER may not reflect the true MER. For more information, please see the applicable online Fund Facts booklet. Effective June 1, 2023 or thereabout, the deferred and low load sales charge options, where offered, will no longer be available for purchase and subsequent deposit.

Quick Facts

Date Fund Available: October 2013 Underlying Fund Manager: Manulife Investment Management Limited

Date Fund Created: October 2013 Total Units Outstanding: 18,533,848

Total Units Outstanding: 18,533,848

Portfolio Turnover Rate: 10.17%

Guarantee option	Minimum investment (\$)	MER (%)	Management fee (%)	Net asset value per unit (\$)	Units outstanding
InvestmentPlus	2,500	2.87	2.09	24.3485	15,569,482

Contracts opened on or after October 28, 2013 will not have access to funds in the IncomePlus Series unless it is a sale resulting from a transfer from an existing contract that holds the IncomePlus Series. EstatePlus Series is only available to clients with GIF Select contracts opened on or before May 13, 2016. For information on Elite and F-Class sales charge options, refer to page 3.

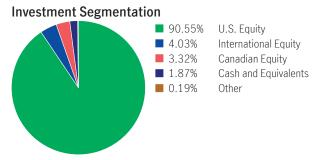
What does the fund invest in?

This segregated fund has a "fund-of-fund" structure and invests into the Manulife U.S. All Cap Equity Fund. The underlying mutual fund trust holds primarily U.S. equities.

Top 10 investments (of the underlying fund)

Amazon.com Inc.	7.68%
Alphabet Inc. CI A	5.06%
Goldman Sachs Group Inc. (The)	4.70%
Workday Inc. CI A	4.46%
BancWest Corp.	4.00%
Lennar Corp. CI A	3.98%
Morgan Stanley Com New	3.94%
Analog Devices Inc.	3.93%
KKR & Co. Inc.	3.84%
Apple Inc.	3.77%
Total	45.36%

Total investments: 45



Are there any guarantees?

This fund is being offered under an insurance contract. It comes with guarantees that may protect your investment if the markets go down. The MER includes a separate insurance fee that is charged for the guarantees. For details, please refer to the Information Folder and Contract.

How has the fund performed?

This section tells you how the fund has performed over the past 9 years for a contractholder who has chosen InvestmentPlus Series. Returns are after the MER has been deducted.

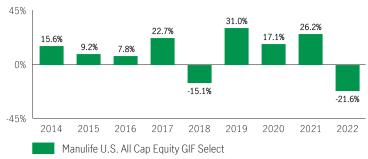
It's important to note that this doesn't tell you how the fund will perform in the future. Also, your actual return will depend on the guarantee option and sales charge option you choose and on your personal tax situation.

Average return

A person who invested \$1,000 in the fund and chose the InvestmentPlus Series on October 7, 2013 has \$2,435.49 on December 31, 2022. This works out to an average of 10.12% per year.

Year-by-year returns Any values close to zero may not be visible.

This chart shows how the fund has performed in each of the past 9 years for a contractholder who chose the InvestmentPlus Series. In the last 9 years the fund was up in value 7 years and down in value 2 years.



For illustration purposes only. Actual segregated fund performance could be expected to vary and will depend on the guarantee option you choose.

How risky is it?

The value of your investments can go down. Please see the Information Folder for further details.



Who is this fund for?

The following tables show the fees and expenses you could pay to invest in or sell units of the fund, and will depend on the guarantee option and sales charge option you choose. The ongoing fees and expenses are different for each guarantee option.

1. Sales Charges

Sales charge option	What you pay		How it works
Front End Sales Charge	Up to 5.0% of the amount you invest		You and your advisor decide on the rate The initial sales charge is deducted from the amount you invest. It is paid as a commission
Deferred Sales Charge (DSC) *	If you sell within: 1 year of buying 2 years of buying 3 years of buying 4 years of buying 5 years of buying 6 years of buying 7 years of buying After 7 years	% 5.50 5.00 5.00 4.00 4.00 3.00 2.00 0.00	The sales charge is deducted from the amount you sell You can sell up to 10% (20% for RRIF tax types) of your units each year without paying a sales charge You can switch to units of other funds within the same guarantee option and sales charge option without paying any sales charge. The sales charge schedule will be based on the date you invest in your first fund Any sales charge you pay goes to Manulife
Low Load Sales Charge *	If you sell within: 1 year of buying 2 years of buying 3 years of buying After 3 years	% 2.50 2.00 1.50 0.00	
No Load Sales Charge	There are no charges to you.		When you invest, Manulife pays a commission of up to 3.0%. Your servicing advisor may have to return a portion of the commission to Manulife if you sell units within the first 2 or 4 years from deposit, depending on the applicable chargeback schedule.

^{*} Back-end and low-load sales charge options no longer allow new deposits, subsequent deposits, new or existing PACs or switches in from other sales charge options. Switches within the same sales charge option are permitted. Existing investments in these sales charge options will remain invested and the existing sales charge schedule will apply to any withdrawals.

2. Ongoing Fund Expenses

The management expense ratio (MER) includes the management fee and operating expenses of the fund and, if applicable, any underlying fund(s). The MER includes the insurance cost for the guarantee. You don't pay these expenses directly. MERs and guarantee fees affect you because they reduce the return you get on your investment. For details about how the guarantees work, see your Information Folder and Contract.

Guarantee option	MER (Annual rate as a % of	Management fee	Fund fee
	the fund value)	(%)	rate (%)
InvestmentPlus	2.87	2.09	_

Trailing commission

Manulife pays a trailing commission of up to 1.00% of the value of your investments each year for as long as you own the fund. It is for the services and advice your advisor provides to you. The trailing commission is paid out of the management fee. You don't pay these expenses directly. The rate depends on the sales charge option you choose.

3. Other Fees

Trading Fees apply to all guarantee options and sales charge options and are paid to Manulife.

Fee	What you pay			
Frequent Trading Fee 2% of the value of units you trade for switches exceeding 5 per year.				
Early Withdrawal Fee	2% of the value of units you sell or transfer within 90 days of buying them.			

What if I change my mind?

You can change your mind about your investment in a fund within two business days of the earlier of the date you received confirmation or five business days after it is mailed. You can also change your mind about subsequent transactions you make under the contract within two business days of the earlier of the date you received confirmation or five business days after it is mailed. In this case, the right to cancel only applies to the new transaction.

Unless otherwise noted, the investment objective of the underlying fund is the same or substantially similar as the segregated fund objective. Refer to the underlying fund Prospectus and/or the Investment Policy Statement (IPS) for the complete objective and strategy of the underlying fund.

Objective: The Fund seeks to provide long-term capital appreciation by investing primarily in equity securities of U.S. companies of all sizes.

Strategy: This Fund will invest in units of the underlying mutual fund or a substantially similar fund.

Information specific to Elite and F-Class sales charge options

Elite (available only to GIF Select InvestmentPlus contracts opened on or before October 3, 2014)

This section shows the information specific to the Elite sales charge option of this fund. When investing a minimum of \$1 million dollars you may qualify for Elite pricing which offers a lower management expense ratio than other sales charge options in the same product.

What you pay

- For the Elite front-end sales charge option, you pay up to 3.0% of the amount you invest.
- For the Elite back-end and Elite low-load sales charge options, refer to the sales charge table on page 2 for details.
- These are separate fees in addition to the MER.

Guarantee option	Minimum investment (\$)	MER (%)	Management fee (%)	Net asset value per unit (\$)	Units outstanding
InvestmentPlus	1,000,000	1.89	1.37	26.6501	54,762

F-Class

This section shows the information specific to the F-Class sales charge option of this fund. Funds in the F-Class sales charge option are available for investors who have feebased or wrap accounts with their dealer.

What you pay

- Sales charges are generally negotiated between you and your dealer
- · Collection of these fees will occur within the dealer account and not from the contract
- These are separate fees in addition to the MER

Guarantee option	Minimum investment (\$)	MER (%)	Management fee (%)	Net asset value per unit (\$)	Units outstanding
InvestmentPlus	2,500	1.77	1.31	27.0418	19,941

For more information

This summary may not contain all the information you need. Please read the Information Folder and Contract or you may contact us at:

Manulife

500 King Street North, Waterloo ON N2J4C6 www.manulifeim.ca Canada, Outside of Quebec 1-888-790-4387

Quebec & French Business 1-800-355-6776

Manulife U.S. Dividend Income GIF Select

Due to the management fee adjustment in 2022, the MER may not reflect the true MER. For more information, please see the applicable online Fund Facts booklet. Effective June 1, 2023 or thereabout, the deferred and low load sales charge options, where offered, will no longer be available for purchase and subsequent deposit.

Quick Facts

Date Fund Available: May 2018Underlying Fund Manager: Manulife Investment Management LimitedTotal Fund Value: \$613,664,162Date Fund Created: October 2007Total Units Outstanding: 30,204,068Portfolio Turnover Rate: 9.72%

Guarantee option	Minimum investment (\$)	MER (%)	Management fee (%)	Net asset value per unit (\$)	Units outstanding
InvestmentPlus	2,500	2.83	2.15	14.6744	14,016,296

Contracts opened on or after October 28, 2013 will not have access to funds in the IncomePlus Series unless it is a sale resulting from a transfer from an existing contract that holds the IncomePlus Series. EstatePlus Series is only available to clients with GIF Select contracts opened on or before May 13, 2016. For information on Elite and F-Class sales charge options, refer to page 3.

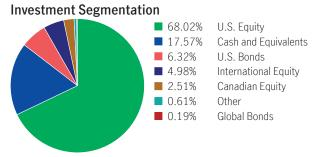
What does the fund invest in?

This segregated fund has a "fund-of-fund" structure and invests into the Manulife U.S. Dividend Income Fund. The underlying mutual fund trust holds primarily U.S. equities.

Top 10 investments (of the underlying fund)

United States Treasury Bill, 1/3/2023	7.66%
Federal Home Loan Banks, 1/25/2023	6.87%
Cadence Design Systems Inc.	4.09%
Danaher Corp.	4.07%
Thermo Fisher Scientific Inc.	4.06%
Roper Technologies Inc.	4.04%
Cintas Corp.	3.88%
Home Depot Inc.	3.85%
WEC Energy Group Inc.	3.53%
Sherwin-Williams Co.	3.50%
Total	45.55%

Total investments: 86



Are there any guarantees?

This fund is being offered under an insurance contract. It comes with guarantees that may protect your investment if the markets go down. The MER includes a separate insurance fee that is charged for the guarantees. For details, please refer to the Information Folder and Contract.

How has the fund performed?

This section tells you how the fund has performed over the past 4 years for a contractholder who has chosen InvestmentPlus Series. Returns are after the MER has been deducted.

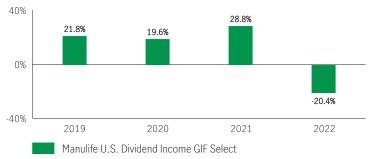
It's important to note that this doesn't tell you how the fund will perform in the future. Also, your actual return will depend on the guarantee option and sales charge option you choose and on your personal tax situation.

Average return

A person who invested \$1,000 in the fund and chose the InvestmentPlus Series on May 14, 2018 has \$1,467.77 on December 31, 2022. This works out to an average of 8.64% per year.

Year-by-year returns Any values close to zero may not be visible.

This chart shows how the fund has performed in each of the past 4 years for a contractholder who chose the InvestmentPlus Series. In the last 4 years the fund was up in value 3 years and down in value 1 year.



For illustration purposes only. Actual segregated fund performance could be expected to vary and will depend on the guarantee option you choose.

How risky is it?

The value of your investments can go down. Please see the Information Folder for further details.



Who is this fund for?

This Fund may be right for people seeking potential capital growth and some income. They are comfortable with the risks of investing in U.S. equities.

The following tables show the fees and expenses you could pay to invest in or sell units of the fund, and will depend on the guarantee option and sales charge option you choose. The ongoing fees and expenses are different for each guarantee option.

1. Sales Charges

Sales charge option	What you pay		How it works
Front End Sales Charge	Up to 5.0% of the amount you invest		You and your advisor decide on the rate The initial sales charge is deducted from the amount you invest. It is paid as a commission
Deferred Sales Charge (DSC) *	If you sell within: 1 year of buying 2 years of buying 3 years of buying 4 years of buying 5 years of buying 6 years of buying 7 years of buying After 7 years	% 5.50 5.00 5.00 4.00 4.00 3.00 2.00 0.00	The sales charge is deducted from the amount you sell You can sell up to 10% (20% for RRIF tax types) of your units each year without paying a sales charge You can switch to units of other funds within the same guarantee option and sales charge option without paying any sales charge. The sales charge schedule will be based on the date you invest in your first fund Any sales charge you pay goes to Manulife
Low Load Sales Charge *	If you sell within: 1 year of buying 2 years of buying 3 years of buying After 3 years	% 2.50 2.00 1.50 0.00	
No Load Sales Charge	There are no charges to you.		When you invest, Manulife pays a commission of up to 3.0%. Your servicing advisor may have to return a portion of the commission to Manulife if you sell units within the first 2 or 4 years from deposit, depending on the applicable chargeback schedule.

^{*} Back-end and low-load sales charge options no longer allow new deposits, subsequent deposits, new or existing PACs or switches in from other sales charge options. Switches within the same sales charge option are permitted. Existing investments in these sales charge options will remain invested and the existing sales charge schedule will apply to any withdrawals.

2. Ongoing Fund Expenses

The management expense ratio (MER) includes the management fee and operating expenses of the fund and, if applicable, any underlying fund(s). The MER includes the insurance cost for the guarantee. You don't pay these expenses directly. MERs and guarantee fees affect you because they reduce the return you get on your investment. For details about how the guarantees work, see your Information Folder and Contract.

Guarantee option	MER (Annual rate as a % of	Management fee	Fund fee
	the fund value)	(%)	rate (%)
InvestmentPlus	2.83	2.15	_

Trailing commission

Manulife pays a trailing commission of up to 1.00% of the value of your investments each year for as long as you own the fund. It is for the services and advice your advisor provides to you. The trailing commission is paid out of the management fee. You don't pay these expenses directly. The rate depends on the sales charge option you choose.

3. Other Fees

Trading Fees apply to all guarantee options and sales charge options and are paid to Manulife.

Fee	What you pay			
Frequent Trading Fee 2% of the value of units you trade for switches exceeding 5 per year.				
Early Withdrawal Fee 2% of the value of units you sell or transfer within 90 days of buying them.				

What if I change my mind?

You can change your mind about your investment in a fund within two business days of the earlier of the date you received confirmation or five business days after it is mailed. You can also change your mind about subsequent transactions you make under the contract within two business days of the earlier of the date you received confirmation or five business days after it is mailed. In this case, the right to cancel only applies to the new transaction.

Unless otherwise noted, the investment objective of the underlying fund is the same or substantially similar as the segregated fund objective. Refer to the underlying fund Prospectus and/or the Investment Policy Statement (IPS) for the complete objective and strategy of the underlying fund.

Objective: The Fund seeks to achieve a combination of capital growth and income The Fund invests primarily in a diversified portfolio of U.S. equity and equity-type securities and other income producing investments.

Strategy: This Fund will invest in units of the underlying mutual fund or a substantially similar fund.

Information specific to Elite and F-Class sales charge options

Elite (available only to GIF Select InvestmentPlus contracts opened on or before October 3, 2014)

This section shows the information specific to the Elite sales charge option of this fund. When investing a minimum of \$1 million dollars you may qualify for Elite pricing which offers a lower management expense ratio than other sales charge options in the same product.

What you pay

- For the Elite front-end sales charge option, you pay up to 3.0% of the amount you invest.
- For the Elite back-end and Elite low-load sales charge options, refer to the sales charge table on page 2 for details.
- These are separate fees in addition to the MER.

Guarantee option	Minimum investment (\$)	MER (%)	Management fee (%)	Net asset value per unit (\$)	Units outstanding
InvestmentPlus	1,000,000	2.32	1.46	15.0257	98,232

F-Class

This section shows the information specific to the F-Class sales charge option of this fund. Funds in the F-Class sales charge option are available for investors who have feebased or wrap accounts with their dealer.

What you pay

- Sales charges are generally negotiated between you and your dealer
- Collection of these fees will occur within the dealer account and not from the contract
- These are separate fees in addition to the MER

Guarantee option	Minimum investment (\$)	MER (%)	Management fee (%)	Net asset value per unit (\$)	Units outstanding
InvestmentPlus	2,500	1.76	1.15	15.4284	17,264

For more information

This summary may not contain all the information you need. Please read the Information Folder and Contract or you may contact us at:

Manulife

500 King Street North, Waterloo ON N2J4C6 www.manulifeim.ca Canada, Outside of Quebec 1-888-790-4387

Quebec & French Business 1-800-355-6776

Manulife U.S. Equity GIF Select

Due to the management fee adjustment in 2022, the MER may not reflect the true MER. For more information, please see the applicable online Fund Facts booklet. Effective June 1, 2023 or thereabout, the deferred and low load sales charge options, where offered, will no longer be available for purchase and subsequent deposit.

Quick Facts

Date Fund Available: October 2009Underlying Fund Manager: Manulife Investment Management LimitedTotal Fund Value: \$689,550,760Date Fund Created: July 2008Total Units Outstanding: 20,409,682Portfolio Turnover Rate: 4.20%

Guarantee option	Minimum investment (\$)	MER (%)	Management fee (%)	Net asset value per unit (\$)	Units outstanding
InvestmentPlus	2,500	2.93	2.18	43.3090	11,939,543

Contracts opened on or after October 28, 2013 will not have access to funds in the IncomePlus Series unless it is a sale resulting from a transfer from an existing contract that holds the IncomePlus Series. EstatePlus Series is only available to clients with GIF Select contracts opened on or before May 13, 2016. For information on Elite and F-Class sales charge options, refer to page 3.

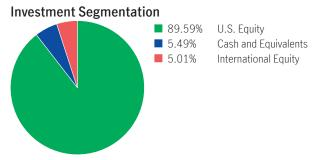
What does the fund invest in?

This segregated fund has a "fund-of-fund" structure and invests into the Manulife U.S. Equity Fund. The underlying mutual fund trust holds primarily foreign equities.

Top 10 investments (of the underlying fund)

Marsh & McLennan Cos.	4.51%
Microsoft Corp.	4.05%
Amphenol Corp. CI A	3.90%
Visa Inc. Com CI A	3.80%
Procter & Gamble Co.	3.38%
Waters Corporation	3.23%
UnitedHealth Group Inc.	3.20%
Alphabet Inc. Cap Stk CI C	3.15%
Verisk Analytics Inc.	3.00%
Arthur J. Gallagher & Co.	2.98%
Total	35.19%

Total investments: 65



Are there any guarantees?

This fund is being offered under an insurance contract. It comes with guarantees that may protect your investment if the markets go down. The MER includes a separate insurance fee that is charged for the guarantees. For details, please refer to the Information Folder and Contract.

How has the fund performed?

This section tells you how the fund has performed over the past 10 years for a contractholder who has chosen InvestmentPlus Series. Returns are after the MER has been deducted.

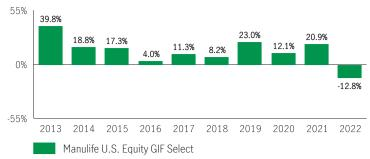
It's important to note that this doesn't tell you how the fund will perform in the future. Also, your actual return will depend on the guarantee option and sales charge option you choose and on your personal tax situation.

Average return

A person who invested \$1,000 in the fund and chose the InvestmentPlus Series 10 years ago has \$3,547.47 on December 31, 2022. This works out to an average of 13.50% per year.

Year-by-year returns Any values close to zero may not be visible.

This chart shows how the fund has performed in each of the past 10 years for a contractholder who chose the InvestmentPlus Series. In the last 10 years the fund was up in value 9 years and down in value 1 year.



For illustration purposes only. Actual segregated fund performance could be expected to vary and will depend on the guarantee option you choose.

How risky is it?

The value of your investments can go down. Please see the Information Folder for further details.



Who is this fund for?

The following tables show the fees and expenses you could pay to invest in or sell units of the fund, and will depend on the guarantee option and sales charge option you choose. The ongoing fees and expenses are different for each guarantee option.

1. Sales Charges

Sales charge option	What you pay		How it works
Front End Sales Charge	Up to 5.0% of the amount you invest		You and your advisor decide on the rate The initial sales charge is deducted from the amount you invest. It is paid as a commission
Deferred Sales Charge (DSC) *	If you sell within: 1 year of buying 2 years of buying 3 years of buying 4 years of buying 5 years of buying 6 years of buying 7 years of buying After 7 years	% 5.50 5.00 5.00 4.00 4.00 3.00 2.00 0.00	The sales charge is deducted from the amount you sell You can sell up to 10% (20% for RRIF tax types) of your units each year without paying a sales charge You can switch to units of other funds within the same guarantee option and sales charge option without paying any sales charge. The sales charge schedule will be based on the date you invest in your first fund Any sales charge you pay goes to Manulife
Low Load Sales Charge *	If you sell within: 1 year of buying 2 years of buying 3 years of buying After 3 years	% 2.50 2.00 1.50 0.00	
No Load Sales Charge	There are no charges to you.		When you invest, Manulife pays a commission of up to 3.0%. Your servicing advisor may have to return a portion of the commission to Manulife if you sell units within the first 2 or 4 years from deposit, depending on the applicable chargeback schedule.

^{*} Back-end and low-load sales charge options no longer allow new deposits, subsequent deposits, new or existing PACs or switches in from other sales charge options. Switches within the same sales charge option are permitted. Existing investments in these sales charge options will remain invested and the existing sales charge schedule will apply to any withdrawals.

2. Ongoing Fund Expenses

The management expense ratio (MER) includes the management fee and operating expenses of the fund and, if applicable, any underlying fund(s). The MER includes the insurance cost for the guarantee. You don't pay these expenses directly. MERs and guarantee fees affect you because they reduce the return you get on your investment. For details about how the guarantees work, see your Information Folder and Contract.

Guarantee option	MER (Annual rate as a % of	Management fee	Fund fee
	the fund value)	(%)	rate (%)
InvestmentPlus	2.93	2.18	_

Trailing commission

Manulife pays a trailing commission of up to 1.00% of the value of your investments each year for as long as you own the fund. It is for the services and advice your advisor provides to you. The trailing commission is paid out of the management fee. You don't pay these expenses directly. The rate depends on the sales charge option you choose.

3. Other Fees

Trading Fees apply to all guarantee options and sales charge options and are paid to Manulife.

Fee	What you pay
Frequent Trading Fee	2% of the value of units you trade for switches exceeding 5 per year.
Early Withdrawal Fee	2% of the value of units you sell or transfer within 90 days of buying them.

What if I change my mind?

You can change your mind about your investment in a fund within two business days of the earlier of the date you received confirmation or five business days after it is mailed. You can also change your mind about subsequent transactions you make under the contract within two business days of the earlier of the date you received confirmation or five business days after it is mailed. In this case, the right to cancel only applies to the new transaction.

Unless otherwise noted, the investment objective of the underlying fund is the same or substantially similar as the segregated fund objective. Refer to the underlying fund Prospectus and/or the Investment Policy Statement (IPS) for the complete objective and strategy of the underlying fund.

Objective: The Fund aims to obtain long-term capital growth. The Fund seeks to provide above-average long-term rates of return by investing in common shares of U.S. companies. The Fund may also invest in treasury bills or short-term investments, not exceeding three years to maturity, from time to time.

Strategy: This Fund will invest in units of the underlying mutual fund or a substantially similar fund.

Information specific to Elite and F-Class sales charge options

Elite (available only to GIF Select InvestmentPlus contracts opened on or before October 3, 2014)

This section shows the information specific to the Elite sales charge option of this fund. When investing a minimum of \$1 million dollars you may qualify for Elite pricing which offers a lower management expense ratio than other sales charge options in the same product.

What you pay

- For the Elite front-end sales charge option, you pay up to 3.0% of the amount you invest.
- For the Elite back-end and Elite low-load sales charge options, refer to the sales charge table on page 2 for details.
- These are separate fees in addition to the MER.

Guarantee option	Minimum investment (\$)	MER (%)	Management fee (%)	Net asset value per unit (\$)	Units outstanding
InvestmentPlus	1,000,000	2.18	1.47	48.0511	90,799

F-Class

This section shows the information specific to the F-Class sales charge option of this fund. Funds in the F-Class sales charge option are available for investors who have feebased or wrap accounts with their dealer.

What you pay

- Sales charges are generally negotiated between you and your dealer
- Collection of these fees will occur within the dealer account and not from the contract
- These are separate fees in addition to the MER

Guarantee option	Minimum investment (\$)	MER (%)	Management fee (%)	Net asset value per unit (\$)	Units outstanding
InvestmentPlus	2,500	1.75	1.42	48.6879	10,161

For more information

This summary may not contain all the information you need. Please read the Information Folder and Contract or you may contact us at:

Manulife

500 King Street North, Waterloo ON N2J4C6 www.manulifeim.ca Canada, Outside of Quebec 1-888-790-4387

Quebec & French Business 1-800-355-6776

Manulife U.S. Mid-Cap Equity GIF Select

Effective June 1, 2023 or thereabout, the deferred and low load sales charge options, where offered, will no longer be available for purchase and subsequent deposit.

Quick Facts

Date Fund Available: May 2022 Underlying Fund Manager: Manulife Investment Management Limited Total Fund Value: \$28,773,692

Date Fund Created: May 2022 Total Units Outstanding: 2,691,821 Portfolio Turnover Rate: --

Guarantee option	Minimum investment (\$)	MER (%)	Management fee (%)	Net asset value per unit (\$)	Units outstanding
InvestmentPlus	2,500	2.99	2.69	10.6722	1,274,661

Contracts opened on or after October 28, 2013 will not have access to funds in the IncomePlus Series unless it is a sale resulting from a transfer from an existing contract that holds the IncomePlus Series. EstatePlus Series is only available to clients with GIF Select contracts opened on or before May 13, 2016. For information on Elite and F-Class sales charge options, refer to page 3.

What does the fund invest in?

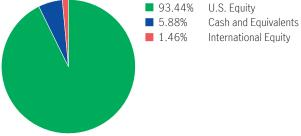
This segregated fund has a "fund-of-fund" structure that invests into the Manulife U.S. Mid-Cap Equity Fund. The underlying mutual fund trust holds primarily U.S. mid-cap equities.

Top 10 investments (of the underlying fund)

Winmark Corporation	4.38%
FTI Consulting Inc.	4.27%
Charles River Laboratories International Inc.	4.09%
Amphenol Corp. Cl A	3.95%
Humana Inc.	3.77%
CDW Corp.	3.59%
Insperity, Inc.	3.49%
LHC Group, Inc.	3.31%
Valvoline Inc.	3.21%
Concentrix Corporation	3.04%
Total	37.10%

Total investments: 44

Investment Segmentation



How has the fund performed?

This section tells you how the fund has performed over the past years. Returns are after the MER has been deducted.

It's important to note that this doesn't tell you how the fund will perform in the future.

Also, your actual return will depend on the guarantee option and sales charge option you choose and on your personal tax situation.

Average return

The fund is not old enough to show performance history.

Year-by-year returns Any values close to zero may not be visible.

The fund is not old enough to show performance history.

Are there any guarantees?

This fund is being offered under an insurance contract. It comes with guarantees that may protect your investment if the markets go down. The MER includes a separate insurance fee that is charged for the guarantees. For details, please refer to the Information Folder and Contract.

How risky is it?

The value of your investments can go down. Please see the Information Folder for further details.



Who is this fund for?

The following tables show the fees and expenses you could pay to invest in or sell units of the fund, and will depend on the guarantee option and sales charge option you choose. The ongoing fees and expenses are different for each guarantee option.

1. Sales Charges

Sales charge option	What you pay		How it works
Front End Sales Charge	Up to 5.0% of the amount you invest		You and your advisor decide on the rate The initial sales charge is deducted from the amount you invest. It is paid as a commission
Deferred Sales Charge (DSC) *	If you sell within: 1 year of buying 2 years of buying 3 years of buying 4 years of buying 5 years of buying 6 years of buying 7 years of buying After 7 years	% 5.50 5.00 5.00 4.00 4.00 3.00 2.00 0.00	The sales charge is deducted from the amount you sell You can sell up to 10% (20% for RRIF tax types) of your units each year without paying a sales charge You can switch to units of other funds within the same guarantee option and sales charge option without paying any sales charge. The sales charge schedule will be based on the date you invest in your first fund Any sales charge you pay goes to Manulife
Low Load Sales Charge *	If you sell within: 1 year of buying 2 years of buying 3 years of buying After 3 years	% 2.50 2.00 1.50 0.00	
No Load Sales Charge	There are no charges to you.		When you invest, Manulife pays a commission of up to 3.0%. Your servicing advisor may have to return a portion of the commission to Manulife if you sell units within the first 2 or 4 years from deposit, depending on the applicable chargeback schedule.

^{*} Back-end and low-load sales charge options no longer allow new deposits, subsequent deposits, new or existing PACs or switches in from other sales charge options. Switches within the same sales charge option are permitted. Existing investments in these sales charge options will remain invested and the existing sales charge schedule will apply to any withdrawals.

2. Ongoing Fund Expenses

The management expense ratio (MER) includes the management fee and operating expenses of the fund and, if applicable, any underlying fund(s). The MER includes the insurance cost for the guarantee. You don't pay these expenses directly. MERs and guarantee fees affect you because they reduce the return you get on your investment. For details about how the guarantees work, see your Information Folder and Contract.

Guarantee option	MER (Annual rate as a % of	Management fee	Fund fee
	the fund value)	(%)	rate (%)
InvestmentPlus	2.99	2.69	_

Trailing commission

Manulife pays a trailing commission of up to 1.00% of the value of your investments each year for as long as you own the fund. It is for the services and advice your advisor provides to you. The trailing commission is paid out of the management fee. You don't pay these expenses directly. The rate depends on the sales charge option you choose.

3. Other Fees

Trading Fees apply to all guarantee options and sales charge options and are paid to Manulife.

Fee	What you pay
Frequent Trading Fee	2% of the value of units you trade for switches exceeding 5 per year.
Early Withdrawal Fee	2% of the value of units you sell or transfer within 90 days of buying them.

What if I change my mind?

You can change your mind about your investment in a fund within two business days of the earlier of the date you received confirmation or five business days after it is mailed. You can also change your mind about subsequent transactions you make under the contract within two business days of the earlier of the date you received confirmation or five business days after it is mailed. In this case, the right to cancel only applies to the new transaction.

Unless otherwise noted, the investment objective of the underlying fund is the same or substantially similar as the segregated fund objective. Refer to the underlying fund Prospectus and/or the Investment Policy Statement (IPS) for the complete objective and strategy of the underlying fund.

Objective: The Fund aims to provide above–average long–term, risk–adjusted returns by investing primarily in equities and equity–related securities of U.S. mid–capitalization entities. Treasury bills or short–term investments, not exceeding three years to maturity, may also be used from time to time.

Strategy: This Fund will invest in units of the underlying mutual fund or a substantially similar fund.

Information specific to Elite and F-Class sales charge options

Elite (available only to GIF Select InvestmentPlus contracts opened on or before October 3, 2014)

This section shows the information specific to the Elite sales charge option of this fund. When investing a minimum of \$1 million dollars you may qualify for Elite pricing which offers a lower management expense ratio than other sales charge options in the same product.

What you pay

- For the Elite front-end sales charge option, you pay up to 3.0% of the amount you invest.
- For the Elite back-end and Elite low-load sales charge options, refer to the sales charge table on page 2 for details.
- These are separate fees in addition to the MER.

Guarantee option	Minimum investment (\$)	MER (%)	Management fee (%)	Net asset value per unit (\$)	Units outstanding
InvestmentPlus	1,000,000	2.41	2.11	10.6770	10

F-Class

This section shows the information specific to the F-Class sales charge option of this fund. Funds in the F-Class sales charge option are available for investors who have feebased or wrap accounts with their dealer.

What you pay

- Sales charges are generally negotiated between you and your dealer
- Collection of these fees will occur within the dealer account and not from the contract
- These are separate fees in addition to the MER

Guarantee option	Minimum investment (\$)	MER (%)	Management fee (%)	Net asset value per unit (\$)	Units outstanding
InvestmentPlus	2,500	1.93	1.69	10.7860	10

For more information

This summary may not contain all the information you need. Please read the Information Folder and Contract or you may contact us at:

Manulife

500 King Street North, Waterloo ON N2J4C6 www.manulifeim.ca Canada, Outside of Quebec 1-888-790-4387 Quebec & French Business 1-800-355-6776

Manulife Invesco EQV European Equity GIF Select

Effective June 1, 2023 or thereabout, the deferred and low load sales charge options, where offered, will no longer be available for purchase and subsequent deposit.

Ouick Facts

Date Fund Available: October 2009Underlying Fund Manager: Invesco Canada Ltd.Total Fund Value: \$16,071,473Date Fund Created: January 2000Total Units Outstanding: 771,410Portfolio Turnover Rate: 11.06%

Guarantee option	Minimum investment (\$)	MER (%)	Management fee (%)	Net asset value per unit (\$)	Units outstanding
InvestmentPlus	2,500	2.98	2.35	21.1528	730,410

Contracts opened on or after October 28, 2013 will not have access to funds in the IncomePlus Series unless it is a sale resulting from a transfer from an existing contract that holds the IncomePlus Series. EstatePlus Series is only available to clients with GIF Select contracts opened on or before May 13, 2016. For information on Elite and F-Class sales charge options, refer to page 3.

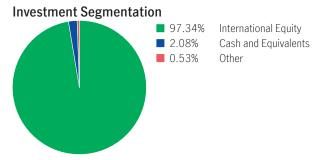
What does the fund invest in?

This segregated fund has a "fund-of-fund" structure and invests into the Invesco EQV European Equity Fund. The underlying mutual fund trust holds primarily foreign equities.

Top 10 investments (of the underlying fund)

Enento Group Oyj Enento Group Oyj	7.35%
Novo Nordisk A/S Almindelig Aktie	2.91%
Clarkson PLC Shs	2.90%
FinecoBank S.p.A. Shs	2.80%
IG Group Holdings plc Shs	2.80%
Sandvik AB Shs	2.72%
DCC plc Shs	2.67%
Heineken Holding N.V. Shs	2.67%
Richter Gedeon Vegyészeti Gyár Nyilvánosan Muködo Rt. Richter	2.57%
Gedeon Nyrt Torzsreszveny	
Deutsche Boerse AG Namen -Akt	2.52%
Total	31 88%

Total investments: 90



Are there any guarantees?

This fund is being offered under an insurance contract. It comes with guarantees that may protect your investment if the markets go down. The MER includes a separate insurance fee that is charged for the guarantees. For details, please refer to the Information Folder and Contract.

How has the fund performed?

This section tells you how the fund has performed over the past 10 years for a contractholder who has chosen InvestmentPlus Series. Returns are after the MER has been deducted.

It's important to note that this doesn't tell you how the fund will perform in the future.

Also, your actual return will depend on the guarantee option and sales charge option you choose and on your personal tax situation.

Average return

A person who invested \$1,000 in the fund and chose the InvestmentPlus Series 10 years ago has \$1,650.21 on December 31,2022. This works out to an average of 5.14% per year.

Year-by-year returns Any values close to zero may not be visible.

This chart shows how the fund has performed in each of the past 10 years for a contractholder who chose the InvestmentPlus Series. In the last 10 years the fund was up in value 7 years and down in value 3 years.



For illustration purposes only. Actual segregated fund performance could be expected to vary and will depend on the guarantee option you choose.

How risky is it?

The value of your investments can go down. Please see the Information Folder for further details.



Who is this fund for?

The following tables show the fees and expenses you could pay to invest in or sell units of the fund, and will depend on the guarantee option and sales charge option you choose. The ongoing fees and expenses are different for each guarantee option.

1. Sales Charges

Sales charge option	What you pay		How it works
Front End Sales Charge	Up to 5.0% of the amount you invest		You and your advisor decide on the rate The initial sales charge is deducted from the amount you invest. It is paid as a commission
Deferred Sales Charge (DSC) *	If you sell within: 1 year of buying 2 years of buying 3 years of buying 4 years of buying 5 years of buying 6 years of buying 7 years of buying After 7 years	% 5.50 5.00 5.00 4.00 4.00 3.00 2.00 0.00	The sales charge is deducted from the amount you sell You can sell up to 10% (20% for RRIF tax types) of your units each year without paying a sales charge You can switch to units of other funds within the same guarantee option and sales charge option without paying any sales charge. The sales charge schedule will be based on the date you invest in your first fund Any sales charge you pay goes to Manulife
Low Load Sales Charge *	If you sell within: 1 year of buying 2 years of buying 3 years of buying After 3 years	% 2.50 2.00 1.50 0.00	
No Load Sales Charge	There are no charges to you.		When you invest, Manulife pays a commission of up to 3.0%. Your servicing advisor may have to return a portion of the commission to Manulife if you sell units within the first 2 or 4 years from deposit, depending on the applicable chargeback schedule.

^{*} Back-end and low-load sales charge options no longer allow new deposits, subsequent deposits, new or existing PACs or switches in from other sales charge options. Switches within the same sales charge option are permitted. Existing investments in these sales charge options will remain invested and the existing sales charge schedule will apply to any withdrawals.

2. Ongoing Fund Expenses

The management expense ratio (MER) includes the management fee and operating expenses of the fund and, if applicable, any underlying fund(s). The MER includes the insurance cost for the guarantee. You don't pay these expenses directly. MERs and guarantee fees affect you because they reduce the return you get on your investment. For details about how the guarantees work, see your Information Folder and Contract.

Guarantee option	MER (Annual rate as a % of	Management fee	Fund fee
	the fund value)	(%)	rate (%)
InvestmentPlus	2.98	2.35	_

Trailing commission

Manulife pays a trailing commission of up to 1.00% of the value of your investments each year for as long as you own the fund. It is for the services and advice your advisor provides to you. The trailing commission is paid out of the management fee. You don't pay these expenses directly. The rate depends on the sales charge option you choose.

3. Other Fees

Trading Fees apply to all guarantee options and sales charge options and are paid to Manulife.

Fee	What you pay	
Frequent Trading Fee	2% of the value of units you trade for switches exceeding 5 per year.	
Early Withdrawal Fee 2% of the value of units you sell or transfer within 90 days of buying them.		

What if I change my mind?

You can change your mind about your investment in a fund within two business days of the earlier of the date you received confirmation or five business days after it is mailed. You can also change your mind about subsequent transactions you make under the contract within two business days of the earlier of the date you received confirmation or five business days after it is mailed. In this case, the right to cancel only applies to the new transaction.

Unless otherwise noted, the investment objective of the underlying fund is the same or substantially similar as the segregated fund objective. Refer to the underlying fund Prospectus and/or the Investment Policy Statement (IPS) for the complete objective and strategy of the underlying fund.

Objective: The Fund seeks to produce strong capital growth over the long term; it invests mainly in equities focusing on companies located in Europe, including Eastern European countries and the Commonwealth of Independent States (countries of the former Soviet Union). The Fund may, from time to time, invest in companies located in other countries, generally in the Mediterranean region.

Strategy: This Fund will invest in units of the underlying mutual fund or a substantially similar fund.

Information specific to Elite and F-Class sales charge options

Elite (available only to GIF Select InvestmentPlus contracts opened on or before October 3, 2014)

This section shows the information specific to the Elite sales charge option of this fund. When investing a minimum of \$1 million dollars you may qualify for Elite pricing which offers a lower management expense ratio than other sales charge options in the same product.

What you pay

- For the Elite front-end sales charge option, you pay up to 3.0% of the amount you invest.
- For the Elite back-end and Elite low-load sales charge options, refer to the sales charge table on page 2 for details.
- These are separate fees in addition to the MER.

Guarantee option	Minimum investment (\$)	MER (%)	Management fee (%)	Net asset value per unit (\$)	Units outstanding
InvestmentPlus	1,000,000	2.40	1.65	23.7820	10

F-Class

This section shows the information specific to the F-Class sales charge option of this fund. Funds in the F-Class sales charge option are available for investors who have feebased or wrap accounts with their dealer.

What you pay

- · Sales charges are generally negotiated between you and your dealer
- Collection of these fees will occur within the dealer account and not from the contract
- These are separate fees in addition to the MER

Guarantee option	Minimum investment (\$)	MER (%)	Management fee (%)	Net asset value per unit (\$)	Units outstanding
InvestmentPlus	2,500	1.86	1.59	22.4690	4,442

For more information

This summary may not contain all the information you need. Please read the Information Folder and Contract or you may contact us at:

Manulife

500 King Street North, Waterloo ON N2J4C6 www.manulifeim.ca Canada, Outside of Quebec 1-888-790-4387 Ouebec & French Business 1-800-355-6776

Manulife EAFE Equity GIF Select

Effective June 1, 2023 or thereabout, the deferred and low load sales charge options, where offered, will no longer be available for purchase and subsequent deposit.

Ouick Facts

Date Fund Available: May 2019 Underlying Fund Manager: Manulife Investment Management Limited Total Fund Value: \$2,154,970

Date Fund Created: May 2019 Total Units Outstanding: 224,483 Portfolio Turnover Rate: 17.67%

Guarantee option	Minimum investment (\$)	MER (%)	Management fee (%)	Net asset value per unit (\$)	Units outstanding
InvestmentPlus	2,500	2.93	2.60	9.6007	219,915

Contracts opened on or after October 28, 2013 will not have access to funds in the IncomePlus Series unless it is a sale resulting from a transfer from an existing contract that holds the IncomePlus Series. EstatePlus Series is only available to clients with GIF Select contracts opened on or before May 13, 2016. For information on Elite and F-Class sales charge options, refer to page 3.

What does the fund invest in?

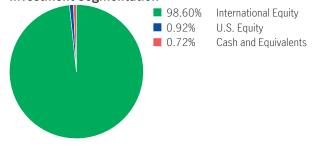
This segregated fund has a "fund-of-fund" structure and invests into the Manulife EAFE Equity Fund. The underlying mutual fund trust holds primarily foreign equities.

Top 10 investments (of the underlying fund)

Nestle S.A. Shs Nom	4.34%
ASML Holding N.V. Aab Reverse Stock Split	3.01%
Roche Holding AG Dividend Right Cert	2.88%
Informa PLC Ord Gbp0.001	2.86%
Anheuser-Busch InBev S.A./N.V. Shs	2.74%
Universal Music Group N.V. Universal Music Group Nv	2.62%
Safran SA Shs	2.54%
Shell PLC Ord Sh	2.47%
Compagnie Financiere Richemont S.A. Namen Akt	2.45%
DBS Group Holdings Ltd.	2.35%
Total	29 26%

Total 28.26%
Total investments: 62





Are there any guarantees?

This fund is being offered under an insurance contract. It comes with guarantees that may protect your investment if the markets go down. The MER includes a separate insurance fee that is charged for the guarantees. For details, please refer to the Information Folder and Contract.

How has the fund performed?

This section tells you how the fund has performed over the past 3 years for a contractholder who has chosen InvestmentPlus Series. Returns are after the MER has been deducted.

It's important to note that this doesn't tell you how the fund will perform in the future. Also, your actual return will depend on the guarantee option and sales charge option you choose and on your personal tax situation.

Average return

A person who invested \$1,000 in the fund and chose the InvestmentPlus Series on May 27, 2019 has \$960.01 on December 31, 2022. This works out to an average of -1.13% per year.

Year-by-year returns Any values close to zero may not be visible.

This chart shows how the fund has performed in each of the past 3 years for a contractholder who chose the InvestmentPlus Series. In the last 3 years the fund was up in value 2 years and down in value 1 year.



For illustration purposes only. Actual segregated fund performance could be expected to vary and will depend on the guarantee option you choose.

How risky is it?

The value of your investments can go down. Please see the Information Folder for further details.



Who is this fund for?

This fund may be right for a person seeking current income and capital appreciation. They are comfortable with a medium level of investment risk.

The following tables show the fees and expenses you could pay to invest in or sell units of the fund, and will depend on the guarantee option and sales charge option you choose. The ongoing fees and expenses are different for each guarantee option.

1. Sales Charges

Sales charge option	What you pay		How it works
Front End Sales Charge	Up to 5.0% of the amount you invest		You and your advisor decide on the rate The initial sales charge is deducted from the amount you invest. It is paid as a commission
Deferred Sales Charge (DSC) *	If you sell within: 1 year of buying 2 years of buying 3 years of buying 4 years of buying 5 years of buying 6 years of buying 7 years of buying After 7 years	% 5.50 5.00 5.00 4.00 4.00 3.00 2.00 0.00	The sales charge is deducted from the amount you sell You can sell up to 10% (20% for RRIF tax types) of your units each year without paying a sales charge You can switch to units of other funds within the same guarantee option and sales charge option without paying any sales charge. The sales charge schedule will be based on the date you invest in your first fund Any sales charge you pay goes to Manulife
Low Load Sales Charge *	If you sell within: 1 year of buying 2 years of buying 3 years of buying After 3 years	% 2.50 2.00 1.50 0.00	
No Load Sales Charge	There are no charges to you.		When you invest, Manulife pays a commission of up to 3.0%. Your servicing advisor may have to return a portion of the commission to Manulife if you sell units within the first 2 or 4 years from deposit, depending on the applicable chargeback schedule.

^{*} Back-end and low-load sales charge options no longer allow new deposits, subsequent deposits, new or existing PACs or switches in from other sales charge options. Switches within the same sales charge option are permitted. Existing investments in these sales charge options will remain invested and the existing sales charge schedule will apply to any withdrawals.

2. Ongoing Fund Expenses

The management expense ratio (MER) includes the management fee and operating expenses of the fund and, if applicable, any underlying fund(s). The MER includes the insurance cost for the guarantee. You don't pay these expenses directly. MERs and guarantee fees affect you because they reduce the return you get on your investment. For details about how the guarantees work, see your Information Folder and Contract.

Guarantee option	MER (Annual rate as a % of	Management fee	Fund fee
	the fund value)	(%)	rate (%)
InvestmentPlus	2.93	2.60	_

Trailing commission

Manulife pays a trailing commission of up to 1.00% of the value of your investments each year for as long as you own the fund. It is for the services and advice your advisor provides to you. The trailing commission is paid out of the management fee. You don't pay these expenses directly. The rate depends on the sales charge option you choose.

3. Other Fees

Trading Fees apply to all guarantee options and sales charge options and are paid to Manulife.

Fee	What you pay
Frequent Trading Fee	2% of the value of units you trade for switches exceeding 5 per year.
Early Withdrawal Fee	2% of the value of units you sell or transfer within 90 days of buying them.

What if I change my mind?

You can change your mind about your investment in a fund within two business days of the earlier of the date you received confirmation or five business days after it is mailed. You can also change your mind about subsequent transactions you make under the contract within two business days of the earlier of the date you received confirmation or five business days after it is mailed. In this case, the right to cancel only applies to the new transaction.

Unless otherwise noted, the investment objective of the underlying fund is the same or substantially similar as the segregated fund objective. Refer to the underlying fund Prospectus and/or the Investment Policy Statement (IPS) for the complete objective and strategy of the underlying fund.

Objective: The Fundamental investment objective is to provide long-term capital appreciation by employing a bottom-up fundamental approach to invest primarily in all-cap non-North American companies, located in developed markets.

Strategy: This Fund will invest in units of the underlying mutual fund or a substantially similar fund.

Information specific to Elite and F-Class sales charge options

Elite (available only to GIF Select InvestmentPlus contracts opened on or before October 3, 2014)

This section shows the information specific to the Elite sales charge option of this fund. When investing a minimum of \$1 million dollars you may qualify for Elite pricing which offers a lower management expense ratio than other sales charge options in the same product.

What you pay

- For the Elite front-end sales charge option, you pay up to 3.0% of the amount you invest.
- For the Elite back-end and Elite low-load sales charge options, refer to the sales charge table on page 2 for details.
- These are separate fees in addition to the MER.

Guarantee option	Minimum investment (\$)	MER (%)	Management fee (%)	Net asset value per unit (\$)	Units outstanding
InvestmentPlus	1,000,000	2.35	2.06	9.7520	10

F-Class

This section shows the information specific to the F-Class sales charge option of this fund. Funds in the F-Class sales charge option are available for investors who have feebased or wrap accounts with their dealer.

What you pay

- Sales charges are generally negotiated between you and your dealer
- Collection of these fees will occur within the dealer account and not from the contract
- These are separate fees in addition to the MER

Guarantee option	Minimum investment (\$)	MER (%)	Management fee (%)	Net asset value per unit (\$)	Units outstanding
InvestmentPlus	2,500	1.84	1.61	10.2510	10

For more information

This summary may not contain all the information you need. Please read the Information Folder and Contract or you may contact us at:

Manulife

500 King Street North, Waterloo ON N2J4C6 www.manulifeim.ca Canada, Outside of Quebec 1-888-790-4387

Quebec & French Business 1-800-355-6776

Manulife World Investment (Capped) GIF Select

Effective June 1, 2023 or thereabout, the deferred and low load sales charge options, where offered, will no longer be available for purchase and subsequent deposit.

Ouick Facts

Date Fund Available: October 2009 Underlying Fund Manager: Manulife Investment Management Limited Total Fund Value: \$37,755,657

Date Fund Created: July 2008 Total Units Outstanding: 1,952,205 Portfolio Turnover Rate: 2.29%

Guarantee option	Minimum investment (\$)	MER (%)	Management fee (%)	Net asset value per unit (\$)	Units outstanding
InvestmentPlus	2,500	3.05	2.24	21.5754	535,234

Contracts opened on or after October 28, 2013 will not have access to funds in the IncomePlus Series unless it is a sale resulting from a transfer from an existing contract that holds the IncomePlus Series. EstatePlus Series is only available to clients with GIF Select contracts opened on or before May 13, 2016. For information on Elite and F-Class sales charge options, refer to page 3.

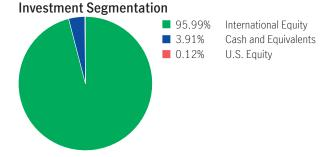
What does the fund invest in?

This segregated fund has a "fund-of-fund" structure and invests into the Manulife World Investment Class. The underlying corporate class mutual fund holds primarily foreign equities.

Top 10 investments (of the underlying fund)

AstraZeneca PLC Shs	2.59%
Roche Holding AG Dividend Right Cert	2.59%
LVMH Moet Hennessy Louis Vuitton S.E. Shs Novo Nordisk A/S Almindelig Aktie	2.98% 2.88%
e e	
Taiwan Semiconductor Manufacturing Co. Ltd. Shs	2.99%
RELX PLC Shs	3.47%
Bunzl PLC Shs	3.51%
Wolters Kluwer N.V. Shs	4.70%
Aon PLC Shs CI A	5.70%

Total investments: 63



Are there any guarantees?

This fund is being offered under an insurance contract. It comes with guarantees that may protect your investment if the markets go down. The MER includes a separate insurance fee that is charged for the guarantees. For details, please refer to the Information Folder and Contract.

How has the fund performed?

This section tells you how the fund has performed over the past 10 years for a contractholder who has chosen InvestmentPlus Series. Returns are after the MER has been deducted.

It's important to note that this doesn't tell you how the fund will perform in the future.

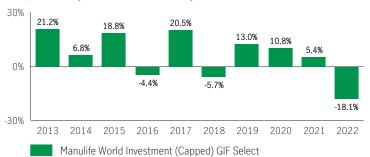
Also, your actual return will depend on the guarantee option and sales charge option you choose and on your personal tax situation.

Average return

A person who invested \$1,000 in the fund and chose the InvestmentPlus Series 10 years ago has \$1,805.34 on December 31, 2022. This works out to an average of 6.09% per year.

Year-by-year returns Any values close to zero may not be visible.

This chart shows how the fund has performed in each of the past 10 years for a contractholder who chose the InvestmentPlus Series. In the last 10 years the fund was up in value 7 years and down in value 3 years.



For illustration purposes only. Actual segregated fund performance could be expected to vary and will depend on the guarantee option you choose.

How risky is it?

The value of your investments can go down. Please see the Information Folder for further details.



Who is this fund for?

The following tables show the fees and expenses you could pay to invest in or sell units of the fund, and will depend on the guarantee option and sales charge option you choose. The ongoing fees and expenses are different for each guarantee option.

1. Sales Charges

Sales charge option	What you pay		How it works
Front End Sales Charge	Up to 5.0% of the amount you invest		You and your advisor decide on the rate The initial sales charge is deducted from the amount you invest. It is paid as a commission
Deferred Sales Charge (DSC) *	If you sell within: 1 year of buying 2 years of buying 3 years of buying 4 years of buying 5 years of buying 6 years of buying 7 years of buying After 7 years	% 5.50 5.00 5.00 4.00 4.00 3.00 2.00 0.00	The sales charge is deducted from the amount you sell You can sell up to 10% (20% for RRIF tax types) of your units each year without paying a sales charge You can switch to units of other funds within the same guarantee option and sales charge option without paying any sales charge. The sales charge schedule will be based on the date you invest in your first fund Any sales charge you pay goes to Manulife
Low Load Sales Charge *	If you sell within: 1 year of buying 2 years of buying 3 years of buying After 3 years	% 2.50 2.00 1.50 0.00	

^{*} Back-end and low-load sales charge options no longer allow new deposits, subsequent deposits, new or existing PACs or switches in from other sales charge options. Switches within the same sales charge option are permitted. Existing investments in these sales charge options will remain invested and the existing sales charge schedule will apply to any withdrawals.

2. Ongoing Fund Expenses

The management expense ratio (MER) includes the management fee and operating expenses of the fund and, if applicable, any underlying fund(s). The MER includes the insurance cost for the guarantee. You don't pay these expenses directly. MERs and guarantee fees affect you because they reduce the return you get on your investment. For details about how the guarantees work, see your Information Folder and Contract.

Guarantee option	MER (Annual rate as a % of the fund value)	Management fee (%)	Fund fee rate (%)
InvestmentPlus	3.05	2.24	_

Trailing commission

Manulife pays a trailing commission of up to 1.00% of the value of your investments each year for as long as you own the fund. It is for the services and advice your advisor provides to you. The trailing commission is paid out of the management fee. You don't pay these expenses directly. The rate depends on the sales charge option you choose.

3. Other Fees

Trading Fees apply to all guarantee options and sales charge options and are paid to Manulife.

Fee	What you pay	
Frequent Trading Fee 2% of the value of units you trade for switches exceeding 5 per year.		
Early Withdrawal Fee 2% of the value of units you sell or transfer within 90 days of buying them.		

What if I change my mind?

You can change your mind about your investment in a fund within two business days of the earlier of the date you received confirmation or five business days after it is mailed. You can also change your mind about subsequent transactions you make under the contract within two business days of the earlier of the date you received confirmation or five business days after it is mailed. In this case, the right to cancel only applies to the new transaction.

Unless otherwise noted, the investment objective of the underlying fund is the same or substantially similar as the segregated fund objective. Refer to the underlying fund Prospectus and/or the Investment Policy Statement (IPS) for the complete objective and strategy of the underlying fund.

Objective: The Fund seeks to provide long-term growth and capital gains to provide diversification of risk by investing primarily in equities of companies located outside of Canada and the United States.

Strategy: This Fund will invest in units of the underlying mutual fund or a substantially similar fund.

Information specific to Elite and F-Class sales charge options

Elite (available only to GIF Select InvestmentPlus contracts opened on or before October 3, 2014)

This section shows the information specific to the Elite sales charge option of this fund. When investing a minimum of \$1 million dollars you may qualify for Elite pricing which offers a lower management expense ratio than other sales charge options in the same product.

What you pay

- For the Elite front-end sales charge option, you pay up to 3.0% of the amount you invest.
- For the Elite back-end and Elite low-load sales charge options, refer to the sales charge table on page 2 for details.
- These are separate fees in addition to the MER.

Guarantee option	Minimum investment (\$)	MER (%)	Management fee (%)	Net asset value per unit (\$)	Units outstanding
InvestmentPlus	1,000,000	2.16	1.52	24.1504	20,102

F-Class

This section shows the information specific to the F-Class sales charge option of this fund. Funds in the F-Class sales charge option are available for investors who have feebased or wrap accounts with their dealer.

What you pay

- Sales charges are generally negotiated between you and your dealer
- Collection of these fees will occur within the dealer account and not from the contract
- These are separate fees in addition to the MER

Guarantee option	Minimum investment (\$)	MER (%)	Management fee (%)	Net asset value per unit (\$)	Units outstanding
InvestmentPlus	2,500	1.85	1.48	22.8433	10

For more information

This summary may not contain all the information you need. Please read the Information Folder and Contract or you may contact us at:

Manulife

500 King Street North, Waterloo ON N2J4C6 www.manulifeim.ca Canada, Outside of Quebec 1-888-790-4387

Quebec & French Business 1-800-355-6776

Manulife World Investment GIF Select

Effective June 1, 2023 or thereabout, the deferred and low load sales charge options, where offered, will no longer be available for purchase and subsequent deposit.

Ouick Facts

Date Fund Available: September 2014 Underlying Fund Manager: Manulife Investment Management Limited Total Fund Value: \$121,181,811

Date Fund Created: October 2013 Total Units Outstanding: 8,554,239 Portfolio Turnover Rate: 6.23%

Guarantee option	Minimum investment (\$)	MER (%)	Management fee (%)	Net asset value per unit (\$)	Units outstanding
InvestmentPlus	2,500	3.04	2.24	14.0211	6,707,495

Contracts opened on or after October 28, 2013 will not have access to funds in the IncomePlus Series unless it is a sale resulting from a transfer from an existing contract that holds the IncomePlus Series. EstatePlus Series is only available to clients with GIF Select contracts opened on or before May 13, 2016. For information on Elite and F-Class sales charge options, refer to page 3.

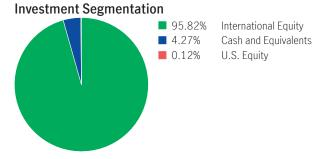
What does the fund invest in?

This segregated fund has a "fund-of-fund" structure and invests into the Manulife World Investment Fund. The underlying mutual fund trust holds primarily foreign equities.

Top 10 investments (of the underlying fund)

2.98% 2.87% 2.58% 2.54%
2.87%
2.98%
2.98%
3.46%
3.51%
4.73%
5.69%

Total investments: 65



Are there any guarantees?

This fund is being offered under an insurance contract. It comes with guarantees that may protect your investment if the markets go down. The MER includes a separate insurance fee that is charged for the guarantees. For details, please refer to the Information Folder and Contract.

How has the fund performed?

This section tells you how the fund has performed over the past 8 years for a contractholder who has chosen InvestmentPlus Series. Returns are after the MER has been deducted.

It's important to note that this doesn't tell you how the fund will perform in the future.

Also, your actual return will depend on the guarantee option and sales charge option you choose and on your personal tax situation.

Average return

A person who invested \$1,000 in the fund and chose the InvestmentPlus Series on September 19, 2014 has \$1,402.27 on December 31, 2022. This works out to an average of 4.17% per year.

Year-by-year returns Any values close to zero may not be visible.

This chart shows how the fund has performed in each of the past 8 years for a contractholder who chose the InvestmentPlus Series. In the last 8 years the fund was up in value 5 years and down in value 3 years.



For illustration purposes only. Actual segregated fund performance could be expected to vary and will depend on the guarantee option you choose.

How risky is it?

The value of your investments can go down. Please see the Information Folder for further details.



Who is this fund for?

The following tables show the fees and expenses you could pay to invest in or sell units of the fund, and will depend on the guarantee option and sales charge option you choose. The ongoing fees and expenses are different for each guarantee option.

1. Sales Charges

Sales charge option	What you pay		How it works
Front End Sales Charge	Up to 5.0% of the amount you invest		You and your advisor decide on the rate The initial sales charge is deducted from the amount you invest. It is paid as a commission
Deferred Sales Charge (DSC) *	If you sell within: 1 year of buying 2 years of buying 3 years of buying 4 years of buying 5 years of buying 6 years of buying 7 years of buying After 7 years	% 5.50 5.00 5.00 4.00 4.00 3.00 2.00 0.00	The sales charge is deducted from the amount you sell You can sell up to 10% (20% for RRIF tax types) of your units each year without paying a sales charge You can switch to units of other funds within the same guarantee option and sales charge option without paying any sales charge. The sales charge schedule will be based on the date you invest in your first fund Any sales charge you pay goes to Manulife
Low Load Sales Charge *	If you sell within: 1 year of buying 2 years of buying 3 years of buying After 3 years	% 2.50 2.00 1.50 0.00	
No Load Sales Charge	There are no charges to you.		When you invest, Manulife pays a commission of up to 3.0%. Your servicing advisor may have to return a portion of the commission to Manulife if you sell units within the first 2 or 4 years from deposit, depending on the applicable chargeback schedule.

^{*} Back-end and low-load sales charge options no longer allow new deposits, subsequent deposits, new or existing PACs or switches in from other sales charge options. Switches within the same sales charge option are permitted. Existing investments in these sales charge options will remain invested and the existing sales charge schedule will apply to any withdrawals.

2. Ongoing Fund Expenses

The management expense ratio (MER) includes the management fee and operating expenses of the fund and, if applicable, any underlying fund(s). The MER includes the insurance cost for the guarantee. You don't pay these expenses directly. MERs and guarantee fees affect you because they reduce the return you get on your investment. For details about how the guarantees work, see your Information Folder and Contract.

Guarantee option	MER (Annual rate as a % of	Management fee	Fund fee
	the fund value)	(%)	rate (%)
InvestmentPlus	3.04	2.24	_

Trailing commission

Manulife pays a trailing commission of up to 1.00% of the value of your investments each year for as long as you own the fund. It is for the services and advice your advisor provides to you. The trailing commission is paid out of the management fee. You don't pay these expenses directly. The rate depends on the sales charge option you choose.

3. Other Fees

Trading Fees apply to all guarantee options and sales charge options and are paid to Manulife.

Fee	What you pay			
Frequent Trading Fee 2% of the value of units you trade for switches exceeding 5 per year.				
Early Withdrawal Fee	2% of the value of units you sell or transfer within 90 days of buying them.			

What if I change my mind?

You can change your mind about your investment in a fund within two business days of the earlier of the date you received confirmation or five business days after it is mailed. You can also change your mind about subsequent transactions you make under the contract within two business days of the earlier of the date you received confirmation or five business days after it is mailed. In this case, the right to cancel only applies to the new transaction.

Unless otherwise noted, the investment objective of the underlying fund is the same or substantially similar as the segregated fund objective. Refer to the underlying fund Prospectus and/or the Investment Policy Statement (IPS) for the complete objective and strategy of the underlying fund.

Objective: The Fund seeks to provide long-term growth and capital gains to provide diversification of risk by investing primarily in equities of companies located outside of Canada and the United States.

Strategy: This Fund will invest in units of the underlying mutual fund or a substantially similar fund.

Information specific to Elite and F-Class sales charge options

Elite (available only to GIF Select InvestmentPlus contracts opened on or before October 3, 2014)

This section shows the information specific to the Elite sales charge option of this fund. When investing a minimum of \$1 million dollars you may qualify for Elite pricing which offers a lower management expense ratio than other sales charge options in the same product.

What you pay

- For the Elite front-end sales charge option, you pay up to 3.0% of the amount you invest.
- For the Elite back-end and Elite low-load sales charge options, refer to the sales charge table on page 2 for details.
- These are separate fees in addition to the MER.

Guarantee option	Minimum investment (\$)	MER (%)	Management fee (%)	Net asset value per unit (\$)	Units outstanding
InvestmentPlus	1,000,000	2.29	1.57	14.9199	48,884

F-Class

This section shows the information specific to the F-Class sales charge option of this fund. Funds in the F-Class sales charge option are available for investors who have feebased or wrap accounts with their dealer.

What you pay

- Sales charges are generally negotiated between you and your dealer
- Collection of these fees will occur within the dealer account and not from the contract
- These are separate fees in addition to the MER

Guarantee option	Minimum investment (\$)	MER (%)	Management fee (%)	Net asset value per unit (\$)	Units outstanding
InvestmentPlus	2,500	1.94	1.51	15.3879	14,782

For more information

This summary may not contain all the information you need. Please read the Information Folder and Contract or you may contact us at:

Manulife

500 King Street North, Waterloo ON N2J4C6 www.manulifeim.ca Canada, Outside of Quebec 1-888-790-4387

Quebec & French Business 1-800-355-6776

Manulife Climate Action GIF Select

Effective June 1, 2023 or thereabout, the deferred and low load sales charge options, where offered, will no longer be available for purchase and subsequent deposit.

Quick Facts

Date Fund Available: May 2021Underlying Fund Manager: Manulife Investment Management LimitedTotal Fund Value: \$32,297,807Date Fund Created: May 2021Total Units Outstanding: 3,222,691Portfolio Turnover Rate: 16.93%

Guarantee option	Minimum investment (\$)	MER (%)	Management fee (%)	Net asset value per unit (\$)	Units outstanding
InvestmentPlus	2,500	2.74	2.49	9.9985	2,183,711

Contracts opened on or after October 28, 2013 will not have access to funds in the IncomePlus Series unless it is a sale resulting from a transfer from an existing contract that holds the IncomePlus Series. EstatePlus Series is only available to clients with GIF Select contracts opened on or before May 13, 2016. For information on Elite and F-Class sales charge options, refer to page 3.

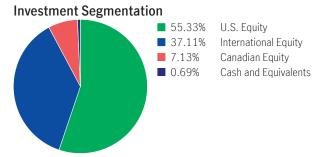
What does the fund invest in?

This segregated fund has a "fund-of-fund" structure and invests into the Manulife Climate Action Fund. The underlying mutual fund trust holds primarily a diversified portfolio of global equity issuers who are leaders in making positive contributions to climate change mitigation.

Top 10 investments (of the underlying fund)

Microsoft Corp.	5.93%
Oracle Corp.	5.10%
Schneider Electric S.E. Shs	4.34%
Johnson Controls International PLC Shs	4.22%
Accenture PLC Shs Class A	4.13%
Thermo Fisher Scientific Inc.	4.08%
Visa Inc. Com CI A	4.06%
Deutsche Boerse AG Namen -Akt	3.76%
EssilorLuxottica Shs	3.74%
McKesson Corp.	3.67%
Total	43.03%

Total investments: 34



Are there any guarantees?

This fund is being offered under an insurance contract. It comes with guarantees that may protect your investment if the markets go down. The MER includes a separate insurance fee that is charged for the guarantees. For details, please refer to the Information Folder and Contract.

How has the fund performed?

This section tells you how the fund has performed over the past year for a contractholder who has chosen InvestmentPlus Series. Returns are after the MER has been deducted.

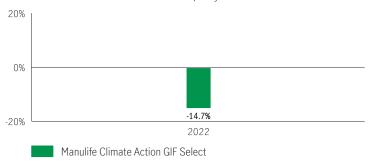
It's important to note that this doesn't tell you how the fund will perform in the future. Also, your actual return will depend on the guarantee option and sales charge option you choose and on your personal tax situation.

Average return

A person who invested \$1,000 in the fund and chose the InvestmentPlus Series on May 25, 2021 has \$999.85 on December 31, 2022. This works out to an average of -0.01% per year.

Year-by-year returns Any values close to zero may not be visible.

This chart shows how the fund has performed in the past year for a contractholder who chose the InvestmentPlus Series. In the past year the Fund was down in value.



For illustration purposes only. Actual segregated fund performance could be expected to vary and will depend on the guarantee option you choose.

How risky is it?

The value of your investments can go down. Please see the Information Folder for further details.



Who is this fund for?

The following tables show the fees and expenses you could pay to invest in or sell units of the fund, and will depend on the guarantee option and sales charge option you choose. The ongoing fees and expenses are different for each guarantee option.

1. Sales Charges

Sales charge option	What you pay		How it works
Front End Sales Charge	Up to 5.0% of the amount you invest		You and your advisor decide on the rate The initial sales charge is deducted from the amount you invest. It is paid as a commission
Deferred Sales Charge (DSC) *	If you sell within: 1 year of buying 2 years of buying 3 years of buying 4 years of buying 5 years of buying 6 years of buying 7 years of buying After 7 years	% 5.50 5.00 5.00 4.00 4.00 3.00 2.00 0.00	The sales charge is deducted from the amount you sell You can sell up to 10% (20% for RRIF tax types) of your units each year without paying a sales charge You can switch to units of other funds within the same guarantee option and sales charge option without paying any sales charge. The sales charge schedule will be based on the date you invest in your first fund Any sales charge you pay goes to Manulife
Low Load Sales Charge *	If you sell within: 1 year of buying 2 years of buying 3 years of buying After 3 years	% 2.50 2.00 1.50 0.00	
No Load Sales Charge	There are no charges to you.		When you invest, Manulife pays a commission of up to 3.0%. Your servicing advisor may have to return a portion of the commission to Manulife if you sell units within the first 2 or 4 years from deposit, depending on the applicable chargeback schedule.

^{*} Back-end and low-load sales charge options no longer allow new deposits, subsequent deposits, new or existing PACs or switches in from other sales charge options. Switches within the same sales charge option are permitted. Existing investments in these sales charge options will remain invested and the existing sales charge schedule will apply to any withdrawals.

2. Ongoing Fund Expenses

The management expense ratio (MER) includes the management fee and operating expenses of the fund and, if applicable, any underlying fund(s). The MER includes the insurance cost for the guarantee. You don't pay these expenses directly. MERs and guarantee fees affect you because they reduce the return you get on your investment. For details about how the guarantees work, see your Information Folder and Contract.

Guarantee option	MER (Annual rate as a % of	Management fee	Fund fee
	the fund value)	(%)	rate (%)
InvestmentPlus	2.74	2.49	_

Trailing commission

Manulife pays a trailing commission of up to 1.00% of the value of your investments each year for as long as you own the fund. It is for the services and advice your advisor provides to you. The trailing commission is paid out of the management fee. You don't pay these expenses directly. The rate depends on the sales charge option you choose.

3. Other Fees

Trading Fees apply to all guarantee options and sales charge options and are paid to Manulife.

Fee	What you pay			
Frequent Trading Fee 2% of the value of units you trade for switches exceeding 5 per year.				
Early Withdrawal Fee	2% of the value of units you sell or transfer within 90 days of buying them.			

What if I change my mind?

You can change your mind about your investment in a fund within two business days of the earlier of the date you received confirmation or five business days after it is mailed. You can also change your mind about subsequent transactions you make under the contract within two business days of the earlier of the date you received confirmation or five business days after it is mailed. In this case, the right to cancel only applies to the new transaction.

Unless otherwise noted, the investment objective of the underlying fund is the same or substantially similar as the segregated fund objective. Refer to the underlying fund Prospectus and/or the Investment Policy Statement (IPS) for the complete objective and strategy of the underlying fund.

Objective: The Fund seeks to provide long-term capital growth by investing primarily in a diversified portfolio of global equity securities of issuers who are also leaders in making positive contributions to climate change mitigation.

Strategy: This Fund will invest in units of the underlying mutual fund or a substantially similar fund.

Information specific to Elite and F-Class sales charge options

Elite (available only to GIF Select InvestmentPlus contracts opened on or before October 3, 2014)

This section shows the information specific to the Elite sales charge option of this fund. When investing a minimum of \$1 million dollars you may qualify for Elite pricing which offers a lower management expense ratio than other sales charge options in the same product.

What you pay

- For the Elite front-end sales charge option, you pay up to 3.0% of the amount you invest.
- For the Elite back-end and Elite low-load sales charge options, refer to the sales charge table on page 2 for details.
- These are separate fees in addition to the MER.

Guarantee option	Minimum investment (\$)	MER (%)	Management fee (%)	Net asset value per unit (\$)	Units outstanding
InvestmentPlus	1,000,000	2.05	1.79	10.0752	6,552

F-Class

This section shows the information specific to the F-Class sales charge option of this fund. Funds in the F-Class sales charge option are available for investors who have feebased or wrap accounts with their dealer.

What you pay

- Sales charges are generally negotiated between you and your dealer
- Collection of these fees will occur within the dealer account and not from the contract
- These are separate fees in addition to the MER

Guarantee option	Minimum investment (\$)	MER (%)	Management fee (%)	Net asset value per unit (\$)	Units outstanding
InvestmentPlus	2,500	1.70	1.48	10.2608	804

For more information

This summary may not contain all the information you need. Please read the Information Folder and Contract or you may contact us at:

Manulife

500 King Street North, Waterloo ON N2J4C6 www.manulifeim.ca Canada, Outside of Quebec 1-888-790-4387 Quebec & French Business 1-800-355-6776

Manulife Global All-Cap Focused GIF Select

Effective June 1, 2023 or thereabout, the deferred and low load sales charge options, where offered, will no longer be available for purchase and subsequent deposit.

Ouick Facts

Date Fund Available: October 2010 Underlying Fund Manager: Manulife Investment Management Limited

Date Fund Created: October 2010 Total Units Outstanding: 305,104 Portfolio Turnover Rate: 2.40%

Guarantee option	Minimum investment (\$)	MER (%)	Management fee (%)	Net asset value per unit (\$)	Units outstanding
InvestmentPlus	2,500	2.94	2.12	16.4078	142,804

Contracts opened on or after October 28, 2013 will not have access to funds in the IncomePlus Series unless it is a sale resulting from a transfer from an existing contract that holds the IncomePlus Series. EstatePlus Series is only available to clients with GIF Select contracts opened on or before May 13, 2016. For information on Elite and F-Class sales charge options, refer to page 3.

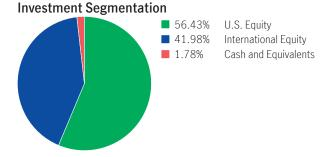
What does the fund invest in?

This segregated fund has a "fund-of-fund" structure and invests into the Manulife Global All Cap Focused Fund. The underlying mutual fund trust holds primarily foreign equities.

Top 10 investments (of the underlying fund)

Microsoft Corp.	5.76%
Alphabet Inc. CI A	4.41%
Sumitomo Mitsui Financial Group Inc. Shs	3.68%
Johnson & Johnson	3.58%
Oracle Corp.	3.47%
Otis Worldwide Corp.	3.07%
TotalEnergies SE Shs	3.01%
ConocoPhillips	2.84%
UnitedHealth Group Inc.	2.84%
Philip Morris International Inc.	2.82%
Total	35.49%

Total investments: 46



Are there any guarantees?

This fund is being offered under an insurance contract. It comes with guarantees that may protect your investment if the markets go down. The MER includes a separate insurance fee that is charged for the guarantees. For details, please refer to the Information Folder and Contract.

How has the fund performed?

This section tells you how the fund has performed over the past 10 years for a contractholder who has chosen InvestmentPlus Series. Returns are after the MER has been deducted.

It's important to note that this doesn't tell you how the fund will perform in the future.

Also, your actual return will depend on the guarantee option and sales charge option you choose and on your personal tax situation.

Average return

A person who invested \$1,000 in the fund and chose the InvestmentPlus Series 10 years ago has \$1,697.84 on December 31, 2022. This works out to an average of 5.44% per year.

Year-by-year returns Any values close to zero may not be visible.

This chart shows how the fund has performed in each of the past 10 years for a contractholder who chose the InvestmentPlus Series. In the last 10 years the fund was up in value 7 years and down in value 3 years.



For illustration purposes only. Actual segregated fund performance could be expected to vary and will depend on the guarantee option you choose.

How risky is it?

The value of your investments can go down. Please see the Information Folder for further details.



Who is this fund for?

The following tables show the fees and expenses you could pay to invest in or sell units of the fund, and will depend on the guarantee option and sales charge option you choose. The ongoing fees and expenses are different for each guarantee option.

1. Sales Charges

Sales charge option	What you pay		How it works
Front End Sales Charge	Up to 5.0% of the amount you invest		You and your advisor decide on the rate The initial sales charge is deducted from the amount you invest. It is paid as a commission
Deferred Sales Charge (DSC) *	If you sell within: 1 year of buying 2 years of buying 3 years of buying 4 years of buying 5 years of buying 6 years of buying 7 years of buying After 7 years	% 5.50 5.00 5.00 4.00 4.00 3.00 2.00 0.00	The sales charge is deducted from the amount you sell You can sell up to 10% (20% for RRIF tax types) of your units each year without paying a sales charge You can switch to units of other funds within the same guarantee option and sales charge option without paying any sales charge. The sales charge schedule will be based on the date you invest in your first fund Any sales charge you pay goes to Manulife
Low Load Sales Charge *	If you sell within: 1 year of buying 2 years of buying 3 years of buying After 3 years	% 2.50 2.00 1.50 0.00	

^{*} Back-end and low-load sales charge options no longer allow new deposits, subsequent deposits, new or existing PACs or switches in from other sales charge options. Switches within the same sales charge option are permitted. Existing investments in these sales charge options will remain invested and the existing sales charge schedule will apply to any withdrawals.

2. Ongoing Fund Expenses

The management expense ratio (MER) includes the management fee and operating expenses of the fund and, if applicable, any underlying fund(s). The MER includes the insurance cost for the guarantee. You don't pay these expenses directly. MERs and guarantee fees affect you because they reduce the return you get on your investment. For details about how the guarantees work, see your Information Folder and Contract.

Guarantee option	MER (Annual rate as a % of the fund value)	Management fee (%)	Fund fee rate (%)
InvestmentPlus	2.94	2.12	_

Trailing commission

Manulife pays a trailing commission of up to 1.00% of the value of your investments each year for as long as you own the fund. It is for the services and advice your advisor provides to you. The trailing commission is paid out of the management fee. You don't pay these expenses directly. The rate depends on the sales charge option you choose.

3. Other Fees

Trading Fees apply to all guarantee options and sales charge options and are paid to Manulife.

Fee	What you pay
Frequent Trading Fee	2% of the value of units you trade for switches exceeding 5 per year.
Early Withdrawal Fee	2% of the value of units you sell or transfer within 90 days of buying them.

What if I change my mind?

You can change your mind about your investment in a fund within two business days of the earlier of the date you received confirmation or five business days after it is mailed. You can also change your mind about subsequent transactions you make under the contract within two business days of the earlier of the date you received confirmation or five business days after it is mailed. In this case, the right to cancel only applies to the new transaction.

Unless otherwise noted, the investment objective of the underlying fund is the same or substantially similar as the segregated fund objective. Refer to the underlying fund Prospectus and/or the Investment Policy Statement (IPS) for the complete objective and strategy of the underlying fund.

Objective: The Fund aims to protect capital and achieve maximum long-term capital growth by benefiting from diversification which global capital markets offer to investors by investing primarily in equity securities of companies operating in world markets.

Strategy: This Fund will invest in units of the underlying mutual fund or a substantially similar fund.

Information specific to Elite and F-Class sales charge options

Elite (available only to GIF Select InvestmentPlus contracts opened on or before October 3, 2014)

This section shows the information specific to the Elite sales charge option of this fund. When investing a minimum of \$1 million dollars you may qualify for Elite pricing which offers a lower management expense ratio than other sales charge options in the same product.

What you pay

- For the Elite front-end sales charge option, you pay up to 3.0% of the amount you invest.
- For the Elite back-end and Elite low-load sales charge options, refer to the sales charge table on page 2 for details.
- These are separate fees in addition to the MER.

Guarantee option	Minimum investment (\$)	MER (%)	Management fee (%)	Net asset value per unit (\$)	Units outstanding
InvestmentPlus	1,000,000	2.23	1.42	18.2868	11

F-Class

This section shows the information specific to the F-Class sales charge option of this fund. Funds in the F-Class sales charge option are available for investors who have feebased or wrap accounts with their dealer.

What you pay

- Sales charges are generally negotiated between you and your dealer
- Collection of these fees will occur within the dealer account and not from the contract
- These are separate fees in addition to the MER

Guarantee option	Minimum investment (\$)	MER (%)	Management fee (%)	Net asset value per unit (\$)	Units outstanding
InvestmentPlus	2,500	1.87	1.38	19.3150	10

For more information

This summary may not contain all the information you need. Please read the Information Folder and Contract or you may contact us at:

Manulife

500 King Street North, Waterloo ON N2J4C6 www.manulifeim.ca Canada, Outside of Quebec 1-888-790-4387

Quebec & French Business 1-800-355-6776

Manulife Global Dividend GIF Select

Effective June 1, 2023 or thereabout, the deferred and low load sales charge options, where offered, will no longer be available for purchase and subsequent deposit.

Ouick Facts

Date Fund Available: September 2014 Underlying Fund Manager: Manulife Investment Management Limited Total Fund Value: \$56,622,564

Date Fund Created: September 2014 Total Units Outstanding: 3,421,514 Portfolio Turnover Rate: 10.56%

Guarantee option	Minimum investment (\$)	MER (%)	Management fee (%)	Net asset value per unit (\$)	Units outstanding
InvestmentPlus	2,500	3.09	2.19	16.6780	2,309,329

Contracts opened on or after October 28, 2013 will not have access to funds in the IncomePlus Series unless it is a sale resulting from a transfer from an existing contract that holds the IncomePlus Series. EstatePlus Series is only available to clients with GIF Select contracts opened on or before May 13, 2016. For information on Elite and F-Class sales charge options, refer to page 3.

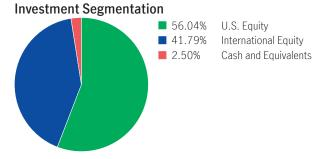
What does the fund invest in?

This segregated fund has a "fund-of-fund" structure and invests into the Manulife Global Dividend Fund. The underlying mutual fund trust holds primarily foreign equities.

Top 10 investments (of the underlying fund)

Total	35.28%
Philip Morris International Inc.	2.79%
UnitedHealth Group Inc.	2.80%
ConocoPhillips	2.84%
TotalEnergies SE Shs	3.00%
Otis Worldwide Corp.	3.03%
Oracle Corp.	3.43%
Johnson & Johnson	3.56%
Sumitomo Mitsui Financial Group Inc. Shs	3.67%
Alphabet Inc. CI A	4.36%
Microsoft Corp.	5.80%

Total investments: 46



Are there any guarantees?

This fund is being offered under an insurance contract. It comes with guarantees that may protect your investment if the markets go down. The MER includes a separate insurance fee that is charged for the guarantees. For details, please refer to the Information Folder and Contract.

How has the fund performed?

This section tells you how the fund has performed over the past 8 years for a contractholder who has chosen InvestmentPlus Series. Returns are after the MER has been deducted.

It's important to note that this doesn't tell you how the fund will perform in the future.

Also, your actual return will depend on the guarantee option and sales charge option you choose and on your personal tax situation.

Average return

A person who invested \$1,000 in the fund and chose the InvestmentPlus Series on September 19, 2014 has \$1,668.08 on December 31, 2022. This works out to an average of 6.37% per year.

Year-by-year returns Any values close to zero may not be visible.

This chart shows how the fund has performed in each of the past 8 years for a contractholder who chose the InvestmentPlus Series. In the last 8 years the fund was up in value 6 years and down in value 2 years.



For illustration purposes only. Actual segregated fund performance could be expected to vary and will depend on the guarantee option you choose.

How risky is it?

The value of your investments can go down. Please see the Information Folder for further details.



Who is this fund for?

The following tables show the fees and expenses you could pay to invest in or sell units of the fund, and will depend on the guarantee option and sales charge option you choose. The ongoing fees and expenses are different for each guarantee option.

1. Sales Charges

Sales charge option	What you pay		How it works
Front End Sales Charge	Up to 5.0% of the amount you invest		You and your advisor decide on the rate The initial sales charge is deducted from the amount you invest. It is paid as a commission
Deferred Sales Charge (DSC) *	If you sell within: 1 year of buying 2 years of buying 3 years of buying 4 years of buying 5 years of buying 6 years of buying 7 years of buying After 7 years	% 5.50 5.00 5.00 4.00 4.00 3.00 2.00 0.00	The sales charge is deducted from the amount you sell You can sell up to 10% (20% for RRIF tax types) of your units each year without paying a sales charge You can switch to units of other funds within the same guarantee option and sales charge option without paying any sales charge. The sales charge schedule will be based on the date you invest in your first fund Any sales charge you pay goes to Manulife
Low Load Sales Charge *	If you sell within: 1 year of buying 2 years of buying 3 years of buying After 3 years	% 2.50 2.00 1.50 0.00	
No Load Sales Charge	There are no charges to you.		When you invest, Manulife pays a commission of up to 3.0%. Your servicing advisor may have to return a portion of the commission to Manulife if you sell units within the first 2 or 4 years from deposit, depending on the applicable chargeback schedule.

^{*} Back-end and low-load sales charge options no longer allow new deposits, subsequent deposits, new or existing PACs or switches in from other sales charge options. Switches within the same sales charge option are permitted. Existing investments in these sales charge options will remain invested and the existing sales charge schedule will apply to any withdrawals.

2. Ongoing Fund Expenses

The management expense ratio (MER) includes the management fee and operating expenses of the fund and, if applicable, any underlying fund(s). The MER includes the insurance cost for the guarantee. You don't pay these expenses directly. MERs and guarantee fees affect you because they reduce the return you get on your investment. For details about how the guarantees work, see your Information Folder and Contract.

Guarantee option	MER (Annual rate as a % of	Management fee	Fund fee
	the fund value)	(%)	rate (%)
InvestmentPlus	3.09	2.19	_

Trailing commission

Manulife pays a trailing commission of up to 1.00% of the value of your investments each year for as long as you own the fund. It is for the services and advice your advisor provides to you. The trailing commission is paid out of the management fee. You don't pay these expenses directly. The rate depends on the sales charge option you choose.

3. Other Fees

Trading Fees apply to all guarantee options and sales charge options and are paid to Manulife.

Fee	What you pay		
Frequent Trading Fee	2% of the value of units you trade for switches exceeding 5 per year.		
Early Withdrawal Fee	2% of the value of units you sell or transfer within 90 days of buying them.		

What if I change my mind?

You can change your mind about your investment in a fund within two business days of the earlier of the date you received confirmation or five business days after it is mailed. You can also change your mind about subsequent transactions you make under the contract within two business days of the earlier of the date you received confirmation or five business days after it is mailed. In this case, the right to cancel only applies to the new transaction.

Unless otherwise noted, the investment objective of the underlying fund is the same or substantially similar as the segregated fund objective. Refer to the underlying fund Prospectus and/or the Investment Policy Statement (IPS) for the complete objective and strategy of the underlying fund.

Objective: The Fund seeks long-term capital appreciation by investing primarily in a diversified portfolio of dividend paying global equity securities.

Strategy: This Fund will invest in units of the underlying mutual fund or a substantially similar fund.

Information specific to Elite and F-Class sales charge options

Elite (available only to GIF Select InvestmentPlus contracts opened on or before October 3, 2014)

This section shows the information specific to the Elite sales charge option of this fund. When investing a minimum of \$1 million dollars you may qualify for Elite pricing which offers a lower management expense ratio than other sales charge options in the same product.

What you pay

- For the Elite front-end sales charge option, you pay up to 3.0% of the amount you invest.
- For the Elite back-end and Elite low-load sales charge options, refer to the sales charge table on page 2 for details.
- These are separate fees in addition to the MER.

Guarantee option	Minimum investment (\$)	MER (%)	Management fee (%)	Net asset value per unit (\$)	Units outstanding
InvestmentPlus	1,000,000	2.30	1.56	17.5370	15,638

F-Class

This section shows the information specific to the F-Class sales charge option of this fund. Funds in the F-Class sales charge option are available for investors who have feebased or wrap accounts with their dealer.

What you pay

- Sales charges are generally negotiated between you and your dealer
- · Collection of these fees will occur within the dealer account and not from the contract
- These are separate fees in addition to the MER

Guarantee option	Minimum investment (\$)	MER (%)	Management fee (%)	Net asset value per unit (\$)	Units outstanding
InvestmentPlus	2,500	1.79	1.29	18.4187	593

For more information

This summary may not contain all the information you need. Please read the Information Folder and Contract or you may contact us at:

Manulife

500 King Street North, Waterloo ON N2J4C6 www.manulifeim.ca Canada, Outside of Quebec 1-888-790-4387

Quebec & French Business 1-800-355-6776

Manulife Global Equity Class GIF Select

Effective June 1, 2023 or thereabout, the deferred and low load sales charge options, where offered, will no longer be available for purchase and subsequent deposit.

Ouick Facts

Date Fund Available: October 2013 Underlying Fund Manager: Manulife Investment Management Limited Total Fund Value: \$509,007,292

Date Fund Created: October 2013 Total Units Outstanding: 22,563,403 Portfolio Turnover Rate: 6.31%

Guarantee option	Minimum investment (\$)	MER (%)	Management fee (%)	Net asset value per unit (\$)	Units outstanding
InvestmentPlus	2,500	3.08	2.35	23.0669	18,671,516

Contracts opened on or after October 28, 2013 will not have access to funds in the IncomePlus Series unless it is a sale resulting from a transfer from an existing contract that holds the IncomePlus Series. EstatePlus Series is only available to clients with GIF Select contracts opened on or before May 13, 2016. For information on Elite and F-Class sales charge options, refer to page 3.

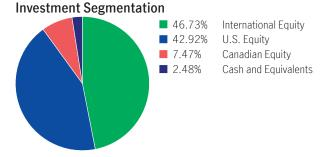
What does the fund invest in?

This segregated fund has a "fund-of-fund" structure and invests into the Manulife Global Equity Class. The underlying corporate class mutual fund holds primarily foreign equities.

Top 10 investments (of the underlying fund)

Total	35.75%
Alphabet Inc. Cap Stk CI C	2.97%
Johnson & Johnson	2.97%
Roche Holding AG Dividend Right Cert	3.10%
Microsoft Corp.	3.23%
KDDI Corp. Shs	3.48%
CGI Inc. CI A Sub Vtg	3.49%
Wolters Kluwer N.V. Shs	3.69%
Aon PLC Shs CI A	3.79%
Alimentation Couche-Tard Inc.	3.98%
Marsh & McLennan Cos.	5.06%

Total investments: 61



Are there any guarantees?

This fund is being offered under an insurance contract. It comes with guarantees that may protect your investment if the markets go down. The MER includes a separate insurance fee that is charged for the guarantees. For details, please refer to the Information Folder and Contract.

How has the fund performed?

This section tells you how the fund has performed over the past 9 years for a contractholder who has chosen InvestmentPlus Series. Returns are after the MER has been deducted.

It's important to note that this doesn't tell you how the fund will perform in the future.

Also, your actual return will depend on the guarantee option and sales charge option you choose and on your personal tax situation.

Average return

A person who invested \$1,000 in the fund and chose the InvestmentPlus Series on October 7, 2013 has \$2,307.26 on December 31, 2022. This works out to an average of 9.48% per year.

Year-by-year returns Any values close to zero may not be visible.

This chart shows how the fund has performed in each of the past 9 years for a contractholder who chose the InvestmentPlus Series. In the last 9 years the fund was up in value 7 years and down in value 2 years.



For illustration purposes only. Actual segregated fund performance could be expected to vary and will depend on the guarantee option you choose.

How risky is it?

The value of your investments can go down. Please see the Information Folder for further details.



Who is this fund for?

The following tables show the fees and expenses you could pay to invest in or sell units of the fund, and will depend on the guarantee option and sales charge option you choose. The ongoing fees and expenses are different for each guarantee option.

1. Sales Charges

Sales charge option	What you pay		How it works
Front End Sales Charge	Up to 5.0% of the amount you invest		You and your advisor decide on the rate The initial sales charge is deducted from the amount you invest. It is paid as a commission
Deferred Sales Charge (DSC) *	If you sell within: 1 year of buying 2 years of buying 3 years of buying 4 years of buying 5 years of buying 6 years of buying 7 years of buying After 7 years	% 5.50 5.00 5.00 4.00 4.00 3.00 2.00 0.00	The sales charge is deducted from the amount you sell You can sell up to 10% (20% for RRIF tax types) of your units each year without paying a sales charge You can switch to units of other funds within the same guarantee option and sales charge option without paying any sales charge. The sales charge schedule will be based on the date you invest in your first fund Any sales charge you pay goes to Manulife
Low Load Sales Charge *	If you sell within: 1 year of buying 2 years of buying 3 years of buying After 3 years	% 2.50 2.00 1.50 0.00	
No Load Sales Charge	There are no charges to you.		When you invest, Manulife pays a commission of up to 3.0%. Your servicing advisor may have to return a portion of the commission to Manulife if you sell units within the first 2 or 4 years from deposit, depending on the applicable chargeback schedule.

^{*} Back-end and low-load sales charge options no longer allow new deposits, subsequent deposits, new or existing PACs or switches in from other sales charge options. Switches within the same sales charge option are permitted. Existing investments in these sales charge options will remain invested and the existing sales charge schedule will apply to any withdrawals.

2. Ongoing Fund Expenses

The management expense ratio (MER) includes the management fee and operating expenses of the fund and, if applicable, any underlying fund(s). The MER includes the insurance cost for the guarantee. You don't pay these expenses directly. MERs and guarantee fees affect you because they reduce the return you get on your investment. For details about how the guarantees work, see your Information Folder and Contract.

Guarantee option	MER (Annual rate as a % of	Management fee	Fund fee
	the fund value)	(%)	rate (%)
InvestmentPlus	3.08	2.35	_

Trailing commission

Manulife pays a trailing commission of up to 1.00% of the value of your investments each year for as long as you own the fund. It is for the services and advice your advisor provides to you. The trailing commission is paid out of the management fee. You don't pay these expenses directly. The rate depends on the sales charge option you choose.

3. Other Fees

Trading Fees apply to all guarantee options and sales charge options and are paid to Manulife.

Fee	What you pay	
Frequent Trading Fee 2% of the value of units you trade for switches exceeding 5 per year.		
Early Withdrawal Fee	2% of the value of units you sell or transfer within 90 days of buying them.	

What if I change my mind?

You can change your mind about your investment in a fund within two business days of the earlier of the date you received confirmation or five business days after it is mailed. You can also change your mind about subsequent transactions you make under the contract within two business days of the earlier of the date you received confirmation or five business days after it is mailed. In this case, the right to cancel only applies to the new transaction.

Unless otherwise noted, the investment objective of the underlying fund is the same or substantially similar as the segregated fund objective. Refer to the underlying fund Prospectus and/or the Investment Policy Statement (IPS) for the complete objective and strategy of the underlying fund.

Objective: The Fund aims to obtain long-term capital growth. The Fund seeks to provide above average long-term returns by investing in securities of companies around the world.

Strategy: This Fund will invest in units of the underlying mutual fund or a substantially similar fund.

Information specific to Elite and F-Class sales charge options

Elite (available only to GIF Select InvestmentPlus contracts opened on or before October 3, 2014)

This section shows the information specific to the Elite sales charge option of this fund. When investing a minimum of \$1 million dollars you may qualify for Elite pricing which offers a lower management expense ratio than other sales charge options in the same product.

What you pay

- For the Elite front-end sales charge option, you pay up to 3.0% of the amount you invest.
- For the Elite back-end and Elite low-load sales charge options, refer to the sales charge table on page 2 for details.
- These are separate fees in addition to the MER.

Guarantee option	Minimum investment (\$)	MER (%)	Management fee (%)	Net asset value per unit (\$)	Units outstanding
InvestmentPlus	1,000,000	2.07	1.70	25.3098	246,182

F-Class

This section shows the information specific to the F-Class sales charge option of this fund. Funds in the F-Class sales charge option are available for investors who have feebased or wrap accounts with their dealer.

What you pay

- Sales charges are generally negotiated between you and your dealer
- Collection of these fees will occur within the dealer account and not from the contract
- These are separate fees in addition to the MER

Guarantee option	Minimum investment (\$)	MER (%)	Management fee (%)	Net asset value per unit (\$)	Units outstanding
InvestmentPlus	2,500	1.92	1.50	25.5433	47,188

For more information

This summary may not contain all the information you need. Please read the Information Folder and Contract or you may contact us at:

Manulife

500 King Street North, Waterloo ON N2J4C6 www.manulifeim.ca Canada, Outside of Quebec 1-888-790-4387

Quebec & French Business 1-800-355-6776

Manulife Global Franchise GIF Select

Effective June 1, 2023 or thereabout, the deferred and low load sales charge options, where offered, will no longer be available for purchase and subsequent deposit.

Ouick Facts

Date Fund Available: April 2010Underlying Fund Manager: Manulife Investment Management LimitedTotal Fund Value: \$2,389,340Date Fund Created: April 2010Total Units Outstanding: 174,082Portfolio Turnover Rate: 13.00%

Guarantee option	Minimum investment (\$)	MER (%)	Management fee (%)	Net asset value per unit (\$)	Units outstanding
InvestmentPlus	2,500	3.08	2.19	13.6869	151,508

Contracts opened on or after October 28, 2013 will not have access to funds in the IncomePlus Series unless it is a sale resulting from a transfer from an existing contract that holds the IncomePlus Series. EstatePlus Series is only available to clients with GIF Select contracts opened on or before May 13, 2016. For information on Elite and F-Class sales charge options, refer to page 3.

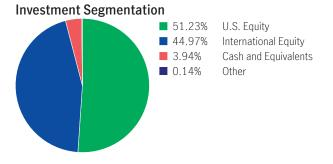
What does the fund invest in?

This segregated fund has a "fund-of-fund" structure and invests into the Manulife Global Franchise Fund. The underlying mutual fund trust holds primarily foreign equities.

Top 10 investments (of the underlying fund)

Total	54 80%
Walmart Inc.	4.51%
Formula One Group Com Ser A Formula One	4.84%
Heineken Holding N.V. Shs	4.86%
Comcast Corp. CI A	4.93%
Oracle Corp.	4.98%
Post	
Ferrari N.V. Common Shares Of Fe New N V To Be Renamed Ferrari N V	5.49%
Danone Shs	5.60%
Amazon.com Inc.	6.05%
eBay Inc.	6.44%
Anheuser-Busch InBev S.A./N.V. Shs	7.10%

Total investments: 29



Are there any guarantees?

This fund is being offered under an insurance contract. It comes with guarantees that may protect your investment if the markets go down. The MER includes a separate insurance fee that is charged for the guarantees. For details, please refer to the Information Folder and Contract.

How has the fund performed?

This section tells you how the fund has performed over the past 10 years for a contractholder who has chosen InvestmentPlus Series. Returns are after the MER has been deducted.

It's important to note that this doesn't tell you how the fund will perform in the future.

Also, your actual return will depend on the guarantee option and sales charge option you choose and on your personal tax situation.

Average return

A person who invested \$1,000 in the fund and chose the InvestmentPlus Series 10 years ago has \$1,285.56 on December 31, 2022. This works out to an average of 2.54% per year.

Year-by-year returns Any values close to zero may not be visible.

This chart shows how the fund has performed in each of the past 10 years for a contractholder who chose the InvestmentPlus Series. In the last 10 years the fund was up in value 6 years and down in value 4 years.



For illustration purposes only. Actual segregated fund performance could be expected to vary and will depend on the guarantee option you choose.

How risky is it?

The value of your investments can go down. Please see the Information Folder for further details.



Who is this fund for?

The following tables show the fees and expenses you could pay to invest in or sell units of the fund, and will depend on the guarantee option and sales charge option you choose. The ongoing fees and expenses are different for each guarantee option.

1. Sales Charges

Sales charge option	What you pay		How it works
Front End Sales Charge	Up to 5.0% of the amount you invest		You and your advisor decide on the rate The initial sales charge is deducted from the amount you invest. It is paid as a commission
Deferred Sales Charge (DSC) *	If you sell within: 1 year of buying 2 years of buying 3 years of buying 4 years of buying 5 years of buying 6 years of buying 7 years of buying After 7 years	% 5.50 5.00 5.00 4.00 4.00 3.00 2.00 0.00	The sales charge is deducted from the amount you sell You can sell up to 10% (20% for RRIF tax types) of your units each year without paying a sales charge You can switch to units of other funds within the same guarantee option and sales charge option without paying any sales charge. The sales charge schedule will be based on the date you invest in your first fund Any sales charge you pay goes to Manulife
Low Load Sales Charge *	If you sell within: 1 year of buying 2 years of buying 3 years of buying After 3 years	% 2.50 2.00 1.50 0.00	
No Load Sales Charge	There are no charges to you.		When you invest, Manulife pays a commission of up to 3.0%. Your servicing advisor may have to return a portion of the commission to Manulife if you sell units within the first 2 or 4 years from deposit, depending on the applicable chargeback schedule.

^{*} Back-end and low-load sales charge options no longer allow new deposits, subsequent deposits, new or existing PACs or switches in from other sales charge options. Switches within the same sales charge option are permitted. Existing investments in these sales charge options will remain invested and the existing sales charge schedule will apply to any withdrawals.

2. Ongoing Fund Expenses

The management expense ratio (MER) includes the management fee and operating expenses of the fund and, if applicable, any underlying fund(s). The MER includes the insurance cost for the guarantee. You don't pay these expenses directly. MERs and guarantee fees affect you because they reduce the return you get on your investment. For details about how the guarantees work, see your Information Folder and Contract.

Guarantee option	MER (Annual rate as a % of	Management fee	Fund fee
	the fund value)	(%)	rate (%)
InvestmentPlus	3.08	2.19	_

Trailing commission

Manulife pays a trailing commission of up to 1.00% of the value of your investments each year for as long as you own the fund. It is for the services and advice your advisor provides to you. The trailing commission is paid out of the management fee. You don't pay these expenses directly. The rate depends on the sales charge option you choose.

3. Other Fees

Trading Fees apply to all guarantee options and sales charge options and are paid to Manulife.

Fee	What you pay
Frequent Trading Fee	2% of the value of units you trade for switches exceeding 5 per year.
Early Withdrawal Fee	2% of the value of units you sell or transfer within 90 days of buying them.

What if I change my mind?

You can change your mind about your investment in a fund within two business days of the earlier of the date you received confirmation or five business days after it is mailed. You can also change your mind about subsequent transactions you make under the contract within two business days of the earlier of the date you received confirmation or five business days after it is mailed. In this case, the right to cancel only applies to the new transaction.

Unless otherwise noted, the investment objective of the underlying fund is the same or substantially similar as the segregated fund objective. Refer to the underlying fund Prospectus and/or the Investment Policy Statement (IPS) for the complete objective and strategy of the underlying fund.

Objective: The Fund seeks to provide capital appreciation over the medium to longer term by primarily investing in equity and equity-type securities of multinational companies throughout the world. It may also invest in companies that the portfolio sub-advisors expect will achieve multinational status. Income will not be a prime consideration for securityholders in the Fund.

Strategy: This Fund will invest in units of the underlying mutual fund or a substantially similar fund.

Information specific to Elite and F-Class sales charge options

Elite (available only to GIF Select InvestmentPlus contracts opened on or before October 3, 2014)

This section shows the information specific to the Elite sales charge option of this fund. When investing a minimum of \$1 million dollars you may qualify for Elite pricing which offers a lower management expense ratio than other sales charge options in the same product.

What you pay

- For the Elite front-end sales charge option, you pay up to 3.0% of the amount you invest.
- For the Elite back-end and Elite low-load sales charge options, refer to the sales charge table on page 2 for details.
- These are separate fees in addition to the MER.

Guarantee option	Minimum investment (\$)	MER (%)	Management fee (%)	Net asset value per unit (\$)	Units outstanding
InvestmentPlus	1,000,000	2.36	1.59	15.3285	3,157

F-Class

This section shows the information specific to the F-Class sales charge option of this fund. Funds in the F-Class sales charge option are available for investors who have feebased or wrap accounts with their dealer.

What you pay

- · Sales charges are generally negotiated between you and your dealer
- Collection of these fees will occur within the dealer account and not from the contract
- These are separate fees in addition to the MER

Guarantee option	Minimum investment (\$)	MER (%)	Management fee (%)	Net asset value per unit (\$)	Units outstanding
InvestmentPlus	2,500	1.90	1.40	14.5381	10

For more information

This summary may not contain all the information you need. Please read the Information Folder and Contract or you may contact us at:

Manulife

500 King Street North, Waterloo ON N2J4C6 www.manulifeim.ca Canada, Outside of Quebec 1-888-790-4387 Ouebec & French Business 1-800-355-6776

Manulife Global Listed Infrastructure GIF Select

Effective June 1, 2023 or thereabout, the deferred and low load sales charge options, where offered, will no longer be available for purchase and subsequent deposit.

Quick Facts

Date Fund Available: October 2013 Underlying Fund Manager: Manulife Investment Management Limited Total Fund Value: \$48,827,929

Date Fund Created: October 2013 Total Units Outstanding: 3,098,276 Portfolio Turnover Rate: 11.76%

Guarantee option	Minimum investment (\$)	MER (%)	Management fee (%)	Net asset value per unit (\$)	Units outstanding
InvestmentPlus	2,500	3.26	2.40	15.9789	2,376,427

Contracts opened on or after October 28, 2013 will not have access to funds in the IncomePlus Series unless it is a sale resulting from a transfer from an existing contract that holds the IncomePlus Series. EstatePlus Series is only available to clients with GIF Select contracts opened on or before May 13, 2016. For information on Elite and F-Class sales charge options, refer to page 3.

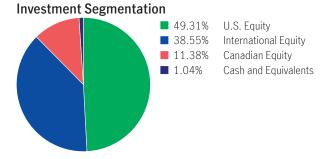
What does the fund invest in?

This segregated fund has a "fund-of-fund" structure and invests into the Manulife Global Listed Infrastructure Fund. The underlying mutual fund trust holds primarily foreign equities.

Top 10 investments (of the underlying fund)

Enbridge Inc.	8.24%
Crown Castle Inc. REIT	6.57%
American Tower Corp. REIT	5.39%
Vinci S.A. Shs	5.07%
National Grid PLC Ord Gbp0.12431289	4.93%
Cheniere Energy Inc. Com New	4.90%
PG&E Corp.	4.15%
Ferrovial S.A. Shs	3.96%
CenterPoint Energy Inc.	3.68%
Cellnex Telecom S.A. Cellnex Telecom S A Acciones	3.45%
Total	50.34%

Total investments: 39



Are there any guarantees?

This fund is being offered under an insurance contract. It comes with guarantees that may protect your investment if the markets go down. The MER includes a separate insurance fee that is charged for the guarantees. For details, please refer to the Information Folder and Contract.

How has the fund performed?

This section tells you how the fund has performed over the past 9 years for a contractholder who has chosen InvestmentPlus Series. Returns are after the MER has been deducted.

It's important to note that this doesn't tell you how the fund will perform in the future.

Also, your actual return will depend on the guarantee option and sales charge option you choose and on your personal tax situation.

Average return

A person who invested \$1,000 in the fund and chose the InvestmentPlus Series on October 7, 2013 has \$1,598.11 on December 31, 2022. This works out to an average of 5.21% per year.

Year-by-year returns Any values close to zero may not be visible.

This chart shows how the fund has performed in each of the past 9 years for a contractholder who chose the InvestmentPlus Series. In the last 9 years the fund was up in value 6 years and down in value 3 years.



For illustration purposes only. Actual segregated fund performance could be expected to vary and will depend on the guarantee option you choose.

How risky is it?

The value of your investments can go down. Please see the Information Folder for further details.



Who is this fund for?

The following tables show the fees and expenses you could pay to invest in or sell units of the fund, and will depend on the guarantee option and sales charge option you choose. The ongoing fees and expenses are different for each guarantee option.

1. Sales Charges

Sales charge option	What you pay		How it works
Front End Sales Charge	Up to 5.0% of the amount you invest		You and your advisor decide on the rate The initial sales charge is deducted from the amount you invest. It is paid as a commission
Deferred Sales Charge (DSC) *	If you sell within: 1 year of buying 2 years of buying 3 years of buying 4 years of buying 5 years of buying 6 years of buying 7 years of buying After 7 years	% 5.50 5.00 5.00 4.00 4.00 3.00 2.00 0.00	The sales charge is deducted from the amount you sell You can sell up to 10% (20% for RRIF tax types) of your units each year without paying a sales charge You can switch to units of other funds within the same guarantee option and sales charge option without paying any sales charge. The sales charge schedule will be based on the date you invest in your first fund Any sales charge you pay goes to Manulife
Low Load Sales Charge *	If you sell within: 1 year of buying 2 years of buying 3 years of buying After 3 years	% 2.50 2.00 1.50 0.00	
No Load Sales Charge	There are no charges to you.		When you invest, Manulife pays a commission of up to 3.0%. Your servicing advisor may have to return a portion of the commission to Manulife if you sell units within the first 2 or 4 years from deposit, depending on the applicable chargeback schedule.

^{*} Back-end and low-load sales charge options no longer allow new deposits, subsequent deposits, new or existing PACs or switches in from other sales charge options. Switches within the same sales charge option are permitted. Existing investments in these sales charge options will remain invested and the existing sales charge schedule will apply to any withdrawals.

2. Ongoing Fund Expenses

The management expense ratio (MER) includes the management fee and operating expenses of the fund and, if applicable, any underlying fund(s). The MER includes the insurance cost for the guarantee. You don't pay these expenses directly. MERs and guarantee fees affect you because they reduce the return you get on your investment. For details about how the guarantees work, see your Information Folder and Contract.

Guarantee option	MER (Annual rate as a % of	Management fee	Fund fee
	the fund value)	(%)	rate (%)
InvestmentPlus	3.26	2.40	_

Trailing commission

Manulife pays a trailing commission of up to 1.00% of the value of your investments each year for as long as you own the fund. It is for the services and advice your advisor provides to you. The trailing commission is paid out of the management fee. You don't pay these expenses directly. The rate depends on the sales charge option you choose.

3. Other Fees

Trading Fees apply to all guarantee options and sales charge options and are paid to Manulife.

Fee	What you pay
Frequent Trading Fee	2% of the value of units you trade for switches exceeding 5 per year.
Early Withdrawal Fee	2% of the value of units you sell or transfer within 90 days of buying them.

What if I change my mind?

You can change your mind about your investment in a fund within two business days of the earlier of the date you received confirmation or five business days after it is mailed. You can also change your mind about subsequent transactions you make under the contract within two business days of the earlier of the date you received confirmation or five business days after it is mailed. In this case, the right to cancel only applies to the new transaction.

Unless otherwise noted, the investment objective of the underlying fund is the same or substantially similar as the segregated fund objective. Refer to the underlying fund Prospectus and/or the Investment Policy Statement (IPS) for the complete objective and strategy of the underlying fund.

Objective: This Global Equity Fund seeks to achieve long-term capital appreciation by investing primarily in the securities of companies believed to be well-financed and well-managed in infrastructure and related industries and priced below their intrinsic values.

Strategy: This Fund will invest in units of the underlying mutual fund or a substantially similar fund.

Information specific to Elite and F-Class sales charge options

Elite (available only to GIF Select InvestmentPlus contracts opened on or before October 3, 2014)

This section shows the information specific to the Elite sales charge option of this fund. When investing a minimum of \$1 million dollars you may qualify for Elite pricing which offers a lower management expense ratio than other sales charge options in the same product.

What you pay

- For the Elite front-end sales charge option, you pay up to 3.0% of the amount you invest.
- For the Elite back-end and Elite low-load sales charge options, refer to the sales charge table on page 2 for details.
- These are separate fees in addition to the MER.

Guarantee option	Minimum investment (\$)	MER (%)	Management fee (%)	Net asset value per unit (\$)	Units outstanding
InvestmentPlus	1,000,000	2.32	1.65	17.4770	21,878

F-Class

This section shows the information specific to the F-Class sales charge option of this fund. Funds in the F-Class sales charge option are available for investors who have feebased or wrap accounts with their dealer.

What you pay

- Sales charges are generally negotiated between you and your dealer
- Collection of these fees will occur within the dealer account and not from the contract
- These are separate fees in addition to the MER

Guarantee option	Minimum investment (\$)	MER (%)	Management fee (%)	Net asset value per unit (\$)	Units outstanding
InvestmentPlus	2,500	1.99	1.60	18.0822	10

For more information

This summary may not contain all the information you need. Please read the Information Folder and Contract or you may contact us at:

Manulife

500 King Street North, Waterloo ON N2J4C6 www.manulifeim.ca Canada, Outside of Quebec 1-888-790-4387 Quebec & French Business 1-800-355-6776

Manulife Global Thematic Opportunities GIF Select

Effective June 1, 2023 or thereabout, the deferred and low load sales charge options, where offered, will no longer be available for purchase and subsequent deposit.

Ouick Facts

Date Fund Available: November 2018 Underlying Fund Manager: Manulife Investment Management Limited

Total Fund Value: \$270,909,108

Total Units Outstanding: 23,101,994

Portfolio Turnover Rate: 9.05%

Guarantee option	Minimum investment (\$)	MER (%)	Management fee (%)	Net asset value per unit (\$)	Units outstanding
InvestmentPlus	2,500	3.07	2.70	12.1165	13,240,895

Contracts opened on or after October 28, 2013 will not have access to funds in the IncomePlus Series unless it is a sale resulting from a transfer from an existing contract that holds the IncomePlus Series. EstatePlus Series is only available to clients with GIF Select contracts opened on or before May 13, 2016. For information on Elite and F-Class sales charge options, refer to page 3.

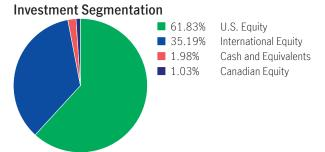
What does the fund invest in?

This segregated fund has a "fund-of-fund" structure and invests into the Manulife Global Thematic Opportunities Fund. The underlying mutual fund trust holds primarily equities of companies that benefit from global long-term market themes.

Top 10 investments (of the underlying fund)

UnitedHealth Group Inc.	4.34%
Thermo Fisher Scientific Inc.	3.69%
Visa Inc. Com CI A	3.53%
Boston Scientific Corp.	3.01%
Novo Nordisk A/S Almindelig Aktie	2.61%
Quest Diagnostics Inc.	2.52%
Hermès International Société en commandite par actions Shs	2.47%
Ferguson PLC Ord Gbp0.10	2.45%
Allegion PLC Ord Shs	2.37%
Fidelity National Financial Inc. Fnf Group	2.34%
Total	29.33%

Total investments: 57



Are there any guarantees?

This fund is being offered under an insurance contract. It comes with guarantees that may protect your investment if the markets go down. The MER includes a separate insurance fee that is charged for the guarantees. For details, please refer to the Information Folder and Contract.

How has the fund performed?

This section tells you how the fund has performed over the past 4 years for a contractholder who has chosen InvestmentPlus Series. Returns are after the MER has been deducted.

It's important to note that this doesn't tell you how the fund will perform in the future.

Also, your actual return will depend on the guarantee option and sales charge option you choose and on your personal tax situation.

Average return

A person who invested \$1,000 in the fund and chose the InvestmentPlus Series on November 12, 2018 has \$1,211.80 on December 31, 2022. This works out to an average of 4.76% per year.

Year-by-year returns Any values close to zero may not be visible.

This chart shows how the fund has performed in each of the past 4 years for a contractholder who chose the InvestmentPlus Series. In the last 4 years the fund was up in value 3 years and down in value 1 year.



For illustration purposes only. Actual segregated fund performance could be expected to vary and will depend on the guarantee option you choose.

How risky is it?

The value of your investments can go down. Please see the Information Folder for further details.



Who is this fund for?

This fund may be right for a person seeking long term growth through captial appreciation and who are interested in diversifying globally in developed and emerging countries.

The following tables show the fees and expenses you could pay to invest in or sell units of the fund, and will depend on the guarantee option and sales charge option you choose. The ongoing fees and expenses are different for each guarantee option.

1. Sales Charges

Sales charge option	What you pay		How it works
Front End Sales Charge	Up to 5.0% of the amount you invest		You and your advisor decide on the rate The initial sales charge is deducted from the amount you invest. It is paid as a commission
Deferred Sales Charge (DSC) *	If you sell within: 1 year of buying 2 years of buying 3 years of buying 4 years of buying 5 years of buying 6 years of buying 7 years of buying After 7 years	% 5.50 5.00 5.00 4.00 4.00 3.00 2.00 0.00	The sales charge is deducted from the amount you sell You can sell up to 10% (20% for RRIF tax types) of your units each year without paying a sales charge You can switch to units of other funds within the same guarantee option and sales charge option without paying any sales charge. The sales charge schedule will be based on the date you invest in your first fund Any sales charge you pay goes to Manulife
Low Load Sales Charge *	If you sell within: 1 year of buying 2 years of buying 3 years of buying After 3 years	% 2.50 2.00 1.50 0.00	
No Load Sales Charge	There are no charges to you.		When you invest, Manulife pays a commission of up to 3.0%. Your servicing advisor may have to return a portion of the commission to Manulife if you sell units within the first 2 or 4 years from deposit, depending on the applicable chargeback schedule.

^{*} Back-end and low-load sales charge options no longer allow new deposits, subsequent deposits, new or existing PACs or switches in from other sales charge options. Switches within the same sales charge option are permitted. Existing investments in these sales charge options will remain invested and the existing sales charge schedule will apply to any withdrawals.

2. Ongoing Fund Expenses

The management expense ratio (MER) includes the management fee and operating expenses of the fund and, if applicable, any underlying fund(s). The MER includes the insurance cost for the guarantee. You don't pay these expenses directly. MERs and guarantee fees affect you because they reduce the return you get on your investment. For details about how the guarantees work, see your Information Folder and Contract.

Guarantee option	MER (Annual rate as a % of	Management fee	Fund fee
	the fund value)	(%)	rate (%)
InvestmentPlus	3.07	2.70	_

Trailing commission

Manulife pays a trailing commission of up to 1.00% of the value of your investments each year for as long as you own the fund. It is for the services and advice your advisor provides to you. The trailing commission is paid out of the management fee. You don't pay these expenses directly. The rate depends on the sales charge option you choose.

3. Other Fees

Trading Fees apply to all guarantee options and sales charge options and are paid to Manulife.

Fee	What you pay
Frequent Trading Fee	2% of the value of units you trade for switches exceeding 5 per year.
Early Withdrawal Fee	2% of the value of units you sell or transfer within 90 days of buying them.

What if I change my mind?

You can change your mind about your investment in a fund within two business days of the earlier of the date you received confirmation or five business days after it is mailed. You can also change your mind about subsequent transactions you make under the contract within two business days of the earlier of the date you received confirmation or five business days after it is mailed. In this case, the right to cancel only applies to the new transaction.

Unless otherwise noted, the investment objective of the underlying fund is the same or substantially similar as the segregated fund objective. Refer to the underlying fund Prospectus and/or the Investment Policy Statement (IPS) for the complete objective and strategy of the underlying fund.

Objective: This Global Equity Fund aims to achieve capital growth by investing mainly in equities of companies that benefit from global long-term market themes.

Strategy: This Fund will invest in units of the underlying mutual fund or a substantially similar fund.

Information specific to Elite and F-Class sales charge options

Elite (available only to GIF Select InvestmentPlus contracts opened on or before October 3, 2014)

This section shows the information specific to the Elite sales charge option of this fund. When investing a minimum of \$1 million dollars you may qualify for Elite pricing which offers a lower management expense ratio than other sales charge options in the same product.

What you pay

- For the Elite front-end sales charge option, you pay up to 3.0% of the amount you invest.
- For the Elite back-end and Elite low-load sales charge options, refer to the sales charge table on page 2 for details.
- These are separate fees in addition to the MER.

Guarantee option	Minimum investment (\$)	MER (%)	Management fee (%)	Net asset value per unit (\$)	Units outstanding
InvestmentPlus	1,000,000	2.36	2.14	12.4076	16,915

F-Class

This section shows the information specific to the F-Class sales charge option of this fund. Funds in the F-Class sales charge option are available for investors who have feebased or wrap accounts with their dealer.

What you pay

- Sales charges are generally negotiated between you and your dealer
- · Collection of these fees will occur within the dealer account and not from the contract
- These are separate fees in addition to the MER

Guarantee option	Minimum investment (\$)	MER (%)	Management fee (%)	Net asset value per unit (\$)	Units outstanding
InvestmentPlus	2,500	1.99	1.70	12.6403	765

For more information

This summary may not contain all the information you need. Please read the Information Folder and Contract or you may contact us at:

Manulife

500 King Street North, Waterloo ON N2J4C6 www.manulifeim.ca Canada, Outside of Quebec 1-888-790-4387

Quebec & French Business 1-800-355-6776

Manulife Invesco Global Select Equity GIF Select

Effective June 1, 2023 or thereabout, the deferred and low load sales charge options, where offered, will no longer be available for purchase and subsequent deposit.

Ouick Facts

Date Fund Available: October 2009Underlying Fund Manager: Invesco Canada Ltd.Total Fund Value: \$48,616,885Date Fund Created: January 1997Total Units Outstanding: 2,594,171Portfolio Turnover Rate: 1.54%

Guarantee option	Minimum investment (\$)	MER (%)	Management fee (%)	Net asset value per unit (\$)	Units outstanding
InvestmentPlus	2,500	3.18	2.56	21.0553	896,667

Contracts opened on or after October 28, 2013 will not have access to funds in the IncomePlus Series unless it is a sale resulting from a transfer from an existing contract that holds the IncomePlus Series. EstatePlus Series is only available to clients with GIF Select contracts opened on or before May 13, 2016. For information on Elite and F-Class sales charge options, refer to page 3.

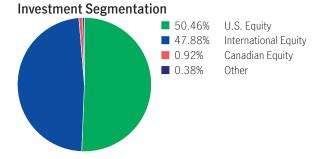
What does the fund invest in?

This segregated fund has a "fund-of-fund" structure and invests into the Invesco Global Select Equity Fund. The underlying mutual fund trust holds primarily foreign equities.

Top 10 investments (of the underlying fund)

, , , , , , , , , , , , , , , , , , , ,	
Alphabet Inc. CI A	9.82%
LVMH Moet Hennessy Louis Vuitton S.E. Shs	5.77%
Analog Devices Inc.	5.24%
S&P Global Inc.	5.09%
Airbus SE Airbus Group N V	4.66%
JD.com Inc. Sponsored ADR Sponsored Adr Repstg Com CI A	4.59%
Intuit Inc.	4.57%
Novo Nordisk A/S Almindelig Aktie	3.79%
DLF Limited Shs	3.43%
Meta Platforms Inc. CI A	3.00%
Total	49.96%

Total investments: 115



Are there any guarantees?

This fund is being offered under an insurance contract. It comes with guarantees that may protect your investment if the markets go down. The MER includes a separate insurance fee that is charged for the guarantees. For details, please refer to the Information Folder and Contract.

How has the fund performed?

you choose and on your personal tax situation.

This section tells you how the fund has performed over the past 10 years for a contractholder who has chosen InvestmentPlus Series. Returns are after the MER has been deducted.

It's important to note that this doesn't tell you how the fund will perform in the future. Also, your actual return will depend on the guarantee option and sales charge option

Average return

A person who invested \$1,000 in the fund and chose the InvestmentPlus Series 10 years ago has \$1,740.97 on December 31, 2022. This works out to an average of 5.70% per year.

Year-by-year returns Any values close to zero may not be visible.

This chart shows how the fund has performed in each of the past 10 years for a contractholder who chose the InvestmentPlus Series. In the last 10 years the fund was up in value 8 years and down in value 2 years.



For illustration purposes only. Actual segregated fund performance could be expected to vary and will depend on the guarantee option you choose.

How risky is it?

The value of your investments can go down. Please see the Information Folder for further details.



Who is this fund for?

The following tables show the fees and expenses you could pay to invest in or sell units of the fund, and will depend on the guarantee option and sales charge option you choose. The ongoing fees and expenses are different for each guarantee option.

1. Sales Charges

Sales charge option	What you pay		How it works
Front End Sales Charge	Up to 5.0% of the amount you invest		You and your advisor decide on the rate The initial sales charge is deducted from the amount you invest. It is paid as a commission
Deferred Sales Charge (DSC) *	If you sell within: 1 year of buying 2 years of buying 3 years of buying 4 years of buying 5 years of buying 6 years of buying 7 years of buying After 7 years	% 5.50 5.00 5.00 4.00 4.00 3.00 2.00 0.00	The sales charge is deducted from the amount you sell You can sell up to 10% (20% for RRIF tax types) of your units each year without paying a sales charge You can switch to units of other funds within the same guarantee option and sales charge option without paying any sales charge. The sales charge schedule will be based on the date you invest in your first fund Any sales charge you pay goes to Manulife
Low Load Sales Charge *	If you sell within: 1 year of buying 2 years of buying 3 years of buying After 3 years	% 2.50 2.00 1.50 0.00	
No Load Sales Charge	There are no charges to you.		When you invest, Manulife pays a commission of up to 3.0%. Your servicing advisor may have to return a portion of the commission to Manulife if you sell units within the first 2 or 4 years from deposit, depending on the applicable chargeback schedule.

^{*} Back-end and low-load sales charge options no longer allow new deposits, subsequent deposits, new or existing PACs or switches in from other sales charge options. Switches within the same sales charge option are permitted. Existing investments in these sales charge options will remain invested and the existing sales charge schedule will apply to any withdrawals.

2. Ongoing Fund Expenses

The management expense ratio (MER) includes the management fee and operating expenses of the fund and, if applicable, any underlying fund(s). The MER includes the insurance cost for the guarantee. You don't pay these expenses directly. MERs and guarantee fees affect you because they reduce the return you get on your investment. For details about how the guarantees work, see your Information Folder and Contract.

Guarantee option	MER (Annual rate as a % of	Management fee	Fund fee
	the fund value)	(%)	rate (%)
InvestmentPlus	3.18	2.56	_

Trailing commission

Manulife pays a trailing commission of up to 1.00% of the value of your investments each year for as long as you own the fund. It is for the services and advice your advisor provides to you. The trailing commission is paid out of the management fee. You don't pay these expenses directly. The rate depends on the sales charge option you choose.

3. Other Fees

Trading Fees apply to all guarantee options and sales charge options and are paid to Manulife.

Fee	What you pay
Frequent Trading Fee	2% of the value of units you trade for switches exceeding 5 per year.
Early Withdrawal Fee	2% of the value of units you sell or transfer within 90 days of buying them.

What if I change my mind?

You can change your mind about your investment in a fund within two business days of the earlier of the date you received confirmation or five business days after it is mailed. You can also change your mind about subsequent transactions you make under the contract within two business days of the earlier of the date you received confirmation or five business days after it is mailed. In this case, the right to cancel only applies to the new transaction.

Unless otherwise noted, the investment objective of the underlying fund is the same or substantially similar as the segregated fund objective. Refer to the underlying fund Prospectus and/or the Investment Policy Statement (IPS) for the complete objective and strategy of the underlying fund.

Objective: The Fund seeks to achieve strong capital growth with a high degree of reliability over the long term. The Fund invests primarily in equities of companies anywhere in the world.

Strategy: This Fund will invest in units of the underlying mutual fund or a substantially similar fund.

Information specific to Elite and F-Class sales charge options

Elite (available only to GIF Select InvestmentPlus contracts opened on or before October 3, 2014)

This section shows the information specific to the Elite sales charge option of this fund. When investing a minimum of \$1 million dollars you may qualify for Elite pricing which offers a lower management expense ratio than other sales charge options in the same product.

What you pay

- For the Elite front-end sales charge option, you pay up to 3.0% of the amount you invest.
- For the Elite back-end and Elite low-load sales charge options, refer to the sales charge table on page 2 for details.
- These are separate fees in addition to the MER.

Guarantee option	Minimum investment (\$)	MER (%)	Management fee (%)	Net asset value per unit (\$)	Units outstanding
InvestmentPlus	1,000,000	2.56	2.01	23.3457	10

F-Class

This section shows the information specific to the F-Class sales charge option of this fund. Funds in the F-Class sales charge option are available for investors who have feebased or wrap accounts with their dealer.

What you pay

- Sales charges are generally negotiated between you and your dealer
- Collection of these fees will occur within the dealer account and not from the contract
- These are separate fees in addition to the MER

Guarantee option	Minimum investment (\$)	MER (%)	Management fee (%)	Net asset value per unit (\$)	Units outstanding
InvestmentPlus	2,500	2.18	1.80	23.1210	10

For more information

This summary may not contain all the information you need. Please read the Information Folder and Contract or you may contact us at:

Manulife

500 King Street North, Waterloo ON N2J4C6 www.manulifeim.ca Canada, Outside of Quebec 1-888-790-4387

Quebec & French Business 1-800-355-6776

Manulife Ivy Foreign Equity GIF Select (Mackenzie)

Effective June 1, 2023 or thereabout, the deferred and low load sales charge options, where offered, will no longer be available for purchase and subsequent deposit.

Quick Facts

Date Fund Available: October 2009Fund Manager: Mackenzie FinancialTotal Fund Value: \$34,908,267Date Fund Created: January 2005Total Units Outstanding: 1,581,433Portfolio Turnover Rate: 37.02%

Guarantee option	Minimum investment (\$)	MER (%)	Management fee (%)	Net asset value per unit (\$)	Units outstanding
InvestmentPlus	2,500	3.08	2.46	22.8918	876,424

Contracts opened on or after October 28, 2013 will not have access to funds in the IncomePlus Series unless it is a sale resulting from a transfer from an existing contract that holds the IncomePlus Series. EstatePlus Series is only available to clients with GIF Select contracts opened on or before May 13, 2016. For information on Elite and F-Class sales charge options, refer to page 3.

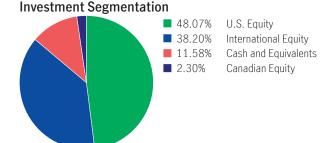
What does the fund invest in?

This segregated fund invests directly into a basket of securities holding primarily foreign equities.

Top 10 investments

Reckitt Benckiser Group PLC Shs Total	34.00%
•	2.77%
Oracle Corp.	2.77%
RELX PLC Shs	2.86%
Compass Group PLC Ord Gbp0.1105	2.89%
Colgate-Palmolive Co.	2.92%
Amcor PLC Depositary Receipt Cdi 1 1 Foreign Exempt Nyse	3.01%
Johnson & Johnson	3.28%
Seven & i Holdings Co. Ltd. Shs	3.41%
Danaher Corp.	3.49%
RBC 03JAN23 4.3% TD	6.58%

Total investments: 47



Are there any guarantees?

This fund is being offered under an insurance contract. It comes with guarantees that may protect your investment if the markets go down. The MER includes a separate insurance fee that is charged for the guarantees. For details, please refer to the Information Folder and Contract.

How has the fund performed?

This section tells you how the fund has performed over the past 10 years for a contractholder who has chosen InvestmentPlus Series. Returns are after the MER has been deducted.

It's important to note that this doesn't tell you how the fund will perform in the future.

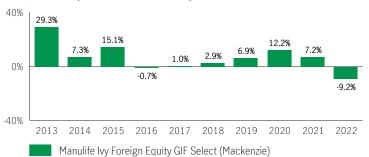
Also, your actual return will depend on the guarantee option and sales charge option you choose and on your personal tax situation.

Average return

A person who invested \$1,000 in the fund and chose the InvestmentPlus Series 10 years ago has \$1,924.69 on December 31, 2022. This works out to an average of 6.77% per year.

Year-by-year returns Any values close to zero may not be visible.

This chart shows how the fund has performed in each of the past 10 years for a contractholder who chose the InvestmentPlus Series. In the last 10 years the fund was up in value 8 years and down in value 2 years.



For illustration purposes only. Actual segregated fund performance could be expected to vary and will depend on the guarantee option you choose.

How risky is it?

The value of your investments can go down. Please see the Information Folder for further details.



Who is this fund for?

The following tables show the fees and expenses you could pay to invest in or sell units of the fund, and will depend on the guarantee option and sales charge option you choose. The ongoing fees and expenses are different for each guarantee option.

1. Sales Charges

Sales charge option	What you pay		How it works
Front End Sales Charge	Up to 5.0% of the amount you invest		You and your advisor decide on the rate The initial sales charge is deducted from the amount you invest. It is paid as a commission
Deferred Sales Charge (DSC) *	If you sell within: 1 year of buying 2 years of buying 3 years of buying 4 years of buying 5 years of buying 6 years of buying 7 years of buying After 7 years	% 5.50 5.00 5.00 4.00 4.00 3.00 2.00 0.00	The sales charge is deducted from the amount you sell You can sell up to 10% (20% for RRIF tax types) of your units each year without paying a sales charge You can switch to units of other funds within the same guarantee option and sales charge option without paying any sales charge. The sales charge schedule will be based on the date you invest in your first fund Any sales charge you pay goes to Manulife
Low Load Sales Charge *	If you sell within: 1 year of buying 2 years of buying 3 years of buying After 3 years	% 2.50 2.00 1.50 0.00	
No Load Sales Charge	There are no charges to you.		When you invest, Manulife pays a commission of up to 3.0%. Your servicing advisor may have to return a portion of the commission to Manulife if you sell units within the first 2 or 4 years from deposit, depending on the applicable chargeback schedule.

^{*} Back-end and low-load sales charge options no longer allow new deposits, subsequent deposits, new or existing PACs or switches in from other sales charge options. Switches within the same sales charge option are permitted. Existing investments in these sales charge options will remain invested and the existing sales charge schedule will apply to any withdrawals.

2. Ongoing Fund Expenses

The management expense ratio (MER) includes the management fee and operating expenses of the fund and, if applicable, any underlying fund(s). The MER includes the insurance cost for the guarantee. You don't pay these expenses directly. MERs and guarantee fees affect you because they reduce the return you get on your investment. For details about how the guarantees work, see your Information Folder and Contract.

Guarantee option	MER (Annual rate as a % of	Management fee	Fund fee
	the fund value)	(%)	rate (%)
InvestmentPlus	3.08	2.46	_

Trailing commission

Manulife pays a trailing commission of up to 1.00% of the value of your investments each year for as long as you own the fund. It is for the services and advice your advisor provides to you. The trailing commission is paid out of the management fee. You don't pay these expenses directly. The rate depends on the sales charge option you choose.

3. Other Fees

Trading Fees apply to all guarantee options and sales charge options and are paid to Manulife.

Fee	What you pay
Frequent Trading Fee	2% of the value of units you trade for switches exceeding 5 per year.
Early Withdrawal Fee	2% of the value of units you sell or transfer within 90 days of buying them.

What if I change my mind?

You can change your mind about your investment in a fund within two business days of the earlier of the date you received confirmation or five business days after it is mailed. You can also change your mind about subsequent transactions you make under the contract within two business days of the earlier of the date you received confirmation or five business days after it is mailed. In this case, the right to cancel only applies to the new transaction.

Objective: The Fund seeks for long-term capital growth consistent with protection of capital. The Fund invests the majority of its assets in equity securities of American companies although the Fund's investments are not limited geographically and the Fund will pursue investments in other international markets. The Fund may also purchase fixed income securities if appropriate in relation to economic and market conditions.

Strategy: The portfolio advisor follows a blended value and growth investment style. While the team's focus is on companies which appear likely to have superior and relatively consistent longer term growth prospects, strong consideration is placed on assessing the investment's true worth relative to its stock price. The review process includes analysis of the company's competitive position, management strengths, expected profitability and financial position. The strategy for this fund is available through the Investment Policy Statement (IPS).

Information specific to Elite and F-Class sales charge options

Elite (available only to GIF Select InvestmentPlus contracts opened on or before October 3, 2014)

This section shows the information specific to the Elite sales charge option of this fund. When investing a minimum of \$1 million dollars you may qualify for Elite pricing which offers a lower management expense ratio than other sales charge options in the same product.

What you pay

- For the Elite front-end sales charge option, you pay up to 3.0% of the amount you invest.
- For the Elite back-end and Elite low-load sales charge options, refer to the sales charge table on page 2 for details.
- These are separate fees in addition to the MER.

Guarantee option	Minimum investment (\$)	MER (%)	Management fee (%)	Net asset value per unit (\$)	Units outstanding
InvestmentPlus	1,000,000	2.40	1.92	25.2750	27,945

F-Class

This section shows the information specific to the F-Class sales charge option of this fund. Funds in the F-Class sales charge option are available for investors who have feebased or wrap accounts with their dealer.

What you pay

- Sales charges are generally negotiated between you and your dealer
- Collection of these fees will occur within the dealer account and not from the contract
- These are separate fees in addition to the MER

Guarantee option	Minimum investment (\$)	MER (%)	Management fee (%)	Net asset value per unit (\$)	Units outstanding
InvestmentPlus	2,500	2.07	1.70	24.8024	3,743

For more information

This summary may not contain all the information you need. Please read the Information Folder and Contract or you may contact us at:

Manulife

500 King Street North, Waterloo ON N2J4C6 www.manulifeim.ca Canada, Outside of Quebec 1-888-790-4387 Quebec & French Business 1-800-355-6776

Manulife Tax-Managed Growth GIF Select

Effective June 1, 2023 or thereabout, the deferred and low load sales charge options, where offered, will no longer be available for purchase and subsequent deposit.

Ouick Facts

Date Fund Available: October 2009Underlying Fund Manager: Manulife Investment Management LimitedTotal Fund Value: \$19,866,877Date Fund Created: January 2002Total Units Outstanding: 684,447Portfolio Turnover Rate: 5.07%

Guarantee option	Minimum investment (\$)	MER (%)	Management fee (%)	Net asset value per unit (\$)	Units outstanding
InvestmentPlus	2,500	3.03	2.29	29.6469	323,935

Contracts opened on or after October 28, 2013 will not have access to funds in the IncomePlus Series unless it is a sale resulting from a transfer from an existing contract that holds the IncomePlus Series. EstatePlus Series is only available to clients with GIF Select contracts opened on or before May 13, 2016. For information on Elite and F-Class sales charge options, refer to page 3.

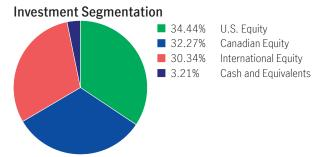
What does the fund invest in?

This segregated fund has a "fund-of-fund" structure and invests into the Manulife Tax-Managed Growth Fund. The underlying mutual fund trust holds primarily foreign equities.

Top 10 investments (of the underlying fund)

Marsh & McLennan Cos.	1.58%
Amphenol Corp. CI A	1.50%
Microsoft Corp.	1.48%
Canadian Natural Resources Ltd.	1.48%
Aon PLC Shs Cl A	1.47%
Royal Bank of Canada	1.43%
Visa Inc. Com Cl A	1.34%
Toronto-Dominion Bank Com New	1.32%
Wolters Kluwer N.V. Shs	1.22%
Procter & Gamble Co.	1.21%
Total	14.04%

Total investments: 260



Are there any guarantees?

This fund is being offered under an insurance contract. It comes with guarantees that may protect your investment if the markets go down. The MER includes a separate insurance fee that is charged for the guarantees. For details, please refer to the Information Folder and Contract.

How has the fund performed?

This section tells you how the fund has performed over the past 10 years for a contractholder who has chosen InvestmentPlus Series. Returns are after the MER has been deducted.

It's important to note that this doesn't tell you how the fund will perform in the future.

Also, your actual return will depend on the guarantee option and sales charge option you choose and on your personal tax situation.

Average return

A person who invested \$1,000 in the fund and chose the InvestmentPlus Series 10 years ago has \$2,465.71 on December 31, 2022. This works out to an average of 9.45% per year.

Year-by-year returns Any values close to zero may not be visible.

This chart shows how the fund has performed in each of the past 10 years for a contractholder who chose the InvestmentPlus Series. In the last 10 years the fund was up in value 8 years and down in value 2 years.



For illustration purposes only. Actual segregated fund performance could be expected to vary and will depend on the guarantee option you choose.

How risky is it?

The value of your investments can go down. Please see the Information Folder for further details.



Who is this fund for?

The following tables show the fees and expenses you could pay to invest in or sell units of the fund, and will depend on the guarantee option and sales charge option you choose. The ongoing fees and expenses are different for each guarantee option.

1. Sales Charges

Sales charge option	What you pay		How it works
Front End Sales Charge	Up to 5.0% of the amount you invest		You and your advisor decide on the rate The initial sales charge is deducted from the amount you invest. It is paid as a commission
Deferred Sales Charge (DSC) *	If you sell within: 1 year of buying 2 years of buying 3 years of buying 4 years of buying 5 years of buying 6 years of buying 7 years of buying After 7 years	% 5.50 5.00 5.00 4.00 4.00 3.00 2.00 0.00	The sales charge is deducted from the amount you sell You can sell up to 10% (20% for RRIF tax types) of your units each year without paying a sales charge You can switch to units of other funds within the same guarantee option and sales charge option without paying any sales charge. The sales charge schedule will be based on the date you invest in your first fund Any sales charge you pay goes to Manulife
Low Load Sales Charge *	If you sell within: 1 year of buying 2 years of buying 3 years of buying After 3 years	% 2.50 2.00 1.50 0.00	

^{*} Back-end and low-load sales charge options no longer allow new deposits, subsequent deposits, new or existing PACs or switches in from other sales charge options. Switches within the same sales charge option are permitted. Existing investments in these sales charge options will remain invested and the existing sales charge schedule will apply to any withdrawals.

2. Ongoing Fund Expenses

The management expense ratio (MER) includes the management fee and operating expenses of the fund and, if applicable, any underlying fund(s). The MER includes the insurance cost for the guarantee. You don't pay these expenses directly. MERs and guarantee fees affect you because they reduce the return you get on your investment. For details about how the guarantees work, see your Information Folder and Contract.

Guarantee option	MER (Annual rate as a % of	Management fee	Fund fee
	the fund value)	(%)	rate (%)
InvestmentPlus	3.03	2.29	_

Trailing commission

Manulife pays a trailing commission of up to 1.00% of the value of your investments each year for as long as you own the fund. It is for the services and advice your advisor provides to you. The trailing commission is paid out of the management fee. You don't pay these expenses directly. The rate depends on the sales charge option you choose.

3. Other Fees

Trading Fees apply to all guarantee options and sales charge options and are paid to Manulife.

Fee	What you pay	
Frequent Trading Fee	2% of the value of units you trade for switches exceeding 5 per year.	
Early Withdrawal Fee 2% of the value of units you sell or transfer within 90 days of buying them.		

What if I change my mind?

You can change your mind about your investment in a fund within two business days of the earlier of the date you received confirmation or five business days after it is mailed. You can also change your mind about subsequent transactions you make under the contract within two business days of the earlier of the date you received confirmation or five business days after it is mailed. In this case, the right to cancel only applies to the new transaction.

Unless otherwise noted, the investment objective of the underlying fund is the same or substantially similar as the segregated fund objective. Refer to the underlying fund Prospectus and/or the Investment Policy Statement (IPS) for the complete objective and strategy of the underlying fund.

Objective: The investment objective of this fund is to obtain after-tax portfolio efficiency to maximize overall after-tax returns by investing directly in high quality small-, mid-and large-cap Canadian, U.S. and international equities.

Strategy: This Fund will invest in units of the underlying mutual fund or a substantially similar fund.

Information specific to Elite and F-Class sales charge options

Elite (available only to GIF Select InvestmentPlus contracts opened on or before October 3, 2014)

This section shows the information specific to the Elite sales charge option of this fund. When investing a minimum of \$1 million dollars you may qualify for Elite pricing which offers a lower management expense ratio than other sales charge options in the same product.

What you pay

- For the Elite front-end sales charge option, you pay up to 3.0% of the amount you invest.
- For the Elite back-end and Elite low-load sales charge options, refer to the sales charge table on page 2 for details.
- These are separate fees in addition to the MER.

Guarantee option	Minimum investment (\$)	MER (%)	Management fee (%)	Net asset value per unit (\$)	Units outstanding
InvestmentPlus	1,000,000	2.34	1.57	33.2649	41,099

F-Class

This section shows the information specific to the F-Class sales charge option of this fund. Funds in the F-Class sales charge option are available for investors who have feebased or wrap accounts with their dealer.

What you pay

- Sales charges are generally negotiated between you and your dealer
- Collection of these fees will occur within the dealer account and not from the contract
- These are separate fees in addition to the MER

Guarantee option	Minimum investment (\$)	MER (%)	Management fee (%)	Net asset value per unit (\$)	Units outstanding
InvestmentPlus	2,500	2.05	1.52	31.5740	10

For more information

This summary may not contain all the information you need. Please read the Information Folder and Contract or you may contact us at:

Manulife

500 King Street North, Waterloo ON N2J4C6 www.manulifeim.ca Canada, Outside of Quebec 1-888-790-4387

Quebec & French Business 1-800-355-6776

Manulife Fidelity NorthStar GIF Select

Effective June 1, 2023 or thereabout, the deferred and low load sales charge options, where offered, will no longer be available for purchase and subsequent deposit.

Ouick Facts

Date Fund Available: October 2009Underlying Fund Manager: Fidelity Investments Canada ULCTotal Fund Value: \$111,799,960Date Fund Created: January 2004Total Units Outstanding: 4,769,483Portfolio Turnover Rate: 5.03%

Guarantee option	Minimum investment (\$)	MER (%)	Management fee (%)	Net asset value per unit (\$)	Units outstanding
InvestmentPlus	2,500	3.19	2.56	25.9831	1,242,843

Contracts opened on or after October 28, 2013 will not have access to funds in the IncomePlus Series unless it is a sale resulting from a transfer from an existing contract that holds the IncomePlus Series. EstatePlus Series is only available to clients with GIF Select contracts opened on or before May 13, 2016. For information on Elite and F-Class sales charge options, refer to page 3.

What does the fund invest in?

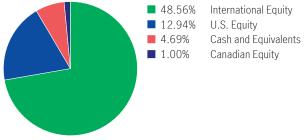
This segregated fund has a "fund-of-fund" structure and invests into the Fidelity NorthStar Fund. The underlying mutual fund trust holds primarily Canadian equities.

Top 10 investments (of the underlying fund)

Oil and Natural Gas Corp. Ltd. Shs Microsoft Corp.	2.24% 1.90%
•	
DB Insurance Co. Ltd. Shs	1.68%
Itochu Corp. Shs	1.46%
Simplo Technology Co., Ltd. Shs	1.40%
JUMBO SA	1.17%
Redington Limited Shs	1.06%
TotalEnergies SE Sponsored ADR Sponsored Adr	1.00%
Fukuda Denshi Co., Ltd. Shs	1.00%
British American Tobacco PLC Shs	0.99%
Total	13.90%

Total investments: 528





Are there any guarantees?

This fund is being offered under an insurance contract. It comes with guarantees that may protect your investment if the markets go down. The MER includes a separate insurance fee that is charged for the guarantees. For details, please refer to the Information Folder and Contract.

How has the fund performed?

This section tells you how the fund has performed over the past 10 years for a contractholder who has chosen InvestmentPlus Series. Returns are after the MER has been deducted.

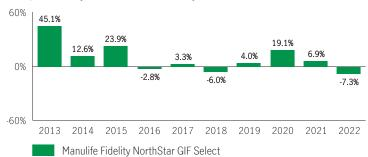
It's important to note that this doesn't tell you how the fund will perform in the future. Also, your actual return will depend on the guarantee option and sales charge option you choose and on your personal tax situation.

Average return

A person who invested \$1,000 in the fund and chose the InvestmentPlus Series 10 years ago has \$2,343.84 on December 31, 2022. This works out to an average of 8.89% per year.

Year-by-year returns Any values close to zero may not be visible.

This chart shows how the fund has performed in each of the past 10 years for a contractholder who chose the InvestmentPlus Series. In the last 10 years the fund was up in value 7 years and down in value 3 years.



For illustration purposes only. Actual segregated fund performance could be expected to vary and will depend on the guarantee option you choose.

How risky is it?

The value of your investments can go down. Please see the Information Folder for further details.



Who is this fund for?

The following tables show the fees and expenses you could pay to invest in or sell units of the fund, and will depend on the guarantee option and sales charge option you choose. The ongoing fees and expenses are different for each guarantee option.

1. Sales Charges

Sales charge option	What you pay		How it works
Front End Sales Charge	Up to 5.0% of the amount you invest		You and your advisor decide on the rate The initial sales charge is deducted from the amount you invest. It is paid as a commission
Deferred Sales Charge (DSC) *	If you sell within: 1 year of buying 2 years of buying 3 years of buying 4 years of buying 5 years of buying 6 years of buying 7 years of buying After 7 years	% 5.50 5.00 5.00 4.00 4.00 3.00 2.00 0.00	The sales charge is deducted from the amount you sell You can sell up to 10% (20% for RRIF tax types) of your units each year without paying a sales charge You can switch to units of other funds within the same guarantee option and sales charge option without paying any sales charge. The sales charge schedule will be based on the date you invest in your first fund Any sales charge you pay goes to Manulife
Low Load Sales Charge *	If you sell within: 1 year of buying 2 years of buying 3 years of buying After 3 years	% 2.50 2.00 1.50 0.00	
No Load Sales Charge	There are no charges to you.		When you invest, Manulife pays a commission of up to 3.0%. Your servicing advisor may have to return a portion of the commission to Manulife if you sell units within the first 2 or 4 years from deposit, depending on the applicable chargeback schedule.

^{*} Back-end and low-load sales charge options no longer allow new deposits, subsequent deposits, new or existing PACs or switches in from other sales charge options. Switches within the same sales charge option are permitted. Existing investments in these sales charge options will remain invested and the existing sales charge schedule will apply to any withdrawals.

2. Ongoing Fund Expenses

The management expense ratio (MER) includes the management fee and operating expenses of the fund and, if applicable, any underlying fund(s). The MER includes the insurance cost for the guarantee. You don't pay these expenses directly. MERs and guarantee fees affect you because they reduce the return you get on your investment. For details about how the guarantees work, see your Information Folder and Contract.

Guarantee option	MER (Annual rate as a % of	Management fee	Fund fee
	the fund value)	(%)	rate (%)
InvestmentPlus	3.19	2.56	_

Trailing commission

Manulife pays a trailing commission of up to 1.00% of the value of your investments each year for as long as you own the fund. It is for the services and advice your advisor provides to you. The trailing commission is paid out of the management fee. You don't pay these expenses directly. The rate depends on the sales charge option you choose.

3. Other Fees

Trading Fees apply to all guarantee options and sales charge options and are paid to Manulife.

Fee	What you pay	
Frequent Trading Fee 2% of the value of units you trade for switches exceeding 5 per year.		
Early Withdrawal Fee 2% of the value of units you sell or transfer within 90 days of buying them.		

What if I change my mind?

You can change your mind about your investment in a fund within two business days of the earlier of the date you received confirmation or five business days after it is mailed. You can also change your mind about subsequent transactions you make under the contract within two business days of the earlier of the date you received confirmation or five business days after it is mailed. In this case, the right to cancel only applies to the new transaction.

Unless otherwise noted, the investment objective of the underlying fund is the same or substantially similar as the segregated fund objective. Refer to the underlying fund Prospectus and/or the Investment Policy Statement (IPS) for the complete objective and strategy of the underlying fund.

Objective: The Fund aims to achieve long-term capital growth. It invests primarily in equity securities of companies anywhere in the world.

Strategy: This Fund will invest in units of the underlying mutual fund or a substantially similar fund.

Information specific to Elite and F-Class sales charge options

Elite (available only to GIF Select InvestmentPlus contracts opened on or before October 3, 2014)

This section shows the information specific to the Elite sales charge option of this fund. When investing a minimum of \$1 million dollars you may qualify for Elite pricing which offers a lower management expense ratio than other sales charge options in the same product.

What you pay

- For the Elite front-end sales charge option, you pay up to 3.0% of the amount you invest.
- For the Elite back-end and Elite low-load sales charge options, refer to the sales charge table on page 2 for details.
- These are separate fees in addition to the MER.

Guarantee option	Minimum investment (\$)	MER (%)	Management fee (%)	Net asset value per unit (\$)	Units outstanding
InvestmentPlus	1,000,000	2.49	2.01	28.4223	15,844

F-Class

This section shows the information specific to the F-Class sales charge option of this fund. Funds in the F-Class sales charge option are available for investors who have feebased or wrap accounts with their dealer.

What you pay

- Sales charges are generally negotiated between you and your dealer
- Collection of these fees will occur within the dealer account and not from the contract
- These are separate fees in addition to the MER

Guarantee option	Minimum investment (\$)	MER (%)	Management fee (%)	Net asset value per unit (\$)	Units outstanding
InvestmentPlus	2,500	2.18	1.80	27.1209	4,221

For more information

This summary may not contain all the information you need. Please read the Information Folder and Contract or you may contact us at:

Manulife

500 King Street North, Waterloo ON N2J4C6 www.manulifeim.ca Canada, Outside of Quebec 1-888-790-4387

Quebec & French Business 1-800-355-6776

Manulife Global Small Cap GIF Select

Effective June 1, 2023 or thereabout, the deferred and low load sales charge options, where offered, will no longer be available for purchase and subsequent deposit.

Quick Facts

Date Fund Available: October 2009 Underlying Fund Manager: Manulife Investment Management Limited Total Fund Value: \$28,058,127

Date Fund Created: July 2008 Total Units Outstanding: 697,589 Portfolio Turnover Rate: 2.55%

Guarantee option	Minimum investment (\$)	MER (%)	Management fee (%)	Net asset value per unit (\$)	Units outstanding
InvestmentPlus	2,500	3.04	2.24	39.7347	608,214

Contracts opened on or after October 28, 2013 will not have access to funds in the IncomePlus Series unless it is a sale resulting from a transfer from an existing contract that holds the IncomePlus Series. EstatePlus Series is only available to clients with GIF Select contracts opened on or before May 13, 2016. For information on Elite and F-Class sales charge options, refer to page 3.

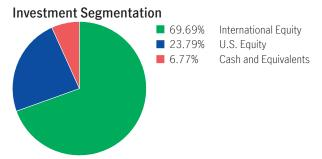
What does the fund invest in?

This segregated fund has a "fund-of-fund" structure and invests into the Manulife Global Small Cap Fund. The underlying mutual fund trust holds primarily foreign equities.

Top 10 investments (of the underlying fund)

De'Longhi S.p.A. Shs	4.54%
Ipsos SA Shs	3.93%
PC Connection, Inc.	3.65%
InPost S.A. Shs Inpost S A Ord Br	3.45%
Winmark Corporation	3.42%
Atea ASA Shs	3.25%
RS Group plc Ord Shs	3.22%
Aramex PJSC Shs	2.68%
Insperity, Inc.	2.50%
CBIZ, Inc.	2.39%
Total	33.04%

Total investments: 58



Are there any guarantees?

This fund is being offered under an insurance contract. It comes with guarantees that may protect your investment if the markets go down. The MER includes a separate insurance fee that is charged for the guarantees. For details, please refer to the Information Folder and Contract.

How has the fund performed?

This section tells you how the fund has performed over the past 10 years for a contractholder who has chosen InvestmentPlus Series. Returns are after the MER has been deducted.

It's important to note that this doesn't tell you how the fund will perform in the future.

Also, your actual return will depend on the guarantee option and sales charge option you choose and on your personal tax situation.

Average return

A person who invested \$1,000 in the fund and chose the InvestmentPlus Series 10 years ago has \$2,623.12 on December 31, 2022. This works out to an average of 10.13% per year.

Year-by-year returns Any values close to zero may not be visible.

This chart shows how the fund has performed in each of the past 10 years for a contractholder who chose the InvestmentPlus Series. In the last 10 years the fund was up in value 7 years and down in value 3 years.



For illustration purposes only. Actual segregated fund performance could be expected to vary and will depend on the guarantee option you choose.

How risky is it?

The value of your investments can go down. Please see the Information Folder for further details.



Who is this fund for?

The following tables show the fees and expenses you could pay to invest in or sell units of the fund, and will depend on the guarantee option and sales charge option you choose. The ongoing fees and expenses are different for each guarantee option.

1. Sales Charges

Sales charge option	What you pay		How it works
Front End Sales Charge	Up to 5.0% of the amount you invest		You and your advisor decide on the rate The initial sales charge is deducted from the amount you invest. It is paid as a commission
Deferred Sales Charge (DSC) *	If you sell within: 1 year of buying 2 years of buying 3 years of buying 4 years of buying 5 years of buying 6 years of buying 7 years of buying After 7 years	% 5.50 5.00 5.00 4.00 4.00 3.00 2.00 0.00	The sales charge is deducted from the amount you sell You can sell up to 10% (20% for RRIF tax types) of your units each year without paying a sales charge You can switch to units of other funds within the same guarantee option and sales charge option without paying any sales charge. The sales charge schedule will be based on the date you invest in your first fund Any sales charge you pay goes to Manulife
Low Load Sales Charge *	If you sell within: 1 year of buying 2 years of buying 3 years of buying After 3 years	% 2.50 2.00 1.50 0.00	

^{*} Back-end and low-load sales charge options no longer allow new deposits, subsequent deposits, new or existing PACs or switches in from other sales charge options. Switches within the same sales charge option are permitted. Existing investments in these sales charge options will remain invested and the existing sales charge schedule will apply to any withdrawals.

2. Ongoing Fund Expenses

The management expense ratio (MER) includes the management fee and operating expenses of the fund and, if applicable, any underlying fund(s). The MER includes the insurance cost for the guarantee. You don't pay these expenses directly. MERs and guarantee fees affect you because they reduce the return you get on your investment. For details about how the guarantees work, see your Information Folder and Contract.

Guarantee option	MER (Annual rate as a % of	Management fee	Fund fee
	the fund value)	(%)	rate (%)
InvestmentPlus	3.04	2.24	_

Trailing commission

Manulife pays a trailing commission of up to 1.00% of the value of your investments each year for as long as you own the fund. It is for the services and advice your advisor provides to you. The trailing commission is paid out of the management fee. You don't pay these expenses directly. The rate depends on the sales charge option you choose.

3. Other Fees

Trading Fees apply to all guarantee options and sales charge options and are paid to Manulife.

Fee	What you pay			
Frequent Trading Fee	Fee 2% of the value of units you trade for switches exceeding 5 per year.			
Early Withdrawal Fee 2% of the value of units you sell or transfer within 90 days of buying them.				

What if I change my mind?

You can change your mind about your investment in a fund within two business days of the earlier of the date you received confirmation or five business days after it is mailed. You can also change your mind about subsequent transactions you make under the contract within two business days of the earlier of the date you received confirmation or five business days after it is mailed. In this case, the right to cancel only applies to the new transaction.

Unless otherwise noted, the investment objective of the underlying fund is the same or substantially similar as the segregated fund objective. Refer to the underlying fund Prospectus and/or the Investment Policy Statement (IPS) for the complete objective and strategy of the underlying fund.

Objective: The Fund seeks to provide above average long-term returns by investing in securities of global, small-cap companies. The Fund is primarily invested in equity securities of companies located around the world. The amount invested in any one country varies depending upon the economic, investment, and market outlook and opportunities in each area. The Fund may also invest in treasury bills or short-term investments, not exceeding three years to maturity, from time to time.

Strategy: This Fund will invest in units of the underlying mutual fund or a substantially similar fund.

Information specific to Elite and F-Class sales charge options

Elite (available only to GIF Select InvestmentPlus contracts opened on or before October 3, 2014)

This section shows the information specific to the Elite sales charge option of this fund. When investing a minimum of \$1 million dollars you may qualify for Elite pricing which offers a lower management expense ratio than other sales charge options in the same product.

What you pay

- For the Elite front-end sales charge option, you pay up to 3.0% of the amount you invest.
- For the Elite back-end and Elite low-load sales charge options, refer to the sales charge table on page 2 for details.
- These are separate fees in addition to the MER.

Guarantee option	Minimum investment (\$)	MER (%)	Management fee (%)	Net asset value per unit (\$)	Units outstanding
InvestmentPlus	1,000,000	2.31	1.52	44.6601	26,290

F-Class

This section shows the information specific to the F-Class sales charge option of this fund. Funds in the F-Class sales charge option are available for investors who have feebased or wrap accounts with their dealer.

What you pay

- · Sales charges are generally negotiated between you and your dealer
- Collection of these fees will occur within the dealer account and not from the contract
- These are separate fees in addition to the MER

Guarantee option	Minimum investment (\$)	MER (%)	Management fee (%)	Net asset value per unit (\$)	Units outstanding
InvestmentPlus	2,500	1.85	1.48	39.9030	10

For more information

This summary may not contain all the information you need. Please read the Information Folder and Contract or you may contact us at:

Manulife

500 King Street North, Waterloo ON N2J4C6 www.manulifeim.ca Canada, Outside of Quebec 1-888-790-4387 Quebec & French Business 1-800-355-6776

Potential risks of investing

The underlying investments of the segregated funds may be units of mutual funds, pooled funds or other selected investments. The risk factors of the underlying investments directly affect those investments and will also affect the segregated funds. For a comprehensive disclosure of the risks of these underlying funds, refer to the simplified prospectus or other disclosure documents of the underlying funds, copies of which are available upon request.

Asset-backed and mortgage-backed risk: If there are changes in the market's perception of the issuers of asset backed or mortgage backed securities, or in the credit worthiness of the parties involved, then the value of the securities may be affected. In addition, for asset-backed securities, there is a risk that there may be a mismatch in timing between the cash flow of the underlying assets backing the security and the repayment obligation of the security upon maturity. In the use of mortgage-backed securities, there are also risks that there may be a drop in the interest rates charged on mortgages, a mortgagor may default in its obligations under a mortgage or there may be a drop in the value of the property secured by the mortgage.

Concentration Risk occurs when a Fund, including an underlying Fund, invests in a portfolio of relatively few securities. As a result, the securities invested in may not be diversified across all sectors or they may be concentrated in specific regions or countries. By concentrating its investment, a significant portion of the Fund or the underlying Fund may be invested in a single security. This may result in higher volatility, as changes in the market value of an individual security will have a greater impact on the value of the Fund's portfolio. It may also result in a decrease in the liquidity of the Fund's portfolio.

Credit risk is the risk of default by the issuer of debt instruments, such as bond or money market instruments. Default will negatively impact the value of assets within the underlying fund, thus lowering the overall return of the Fund.

Corporate class risk: Certain underlying funds are structured as classes of shares of a single corporation which may contain multiple funds. Each corporateclass fund has its own assets and liabilities, and each fund will be chargedseparately for any expenses that are specifically attributable to that fund. However, each fund's assets are the property of the corporation. Therefore, if a fund cannot meet its obligations, the assets of the other funds of the corporation may be used to pay those obligations.

Cybersecurity Risk is the risk of cyber-attacks or data breaches of technological systems that may result in the disclosure of confidential information, unauthorized access to sensitive information, the destruction or corruption of data, and financial loss to the Fund. Manulife and its service providers use technology in virtually all aspects of business and operations including that of the Fund. As a result, Manulife has and requires its service providers to have a robust and evolving information security program that features policies, processes, technologies, and dedicated professionals that protect information, systems, and networks. Despite this, there can be no assurances that these measures will be successful in protecting our networks and information assets against attacks in every instance. This is because cyber-attack techniques are changing frequently, increasing in sophistication, are often not recognizable until launched, and can originate from a wide variety of sources. As a result, Manulife and its service providers may not be able to anticipate or implement effective preventive measures against all disruptions or privacy and security breaches. Cyber-attacks could result in violation of privacy laws or information security regulations, or could materially disrupt network access or business operations.

Derivative risk occurs when derivatives are used as a risk managementtool to mitigate risks or diversify risks that are not desired. Some Funds andunderlying mutual funds may invest in derivatives for hedging purposes, for achieving the duration target or for replicating the approximate return of a direct investment in the underlying mutual funds(s). A Fund's ability to dispose of the derivatives depends on the liquidity of such positions in the market, if the market direction goes against the manager's forecast, and the ability of the other party to fulfill its obligations. Therefore, there is no guarantee that transactions involving derivatives will always be beneficial to the Fund. The use of derivative instruments is prohibited in acquiring investment exposures not otherwise permitted in the Fund's investment description.

Sustainability (Environmental, Social, and Governance (ESG)) Policy

Risk: An ESG Fund's ESG investment policy could cause it to perform differently compared to similar funds that do not have such a policy. Any criteria related to this ESG investment policy may result in the ESG Fund's forgoing opportunities to buy certain securities when it might otherwise be advantageous to do so, or selling securities for ESG reasons when it might be otherwise disadvantageous for it to do so. Furthermore, information and third party data used to evaluate certain ESG characteristics of a company or asset may be incomplete, inaccurate or unavailable, which may impact the portfolio advisor's investment assessment or its ability to determine accurately the ESG characteristics or practices of some company or assets or the evolution over time of those ESG characteristics or practices. In addition, investors may differ in their views on what constitutes positive or negative ESG characteristics. As a result, the companies in which an ESG Fund invests, directly or indirectly, may not reflect the beliefs and values of any particular investor. An ESG Fund will vote proxies in accordance with the Manager's Proxy Voting Policy.

Exchange-traded fund risk: Certain Funds may invest in securities of exchange-traded funds (ETFs). These ETFs seek to provide returns similar to the performance of a particular market index or industry sector index. ETFs may not achieve the same return as their benchmark market or industry sector indices due to, among other things, differences in the actual weights of securities held in the ETF versus the weights in the relevant index (any such differences are usually small) and due to the operating and management expenses of the ETFs. An ETF may, for a variety of reasons, also fail to accurately track the market segment or index that underlies its investment objective. The price of an ETF can also fluctuate and the value of Funds that invest in securities offered by ETFs will change with these fluctuations.

Foreign currency risk occurs when an underlying fund invests in countries other than Canada or holds assets valued in another currency, which may decline in value relative to the Canadian currency. This situation will adversely affect the returns of those foreign assets held in the underlying fund and the total return of the Fund.

Inflation risk is the risk that inflation will affect interest rates and, in turn, make assets within an underlying fund less attractive from a price perspective, thus hurting the overall performance of the Fund.

Interest rate risk is the chance that interest rates may fluctuate, and thereby may negatively impact the value of the assets within an underlying fund, thus lowering the overall return of the Fund.

Liquidity risk is the risk that an investment cannot be easily converted into cash. An investment may be less liquid if it is not widely traded, if there are restrictions on the exchange where the trading takes place or due to legal restrictions, the nature of the investment itself, settlement terms, or for other reasons such as a shortage of buyers interested in a particular investment or an entire market. Investments with low liquidity can have dramatic changes in value and can result in loss.

Manager risk is the chance that a fund manager may purchase a poor asset or may dispose of an asset which continues to grow in value; the fund manager may fail to recognize increasing or decreasing market conditions. Any or all of these can directly affect the performance of the Fund.

Real estate risk: Real estate by nature is not a liquid asset. There is no formal market for trading in real property and very few records are available to the public, which give terms and conditions of real property transactions. It may take time to sell real estate investments at a reasonable price, limiting the funds ability to respond quickly to changes in economic or investment conditions.

Securities lending, repurchase, and reverse Repurchase transaction risk:

Funds may engage in securities lending, repurchase and reverse repurchase transactions directly, or may be exposed to these transactions indirectly because of the underlying funds in which they invest. While securities lending, repurchase and reverse repurchase transactions are different, all three arrangements involve the temporary exchange of securities for cash with a simultaneous obligation to redeliver a like quantity of the same securities at a future date. Securities lending is an agreement whereby a fund lends securities through an authorized agent in exchange for a fee and a form of acceptable collateral. Under a repurchase transaction, a fund agrees to sell securities for cash, while at the same time assuming an obligation to repurchase the same securities for cash, usually at a lower price and at a later date. A reverse repurchase transaction is a transaction in which a fund buys securities for cash and simultaneously agrees to resell the same securities for cash, usually at a higher price and at a later date. The risks associated with securities lending, repurchase and reverse repurchase transactions arise when a counterparty, whether it be the borrower, seller or buyer, defaults under the agreement evidencing the transaction. The fund is then forced to make a claim in order to recover its investment. In securities lending or repurchase transactions, the fund could incur a loss if the value of the securities loaned or sold has increased relative to the value of the collateral held by the fund. In the case of a reverse repurchase transaction, the fund could incur a loss if the value of the securities purchased by the fund decreases in value relative to the value of the collateral held by the fund. To limit the risks associated with these transactions, a fund would adhere to controls and limits that are intended to offset these risks and by limiting the amount of exposure to these transactions. A fund would also typically deposit collateral only with lenders that meet certain criteria for creditworthiness and only up to certain limits. Small company risk is the result of smaller companies having valuations that tend to be more volatile than those of large established companies. As such, the value of Funds that buy investments in smaller companies may rise and fall significantly.

Sovereign risk applies when investing abroad as there may be additional risk of the Fund's capital to companies outside of the laws of Canada. Information flow, liquidity, political stability, and social policy may all affect the prices of foreign investments and in return the value of the assets within the Fund, thus hurting the overall performance of the Fund.

Specialization risk: Some Funds specialize in investing in a particular industry or part of the world. Specialization allows the portfolio advisor to focus on specific areas of the economy, which can boost profits if both the sector and the companies selected prosper. However, if the industry or geographic area experience challenges, the Fund will suffer because there are relatively few other exposures to offset and because securities in the same industry tend to be affected by challenges in a similar manner. The Fund must follow its investment objective and may be required to continue to invest primarily in securities in the industry or geographic area, whether or not it is prosperous.

Substantial securityholder risk: A Fund may have one or more substantial investors who hold a significant amount of securities of the Fund, such as a financial institution or a Top Fund. If a substantial investor decides to redeem its investment in a Fund, the Fund may be forced to sell its investments at an unfavourable market price in order to accommodate such request. The Fund may also be forced to change the composition of its portfolio. Such actions may result in considerable price fluctuations to the Fund's net asset value and negatively impact on its returns. The Funds do, however, have policies and procedures designed to monitor, detect and deter inappropriate short-term or excessive trading. See "Short-Term Trading".

Underlying fund risk applies where a segregated fund that invests in units of an underlying fund may be exposed to the risks associated with the underlying fund.

