

Fund Facts

GIF Select

Manulife Guaranteed Investment Funds Select (original) (GIF Select (original))

Segregated Fund Solutions

Effective September 9, 2024

Performance as at December 31, 2023

This GIF Select (original) contract is no longer available for new sales effective October 5, 2009, unless it is a sale resulting from a transfer from an existing GIF Select (original) contract.

The Manufacturers Life Insurance Company ("Manulife") is the issuer of the Manulife GIF Select (original) insurance contract and the guarantor of any guarantee provisions therein.

Manulife

GIF Select (original)

Fund additions:

Effective on or about September 9, 2024, the following fund will be available in the **GIF Select Original 75 Series**:

Manulife International Large Cap GIF Select

All fund details, including the new fund codes and MER, are available on the Manulife website, **Price & Performance**.

Fee reduction:

Effective on or about September 9, 2024, the Management Expense Ratio (MER) will be reduced for the following fund:

Fund name	Old MER (%)	New Estimated MER (%)	
Manulife Fundamental Balanced Class GIF Select	2.67	2.58	

- **1. Fund name:** This is the full name of the segregated fund within your contract.
- 2. **Date fund available:** This is the date on which the fund was first made available in your contract. It is also the date from which we measure performance.
- 3. Date fund created: This is the date on which the fund became available for sale in other Manulife segregated fund products. This date may be older than the Date Fund Available as the fund may have been previously offered under another Manulife segregated fund contract.
- **4. Fund manager/Underlying fund manager:** This is the name of the fund management company that manages the fund or the underlying fund.
- **5. Total units outstanding:** This is the total number of units outstanding for all classes of the fund.
- **6. Total fund value:** This is the total market value for all classes of the fund's assets.
- **7. Portfolio turnover rate:** This is a measure of how frequently assets within the fund are bought and sold. A portfolio turnover rate of 100% is equivalent to the fund buying and selling all of the holdings in its portfolio once in the course of the year.
- **8. Guarantee option:** This section lists the guarantee options available within the contract.
- **9. Minimum investment:** This is the minimum initial deposit amount required.
- 10. Management Expense Ratio (MER): MERs include all expenses of the segregated fund such as the management fee, insurance costs, operating costs and applicable sales tax. There is no duplication of fees from the underlying pooled funds, unit trust, mutual funds or other investment funds. If the fund was launched after the Performance Date, the MER is an estimate for the current year and is subject to change.
- **Management Fee:** The management fee of a fund is calculated and accrued on a daily basis and paid to Manulife for the management of the fund and guarantee costs. You do not directly pay for the management fees as they are paid by the fund.
- **12. Net asset value per unit:** The value of each unit in the fund as at the date shown. The total market value of the fund's assets, minus their liabilities, divided by the number of units outstanding.
- **13. Units outstanding:** This is the total number of units outstanding for the Sales Charge Option.
- 14. What does this fund Invest in?
 - Underlying Fund: The underlying investments of the fund may be units of pooled funds, unit trust, mutual funds or other investment funds. When a transaction (e.g. deposit or withdrawal) is made in a fund, the transaction will purchase or redeem units of the underlying fund that corresponds to the fund. For example, if you purchase units of the Manulife Bond segregated fund, the fund invests in units of the Manulife Bond mutual fund. Each fund may also contain a small cash component in addition to the underlying investment. The goal of the fund-on-fund strategy is to produce returns consistent with, and based on, the underlying fund.
 - **Top 10 Investments:** This lists the top 10 investments of the fund or the underlying fund. It is listed beginning with the highest weighting to the lowest. The holdings may change due to ongoing portfolio transactions. The total number of investments of the (underlying) fund will be listed at the bottom of this section. If you would like more current information, please refer to our website at www.manulifeim.ca.
 - **Investment Segmentation:** This pie chart represents the breakdown of the fund's investment portfolio by investment type.
- **15. Are there any guarantees?** This states that guarantees are provided under this contract.
- **16. Who is this fund for?** This states a general description of the type of investor the fund would be suitable for.

17. How has the fund performed?

- Average Return: This states how much a \$1,000 investment in the fund would be worth when the most basic guarantee option was chosen and the average annual return as a percentage for the years shown. For any fund with less than one-year history, the information is not provided due to insufficient segregated fund history.
- **Year by Year Returns:** This chart shows you the fund's annual performance. Each bar shows in percentage terms how much an investment made on January 1 would have changed by December 31 in that same year. For any fund with less than one-year history, the graph is not provided due to insufficient segregated fund history.
- 18. How risky is it? The risk rating measures a fund's fluctuation in monthly returns. A fund with high risk has experienced larger fluctuations of monthly returns than a fund with low risk. While higher risk funds may be more volatile in the short term, over the long term (10 years or more) a higher risk fund will generally earn more than a lower risk investment. Generally, the greater the return you want to earn on your investments, the greater risk you have to assume. This increased gain is what investors expect in exchange for assuming the higher risk of these volatile investments. You can use the overall risk rating for each investment option to choose the investments that fit with your investment strategy.
- **19. How much does it cost?** This describes the fees and expenses to buy, own and sell units of the fund.
 - Sales Charges: This shows the percentage amount of any sales charge options and a description for each of how they work.
 - **Ongoing fund expenses:** This describes the MER for the fund and any additional charges for different guarantee options.
 - Fund Fee Rate (will only be displayed if applicable): This is a separate guarantee fee applicable to specific products and/or Series.
 - Trailing commission: This describes the ongoing commission paid to your advisor while you hold the fund.
- **20. What if I change my mind?:** This section outlines details on when you can change your mind and what to do if you change your mind.
- **21. Objective and Strategy:** This section describes the investment objective and strategy of the segregated fund. For segregated funds that invest directly in an underlying fund, please see the underlying fund Prospectus (available on request) for the complete objective and strategy of the underlying fund.
- 22. Information specific to Elite/F-Class/Professional Service Fee/Platinum sales charge options: Some products may have alternative sales charge options that offer reduced fees. These sales charge options will be included in this section, which will outline any of the fund related information that differs from the standard sales charge options of the fund (listed on pages 1 and 2 of each Fund Facts).

Manulife Investment Management

Performance as at December 31, 2019

Fund Facts — GIF Select

Manulife Bond GIF Select

Quick Facts

Date Fund Available: October 2010
Date Fund Created: October 2010

Underlying Fund Manager: Manulife Investment Management Limited
Total Units Outstanding: 16,718,581

Total Fund Value: \$185,627,348
Portfolio Turnover Rate: 8.17%

Guarantee option	9	Minimum investment (\$)	10	MER (%)	11	Management fee (%)	12	Net asset value per unit (\$)	13	Units outstanding
InvestmentPlus		2,500		2.11		1.62		11.7906		1,868,672
IncomePlus		25,000		2.12		1.62		11.0970		106,010
EstatePlus		10,000		2.11		1.62		11.7906		381,764

Contracts opened on or after October 28, 2013 will not have access to funds in the IncomePlus Series unless it is a sale resulting from a transfer from an existing contract that holds the IncomePlus Series. EstatePlus Series only available to clients with GIF Select contracts opened on or before May 13, 2016. For information on F-Class and Elite sales charge options, refer to page 3.

What does the fund invest in?

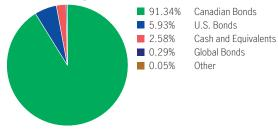
This Segregated Fund invests in the Manulife Bond Fund. The underlying mutual fund invests primarily in Canadian fixed income investments.

Top 10 investments (of the underlying fund)

Total	21.98%
United States Treasury Bill, 2.625%, 2/15/2029	1.02%
Gov. of Canada, 3.5%, 12/1/2045	1.04%
Province of Ontario, 2.3%, 9/8/2024	1.11%
Province of Ontario, 2.70%, 6/2/2029	1.23%
Province of Quebec, 3.5%, 12/1/2045	1.36%
Province of Ontario, 2.9%, 6/2/2049	1.48%
Canada Housing Trust No.1, 2.35%, 6/15/2027	1.49%
Gov. of Canada, 2.25%, 06/01/2029	1.60%
Gov. of Canada, 2.75%, 12/1/2048	5.32%
Province of Ontario, 2.6%, 6/2/2025	6.33%

Total investments: 448

Investment Segmentation



Are there any guarantees?

This fund is being offered under an insurance contract. It comes with guarantees that may protect your investment if the markets go down. The MER includes a separate insurance fee that is charged for the guarantees. For details, please refer to the Information Folder and Contract.

How has the fund performed?

This section tells you how the fund has performed over the past 9 years for a contractholder who has chosen InvestmentPlus Series. Returns are after the MER has been deducted.

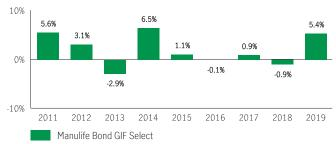
It's important to note that this doesn't tell you how the fund will perform in the future. Also, your actual return will depend on the guarantee option and sales charge option you choose and on your personal tax situation.

Average return

A person who invested \$1,000 in the fund and chose the InvestmentPlus Series on October 18, 2010 has \$1,179.06 on December 31, 2019. This works out to an average of 1.81% per year.

Year-by-year returns Any values close to zero may not be visible.

This chart shows how the fund has performed in each of the past 9 years for a contractholder who chose the InvestmentPlus Series. In the last 9 years the fund was up in value 6 years and down in value 3 years.



For illustration purposes only. Actual segregated fund performance could be expected to vary and will depend on the guarantee option you choose.

How risky is it?

The value of your investments can go down. Please see the Information Folder for further details.

Low	Low to Medium	Medium	Medium to High	High

Who is this fund for?

This fund may be right for a person seeking interest income with an emphasis on capital preservation.

19

How much does it cost?

The following tables show the fees and expenses you could pay to invest in or sell units of the fund, and will depend on the guarantee option and sales charge option you choose. The ongoing fees and expenses are different for each guarantee option.

1. Sales Charges

Sales charge option	What you pay			How it works
Front End Sales Charge	Up to 5.0% of the amount you invest		You and your advisor decide on The initial sales charge is deduced.	the rate cted from the amount you invest. It is paid as a commission
Deferred Sales Charge (DSC)	If you sell within: 1 years of buying 2 years of buying 3 years of buying 4 years of buying 5 years of buying 6 years of buying 7 years of buying After 7 years	% 5.50 5.00 5.00 4.00 4.00 3.00 2.00 0.00	When you invest, Manulife pays a commission of 2.5%. Any sales charge you pay goes to Manulife.	The sales charge is deducted from the amount you sell You can sell up to 10% (20% for RRIF tax types) of your units each year without paying a sales charge You can switch to units of other funds within the same guarantee option and sales charge option without paying any sales charge. The sales charge schedule will be based on the date you invest in your first fund
Low Load Sales Charge	If you sell within: 1 year of buying 2 years of buying 3 years of buying After 3 years	% 2.50 2.00 1.50 0.00	When you invest, Manulife pays a commission of 1.0%. Any sales charge you pay goes to Manulife.	
No Load Sales Charge	There are no charges to you.			commission of up to 3.0%. If you sell units within the first 4 advisor may have to return a portion of the commission to

2. Ongoing Fund Expenses

The management expense ratio (MER) includes the management fee and operating expenses of the fund and, if applicable, any underlying fund(s). The MER includes the insurance cost for the guarantee. You don't pay these expenses directly. Additional fees will apply to the IncomePlus and EstatePlus guarantee options and are paid out of the contract each year. The fund fee rate for this fund is a Level 1. MERs and guarantee fees affect you because they reduce the return you get on your investment. For details about how the guarantees work, see your Information Folder and Contract.

Guarantee option	MER (Annual rate as a % of the fund value)	Management fee (%)	Fund fee rate (%)
InvestmentPlus	2.11	1.62	_
IncomePlus	2.12	1.62	0.55
EstatePlus	2.11	1.62	0.25

Trailing commission

Manulife pays a trailing commission of up to 0.50% of the value of your investments each year for as long as you own the fund. It is for the services and advice your advisor provides to you. The trailing commission is paid out of the management fee. You don't pay these expenses directly. The rate depends on the sales charge option you choose.

3. Other Fees

Trading Fees apply to all guarantee options and sales charge options and are paid to Manulife.

Fee	What you pay		
Frequent Trading Fee 2% of the value of units you trade for switches exceeding 5 per year.			
Early Withdrawal Fee 2% of the value of units you sell or transfer within 90 days of buying them.			
Small Policy Fee	\$100 annual fee is applied to IncomePlus with a GWB Benefit Base that is below the initial deposit minimum. It is also applied to EstatePlus with a Death Benefit Guarantee that is below the initial deposit minimum.		

20

What if I change my mind?

You can change your mind about your investment in a fund within two business days of the earlier of the date you received confirmation or five business days after it is mailed. You can also change your mind about subsequent transactions you make under the contract within two business days of the earlier of the date you received confirmation or five business days after it is mailed. In this case, the right to cancel only applies to the new transaction.

Objective and Strategy

Unless otherwise noted, the investment objective of the underlying fund is the same or substantially similar as the segregated fund objective. Refer to the underlying fund Prospectus for complete objective and strategy of the underlying fund.

Objective: The Fund seeks to earn the highest level of income consistent with the preservation of capital with some capital appreciation by investing primarily in bonds and debentures of various terms issued or guaranteed by Canadian federal, provincial or municipal governments or corporations.

Strategy: This Fund will invest in units of the underlying mutual fund or a substantially similar fund.

Information specific to Elite and F-Class sales charge options

Elite

This section shows the information specific to the Elite sales charge option of this fund. When investing a minimum of \$1 million dollars you may qualify for Elite pricing which offers a lower management expense ratio than other sales charge options in the same product.

What you pay

- For the Front-end sales charge option, you pay up to 3.0% of the amount you invest.
- For the Back-end and Low-load sales charge options, refer to the sales charge table on page 2 for details.
- These are separate fees in addition to the MER.

Guarantee option	Minimum investment (\$)	MER (%)	Management fee (%)	Net asset value per unit (\$)	Units outstanding
InvestmentPlus	1,000,000	1.54	1.24	12.3835	110,030
IncomePlus	1,000,000	1.62	1.33	11.5308	11
EstatePlus	1,000,000	1.54	1.24	12.3835	39,201

F-Class

This section shows the information specific to the F-Class sales charge option of this fund. Funds in the F-Class sales charge option are available for investors who have feebased or wrap accounts with their dealer.

What you pay

- $\bullet\,$ Sales charges are generally negotiated between you and your dealer
- Collection of these fees will occur within the dealer account and not from the contract
- These are separate fees in addition to the MER

Guarantee option	Minimum investment (\$)	MER (%)	Management fee (%)	Net asset value per unit (\$)	Units outstanding
InvestmentPlus	2,500	1.29	0.95	12.4170	24,938
IncomePlus	25,000	1.29	1.13	11.6586	11
EstatePlus	10,000	1.29	0.95	12.4170	_

For more information

This summary may not contain all the information you need. Please read the Information Folder and Contract or you may contact us at:

Manulife

500 King Street North, Waterloo ON N2J4C6 www.manulifeim.ca

Canada, Outside of Quebec 1-888-790-4387 Quebec & French Business 1-800-355-6776

Manulife Investment Management is a trade name of The Manufacturers Life Insurance Company. The Manufacturers Life Insurance Company (Manulife) is the issuer of insurance contracts containing Manulife segregated funds and the guaranter of any guarantee provisions therein. Manulife, Manulife Investment Management, the Stylized M Design, and Manulife Investment Management & Stylized M Design are trademarks of The Manufacturers Life Insurance Company and are used by it, and by its affiliates under license.



Manulife Balanced GIF Select (Multi-Manager) Ouick Facts

Date Fund Available: October 2006Fund Manager: ManulifeTotal Fund Value: \$166,774,435Date Fund Created: September 1986Total Units Outstanding: 7,020,409Portfolio Turnover Rate: 13.98%

Guarantee option	Minimum investment (\$)	MER (%)	Management fee (%)	Net asset value per unit (\$)	Units outstanding
75 Series	2,500	2.48	1.98	18.0729	111,324
IncomePlus	25,000	2.59	2.06	17.9575	1,653,789

The GIF Select (original) contract is no longer available for new sales effective October 5, 2009, unless it is a sale resulting from a transfer from an existing GIF Select (original) contract. For information on the Elite sales charge option, refer to page 3.

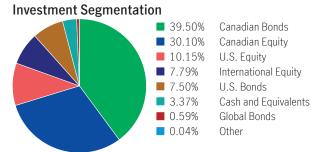
What does the fund invest in?

This segregated fund has a "fund-of-fund" structure that invests into a basket of funds which includes, but is not limited to, mutual funds, pooled funds and unit trusts. The underlying funds hold primarily Canadian equities and Canadian fixed income investments.

Top 10 investments

Top 20 millionito	
MIM Canadian Core Fixed Income	44.85%
Franklin Bissett Canadian Equity Fund	10.11%
Manulife Dividend Income Fund	9.93%
Manulife Core Canadian Equity Fund	9.55%
MIM US Large Cap Core Pooled Fund	7.25%
National Bank Canadian All Cap Equity Fund	5.05%
Manulife U.S. Unconstrained Bond Fund	4.97%
National Bank SmartData International Equity Fund	3.47%
Manulife World Investment Fund	3.47%
Total	98.64%

Total investments: 9



Are there any guarantees?

This fund is being offered under an insurance contract. It comes with guarantees that may protect your investment if the markets go down. The MER includes a separate insurance fee that is charged for the guarantees. For details, please refer to the Information Folder and Contract.

How has the fund performed?

This section tells you how the fund has performed over the past 10 years for a contractholder who has chosen 75 Series. Returns are after the MER has been deducted.

It's important to note that this doesn't tell you how the fund will perform in the future. Also, your actual return will depend on the guarantee option and sales charge option you choose and on your personal tax situation.

Average return

A person who invested \$1,000 in the fund and chose the 75 Series 10 years ago has \$1,462.03 on December 31, 2023. This works out to an average of 3.87% per year.

Year-by-year returns Any values close to zero may not be visible.

This chart shows how the fund has performed in each of the past 10 years for a contractholder who chose the 75 Series. In the last 10 years the fund was up in value 8 years and down in value 2 years.



For illustration purposes only. Actual segregated fund performance could be expected to vary and will depend on the guarantee option you choose.

How risky is it?

The value of your investments can go down. Please see the Information Folder for further details.



Who is this fund for?

This fund may be right for a person seeking a balance of growth and interest income and who is comfortable with the ups and downs of the equity and bond markets.

The following tables show the fees and expenses you could pay to invest in or sell units of the fund, and will depend on the guarantee option and sales charge option you choose. The ongoing fees and expenses are different for each guarantee option.

1. Sales Charges

Sales charge option	What you pay		How it works
Front End Sales Charge	Up to 5.0% of the amount you invest		You and your advisor decide on the rate The initial sales charge is deducted from the amount you invest. It is paid as a commission
Deferred Sales Charge (DSC) *	If you sell within: 1 year of buying 2 years of buying 3 years of buying 4 years of buying 5 years of buying 6 years of buying 7 years of buying After 7 years	% 5.50 5.00 5.00 4.00 4.00 3.00 2.00 0.00	The sales charge is deducted from the amount you sell You can sell up to 10% (20% for RRIF tax types) of your units each year without paying a sales charge You can switch to units of other funds within the same guarantee option and sales charge option without paying any sales charge. The sales charge schedule will be based on the date you invest in your first fund Any sales charge you pay goes to Manulife
Low Load Sales Charge *	If you sell within: 1 year of buying 2 years of buying 3 years of buying After 3 years	% 2.50 2.00 1.50 0.00	

^{*} **Deferred** and **Low Load** sales charge options no longer allow new deposits, subsequent deposits, new or existing PACs or switches in from other sales charge options. Switches within the same sales charge option are permitted. Existing investments in these sales charge options will remain invested and the existing sales charge schedule will apply to any withdrawals.

2. Ongoing Fund Expenses

The management expense ratio (MER) includes the management fee and operating expenses of the fund and, if applicable, any underlying fund(s). The MER includes the insurance cost for the guarantee. You don't pay these expenses directly. Additional fees will apply to the IncomePlus guarantee option and are paid out of the contract each year. The fund fee rate for this fund is a Level 3. MERs and guarantee fees affect you because they reduce the return you get on your investment. For details about how the guarantees work, see your Information Folder and Contract.

Guarantee option	MER (Annual rate as a % of the fund value)	Management fee (%)	Fund fee rate (%)
75 Series	2.48	1.98	_
IncomePlus	2.59	2.06	0.85

Trailing commission

Manulife pays a trailing commission of up to 1.00% of the value of your investments each year for as long as you own the fund. It is for the services and advice your advisor provides to you. The trailing commission is paid out of the management fee. You don't pay these expenses directly. The rate depends on the sales charge option you choose.

3. Other Fees

Trading Fees apply to all guarantee options and sales charge options and are paid to Manulife.

Fee	What you pay
Frequent Trading Fee	2% of the value of units you trade for switches exceeding 5 per year.
Early Withdrawal Fee 2% of the value of units you sell or transfer within 90 days of buying them.	

What if I change my mind?

You can change your mind about your investment in a fund within two business days of the earlier of the date you received confirmation or five business days after it is mailed. You can also change your mind about subsequent transactions you make under the contract within two business days of the earlier of the date you received confirmation or five business days after it is mailed. In this case, the right to cancel only applies to the new transaction.

Objective: The Fund invests in a combination of Equity and Fixed Income Securities in order to provide a high rate of return and maximum security of principal.

Strategy: This fund will invest in units of multiple underlying funds. The strategy for this fund is available through the Investment Policy Statement (IPS).

Information specific to the Elite sales charge option

Elite

This section shows the information specific to the Elite sales charge option of this fund. When investing a minimum of \$1 million dollars you may qualify for Elite pricing which offers a lower management expense ratio than other sales charge options in the same product.

What you pay

- For the Elite front-end sales charge option, you pay up to 3.0% of the amount you invest.
- These are separate fees in addition to the MER.

Guarantee option	Minimum investment (\$)	MER (%)	Management fee (%)	Net asset value per unit (\$)	Units outstanding
75 Series	1,000,000	1.76	1.39	20.0790	10
IncomePlus	1,000,000	1.86	1.48	20.2234	10

For more information

This summary may not contain all the information you need. Please read the Information Folder and Contract or you may contact us at:

Manulife

500 King Street North, Waterloo ON N2J4C6 www.manulifeim.ca Canada, Outside of Quebec 1-888-790-4387 Quebec & French Business 1-800-355-6776



Manulife Balanced Income Portfolio GIF Select Quick Facts

Date Fund Available: October 2006Fund Manager: ManulifeTotal Fund Value: \$286,351,044Date Fund Created: January 2005Total Units Outstanding: 14,335,173Portfolio Turnover Rate: 22.64%

Guarantee option	Minimum investment (\$)	MER (%)	Management fee (%)	Net asset value per unit (\$)	Units outstanding
75 Series	2,500	2.40	1.87	20.3373	295,996
IncomePlus	25,000	2.40	1.87	20.3373	5,038,099

The GIF Select (original) contract is no longer available for new sales effective October 5, 2009, unless it is a sale resulting from a transfer from an existing GIF Select (original) contract. For information on the Elite sales charge option, refer to page 3.

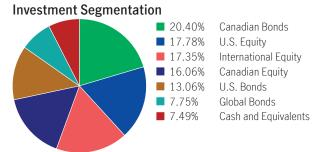
What does the fund invest in?

This segregated fund has a "fund-of-fund" structure that invests into a basket of funds which includes, but is not limited to, ETFs, mutual funds, pooled funds and unit trusts. The underlying funds hold primarily global equities and fixed income funds.

Top 10 investments

Manulife Canadian Bond Fund	14.57%
Manulife Corporate Bond Fund	10.04%
Manulife Strategic Income Fund	9.03%
Manulife Fundamental Dividend Fund	8.01%
Manulife Dividend Income Fund	7.93%
Manulife U.S. Dividend Income Fund	7.88%
Manulife Canadian Universe Bond Fund	4.96%
Manulife World Investment Class	4.96%
BlackRock CDN Global Infrastructure Equity Index Fund	4.92%
Manulife Smart Dividend ETF	4.67%
Total	76.97%

Total investments: 17



Are there any guarantees?

This fund is being offered under an insurance contract. It comes with guarantees that may protect your investment if the markets go down. The MER includes a separate insurance fee that is charged for the guarantees. For details, please refer to the Information Folder and Contract.

How has the fund performed?

This section tells you how the fund has performed over the past 10 years for a contractholder who has chosen 75 Series. Returns are after the MER has been deducted.

It's important to note that this doesn't tell you how the fund will perform in the future. Also, your actual return will depend on the guarantee option and sales charge option you choose and on your personal tax situation.

Average return

A person who invested \$1,000 in the fund and chose the 75 Series 10 years ago has \$1,486.61 on December 31, 2023. This works out to an average of 4.05% per year.

Year-by-year returns Any values close to zero may not be visible.

This chart shows how the fund has performed in each of the past 10 years for a contractholder who chose the 75 Series. In the last 10 years the fund was up in value 8 years and down in value 2 years.



For illustration purposes only. Actual segregated fund performance could be expected to vary and will depend on the guarantee option you choose.

How risky is it?

The value of your investments can go down. Please see the Information Folder for further details.



Who is this fund for?

This fund may be right for a person seeking a balance of growth and interest income and who is comfortable with the ups and downs of the equity and bond markets.

The following tables show the fees and expenses you could pay to invest in or sell units of the fund, and will depend on the guarantee option and sales charge option you choose. The ongoing fees and expenses are different for each guarantee option.

1. Sales Charges

Sales charge option	What you pay		How it works
Front End Sales Charge	Up to 5.0% of the amount you invest		You and your advisor decide on the rate The initial sales charge is deducted from the amount you invest. It is paid as a commission
Deferred Sales Charge (DSC) *	If you sell within: 1 year of buying 2 years of buying 3 years of buying 4 years of buying 5 years of buying 6 years of buying 7 years of buying After 7 years	% 5.50 5.00 5.00 4.00 4.00 3.00 2.00 0.00	The sales charge is deducted from the amount you sell You can sell up to 10% (20% for RRIF tax types) of your units each year without paying a sales charge You can switch to units of other funds within the same guarantee option and sales charge option without paying any sales charge. The sales charge schedule will be based on the date you invest in your first fund Any sales charge you pay goes to Manulife
Low Load Sales Charge *	If you sell within: 1 year of buying 2 years of buying 3 years of buying After 3 years	% 2.50 2.00 1.50 0.00	

^{*} **Deferred** and **Low Load** sales charge options no longer allow new deposits, subsequent deposits, new or existing PACs or switches in from other sales charge options. Switches within the same sales charge option are permitted. Existing investments in these sales charge options will remain invested and the existing sales charge schedule will apply to any withdrawals.

2. Ongoing Fund Expenses

The management expense ratio (MER) includes the management fee and operating expenses of the fund and, if applicable, any underlying fund(s). The MER includes the insurance cost for the guarantee. You don't pay these expenses directly. Additional fees will apply to the IncomePlus guarantee option and are paid out of the contract each year. The fund fee rate for this fund is a Level 3. MERs and guarantee fees affect you because they reduce the return you get on your investment. For details about how the guarantees work, see your Information Folder and Contract.

Guarantee option	MER (Annual rate as a % of the fund value)	Management fee (%)	Fund fee rate (%)
75 Series	2.40	1.87	_
IncomePlus	2.40	1.87	0.85

Trailing commission

Manulife pays a trailing commission of up to 1.00% of the value of your investments each year for as long as you own the fund. It is for the services and advice your advisor provides to you. The trailing commission is paid out of the management fee. You don't pay these expenses directly. The rate depends on the sales charge option you choose.

3. Other Fees

Trading Fees apply to all guarantee options and sales charge options and are paid to Manulife.

Fee	What you pay			
Frequent Trading Fee 2% of the value of units you trade for switches exceeding 5 per year.				
Early Withdrawal Fee 2% of the value of units you sell or transfer within 90 days of buying them.				

What if I change my mind?

You can change your mind about your investment in a fund within two business days of the earlier of the date you received confirmation or five business days after it is mailed. You can also change your mind about subsequent transactions you make under the contract within two business days of the earlier of the date you received confirmation or five business days after it is mailed. In this case, the right to cancel only applies to the new transaction.

Objective: The fund seeks to provide income generation and long-term growth consistent with preservation of capital. The Portfolio is a strategic asset allocation portfolio. It invests its assets in other mutual funds, focusing on fixed income and dividend paying Canadian equity funds.

Strategy: This fund will invest in units of multiple underlying funds. The strategy for this fund is available through the Investment Policy Statement (IPS).

Information specific to the Elite sales charge option

Elite

This section shows the information specific to the Elite sales charge option of this fund. When investing a minimum of \$1 million dollars you may qualify for Elite pricing which offers a lower management expense ratio than other sales charge options in the same product.

What you pay

- For the Elite front-end sales charge option, you pay up to 3.0% of the amount you invest.
- These are separate fees in addition to the MER.

Guarantee option	Minimum investment (\$)	MER (%)	Management fee (%)	Net asset value per unit (\$)	Units outstanding
75 Series	1,000,000	1.69	1.42	22.1283	13,514
IncomePlus	1,000,000	1.69	1.42	22.1283	493,761

For more information

This summary may not contain all the information you need. Please read the Information Folder and Contract or you may contact us at:

Manulife

500 King Street North, Waterloo ON N2J4C6 www.manulifeim.ca Canada, Outside of Quebec 1-888-790-4387 Quebec & French Business 1-800-355-6776



Manulife Balanced Portfolio GIF Select Quick Facts

Date Fund Available: May 2017Underlying Fund Manager: Manulife Investment Management LimitedTotal Fund Value: \$641,604,604Date Fund Created: May 2017Total Units Outstanding: 50,598,563Portfolio Turnover Rate: 8.46%

Guarantee option	Minimum investment (\$)	MER (%)	Management fee (%)	Net asset value per unit (\$)	Units outstanding
75 Series	2,500	2.70	2.35	12.5238	469,952

The GIF Select (original) contract is no longer available for new sales effective October 5, 2009, unless it is a sale resulting from a transfer from an existing GIF Select (original) contract. For information on the Flite sales charge option, refer to page 3.

What does the fund invest in?

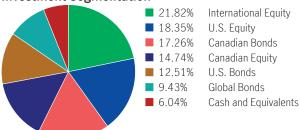
This segregated fund has a "fund-of-fund" structure and invests into the Manulife Balanced Portfolio. The underlying mutual fund trust holds primarily securities of funds and/or ETFs which in turn invest in domestic and global equity securities and/or domestic and global fixed income securities.

Top 10 investments (of the underlying fund)

p =	
Manulife Bond Fund	12.54%
Manulife Strategic Income Fund	11.74%
Manulife U.S. All Cap Equity Fund	5.83%
Manulife World Investment Fund	5.58%
Manulife Multifactor Canadian Large Cap	5.46%
Manulife Fundamental Equity Fund	5.41%
MIM Emerging Markets Corporate Debt Pooled Fund	5.26%
Manulife Global Dividend Fund	5.16%
Manulife Dividend Income Fund	4.90%
Manulife Multifactor US Large Cap Index	3.51%
Total	65.41%

Total investments: 30

Investment Segmentation



Are there any guarantees?

This fund is being offered under an insurance contract. It comes with guarantees that may protect your investment if the markets go down. The MER includes a separate insurance fee that is charged for the guarantees. For details, please refer to the Information Folder and Contract.

How has the fund performed?

This section tells you how the fund has performed over the past 6 years for a contractholder who has chosen 75 Series. Returns are after the MER has been deducted.

It's important to note that this doesn't tell you how the fund will perform in the future.

Also, your actual return will depend on the guarantee option and sales charge option you choose and on your personal tax situation.

Average return

A person who invested \$1,000 in the fund and chose the 75 Series on May 19, 2017 has \$1,252.61 on December 31, 2023. This works out to an average of 3.46% per year.

Year-by-year returns Any values close to zero may not be visible.

This chart shows how the fund has performed in each of the past 6 years for a contractholder who chose the 75 Series. In the last 6 years the fund was up in value 4 years and down in value 2 years.



For illustration purposes only. Actual segregated fund performance could be expected to vary and will depend on the guarantee option you choose.

How risky is it?

The value of your investments can go down. Please see the Information Folder for further details.



Who is this fund for?

This fund may be right for people seeking a combination of growth and some income through a diversified portfolio of Canadian and global equity and fixed income securties. They prefer a low to medium level of investment risk.

The following tables show the fees and expenses you could pay to invest in or sell units of the fund, and will depend on the guarantee option and sales charge option you choose. The ongoing fees and expenses are different for each guarantee option.

1. Sales Charges

Sales charge option	What you pay		How it works
Front End Sales Charge	Up to 5.0% of the amount you invest		You and your advisor decide on the rate The initial sales charge is deducted from the amount you invest. It is paid as a commission
Deferred Sales Charge (DSC) *	If you sell within: 1 year of buying 2 years of buying 3 years of buying 4 years of buying 5 years of buying 6 years of buying 7 years of buying After 7 years	% 5.50 5.00 5.00 4.00 4.00 3.00 2.00 0.00	The sales charge is deducted from the amount you sell You can sell up to 10% (20% for RRIF tax types) of your units each year without paying a sales charge You can switch to units of other funds within the same guarantee option and sales charge option without paying any sales charge. The sales charge schedule will be based on the date you invest in your first fund Any sales charge you pay goes to Manulife
Low Load Sales Charge *	If you sell within: 1 year of buying 2 years of buying 3 years of buying After 3 years	% 2.50 2.00 1.50 0.00	

^{*} **Deferred** and **Low Load** sales charge options no longer allow new deposits, subsequent deposits, new or existing PACs or switches in from other sales charge options. Switches within the same sales charge option are permitted. Existing investments in these sales charge options will remain invested and the existing sales charge schedule will apply to any withdrawals.

2. Ongoing Fund Expenses

The management expense ratio (MER) includes the management fee and operating expenses of the fund and, if applicable, any underlying fund(s). The MER includes the insurance cost for the guarantee. You don't pay these expenses directly. MERs and guarantee fees affect you because they reduce the return you get on your investment. For details about how the guarantees work, see your Information Folder and Contract.

Guarantee option	MER (Annual rate as a % of	Management fee	Fund fee
	the fund value)	(%)	rate (%)
75 Series	2.70	2.35	_

Trailing commission

Manulife pays a trailing commission of up to 1.00% of the value of your investments each year for as long as you own the fund. It is for the services and advice your advisor provides to you. The trailing commission is paid out of the management fee. You don't pay these expenses directly. The rate depends on the sales charge option you choose.

3. Other Fees

Trading Fees apply to all guarantee options and sales charge options and are paid to Manulife.

Fee	What you pay
Frequent Trading Fee	2% of the value of units you trade for switches exceeding 5 per year.
Early Withdrawal Fee 2% of the value of units you sell or transfer within 90 days of buying them.	

What if I change my mind?

You can change your mind about your investment in a fund within two business days of the earlier of the date you received confirmation or five business days after it is mailed. You can also change your mind about subsequent transactions you make under the contract within two business days of the earlier of the date you received confirmation or five business days after it is mailed. In this case, the right to cancel only applies to the new transaction.

Unless otherwise noted, the investment objective of the underlying fund is the same or substantially similar as the segregated fund objective. Refer to the underlying fund Prospectus and/or the Investment Policy Statement (IPS) for the complete objective and strategy of the underlying fund.

Objective: This Global Balanced Portfolio aims to provide a combination of long-term capital appreciation with a secondary focus on income generation. The Portfolio seeks to accomplish its objective by primarily investing in securities of Underlying Funds and/or ETFs. These Underlying Funds and/or ETFs generally invest in domestic and global equity securities and/or domestic and global fixed income securities.

Strategy: This Fund will invest in units of the underlying mutual fund or a substantially similar fund.

Information specific to the Elite sales charge option

Flite

This section shows the information specific to the Elite sales charge option of this fund. When investing a minimum of \$1 million dollars you may qualify for Elite pricing which offers a lower management expense ratio than other sales charge options in the same product.

What you pay

- For the Elite front-end sales charge option, you pay up to 3.0% of the amount you invest.
- These are separate fees in addition to the MER.

Guarantee option	Minimum investment (\$)	MER (%)	Management fee (%)	Net asset value per unit (\$)	Units outstanding
75 Series	1,000,000	2.15	1.83	12.9170	10

For more information

This summary may not contain all the information you need. Please read the Information Folder and Contract or you may contact us at:

Manulife

500 King Street North, Waterloo ON N2J4C6 www.manulifeim.ca Canada, Outside of Quebec 1-888-790-4387 Quebec & French Business 1-800-355-6776



Manulife Bond GIF Select Quick Facts

Date Fund Available: October 2010

Date Fund Created: October 2010

Underlying Fund Manager: Manulife Investment Management Limited **Total Units Outstanding:** 8,955,622

Total Fund Value: \$94,715,604 Portfolio Turnover Rate: 8.96%

Guarantee option	Minimum investment (\$)	MER (%)	Management fee (%)	Net asset value per unit (\$)	Units outstanding
75 Series	2,500	2.13	1.62	11.1953	69,512
IncomePlus	25,000	2.13	1.62	11.1953	764,322

The GIF Select (original) contract is no longer available for new sales effective October 5, 2009, unless it is a sale resulting from a transfer from an existing GIF Select (original) contract. For information on the Elite sales charge option, refer to page 3.

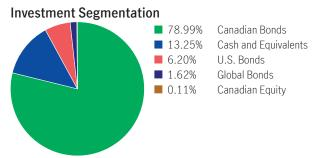
What does the fund invest in?

This segregated fund has a "fund-of-fund" structure and invests into the Manulife Bond Fund. The underlying mutual fund trust holds primarily Canadian fixed income investments.

Top 10 investments (of the underlying fund)

•	, ,
Gov. of Canada, 2.75%, 6/1/2033	2.17%
Gov. of Canada, 4/25/2024	1.85%
Province of Ontario, 3.75%, 12/2/2	053 1.67%
Gov. of Canada, 2%, 6/1/2028	1.67%
Gov. of Canada, 4%, 6/1/2041	1.64%
CANADIAN TREASURY BILL 11APR2	4 TBILL 1.62%
CANADA HOUSING TRUST NO 1 4.2	5% 15MAR34 1.17%
Province of Ontario, 3.75%, 6/2/20	32 1.07%
Canada Housing Trust No.1, 3.65%,	6/15/2033 1.05%
Province of Ontario, 2.55%, 12/2/2	052 1.04%
Total	14.94%

Total investments: 428



Are there any guarantees?

This fund is being offered under an insurance contract. It comes with guarantees that may protect your investment if the markets go down. The MER includes a separate insurance fee that is charged for the guarantees. For details, please refer to the Information Folder and Contract.

How has the fund performed?

This section tells you how the fund has performed over the past 10 years for a contractholder who has chosen 75 Series. Returns are after the MER has been deducted.

It's important to note that this doesn't tell you how the fund will perform in the future.

Also, your actual return will depend on the guarantee option and sales charge option you choose and on your personal tax situation.

Average return

A person who invested \$1,000 in the fund and chose the 75 Series 10 years ago has \$1,076.51 on December 31, 2023. This works out to an average of 0.74% per year.

Year-by-year returns Any values close to zero may not be visible.

This chart shows how the fund has performed in each of the past 10 years for a contractholder who chose the 75 Series. In the last 10 years the fund was up in value 6 years and down in value 4 years.



For illustration purposes only. Actual segregated fund performance could be expected to vary and will depend on the guarantee option you choose.

How risky is it?

The value of your investments can go down. Please see the Information Folder for further details.



Who is this fund for?

This fund may be right for a person seeking interest income with an emphasis on capital preservation.

The following tables show the fees and expenses you could pay to invest in or sell units of the fund, and will depend on the guarantee option and sales charge option you choose. The ongoing fees and expenses are different for each guarantee option.

1. Sales Charges

Sales charge option	What you pay		How it works
Front End Sales Charge	Up to 5.0% of the amount you invest		You and your advisor decide on the rate The initial sales charge is deducted from the amount you invest. It is paid as a commission
Deferred Sales Charge (DSC) *	If you sell within: 1 year of buying 2 years of buying 3 years of buying 4 years of buying 5 years of buying 6 years of buying 7 years of buying After 7 years	% 5.50 5.00 5.00 4.00 4.00 3.00 2.00 0.00	The sales charge is deducted from the amount you sell You can sell up to 10% (20% for RRIF tax types) of your units each year without paying a sales charge You can switch to units of other funds within the same guarantee option and sales charge option without paying any sales charge. The sales charge schedule will be based on the date you invest in your first fund Any sales charge you pay goes to Manulife
Low Load Sales Charge *	If you sell within: 1 year of buying 2 years of buying 3 years of buying After 3 years	% 2.50 2.00 1.50 0.00	

^{*} **Deferred** and **Low Load** sales charge options no longer allow new deposits, subsequent deposits, new or existing PACs or switches in from other sales charge options. Switches within the same sales charge option are permitted. Existing investments in these sales charge options will remain invested and the existing sales charge schedule will apply to any withdrawals.

2. Ongoing Fund Expenses

The management expense ratio (MER) includes the management fee and operating expenses of the fund and, if applicable, any underlying fund(s). The MER includes the insurance cost for the guarantee. You don't pay these expenses directly. Additional fees will apply to the IncomePlus guarantee option and are paid out of the contract each year. The fund fee rate for this fund is a Level 1. MERs and guarantee fees affect you because they reduce the return you get on your investment. For details about how the guarantees work, see your Information Folder and Contract.

Guarantee option	MER (Annual rate as a % of the fund value)	Management fee (%)	Fund fee rate (%)
75 Series	2.13	1.62	_
IncomePlus	2.13	1.62	0.55

Trailing commission

Manulife pays a trailing commission of up to 0.50% of the value of your investments each year for as long as you own the fund. It is for the services and advice your advisor provides to you. The trailing commission is paid out of the management fee. You don't pay these expenses directly. The rate depends on the sales charge option you choose.

3. Other Fees

Trading Fees apply to all guarantee options and sales charge options and are paid to Manulife.

Fee	What you pay
Frequent Trading Fee	2% of the value of units you trade for switches exceeding 5 per year.
Early Withdrawal Fee	2% of the value of units you sell or transfer within 90 days of buying them.

What if I change my mind?

You can change your mind about your investment in a fund within two business days of the earlier of the date you received confirmation or five business days after it is mailed. You can also change your mind about subsequent transactions you make under the contract within two business days of the earlier of the date you received confirmation or five business days after it is mailed. In this case, the right to cancel only applies to the new transaction.

Unless otherwise noted, the investment objective of the underlying fund is the same or substantially similar as the segregated fund objective. Refer to the underlying fund Prospectus and/or the Investment Policy Statement (IPS) for the complete objective and strategy of the underlying fund.

Objective: The Fund seeks to earn the highest level of income consistent with the preservation of capital with some capital appreciation by investing primarily in bonds and debentures of various terms issued or guaranteed by Canadian federal, provincial or municipal governments or corporations.

Strategy: This Fund will invest in units of the underlying mutual fund or a substantially similar fund.

Information specific to the Elite sales charge option

Elite

This section shows the information specific to the Elite sales charge option of this fund. When investing a minimum of \$1 million dollars you may qualify for Elite pricing which offers a lower management expense ratio than other sales charge options in the same product.

What you pay

- For the Elite front-end sales charge option, you pay up to 3.0% of the amount you invest.
- These are separate fees in addition to the MER.

Guarantee option	Minimum investment (\$)	MER (%)	Management fee (%)	Net asset value per unit (\$)	Units outstanding
75 Series	1,000,000	1.63	1.24	11.9586	11
IncomePlus	1,000,000	1.63	1.24	11.9586	34,598

For more information

This summary may not contain all the information you need. Please read the Information Folder and Contract or you may contact us at:

Manulife

500 King Street North, Waterloo ON N2J4C6 www.manulifeim.ca Canada, Outside of Quebec 1-888-790-4387

Quebec & French Business 1-800-355-6776



Manulife Canadian Balanced GIF Select Quick Facts

Date Fund Available: October 2010Underlying Fund Manager: Manulife Investment Management LimitedTotal Fund Value: \$173,984,729Date Fund Created: October 2010Total Units Outstanding: 8,185,505Portfolio Turnover Rate: 4.15%

Guarantee option	Minimum investment (\$)	MER (%)	Management fee (%)	Net asset value per unit (\$)	Units outstanding
75 Series	2,500	2.55	1.79	21.4819	167,257
IncomePlus	25,000	2.65	1.87	21.3438	3,501,602

The GIF Select (original) contract is no longer available for new sales effective October 5, 2009, unless it is a sale resulting from a transfer from an existing GIF Select (original) contract. For information on the Elite sales charge option, refer to page 3.

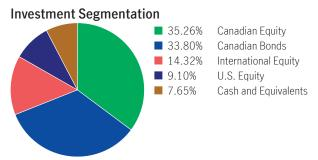
What does the fund invest in?

This segregated fund has a "fund-of-fund" structure and invests into the Manulife Canadian Balanced Fund. The underlying mutual fund trust holds primarily Canadian equities and Canadian fixed income investments.

Top 10 investments (of the underlying fund)

. op = 0 (or a a) g . a a)	
Province of Quebec, 3.6%, 9/1/2033	3.12%
Province of Ontario, 3.6%, 3/8/2028	3.00%
Gov. of Canada, 2/15/2024	2.27%
Alimentation Couche-Tard Inc.	2.04%
Royal Bank of Canada	1.90%
CGI Inc. CI A Sub Vtg	1.78%
Canadian Natural Resources Ltd.	1.65%
Toronto-Dominion Bank Com New	1.64%
Gov. of Canada, 2.75%, 12/1/2055	1.40%
Province of Ontario, 4.65%, 6/2/2041	1.37%
Total	20.17%

Total investments: 261



Are there any guarantees?

This fund is being offered under an insurance contract. It comes with guarantees that may protect your investment if the markets go down. The MER includes a separate insurance fee that is charged for the guarantees. For details, please refer to the Information Folder and Contract.

How has the fund performed?

This section tells you how the fund has performed over the past 10 years for a contractholder who has chosen 75 Series. Returns are after the MER has been deducted.

It's important to note that this doesn't tell you how the fund will perform in the future. Also, your actual return will depend on the guarantee option and sales charge option you choose and on your personal tax situation.

Average return

A person who invested \$1,000 in the fund and chose the 75 Series 10 years ago has \$1,609.80 on December 31, 2023. This works out to an average of 4.88% per year.

Year-by-year returns Any values close to zero may not be visible.

This chart shows how the fund has performed in each of the past 10 years for a contractholder who chose the 75 Series. In the last 10 years the fund was up in value 8 years and down in value 2 years.



For illustration purposes only. Actual segregated fund performance could be expected to vary and will depend on the guarantee option you choose.

How risky is it?

The value of your investments can go down. Please see the Information Folder for further details.



Who is this fund for?

This fund may be right for a person seeking a balance of growth and interest income and who is comfortable with the ups and downs of the equity and bond markets.

The following tables show the fees and expenses you could pay to invest in or sell units of the fund, and will depend on the guarantee option and sales charge option you choose. The ongoing fees and expenses are different for each guarantee option.

1. Sales Charges

Sales charge option	What you pay		How it works
Front End Sales Charge	Up to 5.0% of the amount you invest		You and your advisor decide on the rate The initial sales charge is deducted from the amount you invest. It is paid as a commission
Deferred Sales Charge (DSC) *	If you sell within: 1 year of buying 2 years of buying 3 years of buying 4 years of buying 5 years of buying 6 years of buying 7 years of buying After 7 years	% 5.50 5.00 5.00 4.00 4.00 3.00 2.00 0.00	The sales charge is deducted from the amount you sell You can sell up to 10% (20% for RRIF tax types) of your units each year without paying a sales charge You can switch to units of other funds within the same guarantee option and sales charge option without paying any sales charge. The sales charge schedule will be based on the date you invest in your first fund Any sales charge you pay goes to Manulife
Low Load Sales Charge *	If you sell within: 1 year of buying 2 years of buying 3 years of buying After 3 years	% 2.50 2.00 1.50 0.00	

^{*} **Deferred** and **Low Load** sales charge options no longer allow new deposits, subsequent deposits, new or existing PACs or switches in from other sales charge options. Switches within the same sales charge option are permitted. Existing investments in these sales charge options will remain invested and the existing sales charge schedule will apply to any withdrawals.

2. Ongoing Fund Expenses

The management expense ratio (MER) includes the management fee and operating expenses of the fund and, if applicable, any underlying fund(s). The MER includes the insurance cost for the guarantee. You don't pay these expenses directly. Additional fees will apply to the IncomePlus guarantee option and are paid out of the contract each year. The fund fee rate for this fund is a Level 3. MERs and guarantee fees affect you because they reduce the return you get on your investment. For details about how the guarantees work, see your Information Folder and Contract.

Guarantee option	MER (Annual rate as a % of the fund value)	Management fee (%)	Fund fee rate (%)
75 Series	2.55	1.79	_
IncomePlus	2.65	1.87	0.85

Trailing commission

Manulife pays a trailing commission of up to 1.00% of the value of your investments each year for as long as you own the fund. It is for the services and advice your advisor provides to you. The trailing commission is paid out of the management fee. You don't pay these expenses directly. The rate depends on the sales charge option you choose.

3. Other Fees

Trading Fees apply to all guarantee options and sales charge options and are paid to Manulife.

Fee	What you pay			
Frequent Trading Fee 2% of the value of units you trade for switches exceeding 5 per year.				
Early Withdrawal Fee 2% of the value of units you sell or transfer within 90 days of buying them.				

What if I change my mind?

You can change your mind about your investment in a fund within two business days of the earlier of the date you received confirmation or five business days after it is mailed. You can also change your mind about subsequent transactions you make under the contract within two business days of the earlier of the date you received confirmation or five business days after it is mailed. In this case, the right to cancel only applies to the new transaction.

Unless otherwise noted, the investment objective of the underlying fund is the same or substantially similar as the segregated fund objective. Refer to the underlying fund Prospectus and/or the Investment Policy Statement (IPS) for the complete objective and strategy of the underlying fund.

Objective: The Fund seeks to achieve long-term growth and preservation of capital. The Fund will invest up to all of its assets in a diversified mix of other mutual funds, and may also invest in common shares, preferred shares, treasury bills, short-term notes, debentures, and bonds.

Strategy: This Fund will invest in units of the underlying mutual fund or a substantially similar fund.

Information specific to the Elite sales charge option

Elite

This section shows the information specific to the Elite sales charge option of this fund. When investing a minimum of \$1 million dollars you may qualify for Elite pricing which offers a lower management expense ratio than other sales charge options in the same product.

What you pay

- For the Elite front-end sales charge option, you pay up to 3.0% of the amount you invest.
- These are separate fees in addition to the MER.

Guarantee option	Minimum investment (\$)	MER (%)	Management fee (%)	Net asset value per unit (\$)	Units outstanding
75 Series	1,000,000	1.79	1.07	24.3458	10
IncomePlus	1,000,000	1.84	1.15	23.8363	23,851

For more information

This summary may not contain all the information you need. Please read the Information Folder and Contract or you may contact us at:

Manulife

500 King Street North, Waterloo ON N2J4C6 www.manulifeim.ca Canada, Outside of Quebec 1-888-790-4387

Quebec & French Business 1-800-355-6776



Manulife Canadian Equity Class GIF Select Quick Facts

Date Fund Available: May 2020Underlying Fund Manager: Manulife Investment Management LimitedTotal Fund Value: \$62,179,475Date Fund Created: May 2020Total Units Outstanding: 4,023,688Portfolio Turnover Rate: 7.01%

Guarantee option	Minimum investment (\$)	MER (%)	Management fee (%)	Net asset value per unit (\$)	Units outstanding
75 Series	2,500	2.64	2.46	15.5699	46,133

The GIF Select (original) contract is no longer available for new sales effective October 5, 2009, unless it is a sale resulting from a transfer from an existing GIF Select (original) contract. For information on the Elite sales charge option, refer to page 3.

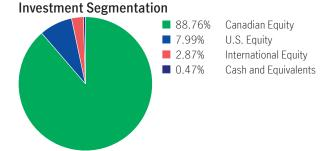
What does the fund invest in?

This segregated fund has a "fund-of-fund" structure and invests into the Manulife Canadian Equity Class. The underlying corprorate class mutual fund holds primarily Canadian equities.

Top 10 investments (of the underlying fund)

Canadian Pacific Kansas City Limited	6.40%
Toronto-Dominion Bank Com New	5.31%
Sun Life Financial Inc.	4.43%
Royal Bank of Canada	4.38%
Canadian Natural Resources Ltd.	4.24%
Suncor Energy Inc.	4.23%
Bank of Montreal	4.10%
Canadian National Railwaypany	3.81%
Constellation Software Inc.	3.56%
Telus Corp.	3.22%
Total	43.68%

Total investments: 45



Are there any guarantees?

This fund is being offered under an insurance contract. It comes with guarantees that may protect your investment if the markets go down. The MER includes a separate insurance fee that is charged for the guarantees. For details, please refer to the Information Folder and Contract.

How has the fund performed?

This section tells you how the fund has performed over the past 3 years for a contractholder who has chosen 75 Series. Returns are after the MER has been deducted.

It's important to note that this doesn't tell you how the fund will perform in the future.

Also, your actual return will depend on the guarantee option and sales charge option you choose and on your personal tax situation.

Average return

A person who invested \$1,000 in the fund and chose the 75 Series on May 4, 2020 has \$1,558.54 on December 31, 2023. This works out to an average of 12.90% per year.

Year-by-year returns Any values close to zero may not be visible.

This chart shows how the fund has performed in each of the past 3 years for a contractholder who chose the 75 Series. In the last 3 years the fund was up in value 2 years and down in value 1 year.



For illustration purposes only. Actual segregated fund performance could be expected to vary and will depend on the guarantee option you choose.

How risky is it?

The value of your investments can go down. Please see the Information Folder for further details.



Who is this fund for?

This fund may be right for a person seeking the potential for growth and who is comfortable with the ups and downs of the equity market.

The following tables show the fees and expenses you could pay to invest in or sell units of the fund, and will depend on the guarantee option and sales charge option you choose. The ongoing fees and expenses are different for each guarantee option.

1. Sales Charges

Sales charge option	What you pay		How it works
Front End Sales Charge	Up to 5.0% of the amount you invest		You and your advisor decide on the rate The initial sales charge is deducted from the amount you invest. It is paid as a commission
Deferred Sales Charge (DSC) *	If you sell within: 1 year of buying 2 years of buying 3 years of buying 4 years of buying 5 years of buying 6 years of buying 7 years of buying After 7 years	% 5.50 5.00 5.00 4.00 4.00 3.00 2.00 0.00	The sales charge is deducted from the amount you sell You can sell up to 10% (20% for RRIF tax types) of your units each year without paying a sales charge You can switch to units of other funds within the same guarantee option and sales charge option without paying any sales charge. The sales charge schedule will be based on the date you invest in your first fund Any sales charge you pay goes to Manulife
Low Load Sales Charge *	If you sell within: 1 year of buying 2 years of buying 3 years of buying After 3 years	% 2.50 2.00 1.50 0.00	

^{*} **Deferred** and **Low Load** sales charge options no longer allow new deposits, subsequent deposits, new or existing PACs or switches in from other sales charge options. Switches within the same sales charge option are permitted. Existing investments in these sales charge options will remain invested and the existing sales charge schedule will apply to any withdrawals.

2. Ongoing Fund Expenses

The management expense ratio (MER) includes the management fee and operating expenses of the fund and, if applicable, any underlying fund(s). The MER includes the insurance cost for the guarantee. You don't pay these expenses directly. MERs and guarantee fees affect you because they reduce the return you get on your investment. For details about how the guarantees work, see your Information Folder and Contract.

Guarantee option	MER (Annual rate as a % of	Management fee	Fund fee
	the fund value)	(%)	rate (%)
75 Series	2.64	2.46	_

Trailing commission

Manulife pays a trailing commission of up to 1.00% of the value of your investments each year for as long as you own the fund. It is for the services and advice your advisor provides to you. The trailing commission is paid out of the management fee. You don't pay these expenses directly. The rate depends on the sales charge option you choose.

3. Other Fees

Trading Fees apply to all guarantee options and sales charge options and are paid to Manulife.

Fee What you pay			
Frequent Trading Fee	2% of the value of units you trade for switches exceeding 5 per year.		
Early Withdrawal Fee 2% of the value of units you sell or transfer within 90 days of buying them.			

What if I change my mind?

You can change your mind about your investment in a fund within two business days of the earlier of the date you received confirmation or five business days after it is mailed. You can also change your mind about subsequent transactions you make under the contract within two business days of the earlier of the date you received confirmation or five business days after it is mailed. In this case, the right to cancel only applies to the new transaction.

Unless otherwise noted, the investment objective of the underlying fund is the same or substantially similar as the segregated fund objective. Refer to the underlying fund Prospectus and/or the Investment Policy Statement (IPS) for the complete objective and strategy of the underlying fund.

Objective: The objective of the Manulife Canadian Equity Class fund is to seek long-term capital appreciation by investing primarily in Canadian equity securities. The fund may seek to accomplish its objective by investing in securities of other mutual funds.

Strategy: This Fund will invest in units of the underlying mutual fund or a substantially similar fund.

Information specific to the Elite sales charge option

Elite

This section shows the information specific to the Elite sales charge option of this fund. When investing a minimum of \$1 million dollars you may qualify for Elite pricing which offers a lower management expense ratio than other sales charge options in the same product.

What you pay

- For the Elite front-end sales charge option, you pay up to 3.0% of the amount you invest.
- These are separate fees in addition to the MER.

Guarantee option	Minimum investment (\$)	MER (%)	Management fee (%)	Net asset value per unit (\$)	Units outstanding
75 Series	1,000,000	2.01	1.76	15.9500	10

For more information

This summary may not contain all the information you need. Please read the Information Folder and Contract or you may contact us at:

Manulife

500 King Street North, Waterloo ON N2J4C6 www.manulifeim.ca Canada, Outside of Quebec 1-888-790-4387 Quebec & French Business 1-800-355-6776



Manulife Canadian Investment Class GIF Select Quick Facts

Date Fund Available: July 2008Underlying Fund Manager: Manulife Investment Management LimitedTotal Fund Value: \$72,838,257Date Fund Created: July 2008Total Units Outstanding: 2,794,898Portfolio Turnover Rate: 2.84%

Guarantee option	Minimum investment (\$)	MER (%)	Management fee (%)	Net asset value per unit (\$)	Units outstanding
75 Series	2,500	2.94	2.21	26.5637	48,057

The GIF Select (original) contract is no longer available for new sales effective October 5, 2009, unless it is a sale resulting from a transfer from an existing GIF Select (original) contract. For information on the Flite sales charge option, refer to page 3.

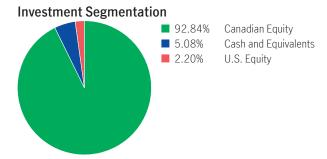
What does the fund invest in?

This segregated fund has a "fund-of-fund" structure and invests into the Manulife Canadian Investment Class. The underlying corporate class mutual fund holds primarily Canadian equities.

Top 10 investments (of the underlying fund)

Royal Bank of Canada	5.16%
Canadian Natural Resources Ltd.	4.49%
Toronto-Dominion Bank Com New	4.46%
Alimentation Couche-Tard Inc.	3.87%
Canadian Pacific Kansas City Limited	3.58%
CGI Inc. CI A Sub Vtg	3.46%
Bank of Montreal	3.20%
Brookfield Corporation Vtg Shs Cl A	3.19%
AltaGas Ltd.	3.05%
Constellation Software Inc.	3.03%
Total	37.49%

Total investments: 49



Are there any guarantees?

This fund is being offered under an insurance contract. It comes with guarantees that may protect your investment if the markets go down. The MER includes a separate insurance fee that is charged for the guarantees. For details, please refer to the Information Folder and Contract.

How has the fund performed?

This section tells you how the fund has performed over the past 10 years for a contractholder who has chosen 75 Series. Returns are after the MER has been deducted.

It's important to note that this doesn't tell you how the fund will perform in the future.

Also, your actual return will depend on the guarantee option and sales charge option you choose and on your personal tax situation.

Average return

A person who invested \$1,000 in the fund and chose the 75 Series 10 years ago has \$1,775.30 on December 31, 2023. This works out to an average of 5.91% per year

Year-by-year returns Any values close to zero may not be visible.

This chart shows how the fund has performed in each of the past 10 years for a contractholder who chose the 75 Series. In the last 10 years the fund was up in value 7 years and down in value 3 years.



For illustration purposes only. Actual segregated fund performance could be expected to vary and will depend on the guarantee option you choose.

How risky is it?

The value of your investments can go down. Please see the Information Folder for further details.



Who is this fund for?

This fund may be right for a person seeking the potential for growth and who is comfortable with the ups and downs of the equity market.

The following tables show the fees and expenses you could pay to invest in or sell units of the fund, and will depend on the guarantee option and sales charge option you choose. The ongoing fees and expenses are different for each guarantee option.

1. Sales Charges

Sales charge option	What you pay		How it works
Front End Sales Charge	Up to 5.0% of the amount you invest		You and your advisor decide on the rate The initial sales charge is deducted from the amount you invest. It is paid as a commission
Deferred Sales Charge (DSC) *	If you sell within: 1 year of buying 2 years of buying 3 years of buying 4 years of buying 5 years of buying 6 years of buying 7 years of buying After 7 years	% 5.50 5.00 5.00 4.00 4.00 3.00 2.00 0.00	The sales charge is deducted from the amount you sell You can sell up to 10% (20% for RRIF tax types) of your units each year without paying a sales charge You can switch to units of other funds within the same guarantee option and sales charge option without paying any sales charge. The sales charge schedule will be based on the date you invest in your first fund Any sales charge you pay goes to Manulife
Low Load Sales Charge *	If you sell within: 1 year of buying 2 years of buying 3 years of buying After 3 years	% 2.50 2.00 1.50 0.00	

^{*} Deferred and Low Load sales charge options no longer allow new deposits, subsequent deposits, new or existing PACs or switches in from other sales charge options. Switches within the same sales charge option are permitted. Existing investments in these sales charge options will remain invested and the existing sales charge schedule will apply to any withdrawals.

2. Ongoing Fund Expenses

The management expense ratio (MER) includes the management fee and operating expenses of the fund and, if applicable, any underlying fund(s). The MER includes the insurance cost for the guarantee. You don't pay these expenses directly. MERs and guarantee fees affect you because they reduce the return you get on your investment. For details about how the guarantees work, see your Information Folder and Contract.

Guarantee option	MER (Annual rate as a % of	Management fee	Fund fee
	the fund value)	(%)	rate (%)
75 Series	2.94	2.21	_

Trailing commission

Manulife pays a trailing commission of up to 1.00% of the value of your investments each year for as long as you own the fund. It is for the services and advice your advisor provides to you. The trailing commission is paid out of the management fee. You don't pay these expenses directly. The rate depends on the sales charge option you choose.

3. Other Fees

Trading Fees apply to all guarantee options and sales charge options and are paid to Manulife.

Fee	What you pay
Frequent Trading Fee	2% of the value of units you trade for switches exceeding 5 per year.
Early Withdrawal Fee 2% of the value of units you sell or transfer within 90 days of buying them.	

What if I change my mind?

You can change your mind about your investment in a fund within two business days of the earlier of the date you received confirmation or five business days after it is mailed. You can also change your mind about subsequent transactions you make under the contract within two business days of the earlier of the date you received confirmation or five business days after it is mailed. In this case, the right to cancel only applies to the new transaction.

Unless otherwise noted, the investment objective of the underlying fund is the same or substantially similar as the segregated fund objective. Refer to the underlying fund Prospectus and/or the Investment Policy Statement (IPS) for the complete objective and strategy of the underlying fund.

Objective: This Canadian Equity Fund aims to obtain long-term capital growth. The Fund seeks to provide above average long-term returns by investing in large-cap securities of Canadian companies. Treasury bills or short-term investments, not exceeding three years to maturity, may also be used from time to time.

Strategy: This Fund will invest in units of the underlying mutual fund or a substantially similar fund.

Information specific to the Elite sales charge option

Elite

This section shows the information specific to the Elite sales charge option of this fund. When investing a minimum of \$1 million dollars you may qualify for Elite pricing which offers a lower management expense ratio than other sales charge options in the same product.

What you pay

- For the Elite front-end sales charge option, you pay up to 3.0% of the amount you invest.
- These are separate fees in addition to the MER.

Guarantee option	Minimum investment (\$)	MER (%)	Management fee (%)	Net asset value per unit (\$)	Units outstanding
75 Series	1,000,000	2.16	1.50	30.4290	10

For more information

This summary may not contain all the information you need. Please read the Information Folder and Contract or you may contact us at:

Manulife

500 King Street North, Waterloo ON N2J4C6 www.manulifeim.ca Canada, Outside of Quebec 1-888-790-4387 Quebec & French Business 1-800-355-6776



Manulife CI Canadian Income & Growth GIF Select Quick Facts

Date Fund Available: October 2006Underlying Fund Manager: Cl Investments Inc.Total Fund Value: \$385,001,610Date Fund Created: October 2006Total Units Outstanding: 18,159,828Portfolio Turnover Rate: 8.37%

Guarantee option	Minimum investment (\$)	MER (%)	Management fee (%)	Net asset value per unit (\$)	Units outstanding
75 Series	2,500	2.80	2.25	21.6922	477,591
IncomePlus	25,000	2.80	2.25	21.6922	7,482,475

The GIF Select (original) contract is no longer available for new sales effective October 5, 2009, unless it is a sale resulting from a transfer from an existing GIF Select (original) contract. For information on the Elite sales charge option, refer to page 3.

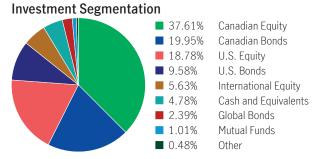
What does the fund invest in?

This segregated fund has a "fund-of-fund" structure and invests into the CI Canadian Income & Growth Fund. The underlying mutual fund trust holds primarily Canadian equities and Canadian fixed income investments.

Top 10 investments (of the underlying fund)

	, ,
Manulife Financial Corporation	2.79%
Fairfax Financial Holdings Ltd. Sub Vtg	2.18%
Canadian Natural Resources Ltd.	2.17%
Bank of Montreal	2.02%
Microsoft Corp.	1.72%
Wheaton Precious Metals Corp.	1.63%
Advanced Micro Devices Inc.	1.61%
Enbridge Inc.	1.61%
BANK OF NOVA SCOTIA/THE	1.49%
Cenovus Energy Inc.	1.39%
Total	18.62%

Total investments: 686



Are there any guarantees?

This fund is being offered under an insurance contract. It comes with guarantees that may protect your investment if the markets go down. The MER includes a separate insurance fee that is charged for the guarantees. For details, please refer to the Information Folder and Contract.

How has the fund performed?

This section tells you how the fund has performed over the past 10 years for a contractholder who has chosen 75 Series. Returns are after the MER has been deducted.

It's important to note that this doesn't tell you how the fund will perform in the future. Also, your actual return will depend on the guarantee option and sales charge option you choose and on your personal tax situation.

Average return

A person who invested \$1,000 in the fund and chose the 75 Series 10 years ago has \$1,563.78 on December 31, 2023. This works out to an average of 4.57% per year.

Year-by-year returns Any values close to zero may not be visible.

This chart shows how the fund has performed in each of the past 10 years for a contractholder who chose the 75 Series. In the last 10 years the fund was up in value 7 years and down in value 3 years.



For illustration purposes only. Actual segregated fund performance could be expected to vary and will depend on the guarantee option you choose.

How risky is it?

The value of your investments can go down. Please see the Information Folder for further details.



Who is this fund for?

This fund may be right for a person seeking a balance of growth and interest income and who is comfortable with the ups and downs of the equity and bond markets.

The following tables show the fees and expenses you could pay to invest in or sell units of the fund, and will depend on the guarantee option and sales charge option you choose. The ongoing fees and expenses are different for each guarantee option.

1. Sales Charges

Sales charge option	What you pay		How it works
Front End Sales Charge	Up to 5.0% of the amount you invest		You and your advisor decide on the rate The initial sales charge is deducted from the amount you invest. It is paid as a commission
Deferred Sales Charge (DSC) *	If you sell within: 1 year of buying 2 years of buying 3 years of buying 4 years of buying 5 years of buying 6 years of buying 7 years of buying After 7 years	% 5.50 5.00 5.00 4.00 4.00 3.00 2.00 0.00	The sales charge is deducted from the amount you sell You can sell up to 10% (20% for RRIF tax types) of your units each year without paying a sales charge You can switch to units of other funds within the same guarantee option and sales charge option without paying any sales charge. The sales charge schedule will be based on the date you invest in your first fund Any sales charge you pay goes to Manulife
Low Load Sales Charge *	If you sell within: 1 year of buying 2 years of buying 3 years of buying After 3 years	% 2.50 2.00 1.50 0.00	

^{*} Deferred and Low Load sales charge options no longer allow new deposits, subsequent deposits, new or existing PACs or switches in from other sales charge options. Switches within the same sales charge option are permitted. Existing investments in these sales charge options will remain invested and the existing sales charge schedule will apply to any withdrawals.

2. Ongoing Fund Expenses

The management expense ratio (MER) includes the management fee and operating expenses of the fund and, if applicable, any underlying fund(s). The MER includes the insurance cost for the guarantee. You don't pay these expenses directly. Additional fees will apply to the IncomePlus guarantee option and are paid out of the contract each year. The fund fee rate for this fund is a Level 5. MERs and guarantee fees affect you because they reduce the return you get on your investment. For details about how the guarantees work, see your Information Folder and Contract.

Guarantee option	MER (Annual rate as a % of the fund value)	Management fee (%)	Fund fee rate (%)
75 Series	2.80	2.25	_
IncomePlus	2.80	2.25	1.25

Trailing commission

Manulife pays a trailing commission of up to 1.00% of the value of your investments each year for as long as you own the fund. It is for the services and advice your advisor provides to you. The trailing commission is paid out of the management fee. You don't pay these expenses directly. The rate depends on the sales charge option you choose.

3. Other Fees

Trading Fees apply to all guarantee options and sales charge options and are paid to Manulife.

Fee	What you pay		
Frequent Trading Fee 2% of the value of units you trade for switches exceeding 5 per year.			
Early Withdrawal Fee 2% of the value of units you sell or transfer within 90 days of buying them.			

What if I change my mind?

You can change your mind about your investment in a fund within two business days of the earlier of the date you received confirmation or five business days after it is mailed. You can also change your mind about subsequent transactions you make under the contract within two business days of the earlier of the date you received confirmation or five business days after it is mailed. In this case, the right to cancel only applies to the new transaction.

Unless otherwise noted, the investment objective of the underlying fund is the same or substantially similar as the segregated fund objective. Refer to the underlying fund Prospectus and/or the Investment Policy Statement (IPS) for the complete objective and strategy of the underlying fund.

Objective: The fund seeks to provide a steady flow of current income while preserving capital by investing in a diversified portfolio of securities composed mainly of equity, equity-related and fixed income securities of Canadian issuers. The fund may also invest in foreign securities.

Strategy: This Fund will invest in units of the underlying mutual fund or a substantially similar fund.

Information specific to the Elite sales charge option

Elite

This section shows the information specific to the Elite sales charge option of this fund. When investing a minimum of \$1 million dollars you may qualify for Elite pricing which offers a lower management expense ratio than other sales charge options in the same product.

What you pay

- For the Elite front-end sales charge option, you pay up to 3.0% of the amount you invest.
- These are separate fees in addition to the MER.

Guarantee option	Minimum investment (\$)	MER (%)	Management fee (%)	Net asset value per unit (\$)	Units outstanding
75 Series	1,000,000	2.11	1.74	22.7770	10
IncomePlus	1,000,000	2.11	1.74	22.7770	161,621

For more information

This summary may not contain all the information you need. Please read the Information Folder and Contract or you may contact us at:

Manulife

500 King Street North, Waterloo ON N2J4C6 www.manulifeim.ca Canada, Outside of Quebec 1-888-790-4387

Quebec & French Business 1-800-355-6776



Manulife CI Canadian Asset Allocation GIF Select Quick Facts

Date Fund Available: October 2012Underlying Fund Manager: Cl Investments Inc.Total Fund Value: \$19,621,533Date Fund Created: October 2012Total Units Outstanding: 1,293,188Portfolio Turnover Rate: 4.19%

Guarantee option	Minimum investment (\$)	MER (%)	Management fee (%)	Net asset value per unit (\$)	Units outstanding
75 Series	2,500	2.87	1.89	15.7940	47,412

The GIF Select (original) contract is no longer available for new sales effective October 5, 2009, unless it is a sale resulting from a transfer from an existing GIF Select (original) contract. For information on the Flite sales charge option, refer to page 3.

What does the fund invest in?

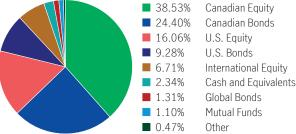
This segregated fund has a "fund-of-fund" structure and invests into the CI Canadian Asset Allocation Corporate Class Fund. The underlying corporate class mutual fund holds primarily Canadian equities and Canadian fixed income investments.

Top 10 investments (of the underlying fund)

, , , , , , , , , , , , , , , , , , , ,	
United States Treasury Note, 1.88%, 2/15/2041	2.61%
United States Treasury Note, 3.63%, 2/15/2053	2.40%
United States Treasury Note, 2.88%, 5/15/2052	2.04%
Constellation Software Inc. (FRN), 13.3%, 3/31/2040	1.74%
Bank of Nova Scotia (The), 3.7%, 7/27/2081	1.66%
Gov. of Canada, 1.5%, 12/1/2031	1.55%
United States Treasury Note, 4.13%, 8/15/2053	1.55%
Brookfield Corporation Vtg Shs Cl A	1.41%
Constellation Software Inc.	1.26%
Royal Bank of Canada	1.23%
Total	17.46%

Total investments: 210





Are there any guarantees?

This fund is being offered under an insurance contract. It comes with guarantees that may protect your investment if the markets go down. The MER includes a separate insurance fee that is charged for the guarantees. For details, please refer to the Information Folder and Contract.

How has the fund performed?

This section tells you how the fund has performed over the past 10 years for a contractholder who has chosen 75 Series. Returns are after the MER has been deducted.

It's important to note that this doesn't tell you how the fund will perform in the future.

Also, your actual return will depend on the guarantee option and sales charge option you choose and on your personal tax situation.

Average return

A person who invested \$1,000 in the fund and chose the 75 Series 10 years ago has \$1,342.51 on December 31, 2023. This works out to an average of 2.99% per year

Year-by-year returns Any values close to zero may not be visible.

This chart shows how the fund has performed in each of the past 10 years for a contractholder who chose the 75 Series. In the last 10 years the fund was up in value 8 years and down in value 2 years.



For illustration purposes only. Actual segregated fund performance could be expected to vary and will depend on the guarantee option you choose.

How risky is it?

The value of your investments can go down. Please see the Information Folder for further details.



Who is this fund for?

This fund may be right for a person seeking a balance of growth and interest income and who is comfortable with the ups and downs of the equity and bond markets.

The following tables show the fees and expenses you could pay to invest in or sell units of the fund, and will depend on the guarantee option and sales charge option you choose. The ongoing fees and expenses are different for each guarantee option.

1. Sales Charges

Sales charge option	What you pay		How it works
Front End Sales Charge	Up to 5.0% of the amount you invest		You and your advisor decide on the rate The initial sales charge is deducted from the amount you invest. It is paid as a commission
Deferred Sales Charge (DSC) *	If you sell within: 1 year of buying 2 years of buying 3 years of buying 4 years of buying 5 years of buying 6 years of buying 7 years of buying After 7 years	% 5.50 5.00 5.00 4.00 4.00 3.00 2.00 0.00	The sales charge is deducted from the amount you sell You can sell up to 10% (20% for RRIF tax types) of your units each year without paying a sales charge You can switch to units of other funds within the same guarantee option and sales charge option without paying any sales charge. The sales charge schedule will be based on the date you invest in your first fund Any sales charge you pay goes to Manulife
Low Load Sales Charge *	If you sell within: 1 year of buying 2 years of buying 3 years of buying After 3 years	% 2.50 2.00 1.50 0.00	

^{*} **Deferred** and **Low Load** sales charge options no longer allow new deposits, subsequent deposits, new or existing PACs or switches in from other sales charge options. Switches within the same sales charge option are permitted. Existing investments in these sales charge options will remain invested and the existing sales charge schedule will apply to any withdrawals.

2. Ongoing Fund Expenses

The management expense ratio (MER) includes the management fee and operating expenses of the fund and, if applicable, any underlying fund(s). The MER includes the insurance cost for the guarantee. You don't pay these expenses directly. MERs and guarantee fees affect you because they reduce the return you get on your investment. For details about how the guarantees work, see your Information Folder and Contract.

Guarantee option	MER (Annual rate as a % of	Management fee	Fund fee
	the fund value)	(%)	rate (%)
75 Series	2.87	1.89	_

Trailing commission

Manulife pays a trailing commission of up to 1.00% of the value of your investments each year for as long as you own the fund. It is for the services and advice your advisor provides to you. The trailing commission is paid out of the management fee. You don't pay these expenses directly. The rate depends on the sales charge option you choose.

3. Other Fees

Trading Fees apply to all guarantee options and sales charge options and are paid to Manulife.

Fee	What you pay		
Frequent Trading Fee	2% of the value of units you trade for switches exceeding 5 per year.		
Early Withdrawal Fee	2% of the value of units you sell or transfer within 90 days of buying them.		

What if I change my mind?

You can change your mind about your investment in a fund within two business days of the earlier of the date you received confirmation or five business days after it is mailed. You can also change your mind about subsequent transactions you make under the contract within two business days of the earlier of the date you received confirmation or five business days after it is mailed. In this case, the right to cancel only applies to the new transaction.

Unless otherwise noted, the investment objective of the underlying fund is the same or substantially similar as the segregated fund objective. Refer to the underlying fund Prospectus and/or the Investment Policy Statement (IPS) for the complete objective and strategy of the underlying fund.

Objective: This fund's objective is to achieve a superior total investment return by investing, directly or indirectly, in a combination of primarily Canadian equity and fixed income securities. Indirect investments may include convertible securities, derivatives, equity-related securities and securities of other mutual funds.

Strategy: This Fund will invest in units of the underlying mutual fund or a substantially similar fund.

Information specific to the Elite sales charge option

Elite

This section shows the information specific to the Elite sales charge option of this fund. When investing a minimum of \$1 million dollars you may qualify for Elite pricing which offers a lower management expense ratio than other sales charge options in the same product.

What you pay

- For the Elite front-end sales charge option, you pay up to 3.0% of the amount you invest.
- These are separate fees in addition to the MER.

Guarantee option	Minimum investment (\$)	MER (%)	Management fee (%)	Net asset value per unit (\$)	Units outstanding
75 Series	1,000,000	2.20	1.27	16.9950	10

For more information

This summary may not contain all the information you need. Please read the Information Folder and Contract or you may contact us at:

Manulife

500 King Street North, Waterloo ON N2J4C6 www.manulifeim.ca Canada, Outside of Quebec 1-888-790-4387 Quebec & French Business 1-800-355-6776



Manulife CI Canadian Investment GIF Select Quick Facts

Date Fund Available: July 2008Underlying Fund Manager: Cl Investments Inc.Total Fund Value: \$47,746,723Date Fund Created: January 1998Total Units Outstanding: 2,093,164Portfolio Turnover Rate: 0.99%

Guarantee option	Minimum investment (\$)	MER (%)	Management fee (%)	Net asset value per unit (\$)	Units outstanding
75 Series	2,500	3.07	2.24	14.6296	75,319

The GIF Select (original) contract is no longer available for new sales effective October 5, 2009, unless it is a sale resulting from a transfer from an existing GIF Select (original) contract. For information on the Flite sales charge option, refer to page 3.

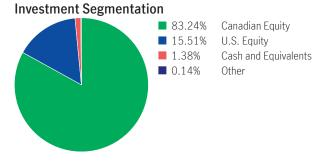
What does the fund invest in?

This segregated fund has a "fund-of-fund" structure and invests into the CI Canadian Investment Fund. The underlying mutual fund trust holds primarily Canadian and U.S. equities.

Top 10 investments (of the underlying fund)

. ,	
Royal Bank of Canada	7.19%
Toronto-Dominion Bank Com New	6.56%
Constellation Software Inc.	4.46%
Amazon.com Inc.	4.10%
Bank of Montreal	4.08%
Intact Financial Corporation	4.03%
Cenovus Energy Inc.	3.99%
Canadian Natural Resources Ltd.	3.94%
Agnico-Eagle Mines Ltd.	3.78%
S&P Global Inc.	3.57%
Total	45.71%

Total investments: 39



Are there any guarantees?

This fund is being offered under an insurance contract. It comes with guarantees that may protect your investment if the markets go down. The MER includes a separate insurance fee that is charged for the guarantees. For details, please refer to the Information Folder and Contract.

How has the fund performed?

This section tells you how the fund has performed over the past 10 years for a contractholder who has chosen 75 Series. Returns are after the MER has been deducted.

It's important to note that this doesn't tell you how the fund will perform in the future.

Also, your actual return will depend on the guarantee option and sales charge option you choose and on your personal tax situation.

Average return

A person who invested \$1,000 in the fund and chose the 75 Series 10 years ago has \$1,270.09 on December 31, 2023. This works out to an average of 2.42% per year

Year-by-year returns Any values close to zero may not be visible.

This chart shows how the fund has performed in each of the past 10 years for a contractholder who chose the 75 Series. In the last 10 years the fund was up in value 6 years and down in value 4 years.



For illustration purposes only. Actual segregated fund performance could be expected to vary and will depend on the guarantee option you choose.

How risky is it?

The value of your investments can go down. Please see the Information Folder for further details.



Who is this fund for?

This fund may be right for a person seeking the potential for growth and who is comfortable with the ups and downs of the equity market.

The following tables show the fees and expenses you could pay to invest in or sell units of the fund, and will depend on the guarantee option and sales charge option you choose. The ongoing fees and expenses are different for each guarantee option.

1. Sales Charges

Sales charge option	What you pay		How it works
Front End Sales Charge	Up to 5.0% of the amount you invest		You and your advisor decide on the rate The initial sales charge is deducted from the amount you invest. It is paid as a commission
Deferred Sales Charge (DSC) *	If you sell within: 1 year of buying 2 years of buying 3 years of buying 4 years of buying 5 years of buying 6 years of buying 7 years of buying After 7 years	% 5.50 5.00 5.00 4.00 4.00 3.00 2.00 0.00	The sales charge is deducted from the amount you sell You can sell up to 10% (20% for RRIF tax types) of your units each year without paying a sales charge You can switch to units of other funds within the same guarantee option and sales charge option without paying any sales charge. The sales charge schedule will be based on the date you invest in your first fund Any sales charge you pay goes to Manulife
Low Load Sales Charge *	If you sell within: 1 year of buying 2 years of buying 3 years of buying After 3 years	% 2.50 2.00 1.50 0.00	

^{*} **Deferred** and **Low Load** sales charge options no longer allow new deposits, subsequent deposits, new or existing PACs or switches in from other sales charge options. Switches within the same sales charge option are permitted. Existing investments in these sales charge options will remain invested and the existing sales charge schedule will apply to any withdrawals.

2. Ongoing Fund Expenses

The management expense ratio (MER) includes the management fee and operating expenses of the fund and, if applicable, any underlying fund(s). The MER includes the insurance cost for the guarantee. You don't pay these expenses directly. MERs and guarantee fees affect you because they reduce the return you get on your investment. For details about how the guarantees work, see your Information Folder and Contract.

Guarantee option	MER (Annual rate as a % of	Management fee	Fund fee
	the fund value)	(%)	rate (%)
75 Series	3.07	2.24	_

Trailing commission

Manulife pays a trailing commission of up to 1.00% of the value of your investments each year for as long as you own the fund. It is for the services and advice your advisor provides to you. The trailing commission is paid out of the management fee. You don't pay these expenses directly. The rate depends on the sales charge option you choose.

3. Other Fees

Trading Fees apply to all guarantee options and sales charge options and are paid to Manulife.

Fee	What you pay		
Frequent Trading Fee	2% of the value of units you trade for switches exceeding 5 per year.		
Early Withdrawal Fee	2% of the value of units you sell or transfer within 90 days of buying them.		

What if I change my mind?

You can change your mind about your investment in a fund within two business days of the earlier of the date you received confirmation or five business days after it is mailed. You can also change your mind about subsequent transactions you make under the contract within two business days of the earlier of the date you received confirmation or five business days after it is mailed. In this case, the right to cancel only applies to the new transaction.

Unless otherwise noted, the investment objective of the underlying fund is the same or substantially similar as the segregated fund objective. Refer to the underlying fund Prospectus and/or the Investment Policy Statement (IPS) for the complete objective and strategy of the underlying fund.

Objective: This fund's objective is to obtain maximum long-term capital growth. It invests primarily in equity and equity-related securities of high-quality, large and mid-capitalization Canadian companies that the portfolio advisor believes have good potential for future growth.

Strategy: This Fund will invest in units of the underlying mutual fund or a substantially similar fund.

Information specific to the Elite sales charge option

Elite

This section shows the information specific to the Elite sales charge option of this fund. When investing a minimum of \$1 million dollars you may qualify for Elite pricing which offers a lower management expense ratio than other sales charge options in the same product.

What you pay

- For the Elite front-end sales charge option, you pay up to 3.0% of the amount you invest.
- These are separate fees in addition to the MER.

Guarantee option	Minimum investment (\$)	MER (%)	Management fee (%)	Net asset value per unit (\$)	Units outstanding
75 Series	1,000,000	2.47	1.62	16.4575	11

For more information

This summary may not contain all the information you need. Please read the Information Folder and Contract or you may contact us at:

Manulife

500 King Street North, Waterloo ON N2J4C6 www.manulifeim.ca Canada, Outside of Quebec 1-888-790-4387 Quebec & French Business 1-800-355-6776



Manulife CIBC Monthly Income GIF Select Quick Facts

Date Fund Available: July 2008Underlying Fund Manager: CIBC Global Asset Management Inc.Total Fund Value: \$42,499,414Date Fund Created: June 2008Total Units Outstanding: 2,764,476Portfolio Turnover Rate: 6.93%

Guarantee option	Minimum investment (\$)	MER (%)	Management fee (%)	Net asset value per unit (\$)	Units outstanding
75 Series	2,500	2.86	1.89	14.8970	45,371
IncomePlus	25,000	2.86	1.89	14.8970	705,454

The GIF Select (original) contract is no longer available for new sales effective October 5, 2009, unless it is a sale resulting from a transfer from an existing GIF Select (original) contract. For information on the Elite sales charge option, refer to page 3.

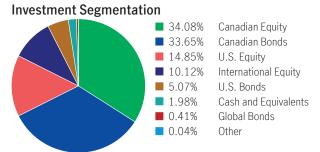
What does the fund invest in?

This segregated fund has a "fund-of-fund" structure and invests into the CIBC Monthly Income Fund. The underlying mutual fund trust holds primarily Canadian equities and Canadian fixed income investments.

Top 10 investments (of the underlying fund)

Royal Bank of Canada	3.01%
Toronto-Dominion Bank Com New	2.59%
Enbridge Inc.	1.86%
Bank of Montreal	1.74%
Canadian National Railwaypany	1.69%
Canadian Natural Resources Ltd.	1.50%
Province of Ontario, 3.6%, 3/8/2028	1.48%
Canadian Pacific Kansas City Limited	1.46%
Brookfield Corporation Vtg Shs Cl A	1.36%
Canadian Imperial Bank ofmerce	1.28%
Total	17.97%

Total investments: 683



Are there any guarantees?

This fund is being offered under an insurance contract. It comes with guarantees that may protect your investment if the markets go down. The MER includes a separate insurance fee that is charged for the guarantees. For details, please refer to the Information Folder and Contract.

How has the fund performed?

This section tells you how the fund has performed over the past 10 years for a contractholder who has chosen 75 Series. Returns are after the MER has been deducted.

It's important to note that this doesn't tell you how the fund will perform in the future. Also, your actual return will depend on the guarantee option and sales charge option you choose and on your personal tax situation.

Average return

A person who invested \$1,000 in the fund and chose the 75 Series 10 years ago has \$1,326.30 on December 31, 2023. This works out to an average of 2.86% per year.

Year-by-year returns Any values close to zero may not be visible.

This chart shows how the fund has performed in each of the past 10 years for a contractholder who chose the 75 Series. In the last 10 years the fund was up in value 7 years and down in value 3 years.



For illustration purposes only. Actual segregated fund performance could be expected to vary and will depend on the guarantee option you choose.

How risky is it?

The value of your investments can go down. Please see the Information Folder for further details.



Who is this fund for?

This fund may be right for a person seeking a balance of growth and interest income and who is comfortable with the ups and downs of the equity and bond markets.

The following tables show the fees and expenses you could pay to invest in or sell units of the fund, and will depend on the guarantee option and sales charge option you choose. The ongoing fees and expenses are different for each guarantee option.

1. Sales Charges

Sales charge option	What you pay		How it works
Front End Sales Charge	Up to 5.0% of the amount you invest		You and your advisor decide on the rate The initial sales charge is deducted from the amount you invest. It is paid as a commission
Deferred Sales Charge (DSC) *	If you sell within: 1 year of buying 2 years of buying 3 years of buying 4 years of buying 5 years of buying 6 years of buying 7 years of buying After 7 years	% 5.50 5.00 5.00 4.00 4.00 3.00 2.00 0.00	The sales charge is deducted from the amount you sell You can sell up to 10% (20% for RRIF tax types) of your units each year without paying a sales charge You can switch to units of other funds within the same guarantee option and sales charge option without paying any sales charge. The sales charge schedule will be based on the date you invest in your first fund Any sales charge you pay goes to Manulife
Low Load Sales Charge *	If you sell within: 1 year of buying 2 years of buying 3 years of buying After 3 years	% 2.50 2.00 1.50 0.00	

^{*} Deferred and Low Load sales charge options no longer allow new deposits, subsequent deposits, new or existing PACs or switches in from other sales charge options. Switches within the same sales charge option are permitted. Existing investments in these sales charge options will remain invested and the existing sales charge schedule will apply to any withdrawals.

2. Ongoing Fund Expenses

The management expense ratio (MER) includes the management fee and operating expenses of the fund and, if applicable, any underlying fund(s). The MER includes the insurance cost for the guarantee. You don't pay these expenses directly. Additional fees will apply to the IncomePlus guarantee option and are paid out of the contract each year. The fund fee rate for this fund is a Level 4. MERs and guarantee fees affect you because they reduce the return you get on your investment. For details about how the guarantees work, see your Information Folder and Contract.

Guarantee option	MER (Annual rate as a % of the fund value)	Management fee (%)	Fund fee rate (%)
75 Series	2.86	1.89	_
IncomePlus	2.86	1.89	1.15

Trailing commission

Manulife pays a trailing commission of up to 1.00% of the value of your investments each year for as long as you own the fund. It is for the services and advice your advisor provides to you. The trailing commission is paid out of the management fee. You don't pay these expenses directly. The rate depends on the sales charge option you choose.

3. Other Fees

Trading Fees apply to all guarantee options and sales charge options and are paid to Manulife.

Fee	What you pay		
Frequent Trading Fee	ding Fee 2% of the value of units you trade for switches exceeding 5 per year.		
Early Withdrawal Fee	2% of the value of units you sell or transfer within 90 days of buying them.		

What if I change my mind?

You can change your mind about your investment in a fund within two business days of the earlier of the date you received confirmation or five business days after it is mailed. You can also change your mind about subsequent transactions you make under the contract within two business days of the earlier of the date you received confirmation or five business days after it is mailed. In this case, the right to cancel only applies to the new transaction.

Unless otherwise noted, the investment objective of the underlying fund is the same or substantially similar as the segregated fund objective. Refer to the underlying fund Prospectus and/or the Investment Policy Statement (IPS) for the complete objective and strategy of the underlying fund.

Objective: The fund seeks to provide a reasonably consistent level of monthly income while attempting to preserve capital by investing primarily in a diversified portfolio of debt and equity instruments.

Strategy: This Fund will invest in units of the underlying mutual fund or a substantially similar fund.

Information specific to the Elite sales charge option

Elite

This section shows the information specific to the Elite sales charge option of this fund. When investing a minimum of \$1 million dollars you may qualify for Elite pricing which offers a lower management expense ratio than other sales charge options in the same product.

What you pay

- For the Elite front-end sales charge option, you pay up to 3.0% of the amount you invest.
- These are separate fees in addition to the MER.

Guarantee option	Minimum investment (\$)	MER (%)	Management fee (%)	Net asset value per unit (\$)	Units outstanding
75 Series	1,000,000	2.22	1.27	16.5239	10
IncomePlus	1,000,000	2.22	1.27	16.5239	3,112

For more information

This summary may not contain all the information you need. Please read the Information Folder and Contract or you may contact us at:

Manulife

500 King Street North, Waterloo ON N2J4C6 www.manulifeim.ca Canada, Outside of Quebec 1-888-790-4387

Quebec & French Business 1-800-355-6776



Manulife Conservative Portfolio GIF Select Quick Facts

Date Fund Available: May 2017Underlying Fund Manager: Manulife Investment Management LimitedTotal Fund Value: \$381,853,745Date Fund Created: May 2017Total Units Outstanding: 33,539,380Portfolio Turnover Rate: 14.20%

Guarantee option	Minimum investment (\$)	MER (%)	Management fee (%)	Net asset value per unit (\$)	Units outstanding
75 Series	2,500	2.24	1.94	11.2602	179,537

The GIF Select (original) contract is no longer available for new sales effective October 5, 2009, unless it is a sale resulting from a transfer from an existing GIF Select (original) contract. For information on the Flite sales charge option, refer to page 3.

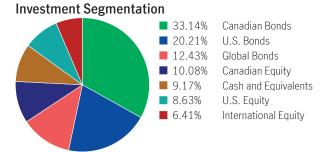
What does the fund invest in?

This segregated fund has a "fund-of-fund" structure and invests into the Manulife Conservative Portfolio. The underlying mutual fund trust holds primarily domestic and global equity securities and/or domestic and global fixed income securities.

Top 10 investments (of the underlying fund)

Manulife Bond Fund	24.60%
Manulife Strategic Income Fund	16.24%
Manulife Global Unconstrained Bond Fund	9.04%
MIM Emerging Markets Corporate Debt Pooled Fund	5.26%
Manulife Corporate Bond Fund	4.97%
iShares 1-5 Year Laddered Corporate Bond Index ETF	3.98%
Manulife Global Dividend Fund	3.97%
Manulife Global Equity Class	3.97%
Manulife Global Listed Infrastructure Fund	3.53%
Vanguard Canadian Aggregate Bond Index ETF	3.51%
Total	79.07%

Total investments: 23



Are there any guarantees?

This fund is being offered under an insurance contract. It comes with guarantees that may protect your investment if the markets go down. The MER includes a separate insurance fee that is charged for the guarantees. For details, please refer to the Information Folder and Contract.

How has the fund performed?

This section tells you how the fund has performed over the past 6 years for a contractholder who has chosen 75 Series. Returns are after the MER has been deducted.

It's important to note that this doesn't tell you how the fund will perform in the future.

Also, your actual return will depend on the guarantee option and sales charge option you choose and on your personal tax situation.

Average return

A person who invested \$1,000 in the fund and chose the 75 Series on May 19, 2017 has \$1,126.13 on December 31, 2023. This works out to an average of 1.81% per year.

Year-by-year returns Any values close to zero may not be visible.

This chart shows how the fund has performed in each of the past 6 years for a contractholder who chose the 75 Series. In the last 6 years the fund was up in value 4 years and down in value 2 years.



For illustration purposes only. Actual segregated fund performance could be expected to vary and will depend on the guarantee option you choose.

How risky is it?

The value of your investments can go down. Please see the Information Folder for further details.



Who is this fund for?

This fund may be right for people seeking capital preservation with a secondary emphasis on generating income and who prefer a low level of investment risk.

The following tables show the fees and expenses you could pay to invest in or sell units of the fund, and will depend on the guarantee option and sales charge option you choose. The ongoing fees and expenses are different for each guarantee option.

1. Sales Charges

Sales charge option	What you pay		How it works
Front End Sales Charge	Up to 5.0% of the amount you invest		You and your advisor decide on the rate The initial sales charge is deducted from the amount you invest. It is paid as a commission
Deferred Sales Charge (DSC) *	If you sell within: 1 year of buying 2 years of buying 3 years of buying 4 years of buying 5 years of buying 6 years of buying 7 years of buying After 7 years	% 5.50 5.00 5.00 4.00 4.00 3.00 2.00 0.00	The sales charge is deducted from the amount you sell You can sell up to 10% (20% for RRIF tax types) of your units each year without paying a sales charge You can switch to units of other funds within the same guarantee option and sales charge option without paying any sales charge. The sales charge schedule will be based on the date you invest in your first fund Any sales charge you pay goes to Manulife
Low Load Sales Charge *	If you sell within: 1 year of buying 2 years of buying 3 years of buying After 3 years	% 2.50 2.00 1.50 0.00	

^{*} **Deferred** and **Low Load** sales charge options no longer allow new deposits, subsequent deposits, new or existing PACs or switches in from other sales charge options. Switches within the same sales charge option are permitted. Existing investments in these sales charge options will remain invested and the existing sales charge schedule will apply to any withdrawals.

2. Ongoing Fund Expenses

The management expense ratio (MER) includes the management fee and operating expenses of the fund and, if applicable, any underlying fund(s). The MER includes the insurance cost for the guarantee. You don't pay these expenses directly. MERs and guarantee fees affect you because they reduce the return you get on your investment. For details about how the guarantees work, see your Information Folder and Contract.

Guarantee option	MER (Annual rate as a % of	Management fee	Fund fee
	the fund value)	(%)	rate (%)
75 Series	2.24	1.94	_

Trailing commission

Manulife pays a trailing commission of up to 1.00% of the value of your investments each year for as long as you own the fund. It is for the services and advice your advisor provides to you. The trailing commission is paid out of the management fee. You don't pay these expenses directly. The rate depends on the sales charge option you choose.

3. Other Fees

Trading Fees apply to all guarantee options and sales charge options and are paid to Manulife.

Fee	What you pay
Frequent Trading Fee	2% of the value of units you trade for switches exceeding 5 per year.
Early Withdrawal Fee	2% of the value of units you sell or transfer within 90 days of buying them.

What if I change my mind?

You can change your mind about your investment in a fund within two business days of the earlier of the date you received confirmation or five business days after it is mailed. You can also change your mind about subsequent transactions you make under the contract within two business days of the earlier of the date you received confirmation or five business days after it is mailed. In this case, the right to cancel only applies to the new transaction.

Unless otherwise noted, the investment objective of the underlying fund is the same or substantially similar as the segregated fund objective. Refer to the underlying fund Prospectus and/or the Investment Policy Statement (IPS) for the complete objective and strategy of the underlying fund.

Objective: This Fixed Income Portfolio seeks to primarily preserve capital with a secondary focus on income. The Portfolio seeks to accomplish its objective by primarily investing in securities of Underlying Funds and/or ETFs which invest in domestic and global fixed income securities and/or domestic and global equity securities.

Strategy: This Fund will invest in units of the underlying mutual fund or a substantially similar fund.

Information specific to the Elite sales charge option

Elite

This section shows the information specific to the Elite sales charge option of this fund. When investing a minimum of \$1 million dollars you may qualify for Elite pricing which offers a lower management expense ratio than other sales charge options in the same product.

What you pay

- For the Elite front-end sales charge option, you pay up to 3.0% of the amount you invest.
- These are separate fees in addition to the MER.

Guarantee option	Minimum investment (\$)	MER (%)	Management fee (%)	Net asset value per unit (\$)	Units outstanding
75 Series	1,000,000	1.55	1.42	11.9352	10

For more information

This summary may not contain all the information you need. Please read the Information Folder and Contract or you may contact us at:

Manulife

500 King Street North, Waterloo ON N2J4C6 www.manulifeim.ca Canada, Outside of Quebec 1-888-790-4387 Quebec & French Business 1-800-355-6776



Manulife Corporate Bond GIF Select Quick Facts

Date Fund Available: October 2006Underlying Fund Manager: Manulife Investment Management LimitedTotal Fund Value: \$77,361,202Date Fund Created: January 2005Total Units Outstanding: 4,688,727Portfolio Turnover Rate: 11.19%

Guarantee option	Minimum investment (\$)	MER (%)	Management fee (%)	Net asset value per unit (\$)	Units outstanding
75 Series	2,500	2.14	1.64	17.5272	189,278
IncomePlus	25,000	2.14	1.64	17.5272	1,544,562

The GIF Select (original) contract is no longer available for new sales effective October 5, 2009, unless it is a sale resulting from a transfer from an existing GIF Select (original) contract. For information on the Elite sales charge option, refer to page 3.

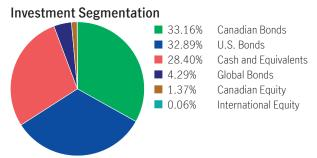
What does the fund invest in?

This segregated fund has a "fund-of-fund" structure and invests into the Manulife Corporate Bond Fund. The underlying mutual fund trust holds primarily Canadian and U.S. fixed income investments.

Top 10 investments (of the underlying fund)

2.61%
2.31%
2.27%
2.09%
1.38%
1.29%
1.26%
1.22%
1.16%
1.11%
16.70%

Total investments: 336



Are there any guarantees?

This fund is being offered under an insurance contract. It comes with guarantees that may protect your investment if the markets go down. The MER includes a separate insurance fee that is charged for the guarantees. For details, please refer to the Information Folder and Contract.

How has the fund performed?

This section tells you how the fund has performed over the past 10 years for a contractholder who has chosen 75 Series. Returns are after the MER has been deducted.

It's important to note that this doesn't tell you how the fund will perform in the future. Also, your actual return will depend on the guarantee option and sales charge option you choose and on your personal tax situation.

Average return

A person who invested \$1,000 in the fund and chose the 75 Series 10 years ago has \$1,212.75 on December 31, 2023. This works out to an average of 1.95% per year.

Year-by-year returns Any values close to zero may not be visible.

This chart shows how the fund has performed in each of the past 10 years for a contractholder who chose the 75 Series. In the last 10 years the fund was up in value 7 years and down in value 3 years.



For illustration purposes only. Actual segregated fund performance could be expected to vary and will depend on the guarantee option you choose.

How risky is it?

The value of your investments can go down. Please see the Information Folder for further details.



Who is this fund for?

This fund may be right for a person seeking interest income with an emphasis on capital preservation.

The following tables show the fees and expenses you could pay to invest in or sell units of the fund, and will depend on the guarantee option and sales charge option you choose. The ongoing fees and expenses are different for each guarantee option.

1. Sales Charges

Sales charge option	What you pay		How it works
Front End Sales Charge	Up to 5.0% of the amount you invest		You and your advisor decide on the rate The initial sales charge is deducted from the amount you invest. It is paid as a commission
Deferred Sales Charge (DSC) *	If you sell within: 1 year of buying 2 years of buying 3 years of buying 4 years of buying 5 years of buying 6 years of buying 7 years of buying After 7 years	% 5.50 5.00 5.00 4.00 4.00 3.00 2.00 0.00	The sales charge is deducted from the amount you sell You can sell up to 10% (20% for RRIF tax types) of your units each year without paying a sales charge You can switch to units of other funds within the same guarantee option and sales charge option without paying any sales charge. The sales charge schedule will be based on the date you invest in your first fund Any sales charge you pay goes to Manulife
Low Load Sales Charge *	If you sell within: 1 year of buying 2 years of buying 3 years of buying After 3 years	% 2.50 2.00 1.50 0.00	

^{*} **Deferred** and **Low Load** sales charge options no longer allow new deposits, subsequent deposits, new or existing PACs or switches in from other sales charge options. Switches within the same sales charge option are permitted. Existing investments in these sales charge options will remain invested and the existing sales charge schedule will apply to any withdrawals.

2. Ongoing Fund Expenses

The management expense ratio (MER) includes the management fee and operating expenses of the fund and, if applicable, any underlying fund(s). The MER includes the insurance cost for the guarantee. You don't pay these expenses directly. Additional fees will apply to the IncomePlus guarantee option and are paid out of the contract each year. The fund fee rate for this fund is a Level 1. MERs and guarantee fees affect you because they reduce the return you get on your investment. For details about how the guarantees work, see your Information Folder and Contract.

Guarantee option	MER (Annual rate as a % of the fund value)	Management fee (%)	Fund fee rate (%)
75 Series	2.14	1.64	_
IncomePlus	2.14	1.64	0.55

Trailing commission

Manulife pays a trailing commission of up to 0.50% of the value of your investments each year for as long as you own the fund. It is for the services and advice your advisor provides to you. The trailing commission is paid out of the management fee. You don't pay these expenses directly. The rate depends on the sales charge option you choose.

3. Other Fees

Trading Fees apply to all guarantee options and sales charge options and are paid to Manulife.

Fee	What you pay	
Frequent Trading Fee 2% of the value of units you trade for switches exceeding 5 per year.		
Early Withdrawal Fee 2% of the value of units you sell or transfer within 90 days of buying them.		

What if I change my mind?

You can change your mind about your investment in a fund within two business days of the earlier of the date you received confirmation or five business days after it is mailed. You can also change your mind about subsequent transactions you make under the contract within two business days of the earlier of the date you received confirmation or five business days after it is mailed. In this case, the right to cancel only applies to the new transaction.

Unless otherwise noted, the investment objective of the underlying fund is the same or substantially similar as the segregated fund objective. Refer to the underlying fund Prospectus and/or the Investment Policy Statement (IPS) for the complete objective and strategy of the underlying fund.

Objective: The Fund seeks to obtain long-term returns and a steady flow of income. The Fund invests primarily in a diversified portfolio of Canadian and U.S. investment grade corporate and high yield bonds.

Strategy: This Fund will invest in units of the underlying mutual fund or a substantially similar fund.

Information specific to the Elite sales charge option

Elite

This section shows the information specific to the Elite sales charge option of this fund. When investing a minimum of \$1 million dollars you may qualify for Elite pricing which offers a lower management expense ratio than other sales charge options in the same product.

What you pay

- For the Elite front-end sales charge option, you pay up to 3.0% of the amount you invest.
- These are separate fees in addition to the MER.

Guarantee option	Minimum investment (\$)	MER (%)	Management fee (%)	Net asset value per unit (\$)	Units outstanding
75 Series	1,000,000	1.68	1.24	18.4055	10
IncomePlus	1,000,000	1.68	1.24	18.4055	_

For more information

This summary may not contain all the information you need. Please read the Information Folder and Contract or you may contact us at:

Manulife

500 King Street North, Waterloo ON N2J4C6 www.manulifeim.ca Canada, Outside of Quebec 1-888-790-4387

Quebec & French Business 1-800-355-6776



Manulife Diversified Investment GIF Select Quick Facts

Date Fund Available: July 2008Underlying Fund Manager: Manulife Investment Management LimitedTotal Fund Value: \$563,855,067Date Fund Created: July 2008Total Units Outstanding: 24,552,024Portfolio Turnover Rate: 4.39%

Guarantee option	Minimum investment (\$)	MER (%)	Management fee (%)	Net asset value per unit (\$)	Units outstanding
75 Series	2,500	2.60	1.82	23.2955	589,577
IncomePlus	25,000	2.74	1.90	23.0331	11,312,639

The GIF Select (original) contract is no longer available for new sales effective October 5, 2009, unless it is a sale resulting from a transfer from an existing GIF Select (original) contract. For information on the Elite sales charge option, refer to page 3.

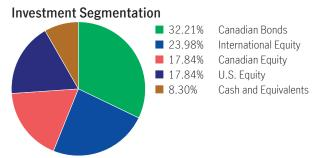
What does the fund invest in?

This segregated fund has a "fund-of-fund" structure and invests into the Manulife Diversified Investment Fund. The underlying mutual fund trust holds primarily foreign equities and Canadian fixed income investments.

Top 10 investments (of the underlying fund)

Total	16.15%
Gov. of Canada, 2/15/2024	0.94%
Thomson Reuters Corp., 0.02%, 5/14/2025	1.01%
Canadian Pacific Railway Limited, 2.54%, 2/28/2028	1.03%
Gov. of Canada, 2/29/2024	1.09%
CANADIAN TREASURY BILL 14MAR24 TBILL	1.16%
Province of Ontario, 4.65%, 6/2/2041	1.32%
Gov. of Canada, 2.75%, 12/1/2055	1.83%
Gov. of Canada, 1/4/2024	2.17%
Province of Quebec, 3.6%, 9/1/2033	2.74%
Province of Ontario, 3.6%, 3/8/2028	2.86%

Total investments: 348



Are there any guarantees?

This fund is being offered under an insurance contract. It comes with guarantees that may protect your investment if the markets go down. The MER includes a separate insurance fee that is charged for the guarantees. For details, please refer to the Information Folder and Contract.

How has the fund performed?

This section tells you how the fund has performed over the past 10 years for a contractholder who has chosen 75 Series. Returns are after the MER has been deducted.

It's important to note that this doesn't tell you how the fund will perform in the future. Also, your actual return will depend on the guarantee option and sales charge option you choose and on your personal tax situation.

Average return

A person who invested \$1,000 in the fund and chose the 75 Series 10 years ago has \$1,620.87 on December 31, 2023. This works out to an average of 4.95% per year.

Year-by-year returns Any values close to zero may not be visible.

This chart shows how the fund has performed in each of the past 10 years for a contractholder who chose the 75 Series. In the last 10 years the fund was up in value 8 years and down in value 2 years.



For illustration purposes only. Actual segregated fund performance could be expected to vary and will depend on the guarantee option you choose.

How risky is it?

The value of your investments can go down. Please see the Information Folder for further details.



Who is this fund for?

This fund may be right for a person seeking a balance of growth and interest income and who is comfortable with the ups and downs of the equity and bond markets.

The following tables show the fees and expenses you could pay to invest in or sell units of the fund, and will depend on the guarantee option and sales charge option you choose. The ongoing fees and expenses are different for each guarantee option.

1. Sales Charges

Sales charge option	What you pay		How it works
Front End Sales Charge	Up to 5.0% of the amount you invest		You and your advisor decide on the rate The initial sales charge is deducted from the amount you invest. It is paid as a commission
Deferred Sales Charge (DSC) *	If you sell within: 1 year of buying 2 years of buying 3 years of buying 4 years of buying 5 years of buying 6 years of buying 7 years of buying After 7 years	% 5.50 5.00 5.00 4.00 4.00 3.00 2.00 0.00	The sales charge is deducted from the amount you sell You can sell up to 10% (20% for RRIF tax types) of your units each year without paying a sales charge You can switch to units of other funds within the same guarantee option and sales charge option without paying any sales charge. The sales charge schedule will be based on the date you invest in your first fund Any sales charge you pay goes to Manulife
Low Load Sales Charge *	If you sell within: 1 year of buying 2 years of buying 3 years of buying After 3 years	% 2.50 2.00 1.50 0.00	

^{*} Deferred and Low Load sales charge options no longer allow new deposits, subsequent deposits, new or existing PACs or switches in from other sales charge options. Switches within the same sales charge option are permitted. Existing investments in these sales charge options will remain invested and the existing sales charge schedule will apply to any withdrawals.

2. Ongoing Fund Expenses

The management expense ratio (MER) includes the management fee and operating expenses of the fund and, if applicable, any underlying fund(s). The MER includes the insurance cost for the guarantee. You don't pay these expenses directly. Additional fees will apply to the IncomePlus guarantee option and are paid out of the contract each year. The fund fee rate for this fund is a Level 4. MERs and guarantee fees affect you because they reduce the return you get on your investment. For details about how the guarantees work, see your Information Folder and Contract.

Guarantee option	MER (Annual rate as a % of the fund value)	Management fee (%)	Fund fee rate (%)
75 Series	2.60	1.82	_
IncomePlus	2.74	1.90	1.15

Trailing commission

Manulife pays a trailing commission of up to 1.00% of the value of your investments each year for as long as you own the fund. It is for the services and advice your advisor provides to you. The trailing commission is paid out of the management fee. You don't pay these expenses directly. The rate depends on the sales charge option you choose.

3. Other Fees

Trading Fees apply to all guarantee options and sales charge options and are paid to Manulife.

Fee	What you pay	
Frequent Trading Fee 2% of the value of units you trade for switches exceeding 5 per year.		
Early Withdrawal Fee 2% of the value of units you sell or transfer within 90 days of buying them.		

What if I change my mind?

You can change your mind about your investment in a fund within two business days of the earlier of the date you received confirmation or five business days after it is mailed. You can also change your mind about subsequent transactions you make under the contract within two business days of the earlier of the date you received confirmation or five business days after it is mailed. In this case, the right to cancel only applies to the new transaction.

Unless otherwise noted, the investment objective of the underlying fund is the same or substantially similar as the segregated fund objective. Refer to the underlying fund Prospectus and/or the Investment Policy Statement (IPS) for the complete objective and strategy of the underlying fund.

Objective: This Balanced Fund aims to achieve long-term growth. The Fund invests for high long-term, after-tax rates of return. The portfolio sub-advisor intends to achieve this objective by investing in a diversified mix of common shares, preferred shares, treasury bills, short-term notes, debentures and bonds. The Fund may also invest up to all of its assets in other Manulife funds.

Strategy: This Fund will invest in units of the underlying mutual fund or a substantially similar fund.

Information specific to the Elite sales charge option

Flite

This section shows the information specific to the Elite sales charge option of this fund. When investing a minimum of \$1 million dollars you may qualify for Elite pricing which offers a lower management expense ratio than other sales charge options in the same product.

What you pay

- For the Elite front-end sales charge option, you pay up to 3.0% of the amount you invest.
- These are separate fees in addition to the MER.

Guarantee option	Minimum investment (\$)	MER (%)	Management fee (%)	Net asset value per unit (\$)	Units outstanding
75 Series	1,000,000	1.74	1.09	26.5102	101,580
IncomePlus	1,000,000	1.91	1.19	26.1331	416,619

For more information

This summary may not contain all the information you need. Please read the Information Folder and Contract or you may contact us at:

Manulife

500 King Street North, Waterloo ON N2J4C6 www.manulifeim.ca Canada, Outside of Quebec 1-888-790-4387 Quebec & French Business 1-800-355-6776



Manulife Dividend Income GIF Select

Quick Facts

Date Fund Available: October 2013 Underlying Fund Manager: Manulife Investment Management Limited Total Fund Value: \$1,103,752,589

Date Fund Created: April 2013 Total Units Outstanding: 45,743,378 Portfolio Turnover Rate: 3.75%

Guarantee option	Minimum investment (\$)	MER (%)	Management fee (%)	Net asset value per unit (\$)	Units outstanding
75 Series	2,500	2.74	2.21	24.3084	896,000

The GIF Select (original) contract is no longer available for new sales effective October 5, 2009, unless it is a sale resulting from a transfer from an existing GIF Select (original) contract. For information on the Flite sales charge option, refer to page 3.

What does the fund invest in?

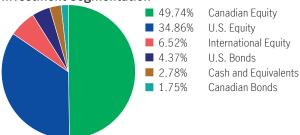
This segregated fund has a "fund-of-fund" structure and invests into the Manulife Dividend Income Fund. The underlying mutual fund trust holds primarily Canadian equities.

Top 10 investments (of the underlying fund)

Thomson Reuters Corp. Com No Par	4.04%
Linde PLC Shs	4.02%
Roper Technologies Inc.	4.02%
Thermo Fisher Scientific Inc.	4.01%
Constellation Software Inc.	4.01%
Canadian Pacific Kansas City Limited	3.99%
Visa Inc. Com CI A	3.99%
FirstService Corporation	3.98%
Waste Connections Inc.	3.28%
Cadence Design Systems Inc.	2.97%
Total	38.31%

Total investments: 80

Investment Segmentation



Are there any guarantees?

This fund is being offered under an insurance contract. It comes with guarantees that may protect your investment if the markets go down. The MER includes a separate insurance fee that is charged for the guarantees. For details, please refer to the Information Folder and Contract.

How has the fund performed?

This section tells you how the fund has performed over the past 10 years for a contractholder who has chosen 75 Series. Returns are after the MER has been deducted.

It's important to note that this doesn't tell you how the fund will perform in the future.

Also, your actual return will depend on the guarantee option and sales charge option you choose and on your personal tax situation.

Average return

A person who invested \$1,000 in the fund and chose the 75 Series 10 years ago has \$2,270.20 on December 31, 2023. This works out to an average of 8.55% per year

Year-by-year returns Any values close to zero may not be visible.

This chart shows how the fund has performed in each of the past 10 years for a contractholder who chose the 75 Series. In the last 10 years the fund was up in value 7 years and down in value 3 years.



For illustration purposes only. Actual segregated fund performance could be expected to vary and will depend on the guarantee option you choose.

How risky is it?

The value of your investments can go down. Please see the Information Folder for further details.



Who is this fund for?

This fund may be right for a person seeking the potential for growth and who is comfortable with the ups and downs of the equity market.

The following tables show the fees and expenses you could pay to invest in or sell units of the fund, and will depend on the guarantee option and sales charge option you choose. The ongoing fees and expenses are different for each guarantee option.

1. Sales Charges

Sales charge option	What you pay		How it works
Front End Sales Charge	Up to 5.0% of the amount you invest		You and your advisor decide on the rate The initial sales charge is deducted from the amount you invest. It is paid as a commission
Deferred Sales Charge (DSC) *	If you sell within: 1 year of buying 2 years of buying 3 years of buying 4 years of buying 5 years of buying 6 years of buying 7 years of buying After 7 years	% 5.50 5.00 5.00 4.00 4.00 3.00 2.00 0.00	The sales charge is deducted from the amount you sell You can sell up to 10% (20% for RRIF tax types) of your units each year without paying a sales charge You can switch to units of other funds within the same guarantee option and sales charge option without paying any sales charge. The sales charge schedule will be based on the date you invest in your first fund Any sales charge you pay goes to Manulife
Low Load Sales Charge *	If you sell within: 1 year of buying 2 years of buying 3 years of buying After 3 years	% 2.50 2.00 1.50 0.00	

^{*} Deferred and Low Load sales charge options no longer allow new deposits, subsequent deposits, new or existing PACs or switches in from other sales charge options. Switches within the same sales charge option are permitted. Existing investments in these sales charge options will remain invested and the existing sales charge schedule will apply to any withdrawals.

2. Ongoing Fund Expenses

The management expense ratio (MER) includes the management fee and operating expenses of the fund and, if applicable, any underlying fund(s). The MER includes the insurance cost for the guarantee. You don't pay these expenses directly. MERs and guarantee fees affect you because they reduce the return you get on your investment. For details about how the guarantees work, see your Information Folder and Contract.

Guarantee option	MER (Annual rate as a % of	Management fee	Fund fee
	the fund value)	(%)	rate (%)
75 Series	2.74	2.21	_

Trailing commission

Manulife pays a trailing commission of up to 1.00% of the value of your investments each year for as long as you own the fund. It is for the services and advice your advisor provides to you. The trailing commission is paid out of the management fee. You don't pay these expenses directly. The rate depends on the sales charge option you choose.

3. Other Fees

Trading Fees apply to all guarantee options and sales charge options and are paid to Manulife.

Fee	What you pay
Frequent Trading Fee	2% of the value of units you trade for switches exceeding 5 per year.
Early Withdrawal Fee	2% of the value of units you sell or transfer within 90 days of buying them.

What if I change my mind?

You can change your mind about your investment in a fund within two business days of the earlier of the date you received confirmation or five business days after it is mailed. You can also change your mind about subsequent transactions you make under the contract within two business days of the earlier of the date you received confirmation or five business days after it is mailed. In this case, the right to cancel only applies to the new transaction.

Unless otherwise noted, the investment objective of the underlying fund is the same or substantially similar as the segregated fund objective. Refer to the underlying fund Prospectus and/or the Investment Policy Statement (IPS) for the complete objective and strategy of the underlying fund.

Objective: This Canadian Equity Fund seeks to provide a combination of income and long-term capital appreciation. The Fund will invest in a diversified portfolio, of which the equity portion will be comprised of mainly Canadian dividend paying common and preferred equity securities. The Fund may also invest in real estate investment trusts ("REITs") and royalty trusts. A portion of the Fund's assets may also be held in foreign securities.

Strategy: This Fund will invest in units of the underlying mutual fund or a substantially similar fund.

Information specific to the Elite sales charge option

Elite

This section shows the information specific to the Elite sales charge option of this fund. When investing a minimum of \$1 million dollars you may qualify for Elite pricing which offers a lower management expense ratio than other sales charge options in the same product.

What you pay

- For the Elite front-end sales charge option, you pay up to 3.0% of the amount you invest.
- These are separate fees in addition to the MER.

Guarantee option	Minimum investment (\$)	MER (%)	Management fee (%)	Net asset value per unit (\$)	Units outstanding
75 Series	1,000,000	1.80	1.56	27.0217	10

For more information

This summary may not contain all the information you need. Please read the Information Folder and Contract or you may contact us at:

Manulife

500 King Street North, Waterloo ON N2J4C6 www.manulifeim.ca Canada, Outside of Quebec 1-888-790-4387 Quebec & French Business 1-800-355-6776



Manulife Dividend Income Plus GIF Select Quick Facts

Date Fund Available: June 2018Underlying Fund Manager: Manulife Investment Management LimitedTotal Fund Value: \$159,849,936Date Fund Created: October 2013Total Units Outstanding: 11,961,980Portfolio Turnover Rate: 10.60%

Guarantee option	Minimum investment (\$)	MER (%)	Management fee (%)	Net asset value per unit (\$)	Units outstanding
75 Series	2,500	2.82	2.45	12.5911	678,003

The GIF Select (original) contract is no longer available for new sales effective October 5, 2009, unless it is a sale resulting from a transfer from an existing GIF Select (original) contract. For information on the Elite sales charge option, refer to page 3.

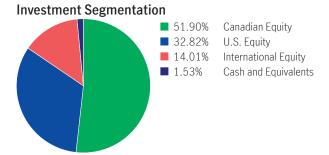
What does the fund invest in?

This segregated fund has a "fund-of-fund" structure and invests into the Manulife Dividend Income Plus Fund. The underlying mutual fund trust holds primarily Canadian equities.

Top 10 investments (of the underlying fund)

, , , , , , , , , , , , , , , , , , , ,	
Brookfield Corporation Vtg Shs Cl A	4.63%
Thermo Fisher Scientific Inc.	4.40%
Alimentation Couche-Tard Inc.	4.24%
Berkshire Hathaway Inc. Cl B New	4.09%
Alphabet Inc. CI A	4.08%
Aon PLC Shs CI A	4.02%
Constellation Software Inc.	4.01%
Dollar General Corp.	3.99%
Microsoft Corp.	3.90%
Brookfield Infrastructure Partners L.P. Partnership Units	3.83%
Total	41.20%

Total investments: 55



Are there any guarantees?

This fund is being offered under an insurance contract. It comes with guarantees that may protect your investment if the markets go down. The MER includes a separate insurance fee that is charged for the guarantees. For details, please refer to the Information Folder and Contract.

How has the fund performed?

This section tells you how the fund has performed over the past 5 years for a contractholder who has chosen 75 Series. Returns are after the MER has been deducted.

It's important to note that this doesn't tell you how the fund will perform in the future.

Also, your actual return will depend on the guarantee option and sales charge option you choose and on your personal tax situation.

Average return

A person who invested \$1,000 in the fund and chose the 75 Series on June 22, 2018 has \$1,259.40 on December 31, 2023. This works out to an average of 4.26% per year.

Year-by-year returns Any values close to zero may not be visible.

This chart shows how the fund has performed in each of the past 5 years for a contractholder who chose the 75 Series. In the last 5 years the fund was up in value 4 years and down in value 1 year.



For illustration purposes only. Actual segregated fund performance could be expected to vary and will depend on the guarantee option you choose.

How risky is it?

The value of your investments can go down. Please see the Information Folder for further details.



Who is this fund for?

This fund may be right for a person seeking the potential for growth and who is comfortable with the ups and downs of the equity market.

The following tables show the fees and expenses you could pay to invest in or sell units of the fund, and will depend on the guarantee option and sales charge option you choose. The ongoing fees and expenses are different for each guarantee option.

1. Sales Charges

Sales charge option	What you pay		How it works
Front End Sales Charge	Up to 5.0% of the amount you invest		You and your advisor decide on the rate The initial sales charge is deducted from the amount you invest. It is paid as a commission
Deferred Sales Charge (DSC) *	If you sell within: 1 year of buying 2 years of buying 3 years of buying 4 years of buying 5 years of buying 6 years of buying 7 years of buying After 7 years	% 5.50 5.00 5.00 4.00 4.00 3.00 2.00 0.00	The sales charge is deducted from the amount you sell You can sell up to 10% (20% for RRIF tax types) of your units each year without paying a sales charge You can switch to units of other funds within the same guarantee option and sales charge option without paying any sales charge. The sales charge schedule will be based on the date you invest in your first fund Any sales charge you pay goes to Manulife
Low Load Sales Charge *	If you sell within: 1 year of buying 2 years of buying 3 years of buying After 3 years	% 2.50 2.00 1.50 0.00	

^{*} **Deferred** and **Low Load** sales charge options no longer allow new deposits, subsequent deposits, new or existing PACs or switches in from other sales charge options. Switches within the same sales charge option are permitted. Existing investments in these sales charge options will remain invested and the existing sales charge schedule will apply to any withdrawals.

2. Ongoing Fund Expenses

The management expense ratio (MER) includes the management fee and operating expenses of the fund and, if applicable, any underlying fund(s). The MER includes the insurance cost for the guarantee. You don't pay these expenses directly. MERs and guarantee fees affect you because they reduce the return you get on your investment. For details about how the guarantees work, see your Information Folder and Contract.

Guarantee option	MER (Annual rate as a % of	Management fee	Fund fee
	the fund value)	(%)	rate (%)
75 Series	2.82	2.45	_

Trailing commission

Manulife pays a trailing commission of up to 1.00% of the value of your investments each year for as long as you own the fund. It is for the services and advice your advisor provides to you. The trailing commission is paid out of the management fee. You don't pay these expenses directly. The rate depends on the sales charge option you choose.

3. Other Fees

Trading Fees apply to all guarantee options and sales charge options and are paid to Manulife.

Fee	What you pay
Frequent Trading Fee	2% of the value of units you trade for switches exceeding 5 per year.
Early Withdrawal Fee	2% of the value of units you sell or transfer within 90 days of buying them.

What if I change my mind?

You can change your mind about your investment in a fund within two business days of the earlier of the date you received confirmation or five business days after it is mailed. You can also change your mind about subsequent transactions you make under the contract within two business days of the earlier of the date you received confirmation or five business days after it is mailed. In this case, the right to cancel only applies to the new transaction.

Unless otherwise noted, the investment objective of the underlying fund is the same or substantially similar as the segregated fund objective. Refer to the underlying fund Prospectus and/or the Investment Policy Statement (IPS) for the complete objective and strategy of the underlying fund.

Objective: This Canadian Equity Fund seeks to obtain capital appreciation, preservation and dividend income. The Fund will invest in a diversified portfolio, of which the equity portion will be comprised of mainly Canadian and U.S. equity securities. A portion of the Fund's assets may also be held in securities outside of North America.

Strategy: This Fund will invest in units of the underlying mutual fund or a substantially similar fund.

Information specific to the Elite sales charge option

Elite

This section shows the information specific to the Elite sales charge option of this fund. When investing a minimum of \$1 million dollars you may qualify for Elite pricing which offers a lower management expense ratio than other sales charge options in the same product.

What you pay

- For the Elite front-end sales charge option, you pay up to 3.0% of the amount you invest.
- These are separate fees in addition to the MER.

Guarantee option	Minimum investment (\$)	MER (%)	Management fee (%)	Net asset value per unit (\$)	Units outstanding
75 Series	1,000,000	1.99	1.70	13.1960	10

For more information

This summary may not contain all the information you need. Please read the Information Folder and Contract or you may contact us at:

Manulife

500 King Street North, Waterloo ON N2J4C6 www.manulifeim.ca Canada, Outside of Quebec 1-888-790-4387 Quebec & French Business 1-800-355-6776



Manulife Dollar-Cost Averaging Program GIF Select Quick Facts

Date Fund Available: May 2019Fund Manager: ManulifeTotal Fund Value: \$110,725,441Date Fund Created: May 2019Total Units Outstanding: 10,576,909Portfolio Turnover Rate: --

Guarantee option	Minimum investment (\$)	MER (%)	Management fee (%)	Net asset value per unit (\$)	Units outstanding
75 Series	2,500	0.00	0.00	10.4689	16,633

The GIF Select (original) contract is no longer available for new sales effective October 5, 2009, unless it is a sale resulting from a transfer from an existing GIF Select (original) contract. For information on the Flite sales charge option, refer to page 3.

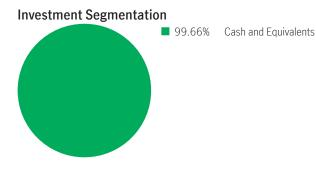
What does the fund invest in?

This Segregated Fund invests directly into a Manulife Bank demand deposit account.

Top 10 investments

Canadian Dollar 99.66%
Total 99.66%

Total investments: 1



How has the fund performed?

This section tells you how the fund has performed over the past 4 years for a contractholder who has chosen 75 Series. Returns are after the MER has been deducted.

It's important to note that this doesn't tell you how the fund will perform in the future.

Also, your actual return will depend on the guarantee option and sales charge option you choose and on your personal tax situation.

Average return

A person who invested \$1,000 in the fund and chose the 75 Series on May 27, 2019 has \$1,046.98 on December 31, 2023. This works out to an average of 1.00% per year.

Year-by-year returns Any values close to zero may not be visible.

This chart shows how the fund has performed in each of the past 4 years for a contractholder. In the past 4 years the Fund was up in value.



For illustration purposes only. Actual segregated fund performance could be expected to vary and will depend on the guarantee option you choose.

How risky is it?

The value of your investments can go down. Please see the Information Folder for further details.



Are there any guarantees?

This fund is being offered under an insurance contract. It comes with guarantees that may protect your investment if the markets go down. The MER includes a separate insurance fee that is charged for the guarantees. For details, please refer to the Information Folder and Contract.

Who is this fund for?

This fund may be right for a person seeking interest income with an emphasis on capital preservation.

The following tables show the fees and expenses you could pay to invest in or sell units of the fund, and will depend on the guarantee option and sales charge option you choose. The ongoing fees and expenses are different for each guarantee option.

1. Sales Charges

Sales charge option	What you pay		How it works
Front End Sales Charge	Up to 5.0% of the amount you invest		You and your advisor decide on the rate The initial sales charge is deducted from the amount you invest. It is paid as a commission
Deferred Sales Charge (DSC) *	If you sell within: 1 year of buying 2 years of buying 3 years of buying 4 years of buying 5 years of buying 6 years of buying 7 years of buying After 7 years	% 5.50 5.00 5.00 4.00 4.00 3.00 2.00 0.00	The sales charge is deducted from the amount you sell You can sell up to 10% (20% for RRIF tax types) of your units each year without paying a sales charge You can switch to units of other funds within the same guarantee option and sales charge option without paying any sales charge. The sales charge schedule will be based on the date you invest in your first fund Any sales charge you pay goes to Manulife
Low Load Sales Charge *	If you sell within: 1 year of buying 2 years of buying 3 years of buying After 3 years	% 2.50 2.00 1.50 0.00	

^{*} Deferred and Low Load sales charge options no longer allow new deposits, subsequent deposits, new or existing PACs or switches in from other sales charge options. Switches within the same sales charge option are permitted. Existing investments in these sales charge options will remain invested and the existing sales charge schedule will apply to any withdrawals.

2. Ongoing Fund Expenses

The management expense ratio (MER) includes the management fee and operating expenses of the fund and, if applicable, any underlying fund(s). The MER includes the insurance cost for the guarantee. You don't pay these expenses directly. MERs and guarantee fees affect you because they reduce the return you get on your investment.

Guarantee option	MER (Annual rate as a % of	Management fee	Fund fee
	the fund value)	(%)	rate (%)
75 Series	0.00	0.00	_

Manulife is currently waiving the management fee of this fund, at its discretion. Rather, Manulife is receiving a negotiated fee from Manulife Bank at a level that allows the fund to provide an interest rate comparable to the returns of Canadian money market segregated funds with similar features. This fee arrangement may change or be terminated at any time. In the event the fee arrangement is terminated, a management fee not exceeding 1.0% may be charged to the fund. For details about how the guarantees work, see your Information Folder and Contract.

Trailing commission

Manulife pays a trailing commission of up to 0.50% of the value of your investments each year for as long as you own the fund. It is for the services and advice your advisor provides to you. The trailing commission is paid out of the management fee. You don't pay these expenses directly. The rate depends on the sales charge option you choose.

3. Other Fees

Trading Fees apply to all guarantee options and sales charge options and are paid to Manulife.

Fee	What you pay
Frequent Trading Fee	2% of the value of units you trade for switches exceeding 5 per year.
Early Withdrawal Fee	2% of the value of units you sell or transfer within 90 days of buying them.

What if I change my mind?

You can change your mind about your investment in a fund within two business days of the earlier of the date you received confirmation or five business days after it is mailed. You can also change your mind about subsequent transactions you make under the contract within two business days of the earlier of the date you received confirmation or five business days after it is mailed. In this case, the right to cancel only applies to the new transaction.

Objective: The fund seeks to provide investors with interest income by generally holding all of its portfolio assets on deposit in a demand deposit (cashable) account with an administered interest rate at its affiliate, Manulife Bank of Canada.

Strategy: The fund seeks to provide investors with interest income by generally holding all of its portfolio assets on deposit in a demand deposit (cashable) account where Manulife is receiving a negotiated fee from Manulife Bank at a level that allows the fund to provide an interest rate comparable to the returns of Canadian money market segregated funds with similar features. The strategy for this fund is available through the Investment Policy Statement (IPS).

For more information

This summary may not contain all the information you need. Please read the Information Folder and Contract or you may contact us at:

Manulife

500 King Street North, Waterloo ON N2J4C6 www.manulifeim.ca Canada, Outside of Quebec 1-888-790-4387 Quebec & French Business 1-800-355-6776



Manulife Fidelity American Disciplined Equity GIF Select Quick Facts

Date Fund Available: July 2008Underlying Fund Manager: Fidelity Investments Canada ULCTotal Fund Value: \$114,076,260Date Fund Created: July 2008Total Units Outstanding: 2,609,382Portfolio Turnover Rate: 11.65%

Guarantee option	Minimum investment (\$)	MER (%)	Management fee (%)	Net asset value per unit (\$)	Units outstanding
75 Series	2,500	3.08	2.29	37.7464	66,947

The GIF Select (original) contract is no longer available for new sales effective October 5, 2009, unless it is a sale resulting from a transfer from an existing GIF Select (original) contract. For information on the Flite sales charge option, refer to page 3.

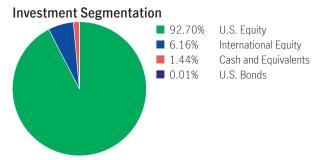
What does the fund invest in?

This segregated fund has a "fund-of-fund" structure and invests into the Fidelity American Disciplined Equity Fund. The underlying mutual fund trust holds primarily U.S. equities.

Top 10 investments (of the underlying fund)

Microsoft Corp.	7.34%
Apple Inc.	5.31%
NVIDIA Corp.	4.57%
Amazon.com Inc.	3.82%
Alphabet Inc. Cap Stk CI C	3.46%
JPMorgan Chase & Co.	2.82%
Meta Platforms Inc. CI A	2.17%
Exxon Mobil Corp.	2.15%
Eli Lilly & Co.	2.05%
Salesforce.com Inc.	1.99%
Total	35.68%

Total investments: 238



Are there any guarantees?

This fund is being offered under an insurance contract. It comes with guarantees that may protect your investment if the markets go down. The MER includes a separate insurance fee that is charged for the guarantees. For details, please refer to the Information Folder and Contract.

How has the fund performed?

This section tells you how the fund has performed over the past 10 years for a contractholder who has chosen 75 Series. Returns are after the MER has been deducted.

It's important to note that this doesn't tell you how the fund will perform in the future.

Also, your actual return will depend on the guarantee option and sales charge option you choose and on your personal tax situation.

Average return

A person who invested \$1,000 in the fund and chose the 75 Series 10 years ago has \$2,760.01 on December 31, 2023. This works out to an average of 10.69% per year.

Year-by-year returns Any values close to zero may not be visible.

This chart shows how the fund has performed in each of the past 10 years for a contractholder who chose the 75 Series. In the last 10 years the fund was up in value 7 years and down in value 3 years.



For illustration purposes only. Actual segregated fund performance could be expected to vary and will depend on the guarantee option you choose.

How risky is it?

The value of your investments can go down. Please see the Information Folder for further details.



Who is this fund for?

This fund may be right for a person seeking the potential for growth and who is comfortable with the ups and downs of the equity market.

The following tables show the fees and expenses you could pay to invest in or sell units of the fund, and will depend on the guarantee option and sales charge option you choose. The ongoing fees and expenses are different for each guarantee option.

1. Sales Charges

Sales charge option	What you pay		How it works
Front End Sales Charge	Up to 5.0% of the amount you invest		You and your advisor decide on the rate The initial sales charge is deducted from the amount you invest. It is paid as a commission
Deferred Sales Charge (DSC) *	If you sell within: 1 year of buying 2 years of buying 3 years of buying 4 years of buying 5 years of buying 6 years of buying 7 years of buying After 7 years	% 5.50 5.00 5.00 4.00 4.00 3.00 2.00 0.00	The sales charge is deducted from the amount you sell You can sell up to 10% (20% for RRIF tax types) of your units each year without paying a sales charge You can switch to units of other funds within the same guarantee option and sales charge option without paying any sales charge. The sales charge schedule will be based on the date you invest in your first fund Any sales charge you pay goes to Manulife
Low Load Sales Charge *	If you sell within: 1 year of buying 2 years of buying 3 years of buying After 3 years	% 2.50 2.00 1.50 0.00	

^{*} Deferred and Low Load sales charge options no longer allow new deposits, subsequent deposits, new or existing PACs or switches in from other sales charge options. Switches within the same sales charge option are permitted. Existing investments in these sales charge options will remain invested and the existing sales charge schedule will apply to any withdrawals.

2. Ongoing Fund Expenses

The management expense ratio (MER) includes the management fee and operating expenses of the fund and, if applicable, any underlying fund(s). The MER includes the insurance cost for the guarantee. You don't pay these expenses directly. MERs and guarantee fees affect you because they reduce the return you get on your investment. For details about how the guarantees work, see your Information Folder and Contract.

Guarantee option	MER (Annual rate as a % of	Management fee	Fund fee
	the fund value)	(%)	rate (%)
75 Series	3.08	2.29	_

Trailing commission

Manulife pays a trailing commission of up to 1.00% of the value of your investments each year for as long as you own the fund. It is for the services and advice your advisor provides to you. The trailing commission is paid out of the management fee. You don't pay these expenses directly. The rate depends on the sales charge option you choose.

3. Other Fees

Trading Fees apply to all guarantee options and sales charge options and are paid to Manulife.

Fee	What you pay
Frequent Trading Fee	2% of the value of units you trade for switches exceeding 5 per year.
Early Withdrawal Fee	2% of the value of units you sell or transfer within 90 days of buying them.

What if I change my mind?

You can change your mind about your investment in a fund within two business days of the earlier of the date you received confirmation or five business days after it is mailed. You can also change your mind about subsequent transactions you make under the contract within two business days of the earlier of the date you received confirmation or five business days after it is mailed. In this case, the right to cancel only applies to the new transaction.

Unless otherwise noted, the investment objective of the underlying fund is the same or substantially similar as the segregated fund objective. Refer to the underlying fund Prospectus and/or the Investment Policy Statement (IPS) for the complete objective and strategy of the underlying fund.

Objective: The fund aims to achieve long-term capital growth. It invests primarily in equity securities of U.S. companies.

Strategy: This Fund will invest in units of the underlying mutual fund or a substantially similar fund.

Information specific to the Elite sales charge option

Elite

This section shows the information specific to the Elite sales charge option of this fund. When investing a minimum of \$1 million dollars you may qualify for Elite pricing which offers a lower management expense ratio than other sales charge options in the same product.

What you pay

- For the Elite front-end sales charge option, you pay up to 3.0% of the amount you invest.
- These are separate fees in addition to the MER.

Guarantee option	Minimum investment (\$)	MER (%)	Management fee (%)	Net asset value per unit (\$)	Units outstanding
75 Series	1,000,000	2.47	1.64	43.2800	10

For more information

This summary may not contain all the information you need. Please read the Information Folder and Contract or you may contact us at:

Manulife

500 King Street North, Waterloo ON N2J4C6 www.manulifeim.ca Canada, Outside of Quebec 1-888-790-4387 Quebec & French Business 1-800-355-6776



Manulife Fidelity Canadian Asset Allocation GIF Select Quick Facts

Date Fund Available: October 2006Underlying Fund Manager: Fidelity Investments Canada ULCTotal Fund Value: \$814,234,822Date Fund Created: January 1997Total Units Outstanding: 38,351,686Portfolio Turnover Rate: 6.17%

Guarantee option	Minimum investment (\$)	MER (%)	Management fee (%)	Net asset value per unit (\$)	Units outstanding
75 Series	2,500	2.83	2.24	20.4025	1,130,346
IncomePlus	25,000	2.83	2.24	20.4025	19,549,168

The GIF Select (original) contract is no longer available for new sales effective October 5, 2009, unless it is a sale resulting from a transfer from an existing GIF Select (original) contract. For information on the Elite sales charge option, refer to page 3.

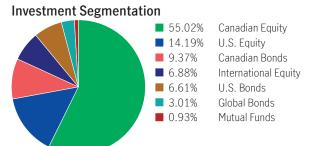
What does the fund invest in?

This segregated fund has a "fund-of-fund" structure and invests into the Fidelity Canadian Asset Allocation Fund. The underlying mutual fund trust holds primarily Canadian equities and Canadian fixed income investments.

Top 10 investments (of the underlying fund)

Canadian National Railwaypany	3.65%
Canadian National Natiwaypany	3.03/
Constellation Software Inc.	2.82%
Canadian Natural Resources Ltd.	2.56%
Royal Bank of Canada	2.30%
Toronto-Dominion Bank Com New	2.19%
Shopify Inc. Cl A	1.84%
Canadian Pacific Kansas City Limited	1.74%
Rogers Communications Inc. CI B Non Vtg	1.73%
Bank of Montreal	1.73%
Restaurant Brands International Inc.	1.64%
Total	22.21%

Total investments: 2238



Are there any guarantees?

This fund is being offered under an insurance contract. It comes with guarantees that may protect your investment if the markets go down. The MER includes a separate insurance fee that is charged for the guarantees. For details, please refer to the Information Folder and Contract.

How has the fund performed?

This section tells you how the fund has performed over the past 10 years for a contractholder who has chosen 75 Series. Returns are after the MER has been deducted.

It's important to note that this doesn't tell you how the fund will perform in the future. Also, your actual return will depend on the guarantee option and sales charge option

Also, your actual return will depend on the guarantee option and sales charge option you choose and on your personal tax situation.

Average return

A person who invested \$1,000 in the fund and chose the 75 Series 10 years ago has \$1,604.86 on December 31, 2023. This works out to an average of 4.84% per year.

Year-by-year returns Any values close to zero may not be visible.

This chart shows how the fund has performed in each of the past 10 years for a contractholder who chose the 75 Series. In the last 10 years the fund was up in value 7 years and down in value 3 years.



For illustration purposes only. Actual segregated fund performance could be expected to vary and will depend on the guarantee option you choose.

How risky is it?

The value of your investments can go down. Please see the Information Folder for further details.



Who is this fund for?

This fund may be right for a person seeking a balance of growth and interest income and who is comfortable with the ups and downs of the equity and bond markets.

The following tables show the fees and expenses you could pay to invest in or sell units of the fund, and will depend on the guarantee option and sales charge option you choose. The ongoing fees and expenses are different for each guarantee option.

1. Sales Charges

Sales charge option	What you pay		How it works
Front End Sales Charge	Up to 5.0% of the amount you invest		You and your advisor decide on the rate The initial sales charge is deducted from the amount you invest. It is paid as a commission
Deferred Sales Charge (DSC) *	If you sell within: 1 year of buying 2 years of buying 3 years of buying 4 years of buying 5 years of buying 6 years of buying 7 years of buying After 7 years	% 5.50 5.00 5.00 4.00 4.00 3.00 2.00 0.00	The sales charge is deducted from the amount you sell You can sell up to 10% (20% for RRIF tax types) of your units each year without paying a sales charge You can switch to units of other funds within the same guarantee option and sales charge option without paying any sales charge. The sales charge schedule will be based on the date you invest in your first fund Any sales charge you pay goes to Manulife
Low Load Sales Charge *	If you sell within: 1 year of buying 2 years of buying 3 years of buying After 3 years	% 2.50 2.00 1.50 0.00	

^{*} Deferred and Low Load sales charge options no longer allow new deposits, subsequent deposits, new or existing PACs or switches in from other sales charge options. Switches within the same sales charge option are permitted. Existing investments in these sales charge options will remain invested and the existing sales charge schedule will apply to any withdrawals.

2. Ongoing Fund Expenses

The management expense ratio (MER) includes the management fee and operating expenses of the fund and, if applicable, any underlying fund(s). The MER includes the insurance cost for the guarantee. You don't pay these expenses directly. Additional fees will apply to the IncomePlus guarantee option and are paid out of the contract each year. The fund fee rate for this fund is a Level 5. MERs and guarantee fees affect you because they reduce the return you get on your investment. For details about how the guarantees work, see your Information Folder and Contract.

Guarantee option	MER (Annual rate as a % of the fund value)	Management fee (%)	Fund fee rate (%)
75 Series	2.83	2.24	_
IncomePlus	2.83	2.24	1.25

Trailing commission

Manulife pays a trailing commission of up to 1.00% of the value of your investments each year for as long as you own the fund. It is for the services and advice your advisor provides to you. The trailing commission is paid out of the management fee. You don't pay these expenses directly. The rate depends on the sales charge option you choose.

3. Other Fees

Trading Fees apply to all guarantee options and sales charge options and are paid to Manulife.

Fee	What you pay
Frequent Trading Fee	2% of the value of units you trade for switches exceeding 5 per year.
Early Withdrawal Fee	2% of the value of units you sell or transfer within 90 days of buying them.

What if I change my mind?

You can change your mind about your investment in a fund within two business days of the earlier of the date you received confirmation or five business days after it is mailed. You can also change your mind about subsequent transactions you make under the contract within two business days of the earlier of the date you received confirmation or five business days after it is mailed. In this case, the right to cancel only applies to the new transaction.

Unless otherwise noted, the investment objective of the underlying fund is the same or substantially similar as the segregated fund objective. Refer to the underlying fund Prospectus and/or the Investment Policy Statement (IPS) for the complete objective and strategy of the underlying fund.

Objective: The Fund aims to achieve high total investment return. The Fund uses an asset allocation approach. It invests primarily in a mix of Canadian equity securities, fixed-income securities and money market instruments.

Strategy: This Fund will invest in units of the underlying mutual fund or a substantially similar fund.

Information specific to the Elite sales charge option

Elite

This section shows the information specific to the Elite sales charge option of this fund. When investing a minimum of \$1 million dollars you may qualify for Elite pricing which offers a lower management expense ratio than other sales charge options in the same product.

What you pay

- For the Elite front-end sales charge option, you pay up to 3.0% of the amount you invest.
- These are separate fees in addition to the MER.

Guarantee option	Minimum investment (\$)	MER (%)	Management fee (%)	Net asset value per unit (\$)	Units outstanding
75 Series	1,000,000	2.12	1.74	20.5113	7,330
IncomePlus	1,000,000	2.12	1.74	20.5113	256,732

For more information

This summary may not contain all the information you need. Please read the Information Folder and Contract or you may contact us at:

Manulife

500 King Street North, Waterloo ON N2J4C6 www.manulifeim.ca Canada, Outside of Quebec 1-888-790-4387

Quebec & French Business 1-800-355-6776



Manulife Fidelity Canadian Balanced GIF Select Quick Facts

Date Fund Available: July 2008Underlying Fund Manager: Fidelity Investments Canada ULCTotal Fund Value: \$491,163,508Date Fund Created: July 2008Total Units Outstanding: 24,046,886Portfolio Turnover Rate: 3.70%

Guarantee option	Minimum investment (\$)	MER (%)	Management fee (%)	Net asset value per unit (\$)	Units outstanding
75 Series	2,500	2.80	2.02	20.2916	566,511
IncomePlus	25,000	2.80	2.02	20.2916	8,602,238

The GIF Select (original) contract is no longer available for new sales effective October 5, 2009, unless it is a sale resulting from a transfer from an existing GIF Select (original) contract. For information on the Elite sales charge option, refer to page 3.

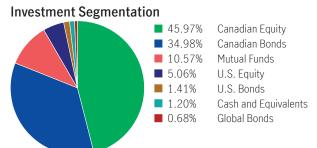
What does the fund invest in?

This segregated fund has a "fund-of-fund" structure and invests into the Fidelity Canadian Balanced Fund. The underlying mutual fund trust holds primarily Canadian equities and Canadian fixed income investments.

Top 10 investments (of the underlying fund)

p =	
Fidelity American High Yield Fund	10.57%
Constellation Software Inc.	3.48%
Canadian Natural Resources Ltd.	3.37%
Shopify Inc. CI A	3.09%
Canadian National Railwaypany	2.82%
Restaurant Brands International Inc.	1.89%
Dollarama Inc.	1.78%
Brookfield Asset Management Ltd. CI A Ltd Vtg Shs	1.72%
Microsoft Corp.	1.70%
Teck Resources Ltd. Cl B Sub Vtg	1.54%
Total	31.96%

Total investments: 611



Are there any guarantees?

This fund is being offered under an insurance contract. It comes with guarantees that may protect your investment if the markets go down. The MER includes a separate insurance fee that is charged for the guarantees. For details, please refer to the Information Folder and Contract.

How has the fund performed?

This section tells you how the fund has performed over the past 10 years for a contractholder who has chosen 75 Series. Returns are after the MER has been deducted.

It's important to note that this doesn't tell you how the fund will perform in the future. Also, your actual return will depend on the guarantee option and sales charge option you choose and on your personal tax situation.

Average return

A person who invested \$1,000 in the fund and chose the 75 Series 10 years ago has \$1,548.38 on December 31, 2023. This works out to an average of 4.47% per year.

Year-by-year returns Any values close to zero may not be visible.

This chart shows how the fund has performed in each of the past 10 years for a contractholder who chose the 75 Series. In the last 10 years the fund was up in value 8 years and down in value 2 years.



For illustration purposes only. Actual segregated fund performance could be expected to vary and will depend on the guarantee option you choose.

How risky is it?

The value of your investments can go down. Please see the Information Folder for further details.



Who is this fund for?

This fund may be right for a person seeking a balance of growth and interest income and who is comfortable with the ups and downs of the equity and bond markets.

The following tables show the fees and expenses you could pay to invest in or sell units of the fund, and will depend on the guarantee option and sales charge option you choose. The ongoing fees and expenses are different for each guarantee option.

1. Sales Charges

Sales charge option	What you pay		How it works
Front End Sales Charge	Up to 5.0% of the amount you invest		You and your advisor decide on the rate The initial sales charge is deducted from the amount you invest. It is paid as a commission
Deferred Sales Charge (DSC) *	If you sell within: 1 year of buying 2 years of buying 3 years of buying 4 years of buying 5 years of buying 6 years of buying 7 years of buying After 7 years	% 5.50 5.00 5.00 4.00 4.00 3.00 2.00 0.00	The sales charge is deducted from the amount you sell You can sell up to 10% (20% for RRIF tax types) of your units each year without paying a sales charge You can switch to units of other funds within the same guarantee option and sales charge option without paying any sales charge. The sales charge schedule will be based on the date you invest in your first fund Any sales charge you pay goes to Manulife
Low Load Sales Charge *	If you sell within: 1 year of buying 2 years of buying 3 years of buying After 3 years	% 2.50 2.00 1.50 0.00	

^{*} **Deferred** and **Low Load** sales charge options no longer allow new deposits, subsequent deposits, new or existing PACs or switches in from other sales charge options. Switches within the same sales charge option are permitted. Existing investments in these sales charge options will remain invested and the existing sales charge schedule will apply to any withdrawals.

2. Ongoing Fund Expenses

The management expense ratio (MER) includes the management fee and operating expenses of the fund and, if applicable, any underlying fund(s). The MER includes the insurance cost for the guarantee. You don't pay these expenses directly. Additional fees will apply to the IncomePlus guarantee option and are paid out of the contract each year. The fund fee rate for this fund is a Level 3. MERs and guarantee fees affect you because they reduce the return you get on your investment. For details about how the guarantees work, see your Information Folder and Contract.

Guarantee option	MER (Annual rate as a % of the fund value)	Management fee (%)	Fund fee rate (%)
75 Series	2.80	2.02	_
IncomePlus	2.80	2.02	0.85

Trailing commission

Manulife pays a trailing commission of up to 1.00% of the value of your investments each year for as long as you own the fund. It is for the services and advice your advisor provides to you. The trailing commission is paid out of the management fee. You don't pay these expenses directly. The rate depends on the sales charge option you choose.

3. Other Fees

Trading Fees apply to all guarantee options and sales charge options and are paid to Manulife.

Fee	What you pay
Frequent Trading Fee	2% of the value of units you trade for switches exceeding 5 per year.
Early Withdrawal Fee	2% of the value of units you sell or transfer within 90 days of buying them.

What if I change my mind?

You can change your mind about your investment in a fund within two business days of the earlier of the date you received confirmation or five business days after it is mailed. You can also change your mind about subsequent transactions you make under the contract within two business days of the earlier of the date you received confirmation or five business days after it is mailed. In this case, the right to cancel only applies to the new transaction.

Unless otherwise noted, the investment objective of the underlying fund is the same or substantially similar as the segregated fund objective. Refer to the underlying fund Prospectus and/or the Investment Policy Statement (IPS) for the complete objective and strategy of the underlying fund.

Objective: The Fund aims to achieve high total investment return. The Fund uses a balanced approach. It invests primarily in a mix of Canadian equity securities, investment grade bonds, high yield securities and money market instruments.

Strategy: This Fund will invest in units of the underlying mutual fund or a substantially similar fund.

Information specific to the Elite sales charge option

Elite

This section shows the information specific to the Elite sales charge option of this fund. When investing a minimum of \$1 million dollars you may qualify for Elite pricing which offers a lower management expense ratio than other sales charge options in the same product.

What you pay

- For the Elite front-end sales charge option, you pay up to 3.0% of the amount you invest.
- These are separate fees in addition to the MER.

Guarantee option	Minimum investment (\$)	MER (%)	Management fee (%)	Net asset value per unit (\$)	Units outstanding
75 Series	1,000,000	2.11	1.40	22.5770	10
IncomePlus	1,000,000	2.11	1.40	22.5770	158,023

For more information

This summary may not contain all the information you need. Please read the Information Folder and Contract or you may contact us at:

Manulife

500 King Street North, Waterloo ON N2J4C6 www.manulifeim.ca Canada, Outside of Quebec 1-888-790-4387

Quebec & French Business 1-800-355-6776



Manulife Fidelity Canadian Bond GIF Select Quick Facts

Date Fund Available: October 2006Underlying Fund Manager: Fidelity Investments Canada ULCTotal Fund Value: \$60,858,034Date Fund Created: January 1997Total Units Outstanding: 4,757,878Portfolio Turnover Rate: 6.11%

Guarantee option	Minimum investment (\$)	MER (%)	Management fee (%)	Net asset value per unit (\$)	Units outstanding
75 Series	2,500	2.32	1.79	13.1880	87,841
IncomePlus	25,000	2.32	1.79	13.1880	1,525,451

The GIF Select (original) contract is no longer available for new sales effective October 5, 2009, unless it is a sale resulting from a transfer from an existing GIF Select (original) contract. For information on the Elite sales charge option, refer to page 3.

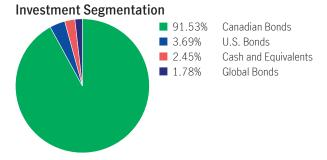
What does the fund invest in?

This segregated fund has a "fund-of-fund" structure and invests into the Fidelity Canadian Bond Fund. The underlying mutual fund trust holds primarily Canadian fixed income investments

Top 10 investments (of the underlying fund)

Total	16.75%
Gov. of Canada, 1.75%, 12/1/2053	1.36%
Province of Ontario, 2.7%, 6/2/2029	1.36%
Province of Ontario, 2.6%, 6/2/2025	1.37%
Gov. of Canada, 0.50%, 12/1/2030	1.39%
Canada Housing Trust No.1, 3.55%, 9/15/2032	1.43%
Province of Ontario, 3.75%, 6/2/2032	1.54%
Gov. of Canada, 1.5%, 12/1/2031	1.81%
CANADA HSG TR1 4.25% 3/34 144A	2.12%
Gov. of Canada, 3.25%, 9/1/2028	2.15%
Gov. of Canada, 2.75%, 6/1/2033	2.24%
, , , , , , , , , , , , , , , , , , , ,	

Total investments: 559



Are there any guarantees?

This fund is being offered under an insurance contract. It comes with guarantees that may protect your investment if the markets go down. The MER includes a separate insurance fee that is charged for the guarantees. For details, please refer to the Information Folder and Contract.

How has the fund performed?

This section tells you how the fund has performed over the past 10 years for a contractholder who has chosen 75 Series. Returns are after the MER has been deducted.

It's important to note that this doesn't tell you how the fund will perform in the future. Also, your actual return will depend on the guarantee option and sales charge option you choose and on your personal tax situation.

Average return

A person who invested \$1,000 in the fund and chose the 75 Series 10 years ago has \$1,058.98 on December 31, 2023. This works out to an average of 0.57% per year.

Year-by-year returns Any values close to zero may not be visible.

This chart shows how the fund has performed in each of the past 10 years for a contractholder who chose the 75 Series. In the last 10 years the fund was up in value 7 years and down in value 3 years.



For illustration purposes only. Actual segregated fund performance could be expected to vary and will depend on the guarantee option you choose.

How risky is it?

The value of your investments can go down. Please see the Information Folder for further details.



Who is this fund for?

This fund may be right for a person seeking interest income with an emphasis on capital preservation.

The following tables show the fees and expenses you could pay to invest in or sell units of the fund, and will depend on the guarantee option and sales charge option you choose. The ongoing fees and expenses are different for each guarantee option.

1. Sales Charges

Sales charge option	What you pay		How it works
Front End Sales Charge	Up to 5.0% of the amount you invest		You and your advisor decide on the rate The initial sales charge is deducted from the amount you invest. It is paid as a commission
Deferred Sales Charge (DSC) *	If you sell within: 1 year of buying 2 years of buying 3 years of buying 4 years of buying 5 years of buying 6 years of buying 7 years of buying After 7 years	% 5.50 5.00 5.00 4.00 4.00 3.00 2.00 0.00	The sales charge is deducted from the amount you sell You can sell up to 10% (20% for RRIF tax types) of your units each year without paying a sales charge You can switch to units of other funds within the same guarantee option and sales charge option without paying any sales charge. The sales charge schedule will be based on the date you invest in your first fund Any sales charge you pay goes to Manulife
Low Load Sales Charge *	If you sell within: 1 year of buying 2 years of buying 3 years of buying After 3 years	% 2.50 2.00 1.50 0.00	

^{*} **Deferred** and **Low Load** sales charge options no longer allow new deposits, subsequent deposits, new or existing PACs or switches in from other sales charge options. Switches within the same sales charge option are permitted. Existing investments in these sales charge options will remain invested and the existing sales charge schedule will apply to any withdrawals.

2. Ongoing Fund Expenses

The management expense ratio (MER) includes the management fee and operating expenses of the fund and, if applicable, any underlying fund(s). The MER includes the insurance cost for the guarantee. You don't pay these expenses directly. Additional fees will apply to the IncomePlus guarantee option and are paid out of the contract each year. The fund fee rate for this fund is a Level 1. MERs and guarantee fees affect you because they reduce the return you get on your investment. For details about how the guarantees work, see your Information Folder and Contract.

Guarantee option	MER (Annual rate as a % of the fund value)	Management fee (%)	Fund fee rate (%)
75 Series	2.32	1.79	_
IncomePlus	2.32	1.79	0.55

Trailing commission

Manulife pays a trailing commission of up to 0.50% of the value of your investments each year for as long as you own the fund. It is for the services and advice your advisor provides to you. The trailing commission is paid out of the management fee. You don't pay these expenses directly. The rate depends on the sales charge option you choose.

3. Other Fees

Trading Fees apply to all guarantee options and sales charge options and are paid to Manulife.

Fee	What you pay		
Frequent Trading Fee	2% of the value of units you trade for switches exceeding 5 per year.		
Early Withdrawal Fee	2% of the value of units you sell or transfer within 90 days of buying them.		

What if I change my mind?

You can change your mind about your investment in a fund within two business days of the earlier of the date you received confirmation or five business days after it is mailed. You can also change your mind about subsequent transactions you make under the contract within two business days of the earlier of the date you received confirmation or five business days after it is mailed. In this case, the right to cancel only applies to the new transaction.

Unless otherwise noted, the investment objective of the underlying fund is the same or substantially similar as the segregated fund objective. Refer to the underlying fund Prospectus and/or the Investment Policy Statement (IPS) for the complete objective and strategy of the underlying fund.

Objective: The Fund aims to provide a steady flow of income. It invests primarily in Canadian fixed income securities.

Strategy: This Fund will invest in units of the underlying mutual fund or a substantially similar fund.

Information specific to the Elite sales charge option

Elite

This section shows the information specific to the Elite sales charge option of this fund. When investing a minimum of \$1 million dollars you may qualify for Elite pricing which offers a lower management expense ratio than other sales charge options in the same product.

What you pay

- For the Elite front-end sales charge option, you pay up to 3.0% of the amount you invest.
- These are separate fees in addition to the MER.

Guarantee option	Minimum investment (\$)	MER (%)	Management fee (%)	Net asset value per unit (\$)	Units outstanding
75 Series	1,000,000	1.71	1.38	14.3622	10
IncomePlus	1,000,000	1.71	1.38	14.3622	7,721

For more information

This summary may not contain all the information you need. Please read the Information Folder and Contract or you may contact us at:

Manulife

500 King Street North, Waterloo ON N2J4C6 www.manulifeim.ca Canada, Outside of Quebec 1-888-790-4387

Quebec & French Business 1-800-355-6776



Manulife Fidelity Canadian Disciplined Equity GIF Select Quick Facts

Date Fund Available: July 2008Underlying Fund Manager: Fidelity Investments Canada ULCTotal Fund Value: \$107,965,837Date Fund Created: July 2008Total Units Outstanding: 4,982,790Portfolio Turnover Rate: 9.13%

Guarantee option	Minimum investment (\$)	MER (%)	Management fee (%)	Net asset value per unit (\$)	Units outstanding
75 Series	2,500	3.09	2.19	21.4160	66,801

The GIF Select (original) contract is no longer available for new sales effective October 5, 2009, unless it is a sale resulting from a transfer from an existing GIF Select (original) contract. For information on the Flite sales charge option, refer to page 3.

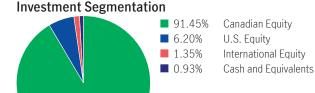
What does the fund invest in?

This segregated fund has a "fund-of-fund" structure and invests into the Fidelity Canadian Disciplined Equity Fund. The underlying mutual fund trust holds primarily Canadian equities.

Top 10 investments (of the underlying fund)

Canadian National Railwaypany	6.59%
Royal Bank of Canada	5.70%
Toronto-Dominion Bank Com New	4.96%
Canadian Natural Resources Ltd.	4.17%
Rogers Communications Inc. CI B Non Vtg	4.01%
Bank of Montreal	3.82%
Enbridge Inc.	3.81%
Agnico-Eagle Mines Ltd.	3.79%
Constellation Software Inc.	3.12%
Alimentation Couche-Tard Inc. Multiple Vtg Sh	2.87%
Total	42.84%

Total investments: 99



Are there any guarantees?

This fund is being offered under an insurance contract. It comes with guarantees that may protect your investment if the markets go down. The MER includes a separate insurance fee that is charged for the guarantees. For details, please refer to the Information Folder and Contract.

How has the fund performed?

This section tells you how the fund has performed over the past 10 years for a contractholder who has chosen 75 Series. Returns are after the MER has been deducted.

It's important to note that this doesn't tell you how the fund will perform in the future.

Also, your actual return will depend on the guarantee option and sales charge option you choose and on your personal tax situation.

Average return

A person who invested \$1,000 in the fund and chose the 75 Series 10 years ago has \$1,850.84 on December 31, 2023. This works out to an average of 6.35% per

Year-by-year returns Any values close to zero may not be visible.

This chart shows how the fund has performed in each of the past 10 years for a contractholder who chose the 75 Series. In the last 10 years the fund was up in value 7 years and down in value 3 years.



For illustration purposes only. Actual segregated fund performance could be expected to vary and will depend on the guarantee option you choose.

How risky is it?

The value of your investments can go down. Please see the Information Folder for further details.



Who is this fund for?

This fund may be right for a person seeking the potential for growth and who is comfortable with the ups and downs of the equity market.

The following tables show the fees and expenses you could pay to invest in or sell units of the fund, and will depend on the guarantee option and sales charge option you choose. The ongoing fees and expenses are different for each guarantee option.

1. Sales Charges

Sales charge option	What you pay		How it works
Front End Sales Charge	Up to 5.0% of the amount you invest		You and your advisor decide on the rate The initial sales charge is deducted from the amount you invest. It is paid as a commission
Deferred Sales Charge (DSC) *	If you sell within: 1 year of buying 2 years of buying 3 years of buying 4 years of buying 5 years of buying 6 years of buying 7 years of buying After 7 years	% 5.50 5.00 5.00 4.00 4.00 3.00 2.00 0.00	The sales charge is deducted from the amount you sell You can sell up to 10% (20% for RRIF tax types) of your units each year without paying a sales charge You can switch to units of other funds within the same guarantee option and sales charge option without paying any sales charge. The sales charge schedule will be based on the date you invest in your first fund Any sales charge you pay goes to Manulife
Low Load Sales Charge *	If you sell within: 1 year of buying 2 years of buying 3 years of buying After 3 years	% 2.50 2.00 1.50 0.00	

^{*} Deferred and Low Load sales charge options no longer allow new deposits, subsequent deposits, new or existing PACs or switches in from other sales charge options. Switches within the same sales charge option are permitted. Existing investments in these sales charge options will remain invested and the existing sales charge schedule will apply to any withdrawals.

2. Ongoing Fund Expenses

The management expense ratio (MER) includes the management fee and operating expenses of the fund and, if applicable, any underlying fund(s). The MER includes the insurance cost for the guarantee. You don't pay these expenses directly. MERs and guarantee fees affect you because they reduce the return you get on your investment. For details about how the guarantees work, see your Information Folder and Contract.

Guarantee option	MER (Annual rate as a % of	Management fee	Fund fee
	the fund value)	(%)	rate (%)
75 Series	3.09	2.19	_

Trailing commission

Manulife pays a trailing commission of up to 1.00% of the value of your investments each year for as long as you own the fund. It is for the services and advice your advisor provides to you. The trailing commission is paid out of the management fee. You don't pay these expenses directly. The rate depends on the sales charge option you choose.

3. Other Fees

Trading Fees apply to all guarantee options and sales charge options and are paid to Manulife.

Fee	What you pay
Frequent Trading Fee	2% of the value of units you trade for switches exceeding 5 per year.
Early Withdrawal Fee	2% of the value of units you sell or transfer within 90 days of buying them.

What if I change my mind?

You can change your mind about your investment in a fund within two business days of the earlier of the date you received confirmation or five business days after it is mailed. You can also change your mind about subsequent transactions you make under the contract within two business days of the earlier of the date you received confirmation or five business days after it is mailed. In this case, the right to cancel only applies to the new transaction.

Unless otherwise noted, the investment objective of the underlying fund is the same or substantially similar as the segregated fund objective. Refer to the underlying fund Prospectus and/or the Investment Policy Statement (IPS) for the complete objective and strategy of the underlying fund.

Objective: The fund aims to achieve long term capital growth. It invests primarily in equity securities of Canadian companies.

Strategy: This Fund will invest in units of the underlying mutual fund or a substantially similar fund.

Information specific to the Elite sales charge option

Elite

This section shows the information specific to the Elite sales charge option of this fund. When investing a minimum of \$1 million dollars you may qualify for Elite pricing which offers a lower management expense ratio than other sales charge options in the same product.

What you pay

- For the Elite front-end sales charge option, you pay up to 3.0% of the amount you invest.
- These are separate fees in addition to the MER.

Guarantee option	Minimum investment (\$)	MER (%)	Management fee (%)	Net asset value per unit (\$)	Units outstanding
75 Series	1,000,000	2.42	1.57	21.0815	10

For more information

This summary may not contain all the information you need. Please read the Information Folder and Contract or you may contact us at:

Manulife

500 King Street North, Waterloo ON N2J4C6 www.manulifeim.ca Canada, Outside of Quebec 1-888-790-4387 Quebec & French Business 1-800-355-6776



Manulife Fidelity Disciplined Equity Bundle GIF Select Quick Facts

Date Fund Available: July 2008Fund Manager: ManulifeTotal Fund Value: \$227,594,375Date Fund Created: July 2008Total Units Outstanding: 10,920,435Portfolio Turnover Rate: 13.59%

Guarantee option	Minimum investment (\$)	MER (%)	Management fee (%)	Net asset value per unit (\$)	Units outstanding
75 Series	2,500	2.93	1.89	19.9985	196,733
IncomePlus	25,000	2.93	1.89	19.9985	5,403,443

The GIF Select (original) contract is no longer available for new sales effective October 5, 2009, unless it is a sale resulting from a transfer from an existing GIF Select (original) contract. For information on the Elite sales charge option, refer to page 3.

What does the fund invest in?

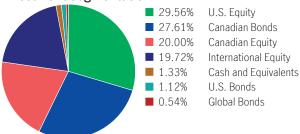
This segregated fund has a "fund-of-fund" structure that invests into a basket of funds which includes, but is not limited to, mutual funds. The underlying funds hold primarily foreign equities and Canadian fixed income investments.

Top 10 investments

Total	100.24%
Fidelity Canadian Disciplined Equity Fund	20.35%
Fidelity Canadian Bond Fund	30.21%
Fidelity Global Disciplined Equity® Fund	49.67%

Total investments: 3





Are there any guarantees?

This fund is being offered under an insurance contract. It comes with guarantees that may protect your investment if the markets go down. The MER includes a separate insurance fee that is charged for the guarantees. For details, please refer to the Information Folder and Contract.

How has the fund performed?

This section tells you how the fund has performed over the past 10 years for a contractholder who has chosen 75 Series. Returns are after the MER has been deducted.

It's important to note that this doesn't tell you how the fund will perform in the future. Also, your actual return will depend on the guarantee option and sales charge option you choose and on your personal tax situation.

Average return

A person who invested \$1,000 in the fund and chose the 75 Series 10 years ago has \$1,691.20 on December 31, 2023. This works out to an average of 5.40% per year.

Year-by-year returns Any values close to zero may not be visible.

This chart shows how the fund has performed in each of the past 10 years for a contractholder who chose the 75 Series. In the last 10 years the fund was up in value 8 years and down in value 2 years.



For illustration purposes only. Actual segregated fund performance could be expected to vary and will depend on the guarantee option you choose.

How risky is it?

The value of your investments can go down. Please see the Information Folder for further details.



Who is this fund for?

This fund may be right for a person seeking a balance of growth and interest income and who is comfortable with the ups and downs of the equity and bond markets.

The following tables show the fees and expenses you could pay to invest in or sell units of the fund, and will depend on the guarantee option and sales charge option you choose. The ongoing fees and expenses are different for each guarantee option.

1. Sales Charges

Sales charge option	What you pay		How it works
Front End Sales Charge	Up to 5.0% of the amount you invest		You and your advisor decide on the rate The initial sales charge is deducted from the amount you invest. It is paid as a commission
Deferred Sales Charge (DSC) *	If you sell within: 1 year of buying 2 years of buying 3 years of buying 4 years of buying 5 years of buying 6 years of buying 7 years of buying After 7 years	% 5.50 5.00 5.00 4.00 4.00 3.00 2.00 0.00	The sales charge is deducted from the amount you sell You can sell up to 10% (20% for RRIF tax types) of your units each year without paying a sales charge You can switch to units of other funds within the same guarantee option and sales charge option without paying any sales charge. The sales charge schedule will be based on the date you invest in your first fund Any sales charge you pay goes to Manulife
Low Load Sales Charge *	If you sell within: 1 year of buying 2 years of buying 3 years of buying After 3 years	% 2.50 2.00 1.50 0.00	

^{*} Deferred and Low Load sales charge options no longer allow new deposits, subsequent deposits, new or existing PACs or switches in from other sales charge options. Switches within the same sales charge option are permitted. Existing investments in these sales charge options will remain invested and the existing sales charge schedule will apply to any withdrawals.

2. Ongoing Fund Expenses

The management expense ratio (MER) includes the management fee and operating expenses of the fund and, if applicable, any underlying fund(s). The MER includes the insurance cost for the guarantee. You don't pay these expenses directly. Additional fees will apply to the IncomePlus guarantee option and are paid out of the contract each year. The fund fee rate for this fund is a Level 4. MERs and guarantee fees affect you because they reduce the return you get on your investment. For details about how the guarantees work, see your Information Folder and Contract.

Guarantee option	MER (Annual rate as a % of the fund value)	Management fee (%)	Fund fee rate (%)
75 Series	2.93	1.89	_
IncomePlus	2.93	1.89	1.15

Trailing commission

Manulife pays a trailing commission of up to 1.00% of the value of your investments each year for as long as you own the fund. It is for the services and advice your advisor provides to you. The trailing commission is paid out of the management fee. You don't pay these expenses directly. The rate depends on the sales charge option you choose.

3. Other Fees

Trading Fees apply to all guarantee options and sales charge options and are paid to Manulife.

Fee	What you pay
Frequent Trading Fee 2% of the value of units you trade for switches exceeding 5 per year.	
Early Withdrawal Fee	2% of the value of units you sell or transfer within 90 days of buying them.

What if I change my mind?

You can change your mind about your investment in a fund within two business days of the earlier of the date you received confirmation or five business days after it is mailed. You can also change your mind about subsequent transactions you make under the contract within two business days of the earlier of the date you received confirmation or five business days after it is mailed. In this case, the right to cancel only applies to the new transaction.

Objective: The bundle is an investment solution that incorporates components from three Fidelity Mutual Funds including a global equity fund, a Canadian equity fund, and a fixed income fund. Typically, this fund will maintain an asset mix of approximately 20% fixed income investments and 80% equities.

Strategy: This fund will invest in units of multiple underlying funds. The strategy for this fund is available through the Investment Policy Statement (IPS).

Information specific to the Elite sales charge option

Elite

This section shows the information specific to the Elite sales charge option of this fund. When investing a minimum of \$1 million dollars you may qualify for Elite pricing which offers a lower management expense ratio than other sales charge options in the same product.

What you pay

- For the Elite front-end sales charge option, you pay up to 3.0% of the amount you invest.
- These are separate fees in addition to the MER.

Guarantee option	Minimum investment (\$)	MER (%)	Management fee (%)	Net asset value per unit (\$)	Units outstanding
75 Series	1,000,000	2.23	1.27	22.1518	10
IncomePlus	1,000,000	2.23	1.27	22.1518	84,125

For more information

This summary may not contain all the information you need. Please read the Information Folder and Contract or you may contact us at:

Manulife

500 King Street North, Waterloo ON N2J4C6 www.manulifeim.ca Canada, Outside of Quebec 1-888-790-4387 Quebec & French Business 1-800-355-6776



Manulife Fidelity Monthly Income GIF Select Quick Facts

Date Fund Available: October 2006Underlying Fund Manager: Fidelity Investments Canada ULCTotal Fund Value: \$635,973,854Date Fund Created: October 2006Total Units Outstanding: 31,066,348Portfolio Turnover Rate: 7.31%

Guarantee option	Minimum investment (\$)	MER (%)	Management fee (%)	Net asset value per unit (\$)	Units outstanding
75 Series	2,500	2.77	2.19	21.5318	825,646
IncomePlus	25,000	2.77	2.19	21.5318	8,831,020

The GIF Select (original) contract is no longer available for new sales effective October 5, 2009, unless it is a sale resulting from a transfer from an existing GIF Select (original) contract. For information on the Elite sales charge option, refer to page 3.

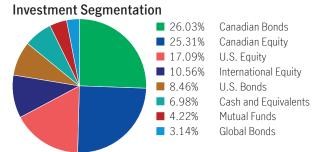
What does the fund invest in?

This segregated fund has a "fund-of-fund" structure and invests into the Fidelity Monthly Income Fund. The underlying mutual fund trust holds primarily Canadian equities and Canadian fixed income investments.

Top 10 investments (of the underlying fund)

4.22%
2.32%
2.22%
2.08%
1.99%
1.39%
1.22%
1.18%
1.09%
1.07%
18.78%

Total investments: 1501



Are there any guarantees?

This fund is being offered under an insurance contract. It comes with guarantees that may protect your investment if the markets go down. The MER includes a separate insurance fee that is charged for the guarantees. For details, please refer to the Information Folder and Contract.

How has the fund performed?

This section tells you how the fund has performed over the past 10 years for a contractholder who has chosen 75 Series. Returns are after the MER has been deducted.

It's important to note that this doesn't tell you how the fund will perform in the future. Also, your actual return will depend on the guarantee option and sales charge option you choose and on your personal tax situation.

Average return

A person who invested \$1,000 in the fund and chose the 75 Series 10 years ago has \$1,425.26 on December 31, 2023. This works out to an average of 3.61% per year.

Year-by-year returns Any values close to zero may not be visible.

This chart shows how the fund has performed in each of the past 10 years for a contractholder who chose the 75 Series. In the last 10 years the fund was up in value 8 years and down in value 2 years.



For illustration purposes only. Actual segregated fund performance could be expected to vary and will depend on the guarantee option you choose.

How risky is it?

The value of your investments can go down. Please see the Information Folder for further details.



Who is this fund for?

This fund may be right for a person seeking a balance of growth and interest income and who is comfortable with the ups and downs of the equity and bond markets.

The following tables show the fees and expenses you could pay to invest in or sell units of the fund, and will depend on the guarantee option and sales charge option you choose. The ongoing fees and expenses are different for each guarantee option.

1. Sales Charges

Sales charge option	What you pay		How it works
Front End Sales Charge	Up to 5.0% of the amount you invest		You and your advisor decide on the rate The initial sales charge is deducted from the amount you invest. It is paid as a commission
Deferred Sales Charge (DSC) *	If you sell within: 1 year of buying 2 years of buying 3 years of buying 4 years of buying 5 years of buying 6 years of buying 7 years of buying After 7 years	% 5.50 5.00 5.00 4.00 4.00 3.00 2.00 0.00	The sales charge is deducted from the amount you sell You can sell up to 10% (20% for RRIF tax types) of your units each year without paying a sales charge You can switch to units of other funds within the same guarantee option and sales charge option without paying any sales charge. The sales charge schedule will be based on the date you invest in your first fund Any sales charge you pay goes to Manulife
Low Load Sales Charge *	If you sell within: 1 year of buying 2 years of buying 3 years of buying After 3 years	% 2.50 2.00 1.50 0.00	

^{*} **Deferred** and **Low Load** sales charge options no longer allow new deposits, subsequent deposits, new or existing PACs or switches in from other sales charge options. Switches within the same sales charge option are permitted. Existing investments in these sales charge options will remain invested and the existing sales charge schedule will apply to any withdrawals.

2. Ongoing Fund Expenses

The management expense ratio (MER) includes the management fee and operating expenses of the fund and, if applicable, any underlying fund(s). The MER includes the insurance cost for the guarantee. You don't pay these expenses directly. Additional fees will apply to the IncomePlus guarantee option and are paid out of the contract each year. The fund fee rate for this fund is a Level 4. MERs and guarantee fees affect you because they reduce the return you get on your investment. For details about how the guarantees work, see your Information Folder and Contract.

Guarantee option	MER (Annual rate as a % of the fund value)	Management fee (%)	Fund fee rate (%)
75 Series	2.77	2.19	_
IncomePlus	2.77	2.19	1.15

Trailing commission

Manulife pays a trailing commission of up to 1.00% of the value of your investments each year for as long as you own the fund. It is for the services and advice your advisor provides to you. The trailing commission is paid out of the management fee. You don't pay these expenses directly. The rate depends on the sales charge option you choose.

3. Other Fees

Trading Fees apply to all guarantee options and sales charge options and are paid to Manulife.

Fee	What you pay
Frequent Trading Fee 2% of the value of units you trade for switches exceeding 5 per year.	
Early Withdrawal Fee 2% of the value of units you sell or transfer within 90 days of buying them.	

What if I change my mind?

You can change your mind about your investment in a fund within two business days of the earlier of the date you received confirmation or five business days after it is mailed. You can also change your mind about subsequent transactions you make under the contract within two business days of the earlier of the date you received confirmation or five business days after it is mailed. In this case, the right to cancel only applies to the new transaction.

Unless otherwise noted, the investment objective of the underlying fund is the same or substantially similar as the segregated fund objective. Refer to the underlying fund Prospectus and/or the Investment Policy Statement (IPS) for the complete objective and strategy of the underlying fund.

Objective: The Fund aims to achieve a combination of a steady flow of income and the potential for capital gains. It invests primarily in a mix of Canadian equity securities, Canadian fixed income securities, U.S. commercial mortgage-backed securities, and U.S. higher yielding, lower quality fixed income securities, preferred stocks and convertible securities. The Fund can invest in these securities either directly or indirectly through investments in underlying funds.

Strategy: This Fund will invest in units of the underlying mutual fund or a substantially similar fund.

Information specific to the Elite sales charge option

Elite

This section shows the information specific to the Elite sales charge option of this fund. When investing a minimum of \$1 million dollars you may qualify for Elite pricing which offers a lower management expense ratio than other sales charge options in the same product.

What you pay

- For the Elite front-end sales charge option, you pay up to 3.0% of the amount you invest.
- These are separate fees in addition to the MER.

Guarantee option	Minimum investment (\$)	MER (%)	Management fee (%)	Net asset value per unit (\$)	Units outstanding
75 Series	1,000,000	2.11	1.69	22.5299	10
IncomePlus	1,000,000	2.11	1.69	22.5299	136,685

For more information

This summary may not contain all the information you need. Please read the Information Folder and Contract or you may contact us at:

Manulife

500 King Street North, Waterloo ON N2J4C6 www.manulifeim.ca Canada, Outside of Quebec 1-888-790-4387 Quebec & French Business 1-800-355-6776



Manulife Fidelity NorthStar GIF Select Ouick Facts

Date Fund Available: October 2006Underlying Fund Manager: Fidelity Investments Canada ULCTotal Fund Value: \$112,050,027Date Fund Created: January 2004Total Units Outstanding: 4,227,938Portfolio Turnover Rate: 13.14%

Guarantee option	Minimum investment (\$)	MER (%)	Management fee (%)	Net asset value per unit (\$)	Units outstanding
75 Series	2,500	3.18	2.56	24.4276	141,830

The GIF Select (original) contract is no longer available for new sales effective October 5, 2009, unless it is a sale resulting from a transfer from an existing GIF Select (original) contract. For information on the Flite sales charge option, refer to page 3.

What does the fund invest in?

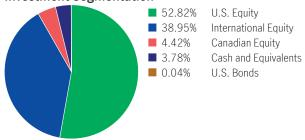
This segregated fund has a "fund-of-fund" structure and invests into the Fidelity NorthStar Fund. The underlying mutual fund trust holds primarily Canadian equities.

Top 10 investments (of the underlying fund)

p =	
Microsoft Corp.	2.59%
NVIDIA Corp.	2.07%
Metro Inc.	1.34%
Meta Platforms Inc. CI A	1.30%
Alphabet Inc. Cap Stk CI C	1.30%
Amazon.com Inc.	1.27%
Johnson & Johnson	1.07%
Imperial Brands PLC Shs	1.06%
Diageo PLC Shs	1.05%
Nestle S.A. Shs Nom	1.03%
Total	14.08%

Total investments: 822





Are there any guarantees?

This fund is being offered under an insurance contract. It comes with guarantees that may protect your investment if the markets go down. The MER includes a separate insurance fee that is charged for the guarantees. For details, please refer to the Information Folder and Contract.

How has the fund performed?

This section tells you how the fund has performed over the past 10 years for a contractholder who has chosen 75 Series. Returns are after the MER has been deducted.

It's important to note that this doesn't tell you how the fund will perform in the future.

Also, your actual return will depend on the guarantee option and sales charge option you choose and on your personal tax situation.

Average return

A person who invested \$1,000 in the fund and chose the 75 Series 10 years ago has \$1,830.99 on December 31, 2023. This works out to an average of 6.24% per year.

Year-by-year returns Any values close to zero may not be visible.

This chart shows how the fund has performed in each of the past 10 years for a contractholder who chose the 75 Series. In the last 10 years the fund was up in value 7 years and down in value 3 years.



For illustration purposes only. Actual segregated fund performance could be expected to vary and will depend on the guarantee option you choose.

How risky is it?

The value of your investments can go down. Please see the Information Folder for further details.



Who is this fund for?

This fund may be right for a person seeking the potential for growth and who is comfortable with the ups and downs of the equity market.

The following tables show the fees and expenses you could pay to invest in or sell units of the fund, and will depend on the guarantee option and sales charge option you choose. The ongoing fees and expenses are different for each guarantee option.

1. Sales Charges

Sales charge option	What you pay		How it works
Front End Sales Charge	Up to 5.0% of the amount you invest		You and your advisor decide on the rate The initial sales charge is deducted from the amount you invest. It is paid as a commission
Deferred Sales Charge (DSC) *	If you sell within: 1 year of buying 2 years of buying 3 years of buying 4 years of buying 5 years of buying 6 years of buying 7 years of buying After 7 years	% 5.50 5.00 5.00 4.00 4.00 3.00 2.00 0.00	The sales charge is deducted from the amount you sell You can sell up to 10% (20% for RRIF tax types) of your units each year without paying a sales charge You can switch to units of other funds within the same guarantee option and sales charge option without paying any sales charge. The sales charge schedule will be based on the date you invest in your first fund Any sales charge you pay goes to Manulife
Low Load Sales Charge *	If you sell within: 1 year of buying 2 years of buying 3 years of buying After 3 years	% 2.50 2.00 1.50 0.00	

^{*} **Deferred** and **Low Load** sales charge options no longer allow new deposits, subsequent deposits, new or existing PACs or switches in from other sales charge options. Switches within the same sales charge option are permitted. Existing investments in these sales charge options will remain invested and the existing sales charge schedule will apply to any withdrawals.

2. Ongoing Fund Expenses

The management expense ratio (MER) includes the management fee and operating expenses of the fund and, if applicable, any underlying fund(s). The MER includes the insurance cost for the guarantee. You don't pay these expenses directly. MERs and guarantee fees affect you because they reduce the return you get on your investment. For details about how the guarantees work, see your Information Folder and Contract.

Guarantee option	MER (Annual rate as a % of	Management fee	Fund fee
	the fund value)	(%)	rate (%)
75 Series	3.18	2.56	_

Trailing commission

Manulife pays a trailing commission of up to 1.00% of the value of your investments each year for as long as you own the fund. It is for the services and advice your advisor provides to you. The trailing commission is paid out of the management fee. You don't pay these expenses directly. The rate depends on the sales charge option you choose.

3. Other Fees

Trading Fees apply to all guarantee options and sales charge options and are paid to Manulife.

Fee	What you pay
Frequent Trading Fee	2% of the value of units you trade for switches exceeding 5 per year.
Early Withdrawal Fee	2% of the value of units you sell or transfer within 90 days of buying them.

What if I change my mind?

You can change your mind about your investment in a fund within two business days of the earlier of the date you received confirmation or five business days after it is mailed. You can also change your mind about subsequent transactions you make under the contract within two business days of the earlier of the date you received confirmation or five business days after it is mailed. In this case, the right to cancel only applies to the new transaction.

Unless otherwise noted, the investment objective of the underlying fund is the same or substantially similar as the segregated fund objective. Refer to the underlying fund Prospectus and/or the Investment Policy Statement (IPS) for the complete objective and strategy of the underlying fund.

Objective: The Fund aims to achieve long-term capital growth. It invests primarily in equity securities of companies anywhere in the world.

Strategy: This Fund will invest in units of the underlying mutual fund or a substantially similar fund.

Information specific to the Elite sales charge option

Elite

This section shows the information specific to the Elite sales charge option of this fund. When investing a minimum of \$1 million dollars you may qualify for Elite pricing which offers a lower management expense ratio than other sales charge options in the same product.

What you pay

- For the Elite front-end sales charge option, you pay up to 3.0% of the amount you invest.
- These are separate fees in addition to the MER.

Guarantee option	Minimum investment (\$)	MER (%)	Management fee (%)	Net asset value per unit (\$)	Units outstanding
75 Series	1,000,000	2.57	2.01	26.4880	11

For more information

This summary may not contain all the information you need. Please read the Information Folder and Contract or you may contact us at:

Manulife

500 King Street North, Waterloo ON N2J4C6 www.manulifeim.ca Canada, Outside of Quebec 1-888-790-4387 Quebec & French Business 1-800-355-6776



Manulife Fidelity True North GIF Select Quick Facts

Date Fund Available: July 2008Underlying Fund Manager: Fidelity Investments Canada ULCTotal Fund Value: \$227,251,383Date Fund Created: January 1997Total Units Outstanding: 6,854,018Portfolio Turnover Rate: 10.17%

Guarantee option	Minimum investment (\$)	MER (%)	Management fee (%)	Net asset value per unit (\$)	Units outstanding
75 Series	2,500	3.04	2.21	21.6494	166,678

The GIF Select (original) contract is no longer available for new sales effective October 5, 2009, unless it is a sale resulting from a transfer from an existing GIF Select (original) contract. For information on the Flite sales charge option, refer to page 3.

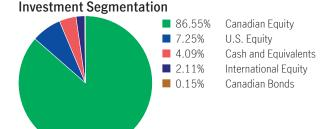
What does the fund invest in?

This segregated fund has a "fund-of-fund" structure and invests into the Fidelity True North Fund. The underlying mutual fund trust holds primarily Canadian equities.

Top 10 investments (of the underlying fund)

rop 10 mroomonto (or the underlying rand)	
Canadian National Railwaypany	4.96%
Royal Bank of Canada	4.95%
Rogers Communications Inc. CI B Non Vtg	3.87%
Toronto-Dominion Bank Com New	3.84%
Canadian Natural Resources Ltd.	3.70%
Alimentation Couche-Tard Inc. Multiple Vtg Sh	3.48%
Constellation Software Inc.	2.87%
Agnico-Eagle Mines Ltd.	2.82%
Intact Financial Corporation	2.69%
TMX Group Limited	2.52%
Total	35.70%

Total investments: 157



Are there any guarantees?

This fund is being offered under an insurance contract. It comes with guarantees that may protect your investment if the markets go down. The MER includes a separate insurance fee that is charged for the guarantees. For details, please refer to the Information Folder and Contract.

How has the fund performed?

This section tells you how the fund has performed over the past 10 years for a contractholder who has chosen 75 Series. Returns are after the MER has been deducted.

It's important to note that this doesn't tell you how the fund will perform in the future.

Also, your actual return will depend on the guarantee option and sales charge option you choose and on your personal tax situation.

Average return

A person who invested \$1,000 in the fund and chose the 75 Series 10 years ago has \$1,864.34 on December 31, 2023. This works out to an average of 6.43% per

Year-by-year returns Any values close to zero may not be visible.

This chart shows how the fund has performed in each of the past 10 years for a contractholder who chose the 75 Series. In the last 10 years the fund was up in value 7 years and down in value 3 years.



For illustration purposes only. Actual segregated fund performance could be expected to vary and will depend on the guarantee option you choose.

How risky is it?

The value of your investments can go down. Please see the Information Folder for further details.



Who is this fund for?

This fund may be right for a person seeking the potential for growth and who is comfortable with the ups and downs of the equity market.

The following tables show the fees and expenses you could pay to invest in or sell units of the fund, and will depend on the guarantee option and sales charge option you choose. The ongoing fees and expenses are different for each guarantee option.

1. Sales Charges

Sales charge option	What you pay		How it works
Front End Sales Charge	Up to 5.0% of the amount you invest		You and your advisor decide on the rate The initial sales charge is deducted from the amount you invest. It is paid as a commission
Deferred Sales Charge (DSC) *	If you sell within: 1 year of buying 2 years of buying 3 years of buying 4 years of buying 5 years of buying 6 years of buying 7 years of buying After 7 years	% 5.50 5.00 5.00 4.00 4.00 3.00 2.00 0.00	The sales charge is deducted from the amount you sell You can sell up to 10% (20% for RRIF tax types) of your units each year without paying a sales charge You can switch to units of other funds within the same guarantee option and sales charge option without paying any sales charge. The sales charge schedule will be based on the date you invest in your first fund Any sales charge you pay goes to Manulife
Low Load Sales Charge *	If you sell within: 1 year of buying 2 years of buying 3 years of buying After 3 years	% 2.50 2.00 1.50 0.00	

^{*} **Deferred** and **Low Load** sales charge options no longer allow new deposits, subsequent deposits, new or existing PACs or switches in from other sales charge options. Switches within the same sales charge option are permitted. Existing investments in these sales charge options will remain invested and the existing sales charge schedule will apply to any withdrawals.

2. Ongoing Fund Expenses

The management expense ratio (MER) includes the management fee and operating expenses of the fund and, if applicable, any underlying fund(s). The MER includes the insurance cost for the guarantee. You don't pay these expenses directly. MERs and guarantee fees affect you because they reduce the return you get on your investment. For details about how the guarantees work, see your Information Folder and Contract.

Guarantee option	MER (Annual rate as a % of	Management fee	Fund fee
	the fund value)	(%)	rate (%)
75 Series	3.04	2.21	_

Trailing commission

Manulife pays a trailing commission of up to 1.00% of the value of your investments each year for as long as you own the fund. It is for the services and advice your advisor provides to you. The trailing commission is paid out of the management fee. You don't pay these expenses directly. The rate depends on the sales charge option you choose.

3. Other Fees

Trading Fees apply to all guarantee options and sales charge options and are paid to Manulife.

Fee	What you pay
Frequent Trading Fee	2% of the value of units you trade for switches exceeding 5 per year.
Early Withdrawal Fee	2% of the value of units you sell or transfer within 90 days of buying them.

What if I change my mind?

You can change your mind about your investment in a fund within two business days of the earlier of the date you received confirmation or five business days after it is mailed. You can also change your mind about subsequent transactions you make under the contract within two business days of the earlier of the date you received confirmation or five business days after it is mailed. In this case, the right to cancel only applies to the new transaction.

Unless otherwise noted, the investment objective of the underlying fund is the same or substantially similar as the segregated fund objective. Refer to the underlying fund Prospectus and/or the Investment Policy Statement (IPS) for the complete objective and strategy of the underlying fund.

Objective: The Fund aims to achieve long-term capital growth. It invests primarily in equity securities of Canadian companies.

Strategy: This Fund will invest in units of the underlying mutual fund or a substantially similar fund.

Information specific to the Elite sales charge option

Elite

This section shows the information specific to the Elite sales charge option of this fund. When investing a minimum of \$1 million dollars you may qualify for Elite pricing which offers a lower management expense ratio than other sales charge options in the same product.

What you pay

- For the Elite front-end sales charge option, you pay up to 3.0% of the amount you invest.
- These are separate fees in addition to the MER.

Guarantee option	Minimum investment (\$)	MER (%)	Management fee (%)	Net asset value per unit (\$)	Units outstanding
75 Series	1,000,000	2.42	1.59	24.7290	11

For more information

This summary may not contain all the information you need. Please read the Information Folder and Contract or you may contact us at:

Manulife

500 King Street North, Waterloo ON N2J4C6 www.manulifeim.ca Canada, Outside of Quebec 1-888-790-4387 Quebec & French Business 1-800-355-6776



Manulife Focused Bundle GIF Select Quick Facts

Date Fund Available: April 2010Fund Manager: ManulifeTotal Fund Value: \$22,004,836Date Fund Created: October 2009Total Units Outstanding: 1,301,501Portfolio Turnover Rate: 19.95%

Guarantee option	Minimum investment (\$)	MER (%)	Management fee (%)	Net asset value per unit (\$)	Units outstanding
75 Series	2,500	2.93	1.89	16.7496	23,157
IncomePlus	25,000	2.93	1.89	16.7496	361,211

The GIF Select (original) contract is no longer available for new sales effective October 5, 2009, unless it is a sale resulting from a transfer from an existing GIF Select (original) contract. For information on the Elite sales charge option, refer to page 3.

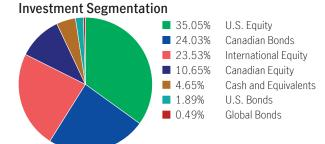
What does the fund invest in?

This segregated fund has a "fund-of-fund" structure that invests into a basket of funds which includes, but is not limited to, mutual funds. The underlying funds hold primarily Canadian equities and Canadian fixed income investments.

Top 10 investments

Total	100.23%
Manulife Dividend Income Plus Fund	20.08%
Manulife Bond Fund	30.49%
Manulife Global Franchise Fund	49.66%

Total investments: 3



Are there any guarantees?

This fund is being offered under an insurance contract. It comes with guarantees that may protect your investment if the markets go down. The MER includes a separate insurance fee that is charged for the guarantees. For details, please refer to the Information Folder and Contract.

How has the fund performed?

This section tells you how the fund has performed over the past 10 years for a contractholder who has chosen 75 Series. Returns are after the MER has been deducted.

It's important to note that this doesn't tell you how the fund will perform in the future. Also, your actual return will depend on the guarantee option and sales charge option you choose and on your personal tax situation.

Average return

A person who invested \$1,000 in the fund and chose the 75 Series 10 years ago has \$1,315.67 on December 31, 2023. This works out to an average of 2.78% per year.

Year-by-year returns Any values close to zero may not be visible.

This chart shows how the fund has performed in each of the past 10 years for a contractholder who chose the 75 Series. In the last 10 years the fund was up in value 6 years and down in value 4 years.



For illustration purposes only. Actual segregated fund performance could be expected to vary and will depend on the guarantee option you choose.

How risky is it?

The value of your investments can go down. Please see the Information Folder for further details.



Who is this fund for?

This fund may be right for a person seeking a balance of growth and interest income and who is comfortable with the ups and downs of the equity and bond markets.

The following tables show the fees and expenses you could pay to invest in or sell units of the fund, and will depend on the guarantee option and sales charge option you choose. The ongoing fees and expenses are different for each guarantee option.

1. Sales Charges

Sales charge option	What you pay		How it works
Front End Sales Charge	Up to 5.0% of the amount you invest		You and your advisor decide on the rate The initial sales charge is deducted from the amount you invest. It is paid as a commission
Deferred Sales Charge (DSC) *	If you sell within: 1 year of buying 2 years of buying 3 years of buying 4 years of buying 5 years of buying 6 years of buying 7 years of buying After 7 years	% 5.50 5.00 5.00 4.00 4.00 3.00 2.00 0.00	The sales charge is deducted from the amount you sell You can sell up to 10% (20% for RRIF tax types) of your units each year without paying a sales charge You can switch to units of other funds within the same guarantee option and sales charge option without paying any sales charge. The sales charge schedule will be based on the date you invest in your first fund Any sales charge you pay goes to Manulife
Low Load Sales Charge *	If you sell within: 1 year of buying 2 years of buying 3 years of buying After 3 years	% 2.50 2.00 1.50 0.00	

^{*} **Deferred** and **Low Load** sales charge options no longer allow new deposits, subsequent deposits, new or existing PACs or switches in from other sales charge options. Switches within the same sales charge option are permitted. Existing investments in these sales charge options will remain invested and the existing sales charge schedule will apply to any withdrawals.

2. Ongoing Fund Expenses

The management expense ratio (MER) includes the management fee and operating expenses of the fund and, if applicable, any underlying fund(s). The MER includes the insurance cost for the guarantee. You don't pay these expenses directly. Additional fees will apply to the IncomePlus guarantee option and are paid out of the contract each year. The fund fee rate for this fund is a Level 4. MERs and guarantee fees affect you because they reduce the return you get on your investment. For details about how the guarantees work, see your Information Folder and Contract.

Guarantee option	MER (Annual rate as a % of the fund value)	Management fee (%)	Fund fee rate (%)
75 Series	2.93	1.89	_
IncomePlus	2.93	1.89	1.15

Trailing commission

Manulife pays a trailing commission of up to 1.00% of the value of your investments each year for as long as you own the fund. It is for the services and advice your advisor provides to you. The trailing commission is paid out of the management fee. You don't pay these expenses directly. The rate depends on the sales charge option you choose.

3. Other Fees

Trading Fees apply to all guarantee options and sales charge options and are paid to Manulife.

Fee	What you pay	
Frequent Trading Fee	2% of the value of units you trade for switches exceeding 5 per year.	
Early Withdrawal Fee 2% of the value of units you sell or transfer within 90 days of buying them.		

What if I change my mind?

You can change your mind about your investment in a fund within two business days of the earlier of the date you received confirmation or five business days after it is mailed. You can also change your mind about subsequent transactions you make under the contract within two business days of the earlier of the date you received confirmation or five business days after it is mailed. In this case, the right to cancel only applies to the new transaction.

Objective: The objective of this fund is to provide growth and interest income by investing in a bundle of underlying Manulife mutual funds.

Strategy: This fund will invest in units of multiple underlying funds. The strategy for this fund is available through the Investment Policy Statement (IPS).

Information specific to the Elite sales charge option

Elite

This section shows the information specific to the Elite sales charge option of this fund. When investing a minimum of \$1 million dollars you may qualify for Elite pricing which offers a lower management expense ratio than other sales charge options in the same product.

What you pay

- For the Elite front-end sales charge option, you pay up to 3.0% of the amount you invest.
- These are separate fees in addition to the MER.

Guarantee option	Minimum investment (\$)	MER (%)	Management fee (%)	Net asset value per unit (\$)	Units outstanding
75 Series	1,000,000	2.15	1.27	18.7826	10
IncomePlus	1,000,000	2.15	1.27	18.7826	12,253

For more information

This summary may not contain all the information you need. Please read the Information Folder and Contract or you may contact us at:

Manulife

500 King Street North, Waterloo ON N2J4C6 www.manulifeim.ca Canada, Outside of Quebec 1-888-790-4387 Quebec & French Business 1-800-355-6776



Manulife Fundamental Balanced Class GIF Select Quick Facts

Date Fund Available: May 2020Underlying Fund Manager: Manulife Investment Management LimitedTotal Fund Value: \$82,604,807Date Fund Created: May 2020Total Units Outstanding: 6,799,551Portfolio Turnover Rate: 1.93%

Guarantee option	Minimum investment (\$)	MER (%)	Management fee (%)	Net asset value per unit (\$)	Units outstanding
75 Series	2,500	2.60	2.32	13.3909	69,535

The GIF Select (original) contract is no longer available for new sales effective October 5, 2009, unless it is a sale resulting from a transfer from an existing GIF Select (original) contract. For information on the Elite sales charge option, refer to page 3.

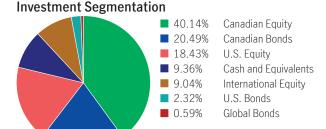
What does the fund invest in?

This segregated fund has a "fund-of-fund" structure and invests into the Manulife Fundamental Balanced Class. The underlying corporate class mutual fund holds primarily Canadian equities and Canadian fixed income investments.

Top 10 investments (of the underlying fund)

Canadian Pacific Kansas City Limited	2.99%
Royal Bank of Canada	2.64%
National Bank of Canada	2.57%
Gov. of Canada, 2/15/2024	2.38%
Bank of Montreal	2.32%
Lowe's Cos. Inc.	2.23%
Enbridge Inc.	2.04%
TMX Group Limited	2.00%
Diageo PLC Sponsored ADR Sponsored Adr New	1.96%
CCL Industries Inc. CI B	1.96%
Total	23.08%

Total investments: 645



Are there any guarantees?

This fund is being offered under an insurance contract. It comes with guarantees that may protect your investment if the markets go down. The MER includes a separate insurance fee that is charged for the guarantees. For details, please refer to the Information Folder and Contract.

How has the fund performed?

This section tells you how the fund has performed over the past 3 years for a contractholder who has chosen 75 Series. Returns are after the MER has been deducted.

It's important to note that this doesn't tell you how the fund will perform in the future.

Also, your actual return will depend on the guarantee option and sales charge option you choose and on your personal tax situation.

Average return

A person who invested \$1,000 in the fund and chose the 75 Series on May 4, 2020 has \$1,339.97 on December 31, 2023. This works out to an average of 8.33% per

Year-by-year returns Any values close to zero may not be visible.

This chart shows how the fund has performed in each of the past 3 years for a contractholder who chose the 75 Series. In the last 3 years the fund was up in value 2 years and down in value 1 year.



For illustration purposes only. Actual segregated fund performance could be expected to vary and will depend on the guarantee option you choose.

How risky is it?

The value of your investments can go down. Please see the Information Folder for further details.



Who is this fund for?

This fund may be right for a person seeking a balance of growth and interest income and who is comfortable with the ups and downs of the equity and bond markets.

The following tables show the fees and expenses you could pay to invest in or sell units of the fund, and will depend on the guarantee option and sales charge option you choose. The ongoing fees and expenses are different for each guarantee option.

1. Sales Charges

Sales charge option	What you pay		How it works
Front End Sales Charge	Up to 5.0% of the amount you invest		You and your advisor decide on the rate The initial sales charge is deducted from the amount you invest. It is paid as a commission
Deferred Sales Charge (DSC) *	If you sell within: 1 year of buying 2 years of buying 3 years of buying 4 years of buying 5 years of buying 6 years of buying 7 years of buying After 7 years	% 5.50 5.00 5.00 4.00 4.00 3.00 2.00 0.00	The sales charge is deducted from the amount you sell You can sell up to 10% (20% for RRIF tax types) of your units each year without paying a sales charge You can switch to units of other funds within the same guarantee option and sales charge option without paying any sales charge. The sales charge schedule will be based on the date you invest in your first fund Any sales charge you pay goes to Manulife
Low Load Sales Charge *	If you sell within: 1 year of buying 2 years of buying 3 years of buying After 3 years	% 2.50 2.00 1.50 0.00	

^{*} Deferred and Low Load sales charge options no longer allow new deposits, subsequent deposits, new or existing PACs or switches in from other sales charge options. Switches within the same sales charge option are permitted. Existing investments in these sales charge options will remain invested and the existing sales charge schedule will apply to any withdrawals.

2. Ongoing Fund Expenses

The management expense ratio (MER) includes the management fee and operating expenses of the fund and, if applicable, any underlying fund(s). The MER includes the insurance cost for the guarantee. You don't pay these expenses directly. MERs and guarantee fees affect you because they reduce the return you get on your investment. For details about how the guarantees work, see your Information Folder and Contract.

Guarantee option	MER (Annual rate as a % of	Management fee	Fund fee
	the fund value)	(%)	rate (%)
75 Series	2.60	2.32	_

Trailing commission

Manulife pays a trailing commission of up to 1.00% of the value of your investments each year for as long as you own the fund. It is for the services and advice your advisor provides to you. The trailing commission is paid out of the management fee. You don't pay these expenses directly. The rate depends on the sales charge option you choose.

3. Other Fees

Trading Fees apply to all guarantee options and sales charge options and are paid to Manulife.

Fee	What you pay
Frequent Trading Fee	2% of the value of units you trade for switches exceeding 5 per year.
Early Withdrawal Fee	2% of the value of units you sell or transfer within 90 days of buying them.

What if I change my mind?

You can change your mind about your investment in a fund within two business days of the earlier of the date you received confirmation or five business days after it is mailed. You can also change your mind about subsequent transactions you make under the contract within two business days of the earlier of the date you received confirmation or five business days after it is mailed. In this case, the right to cancel only applies to the new transaction.

Unless otherwise noted, the investment objective of the underlying fund is the same or substantially similar as the segregated fund objective. Refer to the underlying fund Prospectus and/or the Investment Policy Statement (IPS) for the complete objective and strategy of the underlying fund.

Objective: The Manulife Fundamental Balanced Class fund seeks to provide long-term total return by investing primarily in a diversified portfolio of Canadian equity, fixed income and money market securities.

Strategy: This Fund will invest in units of the underlying mutual fund or a substantially similar fund.

Information specific to the Elite sales charge option

Elite

This section shows the information specific to the Elite sales charge option of this fund. When investing a minimum of \$1 million dollars you may qualify for Elite pricing which offers a lower management expense ratio than other sales charge options in the same product.

What you pay

- For the Elite front-end sales charge option, you pay up to 3.0% of the amount you invest.
- These are separate fees in addition to the MER.

Guarantee option	Minimum investment (\$)	MER (%)	Management fee (%)	Net asset value per unit (\$)	Units outstanding
75 Series	1,000,000	1.79	1.57	13.8610	10

For more information

This summary may not contain all the information you need. Please read the Information Folder and Contract or you may contact us at:

Manulife

500 King Street North, Waterloo ON N2J4C6 www.manulifeim.ca Canada, Outside of Quebec 1-888-790-4387 Quebec & French Business 1-800-355-6776



Manulife Fundamental Dividend GIF Select Quick Facts

Date Fund Available: May 2019Underlying Fund Manager: Manulife Investment Management LimitedTotal Fund Value: \$225,387,495Date Fund Created: October 2007Total Units Outstanding: 10,595,549Portfolio Turnover Rate: 4.40%

Guarantee option	Minimum investment (\$)	MER (%)	Management fee (%)	Net asset value per unit (\$)	Units outstanding
75 Series	2,500	2.77	2.47	13.2682	27,876

The GIF Select (original) contract is no longer available for new sales effective October 5, 2009, unless it is a sale resulting from a transfer from an existing GIF Select (original) contract. For information on the Elite sales charge option, refer to page 3.

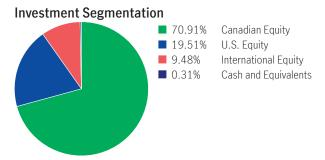
What does the fund invest in?

This segregated fund has a "fund-of-fund" structure and invests into the Manulife Fundamental Dividend Fund. The underlying mutual fund trust holds primarily Canadian and foreign equities.

Top 10 investments (of the underlying fund)

Toronto-Dominion Bank Com New	8.00%
Suncor Energy Inc.	6.02%
Enbridge Inc.	5.38%
Bank of Montreal	4.93%
Sun Life Financial Inc.	4.38%
Canadian National Railwaypany	3.68%
Royal Bank of Canada	3.59%
Telus Corp.	3.28%
Microsoft Corp.	3.13%
Oracle Corp.	2.94%
Total	45.33%

Total investments: 41



Are there any guarantees?

This fund is being offered under an insurance contract. It comes with guarantees that may protect your investment if the markets go down. The MER includes a separate insurance fee that is charged for the guarantees. For details, please refer to the Information Folder and Contract.

How has the fund performed?

This section tells you how the fund has performed over the past 4 years for a contractholder who has chosen 75 Series. Returns are after the MER has been deducted.

It's important to note that this doesn't tell you how the fund will perform in the future.

Also, your actual return will depend on the guarantee option and sales charge option you choose and on your personal tax situation.

Average return

A person who invested \$1,000 in the fund and chose the 75 Series on May 27, 2019 has \$1,327.49 on December 31, 2023. This works out to an average of 6.36% per year.

Year-by-year returns Any values close to zero may not be visible.

This chart shows how the fund has performed in each of the past 4 years for a contractholder who chose the 75 Series. In the last 4 years the fund was up in value 2 years and down in value 2 years.



For illustration purposes only. Actual segregated fund performance could be expected to vary and will depend on the guarantee option you choose.

How risky is it?

The value of your investments can go down. Please see the Information Folder for further details.



Who is this fund for?

This Fund may be right for people seeking potential capital growth and income. They are comfortable with the risks of investing in equities.

The following tables show the fees and expenses you could pay to invest in or sell units of the fund, and will depend on the guarantee option and sales charge option you choose. The ongoing fees and expenses are different for each guarantee option.

1. Sales Charges

Sales charge option	What you pay		How it works
Front End Sales Charge	Up to 5.0% of the amount you invest		You and your advisor decide on the rate The initial sales charge is deducted from the amount you invest. It is paid as a commission
Deferred Sales Charge (DSC) *	If you sell within: 1 year of buying 2 years of buying 3 years of buying 4 years of buying 5 years of buying 6 years of buying 7 years of buying After 7 years	% 5.50 5.00 5.00 4.00 4.00 3.00 2.00 0.00	The sales charge is deducted from the amount you sell You can sell up to 10% (20% for RRIF tax types) of your units each year without paying a sales charge You can switch to units of other funds within the same guarantee option and sales charge option without paying any sales charge. The sales charge schedule will be based on the date you invest in your first fund Any sales charge you pay goes to Manulife
Low Load Sales Charge *	If you sell within: 1 year of buying 2 years of buying 3 years of buying After 3 years	% 2.50 2.00 1.50 0.00	

^{*} **Deferred** and **Low Load** sales charge options no longer allow new deposits, subsequent deposits, new or existing PACs or switches in from other sales charge options. Switches within the same sales charge option are permitted. Existing investments in these sales charge options will remain invested and the existing sales charge schedule will apply to any withdrawals.

2. Ongoing Fund Expenses

The management expense ratio (MER) includes the management fee and operating expenses of the fund and, if applicable, any underlying fund(s). The MER includes the insurance cost for the guarantee. You don't pay these expenses directly. MERs and guarantee fees affect you because they reduce the return you get on your investment. For details about how the guarantees work, see your Information Folder and Contract.

Guarantee option	MER (Annual rate as a % of	Management fee	Fund fee
	the fund value)	(%)	rate (%)
75 Series	2.77	2.47	_

Trailing commission

Manulife pays a trailing commission of up to 1.00% of the value of your investments each year for as long as you own the fund. It is for the services and advice your advisor provides to you. The trailing commission is paid out of the management fee. You don't pay these expenses directly. The rate depends on the sales charge option you choose.

3. Other Fees

Trading Fees apply to all guarantee options and sales charge options and are paid to Manulife.

Fee	What you pay
Frequent Trading Fee	2% of the value of units you trade for switches exceeding 5 per year.
Early Withdrawal Fee	2% of the value of units you sell or transfer within 90 days of buying them.

What if I change my mind?

You can change your mind about your investment in a fund within two business days of the earlier of the date you received confirmation or five business days after it is mailed. You can also change your mind about subsequent transactions you make under the contract within two business days of the earlier of the date you received confirmation or five business days after it is mailed. In this case, the right to cancel only applies to the new transaction.

Unless otherwise noted, the investment objective of the underlying fund is the same or substantially similar as the segregated fund objective. Refer to the underlying fund Prospectus and/or the Investment Policy Statement (IPS) for the complete objective and strategy of the underlying fund.

Objective: This Canadian Equity Fund seeks to generate a combination of capital growth and income by primarily investing in a diversified portfolio of high-yielding equity and equity-type securities. The Fund may also invest in fixed income investments and money market instruments.

Strategy: This Fund will invest in units of the underlying mutual fund or a substantially similar fund.

Information specific to the Elite sales charge option

Elite

This section shows the information specific to the Elite sales charge option of this fund. When investing a minimum of \$1 million dollars you may qualify for Elite pricing which offers a lower management expense ratio than other sales charge options in the same product.

What you pay

- For the Elite front-end sales charge option, you pay up to 3.0% of the amount you invest.
- These are separate fees in addition to the MER.

Guarantee option	Minimum investment (\$)	MER (%)	Management fee (%)	Net asset value per unit (\$)	Units outstanding
75 Series	2,500	2.20	1.93	13.5370	10

For more information

This summary may not contain all the information you need. Please read the Information Folder and Contract or you may contact us at:

Manulife

500 King Street North, Waterloo ON N2J4C6 www.manulifeim.ca Canada, Outside of Quebec 1-888-790-4387 Quebec & French Business 1-800-355-6776



Manulife Fundamental Equity GIF Select Ouick Facts

Date Fund Available: October 2006Underlying Fund Manager: Manulife Investment Management LimitedTotal Fund Value: \$352,358,604Date Fund Created: January 2004Total Units Outstanding: 12,697,437Portfolio Turnover Rate: 11.04%

Guarantee option	Minimum investment (\$)	MER (%)	Management fee (%)	Net asset value per unit (\$)	Units outstanding
75 Series	2,500	2.73	2.15	29.4237	250,022

The GIF Select (original) contract is no longer available for new sales effective October 5, 2009, unless it is a sale resulting from a transfer from an existing GIF Select (original) contract. For information on the Flite sales charge option, refer to page 3.

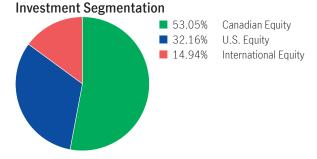
What does the fund invest in?

This segregated fund has a "fund-of-fund" structure and invests into the Manulife Fundamental Equity Fund. The underlying mutual fund trust holds primarily Canadian equities.

Top 10 investments (of the underlying fund)

Canadian Pacific Kansas City Limited	4.87%
TMX Group Limited	3.63%
Lowe's Cos. Inc.	3.38%
Microsoft Corp.	3.20%
Constellation Software Inc.	3.19%
Elevance Health Inc.	3.12%
Intact Financial Corporation	3.08%
CCL Industries Inc. CI B	3.06%
McDonald's Corp.	3.01%
Abbott Laboratories	2.94%
Total	33.49%

Total investments: 82



Are there any guarantees?

This fund is being offered under an insurance contract. It comes with guarantees that may protect your investment if the markets go down. The MER includes a separate insurance fee that is charged for the guarantees. For details, please refer to the Information Folder and Contract.

How has the fund performed?

This section tells you how the fund has performed over the past 10 years for a contractholder who has chosen 75 Series. Returns are after the MER has been deducted.

It's important to note that this doesn't tell you how the fund will perform in the future.

Also, your actual return will depend on the guarantee option and sales charge option you choose and on your personal tax situation.

Average return

A person who invested \$1,000 in the fund and chose the 75 Series 10 years ago has \$2,381.18 on December 31, 2023. This works out to an average of 9.06% per year

Year-by-year returns Any values close to zero may not be visible.

This chart shows how the fund has performed in each of the past 10 years for a contractholder who chose the 75 Series. In the last 10 years the fund was up in value 8 years and down in value 2 years.



For illustration purposes only. Actual segregated fund performance could be expected to vary and will depend on the guarantee option you choose.

How risky is it?

The value of your investments can go down. Please see the Information Folder for further details.



Who is this fund for?

This fund may be right for a person seeking the potential for growth and who is comfortable with the ups and downs of the equity market.

The following tables show the fees and expenses you could pay to invest in or sell units of the fund, and will depend on the guarantee option and sales charge option you choose. The ongoing fees and expenses are different for each guarantee option.

1. Sales Charges

Sales charge option	What you pay		How it works
Front End Sales Charge	Up to 5.0% of the amount you invest		You and your advisor decide on the rate The initial sales charge is deducted from the amount you invest. It is paid as a commission
Deferred Sales Charge (DSC) *	If you sell within: 1 year of buying 2 years of buying 3 years of buying 4 years of buying 5 years of buying 6 years of buying 7 years of buying After 7 years	% 5.50 5.00 5.00 4.00 4.00 3.00 2.00 0.00	The sales charge is deducted from the amount you sell You can sell up to 10% (20% for RRIF tax types) of your units each year without paying a sales charge You can switch to units of other funds within the same guarantee option and sales charge option without paying any sales charge. The sales charge schedule will be based on the date you invest in your first fund Any sales charge you pay goes to Manulife
Low Load Sales Charge *	If you sell within: 1 year of buying 2 years of buying 3 years of buying After 3 years	% 2.50 2.00 1.50 0.00	

^{*} **Deferred** and **Low Load** sales charge options no longer allow new deposits, subsequent deposits, new or existing PACs or switches in from other sales charge options. Switches within the same sales charge option are permitted. Existing investments in these sales charge options will remain invested and the existing sales charge schedule will apply to any withdrawals.

2. Ongoing Fund Expenses

The management expense ratio (MER) includes the management fee and operating expenses of the fund and, if applicable, any underlying fund(s). The MER includes the insurance cost for the guarantee. You don't pay these expenses directly. MERs and guarantee fees affect you because they reduce the return you get on your investment. For details about how the guarantees work, see your Information Folder and Contract.

Guarantee option	MER (Annual rate as a % of	Management fee	Fund fee
	the fund value)	(%)	rate (%)
75 Series	2.73	2.15	_

Trailing commission

Manulife pays a trailing commission of up to 1.00% of the value of your investments each year for as long as you own the fund. It is for the services and advice your advisor provides to you. The trailing commission is paid out of the management fee. You don't pay these expenses directly. The rate depends on the sales charge option you choose.

3. Other Fees

Trading Fees apply to all guarantee options and sales charge options and are paid to Manulife.

Fee	What you pay
Frequent Trading Fee	2% of the value of units you trade for switches exceeding 5 per year.
Early Withdrawal Fee	2% of the value of units you sell or transfer within 90 days of buying them.

What if I change my mind?

You can change your mind about your investment in a fund within two business days of the earlier of the date you received confirmation or five business days after it is mailed. You can also change your mind about subsequent transactions you make under the contract within two business days of the earlier of the date you received confirmation or five business days after it is mailed. In this case, the right to cancel only applies to the new transaction.

Unless otherwise noted, the investment objective of the underlying fund is the same or substantially similar as the segregated fund objective. Refer to the underlying fund Prospectus and/or the Investment Policy Statement (IPS) for the complete objective and strategy of the underlying fund.

Objective: The Fund seeks to obtain long-term capital appreciation by investing primarily in Canadian equity securities.

Strategy: This Fund will invest in units of the underlying mutual fund or a substantially similar fund.

Information specific to the Elite sales charge option

Elite

This section shows the information specific to the Elite sales charge option of this fund. When investing a minimum of \$1 million dollars you may qualify for Elite pricing which offers a lower management expense ratio than other sales charge options in the same product.

What you pay

- For the Elite front-end sales charge option, you pay up to 3.0% of the amount you invest.
- These are separate fees in addition to the MER.

Guarantee option	Minimum investment (\$)	MER (%)	Management fee (%)	Net asset value per unit (\$)	Units outstanding
75 Series	1,000,000	1.99	1.54	31.2411	10

For more information

This summary may not contain all the information you need. Please read the Information Folder and Contract or you may contact us at:

Manulife

500 King Street North, Waterloo ON N2J4C6 www.manulifeim.ca Canada, Outside of Quebec 1-888-790-4387 Quebec & French Business 1-800-355-6776



Manulife Fundamental Income GIF Select Quick Facts

Date Fund Available: August 2015Underlying Fund Manager: Manulife Investment Management LimitedTotal Fund Value: \$804,304,382Date Fund Created: August 2015Total Units Outstanding: 57,052,394Portfolio Turnover Rate: 3.64%

Guarantee option	Minimum investment (\$)	MER (%)	Management fee (%)	Net asset value per unit (\$)	Units outstanding
75 Series	2,500	2.65	1.72	14.2268	1,178,526
IncomePlus	25,000	2.65	1.72	14.2268	21,369,938

The GIF Select (original) contract is no longer available for new sales effective October 5, 2009, unless it is a sale resulting from a transfer from an existing GIF Select (original) contract. For information on the Elite sales charge option, refer to page 3.

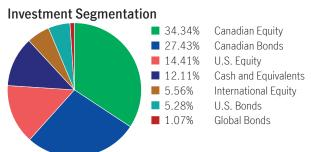
What does the fund invest in?

This segregated fund has a "fund-of-fund" structure and invests into the Manulife Fundamental Income Fund. The underlying mutual fund trust holds primarily Canadian equities and fixed income investments.

Top 10 investments (of the underlying fund)

	•
Toronto-Dominion Bank Com New	3.34%
Constellation Software Inc.	2.35%
Canadian National Railwaypany	2.24%
Canadian Pacific Kansas City Limited	2.22%
TMX Group Limited	2.02%
Microsoft Corp.	1.84%
Bank of Montreal	1.83%
Intact Financial Corporation	1.78%
Empire Co. Ltd. Cl A	1.71%
Province of Ontario, 2.55%, 12/2/2052	1.52%
Total	20.84%

Total investments: 346



Are there any guarantees?

This fund is being offered under an insurance contract. It comes with guarantees that may protect your investment if the markets go down. The MER includes a separate insurance fee that is charged for the guarantees. For details, please refer to the Information Folder and Contract.

How has the fund performed?

This section tells you how the fund has performed over the past 8 years for a contractholder who has chosen 75 Series. Returns are after the MER has been deducted.

It's important to note that this doesn't tell you how the fund will perform in the future.

Also, your actual return will depend on the guarantee option and sales charge option you choose and on your personal tax situation.

Average return

A person who invested \$1,000 in the fund and chose the 75 Series on August 24, 2015 has \$1,423.01 on December 31, 2023. This works out to an average of 4.31% per year.

Year-by-year returns Any values close to zero may not be visible.

This chart shows how the fund has performed in each of the past 8 years for a contractholder who chose the 75 Series. In the last 8 years the fund was up in value 6 years and down in value 2 years.



For illustration purposes only. Actual segregated fund performance could be expected to vary and will depend on the guarantee option you choose.

How risky is it?

The value of your investments can go down. Please see the Information Folder for further details.



Who is this fund for?

This fund may be right for a person seeking a balance of growth and interest income and who is comfortable with the ups and downs of the equity market.

The following tables show the fees and expenses you could pay to invest in or sell units of the fund, and will depend on the guarantee option and sales charge option you choose. The ongoing fees and expenses are different for each guarantee option.

1. Sales Charges

Sales charge option	What you pay		How it works
Front End Sales Charge	Up to 5.0% of the amount you invest		You and your advisor decide on the rate The initial sales charge is deducted from the amount you invest. It is paid as a commission
Deferred Sales Charge (DSC) *	If you sell within: 1 year of buying 2 years of buying 3 years of buying 4 years of buying 5 years of buying 6 years of buying 7 years of buying After 7 years	% 5.50 5.00 5.00 4.00 4.00 3.00 2.00	The sales charge is deducted from the amount you sell You can sell up to 10% (20% for RRIF tax types) of your units each year without paying a sales charge You can switch to units of other funds within the same guarantee option and sales charge option without paying any sales charge. The sales charge schedule will be based on the date you invest in your first fund Any sales charge you pay goes to Manulife
Low Load Sales Charge *	If you sell within: 1 year of buying 2 years of buying 3 years of buying After 3 years	% 2.50 2.00 1.50 0.00	

^{*} **Deferred** and **Low Load** sales charge options no longer allow new deposits, subsequent deposits, new or existing PACs or switches in from other sales charge options. Switches within the same sales charge option are permitted. Existing investments in these sales charge options will remain invested and the existing sales charge schedule will apply to any withdrawals.

2. Ongoing Fund Expenses

The management expense ratio (MER) includes the management fee and operating expenses of the fund and, if applicable, any underlying fund(s). The MER includes the insurance cost for the guarantee. You don't pay these expenses directly. Additional fees will apply to the IncomePlus guarantee option and are paid out of the contract each year. The fund fee rate for this fund is a Level 4. MERs and guarantee fees affect you because they reduce the return you get on your investment. For details about how the guarantees work, see your Information Folder and Contract.

Guarantee option	MER (Annual rate as a % of the fund value)	Management fee (%)	Fund fee rate (%)
75 Series	2.65	1.72	_
IncomePlus	2.65	1.72	1.15

Trailing commission

Manulife pays a trailing commission of up to 1.00% of the value of your investments each year for as long as you own the fund. It is for the services and advice your advisor provides to you. The trailing commission is paid out of the management fee. You don't pay these expenses directly. The rate depends on the sales charge option you choose.

3. Other Fees

Trading Fees apply to all guarantee options and sales charge options and are paid to Manulife.

Fee	What you pay	
Frequent Trading Fee 2% of the value of units you trade for switches exceeding 5 per year.		
Early Withdrawal Fee 2% of the value of units you sell or transfer within 90 days of buying them.		

What if I change my mind?

You can change your mind about your investment in a fund within two business days of the earlier of the date you received confirmation or five business days after it is mailed. You can also change your mind about subsequent transactions you make under the contract within two business days of the earlier of the date you received confirmation or five business days after it is mailed. In this case, the right to cancel only applies to the new transaction.

Unless otherwise noted, the investment objective of the underlying fund is the same or substantially similar as the segregated fund objective. Refer to the underlying fund Prospectus and/or the Investment Policy Statement (IPS) for the complete objective and strategy of the underlying fund.

Objective: This Balanced Fund aims to provide a regular flow of monthly revenue. The Fund invests primarily in equities and fixed income investments. These securities can be Canadian or foreign.

Strategy: This Fund will invest in units of the underlying mutual fund or a substantially similar fund.

Information specific to the Elite sales charge option

Elite

This section shows the information specific to the Elite sales charge option of this fund. When investing a minimum of \$1 million dollars you may qualify for Elite pricing which offers a lower management expense ratio than other sales charge options in the same product.

What you pay

- For the Elite front-end sales charge option, you pay up to 3.0% of the amount you invest.
- These are separate fees in addition to the MER.

Guarantee option	Minimum investment (\$)	MER (%)	Management fee (%)	Net asset value per unit (\$)	Units outstanding
75 Series	1,000,000	1.89	1.04	15.0981	11
IncomePlus	1,000,000	1.89	1.04	15.0981	361,297

For more information

This summary may not contain all the information you need. Please read the Information Folder and Contract or you may contact us at:

Manulife

500 King Street North, Waterloo ON N2J4C6 www.manulifeim.ca Canada, Outside of Quebec 1-888-790-4387 Quebec & French Business 1-800-355-6776



Manulife Global All-Cap Focused GIF Select Ouick Facts

Date Fund Available: October 2010Underlying Fund Manager: Manulife Investment Management LimitedTotal Fund Value: \$4,965,134Date Fund Created: October 2010Total Units Outstanding: 273,826Portfolio Turnover Rate: 1.82%

Guarantee option	Minimum investment (\$)	MER (%)	Management fee (%)	Net asset value per unit (\$)	Units outstanding
75 Series	2,500	2.89	2.13	18.8794	17,008

The GIF Select (original) contract is no longer available for new sales effective October 5, 2009, unless it is a sale resulting from a transfer from an existing GIF Select (original) contract. For information on the Flite sales charge option, refer to page 3.

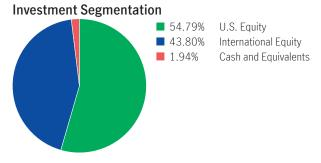
What does the fund invest in?

This segregated fund has a "fund-of-fund" structure and invests into the Manulife Global All Cap Focused Fund. The underlying mutual fund trust holds primarily foreign equities.

Top 10 investments (of the underlying fund)

Microsoft Corp.	5.36%
Sumitomo Mitsui Financial Group Inc. Shs	4.08%
Alphabet Inc. CI A	3.42%
Samsung Electronics Co. Ltd. Pfd Shs Non -Voting	3.22%
CRH PLC Shs	3.17%
ConocoPhillips	3.03%
Compagnie de Saint-Gobain Shs	3.00%
ING Groep N.V. Ing Groep N V	2.99%
Philip Morris International Inc.	2.99%
Apple Inc.	2.95%
Total	34.20%

Total investments: 51



Are there any guarantees?

This fund is being offered under an insurance contract. It comes with guarantees that may protect your investment if the markets go down. The MER includes a separate insurance fee that is charged for the guarantees. For details, please refer to the Information Folder and Contract.

How has the fund performed?

This section tells you how the fund has performed over the past 10 years for a contractholder who has chosen 75 Series. Returns are after the MER has been deducted.

It's important to note that this doesn't tell you how the fund will perform in the future.

Also, your actual return will depend on the guarantee option and sales charge option you choose and on your personal tax situation.

Average return

A person who invested \$1,000 in the fund and chose the 75 Series 10 years ago has \$1,560.84 on December 31, 2023. This works out to an average of 4.55% per

Year-by-year returns Any values close to zero may not be visible.

This chart shows how the fund has performed in each of the past 10 years for a contractholder who chose the 75 Series. In the last 10 years the fund was up in value 7 years and down in value 3 years.



For illustration purposes only. Actual segregated fund performance could be expected to vary and will depend on the guarantee option you choose.

How risky is it?

The value of your investments can go down. Please see the Information Folder for further details.



Who is this fund for?

This fund may be right for a person seeking the potential for growth and who is comfortable with the ups and downs of the equity market.

The following tables show the fees and expenses you could pay to invest in or sell units of the fund, and will depend on the guarantee option and sales charge option you choose. The ongoing fees and expenses are different for each guarantee option.

1. Sales Charges

Sales charge option	What you pay		How it works
Front End Sales Charge	Up to 5.0% of the amount you invest		You and your advisor decide on the rate The initial sales charge is deducted from the amount you invest. It is paid as a commission
Deferred Sales Charge (DSC) *	If you sell within: 1 year of buying 2 years of buying 3 years of buying 4 years of buying 5 years of buying 6 years of buying 7 years of buying After 7 years	% 5.50 5.00 5.00 4.00 4.00 3.00 2.00 0.00	The sales charge is deducted from the amount you sell You can sell up to 10% (20% for RRIF tax types) of your units each year without paying a sales charge You can switch to units of other funds within the same guarantee option and sales charge option without paying any sales charge. The sales charge schedule will be based on the date you invest in your first fund Any sales charge you pay goes to Manulife
Low Load Sales Charge *	If you sell within: 1 year of buying 2 years of buying 3 years of buying After 3 years	% 2.50 2.00 1.50 0.00	

^{*} **Deferred** and **Low Load** sales charge options no longer allow new deposits, subsequent deposits, new or existing PACs or switches in from other sales charge options. Switches within the same sales charge option are permitted. Existing investments in these sales charge options will remain invested and the existing sales charge schedule will apply to any withdrawals.

2. Ongoing Fund Expenses

The management expense ratio (MER) includes the management fee and operating expenses of the fund and, if applicable, any underlying fund(s). The MER includes the insurance cost for the guarantee. You don't pay these expenses directly. MERs and guarantee fees affect you because they reduce the return you get on your investment. For details about how the guarantees work, see your Information Folder and Contract.

Guarantee option	MER (Annual rate as a % of	Management fee	Fund fee
	the fund value)	(%)	rate (%)
75 Series	2.89	2.13	_

Trailing commission

Manulife pays a trailing commission of up to 1.00% of the value of your investments each year for as long as you own the fund. It is for the services and advice your advisor provides to you. The trailing commission is paid out of the management fee. You don't pay these expenses directly. The rate depends on the sales charge option you choose.

3. Other Fees

Trading Fees apply to all guarantee options and sales charge options and are paid to Manulife.

Fee	What you pay
Frequent Trading Fee	2% of the value of units you trade for switches exceeding 5 per year.
Early Withdrawal Fee 2% of the value of units you sell or transfer within 90 days of buying them.	

What if I change my mind?

You can change your mind about your investment in a fund within two business days of the earlier of the date you received confirmation or five business days after it is mailed. You can also change your mind about subsequent transactions you make under the contract within two business days of the earlier of the date you received confirmation or five business days after it is mailed. In this case, the right to cancel only applies to the new transaction.

Unless otherwise noted, the investment objective of the underlying fund is the same or substantially similar as the segregated fund objective. Refer to the underlying fund Prospectus and/or the Investment Policy Statement (IPS) for the complete objective and strategy of the underlying fund.

Objective: The Fund aims to protect capital and achieve maximum long-term capital growth by benefiting from diversification which global capital markets offer to investors by investing primarily in equity securities of companies operating in world markets.

Strategy: This Fund will invest in units of the underlying mutual fund or a substantially similar fund.

Information specific to the Elite sales charge option

Elite

This section shows the information specific to the Elite sales charge option of this fund. When investing a minimum of \$1 million dollars you may qualify for Elite pricing which offers a lower management expense ratio than other sales charge options in the same product.

What you pay

- For the Elite front-end sales charge option, you pay up to 3.0% of the amount you invest.
- These are separate fees in addition to the MER.

Guarantee option	Minimum investment (\$)	MER (%)	Management fee (%)	Net asset value per unit (\$)	Units outstanding
75 Series	1,000,000	2.23	1.42	21.1689	10

For more information

This summary may not contain all the information you need. Please read the Information Folder and Contract or you may contact us at:

Manulife

500 King Street North, Waterloo ON N2J4C6 www.manulifeim.ca Canada, Outside of Quebec 1-888-790-4387 Quebec & French Business 1-800-355-6776



Manulife Global Balanced GIF Select

Quick Facts

Date Fund Available: October 2016Underlying Fund Manager: Manulife Investment Management LimitedTotal Fund Value: \$1,265,986,420Date Fund Created: October 2013Total Units Outstanding: 68,251,503Portfolio Turnover Rate: 4.59%

Guarantee option	Minimum investment (\$)	MER (%)	Management fee (%)	Net asset value per unit (\$)	Units outstanding
75 Series	2,500	2.63	1.99	15.1067	1,954,976

The GIF Select (original) contract is no longer available for new sales effective October 5, 2009, unless it is a sale resulting from a transfer from an existing GIF Select (original) contract. For information on the Flite sales charge option, refer to page 3.

What does the fund invest in?

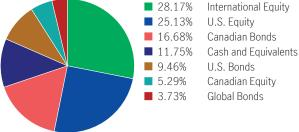
This segregated fund has a "fund-of-fund" structure and invests into the Manulife Global Balanced Fund. The underlying mutual fund trust holds primarily foreign equities and foreign fixed income investments.

Top 10 investments (of the underlying fund)

Gov. of Canada, 2/15/2024	2.92%
Marsh & McLennan Cos.	2.71%
Alimentation Couche-Tard Inc.	2.62%
Publicis Groupe S.A. Shs	2.50%
Microsoft Corp.	2.37%
Wolters Kluwer N.V. Shs	2.36%
UnitedHealth Group Inc.	2.26%
CGI Inc. CI A Sub Vtg	2.16%
Aon PLC Shs CI A	1.79%
KDDI Corp. Shs	1.75%
Total	23.44%

Total investments: 641





Are there any guarantees?

This fund is being offered under an insurance contract. It comes with guarantees that may protect your investment if the markets go down. The MER includes a separate insurance fee that is charged for the guarantees. For details, please refer to the Information Folder and Contract.

How has the fund performed?

This section tells you how the fund has performed over the past 7 years for a contractholder who has chosen 75 Series. Returns are after the MER has been deducted.

It's important to note that this doesn't tell you how the fund will perform in the future.

Also, your actual return will depend on the guarantee option and sales charge option you choose and on your personal tax situation.

Average return

A person who invested \$1,000 in the fund and chose the 75 Series on October 14, 2016 has \$1,511.14 on December 31, 2023. This works out to an average of 5.89% per year.

Year-by-year returns Any values close to zero may not be visible.

This chart shows how the fund has performed in each of the past 7 years for a contractholder who chose the 75 Series. In the last 7 years the fund was up in value 6 years and down in value 1 year.



For illustration purposes only. Actual segregated fund performance could be expected to vary and will depend on the guarantee option you choose.

How risky is it?

The value of your investments can go down. Please see the Information Folder for further details.



Who is this fund for?

This fund may be right for a person seeking a balance of growth and interest income and who is comfortable with the ups and downs of the equity and bond markets.

The following tables show the fees and expenses you could pay to invest in or sell units of the fund, and will depend on the guarantee option and sales charge option you choose. The ongoing fees and expenses are different for each guarantee option.

1. Sales Charges

Sales charge option	What you pay		How it works
Front End Sales Charge	Up to 5.0% of the amount you invest		You and your advisor decide on the rate The initial sales charge is deducted from the amount you invest. It is paid as a commission
Deferred Sales Charge (DSC) *	If you sell within: 1 year of buying 2 years of buying 3 years of buying 4 years of buying 5 years of buying 6 years of buying 7 years of buying After 7 years	% 5.50 5.00 5.00 4.00 4.00 3.00 2.00 0.00	The sales charge is deducted from the amount you sell You can sell up to 10% (20% for RRIF tax types) of your units each year without paying a sales charge You can switch to units of other funds within the same guarantee option and sales charge option without paying any sales charge. The sales charge schedule will be based on the date you invest in your first fund Any sales charge you pay goes to Manulife
Low Load Sales Charge *	If you sell within: 1 year of buying 2 years of buying 3 years of buying After 3 years	% 2.50 2.00 1.50 0.00	

^{*} Deferred and Low Load sales charge options no longer allow new deposits, subsequent deposits, new or existing PACs or switches in from other sales charge options. Switches within the same sales charge option are permitted. Existing investments in these sales charge options will remain invested and the existing sales charge schedule will apply to any withdrawals.

2. Ongoing Fund Expenses

The management expense ratio (MER) includes the management fee and operating expenses of the fund and, if applicable, any underlying fund(s). The MER includes the insurance cost for the guarantee. You don't pay these expenses directly. MERs and guarantee fees affect you because they reduce the return you get on your investment. For details about how the guarantees work, see your Information Folder and Contract.

Guarantee option	MER (Annual rate as a % of	Management fee	Fund fee
	the fund value)	(%)	rate (%)
75 Series	2.63	1.99	_

Trailing commission

Manulife pays a trailing commission of up to 1.00% of the value of your investments each year for as long as you own the fund. It is for the services and advice your advisor provides to you. The trailing commission is paid out of the management fee. You don't pay these expenses directly. The rate depends on the sales charge option you choose.

3. Other Fees

Trading Fees apply to all guarantee options and sales charge options and are paid to Manulife.

Fee	What you pay
Frequent Trading Fee	2% of the value of units you trade for switches exceeding 5 per year.
Early Withdrawal Fee	2% of the value of units you sell or transfer within 90 days of buying them.

What if I change my mind?

You can change your mind about your investment in a fund within two business days of the earlier of the date you received confirmation or five business days after it is mailed. You can also change your mind about subsequent transactions you make under the contract within two business days of the earlier of the date you received confirmation or five business days after it is mailed. In this case, the right to cancel only applies to the new transaction.

Unless otherwise noted, the investment objective of the underlying fund is the same or substantially similar as the segregated fund objective. Refer to the underlying fund Prospectus and/or the Investment Policy Statement (IPS) for the complete objective and strategy of the underlying fund.

Objective: The Fund seeks to provide a combination of income and capital appreciation by investing primarily in a global diversified portfolio of equity and fixed income securities.

Strategy: This Fund will invest in units of the underlying mutual fund or a substantially similar fund.

Information specific to the Elite sales charge option

Elite

This section shows the information specific to the Elite sales charge option of this fund. When investing a minimum of \$1 million dollars you may qualify for Elite pricing which offers a lower management expense ratio than other sales charge options in the same product.

What you pay

- For the Elite front-end sales charge option, you pay up to 3.0% of the amount you invest.
- These are separate fees in addition to the MER.

Guarantee option	Minimum investment (\$)	MER (%)	Management fee (%)	Net asset value per unit (\$)	Units outstanding
75 Series	1,000,000	1.49	1.15	16.3218	875,398

For more information

This summary may not contain all the information you need. Please read the Information Folder and Contract or you may contact us at:

Manulife

500 King Street North, Waterloo ON N2J4C6 www.manulifeim.ca Canada, Outside of Quebec 1-888-790-4387 Quebec & French Business 1-800-355-6776



Manulife Global Dividend GIF Select

Quick Facts

Date Fund Available: September 2014 Underlying Fund Manager: Manulife Investment Management Limited Total Fund Value: \$64,459,857

Date Fund Created: September 2014 Total Units Outstanding: 3,407,403 Portfolio Turnover Rate: 12.68%

Guarantee option	Minimum investment (\$)	MER (%)	Management fee (%)	Net asset value per unit (\$)	Units outstanding
75 Series	2,500	3.07	2.14	19.0967	90,504

The GIF Select (original) contract is no longer available for new sales effective October 5, 2009, unless it is a sale resulting from a transfer from an existing GIF Select (original) contract. For information on the Flite sales charge option, refer to page 3.

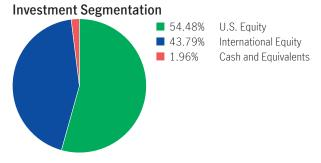
What does the fund invest in?

This segregated fund has a "fund-of-fund" structure and invests into the Manulife Global Dividend Fund. The underlying mutual fund trust holds primarily foreign equities.

Top 10 investments (of the underlying fund)

Microsoft Corp.	5.34%
Sumitomo Mitsui Financial Group Inc. Shs	4.03%
Alphabet Inc. CI A	3.39%
Samsung Electronics Co. Ltd. Pfd Shs Non -Voting	3.21%
CRH PLC Shs	3.16%
ConocoPhillips	3.01%
Compagnie de Saint-Gobain Shs	2.98%
ING Groep N.V. Ing Groep N V	2.97%
Philip Morris International Inc.	2.90%
Apple Inc.	2.87%
Total	33.86%

Total investments: 51



Are there any guarantees?

This fund is being offered under an insurance contract. It comes with guarantees that may protect your investment if the markets go down. The MER includes a separate insurance fee that is charged for the guarantees. For details, please refer to the Information Folder and Contract.

How has the fund performed?

This section tells you how the fund has performed over the past 9 years for a contractholder who has chosen 75 Series. Returns are after the MER has been deducted.

It's important to note that this doesn't tell you how the fund will perform in the future.

Also, your actual return will depend on the guarantee option and sales charge option you choose and on your personal tax situation.

Average return

A person who invested \$1,000 in the fund and chose the 75 Series on September 19, 2014 has \$1,910.40 on December 31, 2023. This works out to an average of 7.22% per year.

Year-by-year returns Any values close to zero may not be visible.

This chart shows how the fund has performed in each of the past 9 years for a contractholder who chose the 75 Series. In the last 9 years the fund was up in value 7 years and down in value 2 years.



For illustration purposes only. Actual segregated fund performance could be expected to vary and will depend on the guarantee option you choose.

How risky is it?

The value of your investments can go down. Please see the Information Folder for further details.



Who is this fund for?

This fund may be right for a person seeking the potential for growth and who is comfortable with the ups and downs of the equity market.

The following tables show the fees and expenses you could pay to invest in or sell units of the fund, and will depend on the guarantee option and sales charge option you choose. The ongoing fees and expenses are different for each guarantee option.

1. Sales Charges

Sales charge option	What you pay		How it works
Front End Sales Charge	Up to 5.0% of the amount you invest		You and your advisor decide on the rate The initial sales charge is deducted from the amount you invest. It is paid as a commission
Deferred Sales Charge (DSC) *	If you sell within: 1 year of buying 2 years of buying 3 years of buying 4 years of buying 5 years of buying 6 years of buying 7 years of buying After 7 years	% 5.50 5.00 5.00 4.00 4.00 3.00 2.00 0.00	The sales charge is deducted from the amount you sell You can sell up to 10% (20% for RRIF tax types) of your units each year without paying a sales charge You can switch to units of other funds within the same guarantee option and sales charge option without paying any sales charge. The sales charge schedule will be based on the date you invest in your first fund Any sales charge you pay goes to Manulife
Low Load Sales Charge *	If you sell within: 1 year of buying 2 years of buying 3 years of buying After 3 years	% 2.50 2.00 1.50 0.00	

^{*} **Deferred** and **Low Load** sales charge options no longer allow new deposits, subsequent deposits, new or existing PACs or switches in from other sales charge options. Switches within the same sales charge option are permitted. Existing investments in these sales charge options will remain invested and the existing sales charge schedule will apply to any withdrawals.

2. Ongoing Fund Expenses

The management expense ratio (MER) includes the management fee and operating expenses of the fund and, if applicable, any underlying fund(s). The MER includes the insurance cost for the guarantee. You don't pay these expenses directly. MERs and guarantee fees affect you because they reduce the return you get on your investment. For details about how the guarantees work, see your Information Folder and Contract.

Guarantee option	MER (Annual rate as a % of	Management fee	Fund fee
	the fund value)	(%)	rate (%)
75 Series	3.07	2.14	_

Trailing commission

Manulife pays a trailing commission of up to 1.00% of the value of your investments each year for as long as you own the fund. It is for the services and advice your advisor provides to you. The trailing commission is paid out of the management fee. You don't pay these expenses directly. The rate depends on the sales charge option you choose.

3. Other Fees

Trading Fees apply to all guarantee options and sales charge options and are paid to Manulife.

Fee	What you pay
Frequent Trading Fee	2% of the value of units you trade for switches exceeding 5 per year.
Early Withdrawal Fee	2% of the value of units you sell or transfer within 90 days of buying them.

What if I change my mind?

You can change your mind about your investment in a fund within two business days of the earlier of the date you received confirmation or five business days after it is mailed. You can also change your mind about subsequent transactions you make under the contract within two business days of the earlier of the date you received confirmation or five business days after it is mailed. In this case, the right to cancel only applies to the new transaction.

Unless otherwise noted, the investment objective of the underlying fund is the same or substantially similar as the segregated fund objective. Refer to the underlying fund Prospectus and/or the Investment Policy Statement (IPS) for the complete objective and strategy of the underlying fund.

Objective: The Fund seeks long-term capital appreciation by investing primarily in a diversified portfolio of dividend paying global equity securities.

Strategy: This Fund will invest in units of the underlying mutual fund or a substantially similar fund.

Information specific to the Elite sales charge option

Elite

This section shows the information specific to the Elite sales charge option of this fund. When investing a minimum of \$1 million dollars you may qualify for Elite pricing which offers a lower management expense ratio than other sales charge options in the same product.

What you pay

- For the Elite front-end sales charge option, you pay up to 3.0% of the amount you invest.
- These are separate fees in addition to the MER.

Guarantee option	Minimum investment (\$)	MER (%)	Management fee (%)	Net asset value per unit (\$)	Units outstanding
75 Series	1,000,000	2.45	1.54	20.3974	11

For more information

This summary may not contain all the information you need. Please read the Information Folder and Contract or you may contact us at:

Manulife

500 King Street North, Waterloo ON N2J4C6 www.manulifeim.ca Canada, Outside of Quebec 1-888-790-4387 Quebec & French Business 1-800-355-6776



Manulife Global Equity Class GIF Select Ouick Facts

Date Fund Available: October 2016Underlying Fund Manager: Manulife Investment Management LimitedTotal Fund Value: \$571,364,329Date Fund Created: October 2013Total Units Outstanding: 21,979,205Portfolio Turnover Rate: 3.61%

Guarantee option	Minimum investment (\$)	MER (%)	Management fee (%)	Net asset value per unit (\$)	Units outstanding
75 Series	2,500	3.05	2.57	18.3686	440,308

The GIF Select (original) contract is no longer available for new sales effective October 5, 2009, unless it is a sale resulting from a transfer from an existing GIF Select (original) contract. For information on the Elite sales charge option, refer to page 3.

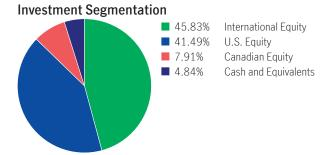
What does the fund invest in?

This segregated fund has a "fund-of-fund" structure and invests into the Manulife Global Equity Class. The underlying corporate class mutual fund holds primarily foreign equities.

Top 10 investments (of the underlying fund)

Marsh & McLennan Cos.	4.53%
Alimentation Couche-Tard Inc.	4.33%
Publicis Groupe S.A. Shs	4.04%
Microsoft Corp.	3.96%
Wolters Kluwer N.V. Shs	3.94%
UnitedHealth Group Inc.	3.73%
CGI Inc. CI A Sub Vtg	3.58%
Aon PLC Shs Cl A	2.95%
KDDI Corp. Shs	2.86%
NOVO NORDISK A/S	2.85%
Total	36.78%

Total investments: 59



Are there any guarantees?

This fund is being offered under an insurance contract. It comes with guarantees that may protect your investment if the markets go down. The MER includes a separate insurance fee that is charged for the guarantees. For details, please refer to the Information Folder and Contract.

How has the fund performed?

This section tells you how the fund has performed over the past 7 years for a contractholder who has chosen 75 Series. Returns are after the MER has been deducted.

It's important to note that this doesn't tell you how the fund will perform in the future.

Also, your actual return will depend on the guarantee option and sales charge option you choose and on your personal tax situation.

Average return

A person who invested \$1,000 in the fund and chose the 75 Series on October 14, 2016 has \$1,837.71 on December 31, 2023. This works out to an average of 8.80% per year.

Year-by-year returns Any values close to zero may not be visible.

This chart shows how the fund has performed in each of the past 7 years for a contractholder who chose the 75 Series. In the last 7 years the fund was up in value 6 years and down in value 1 year.



For illustration purposes only. Actual segregated fund performance could be expected to vary and will depend on the guarantee option you choose.

How risky is it?

The value of your investments can go down. Please see the Information Folder for further details.



Who is this fund for?

This fund may be right for a person seeking the potential for growth and who is comfortable with the ups and downs of the equity market.

The following tables show the fees and expenses you could pay to invest in or sell units of the fund, and will depend on the guarantee option and sales charge option you choose. The ongoing fees and expenses are different for each guarantee option.

1. Sales Charges

Sales charge option	What you pay		How it works
Front End Sales Charge	Up to 5.0% of the amount you invest		You and your advisor decide on the rate The initial sales charge is deducted from the amount you invest. It is paid as a commission
Deferred Sales Charge (DSC) *	If you sell within: 1 year of buying 2 years of buying 3 years of buying 4 years of buying 5 years of buying 6 years of buying 7 years of buying After 7 years	% 5.50 5.00 5.00 4.00 4.00 3.00 2.00 0.00	The sales charge is deducted from the amount you sell You can sell up to 10% (20% for RRIF tax types) of your units each year without paying a sales charge You can switch to units of other funds within the same guarantee option and sales charge option without paying any sales charge. The sales charge schedule will be based on the date you invest in your first fund Any sales charge you pay goes to Manulife
Low Load Sales Charge *	If you sell within: 1 year of buying 2 years of buying 3 years of buying After 3 years	% 2.50 2.00 1.50 0.00	

^{*} **Deferred** and **Low Load** sales charge options no longer allow new deposits, subsequent deposits, new or existing PACs or switches in from other sales charge options. Switches within the same sales charge option are permitted. Existing investments in these sales charge options will remain invested and the existing sales charge schedule will apply to any withdrawals.

2. Ongoing Fund Expenses

The management expense ratio (MER) includes the management fee and operating expenses of the fund and, if applicable, any underlying fund(s). The MER includes the insurance cost for the guarantee. You don't pay these expenses directly. MERs and guarantee fees affect you because they reduce the return you get on your investment. For details about how the guarantees work, see your Information Folder and Contract.

Guarantee option	MER (Annual rate as a % of	Management fee	Fund fee
	the fund value)	(%)	rate (%)
75 Series	3.05	2.57	_

Trailing commission

Manulife pays a trailing commission of up to 1.00% of the value of your investments each year for as long as you own the fund. It is for the services and advice your advisor provides to you. The trailing commission is paid out of the management fee. You don't pay these expenses directly. The rate depends on the sales charge option you choose.

3. Other Fees

Trading Fees apply to all guarantee options and sales charge options and are paid to Manulife.

Fee	What you pay
Frequent Trading Fee	2% of the value of units you trade for switches exceeding 5 per year.
Early Withdrawal Fee	2% of the value of units you sell or transfer within 90 days of buying them.

What if I change my mind?

You can change your mind about your investment in a fund within two business days of the earlier of the date you received confirmation or five business days after it is mailed. You can also change your mind about subsequent transactions you make under the contract within two business days of the earlier of the date you received confirmation or five business days after it is mailed. In this case, the right to cancel only applies to the new transaction.

Unless otherwise noted, the investment objective of the underlying fund is the same or substantially similar as the segregated fund objective. Refer to the underlying fund Prospectus and/or the Investment Policy Statement (IPS) for the complete objective and strategy of the underlying fund.

Objective: The Fund aims to obtain long-term capital growth. The Fund seeks to provide above average long-term returns by investing in securities of companies around the world

Strategy: This Fund will invest in units of the underlying mutual fund or a substantially similar fund.

Information specific to the Elite sales charge option

Elite

This section shows the information specific to the Elite sales charge option of this fund. When investing a minimum of \$1 million dollars you may qualify for Elite pricing which offers a lower management expense ratio than other sales charge options in the same product.

What you pay

- For the Elite front-end sales charge option, you pay up to 3.0% of the amount you invest.
- These are separate fees in addition to the MER.

Guarantee option	Minimum investment (\$)	MER (%)	Management fee (%)	Net asset value per unit (\$)	Units outstanding
75 Series	1,000,000	2.00	1.89	19.7590	1,229

For more information

This summary may not contain all the information you need. Please read the Information Folder and Contract or you may contact us at:

Manulife

500 King Street North, Waterloo ON N2J4C6 www.manulifeim.ca Canada, Outside of Quebec 1-888-790-4387 Quebec & French Business 1-800-355-6776



Manulife Global Franchise GIF Select

Quick Facts

Date Fund Available: April 2010Underlying Fund Manager: Manulife Investment Management LimitedTotal Fund Value: \$3,704,793Date Fund Created: April 2010Total Units Outstanding: 225,685Portfolio Turnover Rate: 13.58%

Guarantee option	Minimum investment (\$)	MER (%)	Management fee (%)	Net asset value per unit (\$)	Units outstanding
75 Series	2,500	3.00	2.17	16.5111	18,319

The GIF Select (original) contract is no longer available for new sales effective October 5, 2009, unless it is a sale resulting from a transfer from an existing GIF Select (original) contract. For information on the Flite sales charge option, refer to page 3.

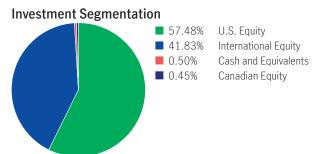
What does the fund invest in?

This segregated fund has a "fund-of-fund" structure and invests into the Manulife Global Franchise Fund. The underlying mutual fund trust holds primarily foreign equities.

Top 10 investments (of the underlying fund)

Amazon.com Inc.	6.94%
Anheuser-Busch InBev S.A./N.V. Shs	6.04%
Danone Shs	5.47%
eBay Inc.	5.35%
Heineken Holding N.V. Shs	4.86%
Exor N.V. Ord Shs Exor Holding Nv	4.76%
Comcast Corp. CI A	4.21%
Walmart Inc.	3.97%
Crown Castle Inc.	3.70%
Formula One Group Com Liberty Formula One Ser A	3.61%
Total	48.91%

Total investments: 36



Are there any guarantees?

This fund is being offered under an insurance contract. It comes with guarantees that may protect your investment if the markets go down. The MER includes a separate insurance fee that is charged for the guarantees. For details, please refer to the Information Folder and Contract.

How has the fund performed?

This section tells you how the fund has performed over the past 10 years for a contractholder who has chosen 75 Series. Returns are after the MER has been deducted.

It's important to note that this doesn't tell you how the fund will perform in the future.

Also, your actual return will depend on the guarantee option and sales charge option you choose and on your personal tax situation.

Average return

A person who invested \$1,000 in the fund and chose the 75 Series 10 years ago has \$1,228.78 on December 31, 2023. This works out to an average of 2.08% per year

Year-by-year returns Any values close to zero may not be visible.

This chart shows how the fund has performed in each of the past 10 years for a contractholder who chose the 75 Series. In the last 10 years the fund was up in value 6 years and down in value 4 years.



For illustration purposes only. Actual segregated fund performance could be expected to vary and will depend on the guarantee option you choose.

How risky is it?

The value of your investments can go down. Please see the Information Folder for further details.



Who is this fund for?

This fund may be right for a person seeking the potential for growth and who is comfortable with the ups and downs of the equity market.

The following tables show the fees and expenses you could pay to invest in or sell units of the fund, and will depend on the guarantee option and sales charge option you choose. The ongoing fees and expenses are different for each guarantee option.

1. Sales Charges

Sales charge option	What you pay		How it works
Front End Sales Charge	Up to 5.0% of the amount you invest		You and your advisor decide on the rate The initial sales charge is deducted from the amount you invest. It is paid as a commission
Deferred Sales Charge (DSC) *	If you sell within: 1 year of buying 2 years of buying 3 years of buying 4 years of buying 5 years of buying 6 years of buying 7 years of buying After 7 years	% 5.50 5.00 5.00 4.00 4.00 3.00 2.00 0.00	The sales charge is deducted from the amount you sell You can sell up to 10% (20% for RRIF tax types) of your units each year without paying a sales charge You can switch to units of other funds within the same guarantee option and sales charge option without paying any sales charge. The sales charge schedule will be based on the date you invest in your first fund Any sales charge you pay goes to Manulife
Low Load Sales Charge *	If you sell within: 1 year of buying 2 years of buying 3 years of buying After 3 years	% 2.50 2.00 1.50 0.00	

^{*} **Deferred** and **Low Load** sales charge options no longer allow new deposits, subsequent deposits, new or existing PACs or switches in from other sales charge options. Switches within the same sales charge option are permitted. Existing investments in these sales charge options will remain invested and the existing sales charge schedule will apply to any withdrawals.

2. Ongoing Fund Expenses

The management expense ratio (MER) includes the management fee and operating expenses of the fund and, if applicable, any underlying fund(s). The MER includes the insurance cost for the guarantee. You don't pay these expenses directly. MERs and guarantee fees affect you because they reduce the return you get on your investment. For details about how the guarantees work, see your Information Folder and Contract.

Guarantee option	MER (Annual rate as a % of	Management fee	Fund fee
	the fund value)	(%)	rate (%)
75 Series	3.00	2.17	_

Trailing commission

Manulife pays a trailing commission of up to 1.00% of the value of your investments each year for as long as you own the fund. It is for the services and advice your advisor provides to you. The trailing commission is paid out of the management fee. You don't pay these expenses directly. The rate depends on the sales charge option you choose.

3. Other Fees

Trading Fees apply to all guarantee options and sales charge options and are paid to Manulife.

Fee	What you pay
Frequent Trading Fee	2% of the value of units you trade for switches exceeding 5 per year.
Early Withdrawal Fee	2% of the value of units you sell or transfer within 90 days of buying them.

What if I change my mind?

You can change your mind about your investment in a fund within two business days of the earlier of the date you received confirmation or five business days after it is mailed. You can also change your mind about subsequent transactions you make under the contract within two business days of the earlier of the date you received confirmation or five business days after it is mailed. In this case, the right to cancel only applies to the new transaction.

Unless otherwise noted, the investment objective of the underlying fund is the same or substantially similar as the segregated fund objective. Refer to the underlying fund Prospectus and/or the Investment Policy Statement (IPS) for the complete objective and strategy of the underlying fund.

Objective: The Fund seeks to provide capital appreciation over the medium to longer term by primarily investing in equity and equity-type securities of multinational companies throughout the world. It may also invest in companies that the portfolio sub-advisors expect will achieve multinational status. Income will not be a prime consideration for securityholders in the Fund.

Strategy: This Fund will invest in units of the underlying mutual fund or a substantially similar fund.

Information specific to the Elite sales charge option

Flite

This section shows the information specific to the Elite sales charge option of this fund. When investing a minimum of \$1 million dollars you may qualify for Elite pricing which offers a lower management expense ratio than other sales charge options in the same product.

What you pay

- For the Elite front-end sales charge option, you pay up to 3.0% of the amount you invest.
- These are separate fees in addition to the MER.

Guarantee option	Minimum investment (\$)	MER (%)	Management fee (%)	Net asset value per unit (\$)	Units outstanding
75 Series	1,000,000	2.32	1.59	18.9230	10

For more information

This summary may not contain all the information you need. Please read the Information Folder and Contract or you may contact us at:

Manulife

500 King Street North, Waterloo ON N2J4C6 www.manulifeim.ca Canada, Outside of Quebec 1-888-790-4387 Quebec & French Business 1-800-355-6776



Manulife Global Managed Volatility GIF Select Quick Facts

Date Fund Available: September 2014Underlying Fund Manager: Manulife Investment Management LimitedTotal Fund Value: \$50,846,056Date Fund Created: October 2013Total Units Outstanding: 4,081,798Portfolio Turnover Rate: 4.76%

Guarantee option	Minimum investment (\$)	MER (%)	Management fee (%)	Net asset value per unit (\$)	Units outstanding
75 Series	2,500	2.62	1.72	12.4798	105,363
IncomePlus	25,000	2.62	1.72	12.4798	3,081,725

The GIF Select (original) contract is no longer available for new sales effective October 5, 2009, unless it is a sale resulting from a transfer from an existing GIF Select (original) contract. For information on the Elite sales charge option, refer to page 3.

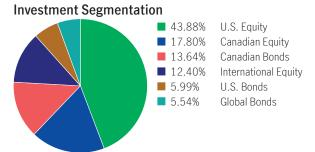
What does the fund invest in?

This segregated fund has a "fund-of-fund" structure and invests into the Manulife Global Managed Volatility Portfolio. The underlying mutual fund trust holds primarily ETFs to gain exposure to foreign equity and foreign fixed income investments.

Top 10 investments (of the underlying fund)

1.22%
3.53%
1.97%
1.92%
1.23%
1.20%
1.10%
0.92%
0.75%
0.73%
4.56%

Total investments: 20881



Are there any guarantees?

This fund is being offered under an insurance contract. It comes with guarantees that may protect your investment if the markets go down. The MER includes a separate insurance fee that is charged for the guarantees. For details, please refer to the Information Folder and Contract.

How has the fund performed?

This section tells you how the fund has performed over the past 9 years for a contractholder who has chosen 75 Series. Returns are after the MER has been deducted.

It's important to note that this doesn't tell you how the fund will perform in the future. Also, your actual return will depend on the guarantee option and sales charge option

Also, your actual return will depend on the guarantee option and sales charge option you choose and on your personal tax situation.

Average return

A person who invested \$1,000 in the fund and chose the 75 Series on September 19, 2014 has \$1,248.14 on December 31, 2023. This works out to an average of 2.42% per year.

Year-by-year returns Any values close to zero may not be visible.

This chart shows how the fund has performed in each of the past 9 years for a contractholder who chose the 75 Series. In the last 9 years the fund was up in value 7 years and down in value 2 years.



For illustration purposes only. Actual segregated fund performance could be expected to vary and will depend on the guarantee option you choose.

How risky is it?

The value of your investments can go down. Please see the Information Folder for further details.



Who is this fund for?

This fund may be right for a person seeking the potential for growth and who is comfortable with the ups and downs of the equity and bond markets.

The following tables show the fees and expenses you could pay to invest in or sell units of the fund, and will depend on the guarantee option and sales charge option you choose. The ongoing fees and expenses are different for each guarantee option.

1. Sales Charges

Sales charge option	What you pay		How it works
Front End Sales Charge	Up to 5.0% of the amount you invest		You and your advisor decide on the rate The initial sales charge is deducted from the amount you invest. It is paid as a commission
Deferred Sales Charge (DSC) *	If you sell within: 1 year of buying 2 years of buying 3 years of buying 4 years of buying 5 years of buying 6 years of buying 7 years of buying After 7 years	% 5.50 5.00 5.00 4.00 4.00 3.00 2.00 0.00	The sales charge is deducted from the amount you sell You can sell up to 10% (20% for RRIF tax types) of your units each year without paying a sales charge You can switch to units of other funds within the same guarantee option and sales charge option without paying any sales charge. The sales charge schedule will be based on the date you invest in your first fund Any sales charge you pay goes to Manulife
Low Load Sales Charge *	If you sell within: 1 year of buying 2 years of buying 3 years of buying After 3 years	% 2.50 2.00 1.50 0.00	

^{*} **Deferred** and **Low Load** sales charge options no longer allow new deposits, subsequent deposits, new or existing PACs or switches in from other sales charge options. Switches within the same sales charge option are permitted. Existing investments in these sales charge options will remain invested and the existing sales charge schedule will apply to any withdrawals.

2. Ongoing Fund Expenses

The management expense ratio (MER) includes the management fee and operating expenses of the fund and, if applicable, any underlying fund(s). The MER includes the insurance cost for the guarantee. You don't pay these expenses directly. Additional fees will apply to the IncomePlus guarantee option and are paid out of the contract each year. The fund fee rate for this fund is a Level 3. MERs and guarantee fees affect you because they reduce the return you get on your investment. For details about how the guarantees work, see your Information Folder and Contract.

Guarantee option	MER (Annual rate as a % of the fund value)	Management fee (%)	Fund fee rate (%)
75 Series	2.62	1.72	_
IncomePlus	2.62	1.72	0.85

Trailing commission

Manulife pays a trailing commission of up to 1.00% of the value of your investments each year for as long as you own the fund. It is for the services and advice your advisor provides to you. The trailing commission is paid out of the management fee. You don't pay these expenses directly. The rate depends on the sales charge option you choose.

3. Other Fees

Trading Fees apply to all guarantee options and sales charge options and are paid to Manulife.

Fee	What you pay
Frequent Trading Fee	2% of the value of units you trade for switches exceeding 5 per year.
Early Withdrawal Fee	2% of the value of units you sell or transfer within 90 days of buying them.

What if I change my mind?

You can change your mind about your investment in a fund within two business days of the earlier of the date you received confirmation or five business days after it is mailed. You can also change your mind about subsequent transactions you make under the contract within two business days of the earlier of the date you received confirmation or five business days after it is mailed. In this case, the right to cancel only applies to the new transaction.

Unless otherwise noted, the investment objective of the underlying fund is the same or substantially similar as the segregated fund objective. Refer to the underlying fund Prospectus and/or the Investment Policy Statement (IPS) for the complete objective and strategy of the underlying fund.

Objective: This Fund seeks a balance between income and long-term capital growth while seeking to manage overall portfolio volatility.

Strategy: This Fund will invest in units of the underlying mutual fund or a substantially similar fund.

Information specific to the Elite sales charge option

Elite

This section shows the information specific to the Elite sales charge option of this fund. When investing a minimum of \$1 million dollars you may qualify for Elite pricing which offers a lower management expense ratio than other sales charge options in the same product.

What you pay

- For the Elite front-end sales charge option, you pay up to 3.0% of the amount you invest.
- These are separate fees in addition to the MER.

Guarantee option	Minimum investment (\$)	MER (%)	Management fee (%)	Net asset value per unit (\$)	Units outstanding
75 Series	1,000,000	1.95	1.09	13.3277	10
IncomePlus	1,000,000	1.95	1.09	13.3277	27,328

For more information

This summary may not contain all the information you need. Please read the Information Folder and Contract or you may contact us at:

Manulife

500 King Street North, Waterloo ON N2J4C6 www.manulifeim.ca Canada, Outside of Quebec 1-888-790-4387

Quebec & French Business 1-800-355-6776



Manulife Global Small Cap GIF Select

Quick Facts

Date Fund Available: July 2008Underlying Fund Manager: Manulife Investment Management LimitedTotal Fund Value: \$25,485,369Date Fund Created: July 2008Total Units Outstanding: 561,548Portfolio Turnover Rate: 2.79%

Guarantee option	Minimum investment (\$)	MER (%)	Management fee (%)	Net asset value per unit (\$)	Units outstanding
75 Series	2,500	3.02	2.24	48.5184	53,346

The GIF Select (original) contract is no longer available for new sales effective October 5, 2009, unless it is a sale resulting from a transfer from an existing GIF Select (original) contract. For information on the Elite sales charge option, refer to page 3.

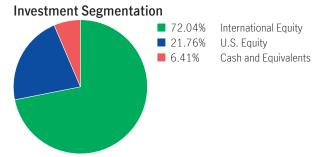
What does the fund invest in?

This segregated fund has a "fund-of-fund" structure and invests into the Manulife Global Small Cap Fund. The underlying mutual fund trust holds primarily foreign equities.

Top 10 investments (of the underlying fund)

De'Longhi S.p.A. Shs	5.85%
Ipsos SA Shs	5.82%
TriNet Group Inc.	4.50%
Winmark Corporation	4.20%
Dermapharm Holding SE Dermapharm Holding Seinhaber Aktien O N	4.00%
Hikma Pharmaceuticals PLC Shs	3.74%
Orkla ASA Shs	3.37%
RS Group plc Ord Shs	3.22%
Donnelley Financial Solutions Inc.	3.05%
Gov. of Canada, 2/15/2024	3.05%
Total	40.80%

Total investments: 54



Are there any guarantees?

This fund is being offered under an insurance contract. It comes with guarantees that may protect your investment if the markets go down. The MER includes a separate insurance fee that is charged for the guarantees. For details, please refer to the Information Folder and Contract.

How has the fund performed?

This section tells you how the fund has performed over the past 10 years for a contractholder who has chosen 75 Series. Returns are after the MER has been deducted.

It's important to note that this doesn't tell you how the fund will perform in the future.

Also, your actual return will depend on the guarantee option and sales charge option you choose and on your personal tax situation.

Average return

A person who invested \$1,000 in the fund and chose the 75 Series 10 years ago has \$2,146.50 on December 31, 2023. This works out to an average of 7.94% per year.

Year-by-year returns Any values close to zero may not be visible.

This chart shows how the fund has performed in each of the past 10 years for a contractholder who chose the 75 Series. In the last 10 years the fund was up in value 7 years and down in value 3 years.



For illustration purposes only. Actual segregated fund performance could be expected to vary and will depend on the guarantee option you choose.

How risky is it?

The value of your investments can go down. Please see the Information Folder for further details.



Who is this fund for?

This fund may be right for a person seeking the potential for growth and who is comfortable with the ups and downs of the equity market.

The following tables show the fees and expenses you could pay to invest in or sell units of the fund, and will depend on the guarantee option and sales charge option you choose. The ongoing fees and expenses are different for each guarantee option.

1. Sales Charges

Sales charge option	What you pay		How it works
Front End Sales Charge	Up to 5.0% of the amount you invest		You and your advisor decide on the rate The initial sales charge is deducted from the amount you invest. It is paid as a commission
Deferred Sales Charge (DSC) *	If you sell within: 1 year of buying 2 years of buying 3 years of buying 4 years of buying 5 years of buying 6 years of buying 7 years of buying After 7 years	% 5.50 5.00 5.00 4.00 4.00 3.00 2.00 0.00	The sales charge is deducted from the amount you sell You can sell up to 10% (20% for RRIF tax types) of your units each year without paying a sales charge You can switch to units of other funds within the same guarantee option and sales charge option without paying any sales charge. The sales charge schedule will be based on the date you invest in your first fund Any sales charge you pay goes to Manulife
Low Load Sales Charge *	If you sell within: 1 year of buying 2 years of buying 3 years of buying After 3 years	% 2.50 2.00 1.50 0.00	

^{*} **Deferred** and **Low Load** sales charge options no longer allow new deposits, subsequent deposits, new or existing PACs or switches in from other sales charge options. Switches within the same sales charge option are permitted. Existing investments in these sales charge options will remain invested and the existing sales charge schedule will apply to any withdrawals.

2. Ongoing Fund Expenses

The management expense ratio (MER) includes the management fee and operating expenses of the fund and, if applicable, any underlying fund(s). The MER includes the insurance cost for the guarantee. You don't pay these expenses directly. MERs and guarantee fees affect you because they reduce the return you get on your investment. For details about how the guarantees work, see your Information Folder and Contract.

Guarantee option	MER (Annual rate as a % of	Management fee	Fund fee
	the fund value)	(%)	rate (%)
75 Series	3.02	2.24	_

Trailing commission

Manulife pays a trailing commission of up to 1.00% of the value of your investments each year for as long as you own the fund. It is for the services and advice your advisor provides to you. The trailing commission is paid out of the management fee. You don't pay these expenses directly. The rate depends on the sales charge option you choose.

3. Other Fees

Trading Fees apply to all guarantee options and sales charge options and are paid to Manulife.

Fee	What you pay	
Frequent Trading Fee	2% of the value of units you trade for switches exceeding 5 per year.	
Early Withdrawal Fee 2% of the value of units you sell or transfer within 90 days of buying them.		

What if I change my mind?

You can change your mind about your investment in a fund within two business days of the earlier of the date you received confirmation or five business days after it is mailed. You can also change your mind about subsequent transactions you make under the contract within two business days of the earlier of the date you received confirmation or five business days after it is mailed. In this case, the right to cancel only applies to the new transaction.

Unless otherwise noted, the investment objective of the underlying fund is the same or substantially similar as the segregated fund objective. Refer to the underlying fund Prospectus and/or the Investment Policy Statement (IPS) for the complete objective and strategy of the underlying fund.

Objective: The Fund seeks to provide above average long-term returns by investing in securities of global, small-cap companies. The Fund is primarily invested in equity securities of companies located around the world. The amount invested in any one country varies depending upon the economic, investment, and market outlook and opportunities in each area. The Fund may also invest in treasury bills or short-term investments, not exceeding three years to maturity, from time to time.

Strategy: This Fund will invest in units of the underlying mutual fund or a substantially similar fund.

Information specific to the Elite sales charge option

Elite

This section shows the information specific to the Elite sales charge option of this fund. When investing a minimum of \$1 million dollars you may qualify for Elite pricing which offers a lower management expense ratio than other sales charge options in the same product.

What you pay

- For the Elite front-end sales charge option, you pay up to 3.0% of the amount you invest.
- These are separate fees in addition to the MER.

Guarantee option	Minimum investment (\$)	MER (%)	Management fee (%)	Net asset value per unit (\$)	Units outstanding
75 Series	1,000,000	2.31	1.52	54.8300	10

For more information

This summary may not contain all the information you need. Please read the Information Folder and Contract or you may contact us at:

Manulife

500 King Street North, Waterloo ON N2J4C6 www.manulifeim.ca Canada, Outside of Quebec 1-888-790-4387 Quebec & French Business 1-800-355-6776



Manulife Global Strategic Balanced Yield GIF Select Quick Facts

Date Fund Available: September 2014Underlying Fund Manager: Manulife Investment Management LimitedTotal Fund Value: \$90,277,293Date Fund Created: September 2014Total Units Outstanding: 6,433,094Portfolio Turnover Rate: 6.89%

Guarantee option	Minimum investment (\$)	MER (%)	Management fee (%)	Net asset value per unit (\$)	Units outstanding
75 Series	2,500	2.67	1.76	16.2486	133,907

The GIF Select (original) contract is no longer available for new sales effective October 5, 2009, unless it is a sale resulting from a transfer from an existing GIF Select (original) contract. For information on the Elite sales charge option, refer to page 3.

What does the fund invest in?

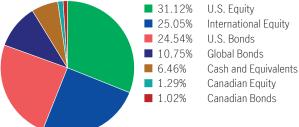
This segregated fund has a "fund-of-fund" structure and invests into the Manulife Global Strategic Balanced Yield Fund. The underlying mutual fund trust holds primarily foreign equities and fixed income investments.

Top 10 investments (of the underlying fund)

Total	19 47%
Philip Morris International Inc.	1.66%
Apple Inc.	1.68%
ConocoPhillips	1.73%
ING Groep N.V. Ing Groep N V	1.73%
Compagnie de Saint-Gobain Shs	1.75%
Samsung Electronics Co. Ltd. Pfd Shs Non -Voting	1.78%
CRH PLC Shs	1.84%
Alphabet Inc. CI A	1.95%
Sumitomo Mitsui Financial Group Inc. Shs	2.33%
Microsoft Corp.	3.01%

Total investments: 382





Are there any guarantees?

This fund is being offered under an insurance contract. It comes with guarantees that may protect your investment if the markets go down. The MER includes a separate insurance fee that is charged for the guarantees. For details, please refer to the Information Folder and Contract.

How has the fund performed?

This section tells you how the fund has performed over the past 9 years for a contractholder who has chosen 75 Series. Returns are after the MER has been deducted.

It's important to note that this doesn't tell you how the fund will perform in the future.

Also, your actual return will depend on the guarantee option and sales charge option you choose and on your personal tax situation.

Average return

A person who invested \$1,000 in the fund and chose the 75 Series on September 19, 2014 has \$1,625.33 on December 31, 2023. This works out to an average of 5.37% per year.

Year-by-year returns Any values close to zero may not be visible.

This chart shows how the fund has performed in each of the past 9 years for a contractholder who chose the 75 Series. In the last 9 years the fund was up in value 7 years and down in value 2 years.



For illustration purposes only. Actual segregated fund performance could be expected to vary and will depend on the guarantee option you choose.

How risky is it?

The value of your investments can go down. Please see the Information Folder for further details.



Who is this fund for?

This fund may be right for a person seeking a balance of growth and interest income and who is comfortable with the ups and downs of the equity and bond markets.

The following tables show the fees and expenses you could pay to invest in or sell units of the fund, and will depend on the guarantee option and sales charge option you choose. The ongoing fees and expenses are different for each guarantee option.

1. Sales Charges

Sales charge option	What you pay		How it works
Front End Sales Charge	Up to 5.0% of the amount you invest		You and your advisor decide on the rate The initial sales charge is deducted from the amount you invest. It is paid as a commission
Deferred Sales Charge (DSC) *	If you sell within: 1 year of buying 2 years of buying 3 years of buying 4 years of buying 5 years of buying 6 years of buying 7 years of buying After 7 years	% 5.50 5.00 5.00 4.00 4.00 3.00 2.00 0.00	The sales charge is deducted from the amount you sell You can sell up to 10% (20% for RRIF tax types) of your units each year without paying a sales charge You can switch to units of other funds within the same guarantee option and sales charge option without paying any sales charge. The sales charge schedule will be based on the date you invest in your first fund Any sales charge you pay goes to Manulife
Low Load Sales Charge *	If you sell within: 1 year of buying 2 years of buying 3 years of buying After 3 years	% 2.50 2.00 1.50 0.00	

^{*} Deferred and Low Load sales charge options no longer allow new deposits, subsequent deposits, new or existing PACs or switches in from other sales charge options. Switches within the same sales charge option are permitted. Existing investments in these sales charge options will remain invested and the existing sales charge schedule will apply to any withdrawals.

2. Ongoing Fund Expenses

The management expense ratio (MER) includes the management fee and operating expenses of the fund and, if applicable, any underlying fund(s). The MER includes the insurance cost for the guarantee. You don't pay these expenses directly. MERs and guarantee fees affect you because they reduce the return you get on your investment. For details about how the guarantees work, see your Information Folder and Contract.

Guarantee option	MER (Annual rate as a % of	Management fee	Fund fee
	the fund value)	(%)	rate (%)
75 Series	2.67	1.76	_

Trailing commission

Manulife pays a trailing commission of up to 1.00% of the value of your investments each year for as long as you own the fund. It is for the services and advice your advisor provides to you. The trailing commission is paid out of the management fee. You don't pay these expenses directly. The rate depends on the sales charge option you choose.

3. Other Fees

Trading Fees apply to all guarantee options and sales charge options and are paid to Manulife.

Fee	What you pay
Frequent Trading Fee	2% of the value of units you trade for switches exceeding 5 per year.
Early Withdrawal Fee	2% of the value of units you sell or transfer within 90 days of buying them.

What if I change my mind?

You can change your mind about your investment in a fund within two business days of the earlier of the date you received confirmation or five business days after it is mailed. You can also change your mind about subsequent transactions you make under the contract within two business days of the earlier of the date you received confirmation or five business days after it is mailed. In this case, the right to cancel only applies to the new transaction.

Unless otherwise noted, the investment objective of the underlying fund is the same or substantially similar as the segregated fund objective. Refer to the underlying fund Prospectus and/or the Investment Policy Statement (IPS) for the complete objective and strategy of the underlying fund.

Objective: The Fund seeks to provide a combination of income and capital appreciation by investing primarily in a diversified portfolio of global dividend paying equity securities and fixed income securities.

Strategy: This Fund will invest in units of the underlying mutual fund or a substantially similar fund.

Information specific to the Elite sales charge option

Elite

This section shows the information specific to the Elite sales charge option of this fund. When investing a minimum of \$1 million dollars you may qualify for Elite pricing which offers a lower management expense ratio than other sales charge options in the same product.

What you pay

- For the Elite front-end sales charge option, you pay up to 3.0% of the amount you invest.
- These are separate fees in addition to the MER.

Guarantee option	Minimum investment (\$)	MER (%)	Management fee (%)	Net asset value per unit (\$)	Units outstanding
75 Series	1,000,000	1.99	1.13	17.8510	10

For more information

This summary may not contain all the information you need. Please read the Information Folder and Contract or you may contact us at:

Manulife

500 King Street North, Waterloo ON N2J4C6 www.manulifeim.ca Canada, Outside of Quebec 1-888-790-4387 Quebec & French Business 1-800-355-6776



Manulife Global Thematic Opportunities GIF Select Quick Facts

Date Fund Available: November 2018Underlying Fund Manager: Manulife Investment Management LimitedTotal Fund Value: \$261,768,092Date Fund Created: November 2018Total Units Outstanding: 18,877,857Portfolio Turnover Rate: 1.44%

Guarantee option	Minimum investment (\$)	MER (%)	Management fee (%)	Net asset value per unit (\$)	Units outstanding
75 Series	2,500	3.08	2.70	14.2608	120,487

The GIF Select (original) contract is no longer available for new sales effective October 5, 2009, unless it is a sale resulting from a transfer from an existing GIF Select (original) contract. For information on the Elite sales charge option, refer to page 3.

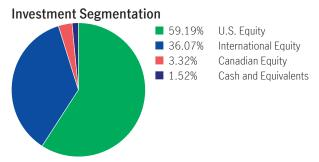
What does the fund invest in?

This segregated fund has a "fund-of-fund" structure and invests into the Manulife Global Thematic Opportunities Fund. The underlying mutual fund trust holds primarily equities of companies that benefit from global long-term market themes.

Top 10 investments (of the underlying fund)

Visa Inc. Com CI A	4.23%
UnitedHealth Group Inc.	3.64%
Microsoft Corp.	3.59%
Alphabet Inc. CI A	3.57%
Thermo Fisher Scientific Inc.	3.45%
NOVO NORDISK A/S	3.08%
KLA Corp.	3.00%
Republic Services Inc.	2.96%
NextEra Energy Inc.	2.94%
Roper Technologies Inc.	2.77%
Total	33.23%

Total investments: 48



Are there any guarantees?

This fund is being offered under an insurance contract. It comes with guarantees that may protect your investment if the markets go down. The MER includes a separate insurance fee that is charged for the guarantees. For details, please refer to the Information Folder and Contract.

How has the fund performed?

This section tells you how the fund has performed over the past 5 years for a contractholder who has chosen 75 Series. Returns are after the MER has been deducted.

It's important to note that this doesn't tell you how the fund will perform in the future.

Also, your actual return will depend on the guarantee option and sales charge option you choose and on your personal tax situation.

Average return

A person who invested \$1,000 in the fund and chose the 75 Series on November 12, 2018 has \$1,426.62 on December 31, 2023. This works out to an average of 7.17% per year.

Year-by-year returns Any values close to zero may not be visible.

This chart shows how the fund has performed in each of the past 5 years for a contractholder who chose the 75 Series. In the last 5 years the fund was up in value 4 years and down in value 1 year.



For illustration purposes only. Actual segregated fund performance could be expected to vary and will depend on the guarantee option you choose.

How risky is it?

The value of your investments can go down. Please see the Information Folder for further details.



Who is this fund for?

This fund may be right for a person seeking long term growth through captial appreciation and who are interested in diversifying globally in developed and emerging countries.

The following tables show the fees and expenses you could pay to invest in or sell units of the fund, and will depend on the guarantee option and sales charge option you choose. The ongoing fees and expenses are different for each guarantee option.

1. Sales Charges

Sales charge option	What you pay		How it works
Front End Sales Charge	Up to 5.0% of the amount you invest		You and your advisor decide on the rate The initial sales charge is deducted from the amount you invest. It is paid as a commission
Deferred Sales Charge (DSC) *	If you sell within: 1 year of buying 2 years of buying 3 years of buying 4 years of buying 5 years of buying 6 years of buying 7 years of buying After 7 years	% 5.50 5.00 5.00 4.00 4.00 3.00 2.00 0.00	The sales charge is deducted from the amount you sell You can sell up to 10% (20% for RRIF tax types) of your units each year without paying a sales charge You can switch to units of other funds within the same guarantee option and sales charge option without paying any sales charge. The sales charge schedule will be based on the date you invest in your first fund Any sales charge you pay goes to Manulife
Low Load Sales Charge *	If you sell within: 1 year of buying 2 years of buying 3 years of buying After 3 years	% 2.50 2.00 1.50 0.00	

^{*} **Deferred** and **Low Load** sales charge options no longer allow new deposits, subsequent deposits, new or existing PACs or switches in from other sales charge options. Switches within the same sales charge option are permitted. Existing investments in these sales charge options will remain invested and the existing sales charge schedule will apply to any withdrawals.

2. Ongoing Fund Expenses

The management expense ratio (MER) includes the management fee and operating expenses of the fund and, if applicable, any underlying fund(s). The MER includes the insurance cost for the guarantee. You don't pay these expenses directly. MERs and guarantee fees affect you because they reduce the return you get on your investment. For details about how the guarantees work, see your Information Folder and Contract.

Guarantee option	MER (Annual rate as a % of	Management fee	Fund fee
	the fund value)	(%)	rate (%)
75 Series	3.08	2.70	_

Trailing commission

Manulife pays a trailing commission of up to 1.00% of the value of your investments each year for as long as you own the fund. It is for the services and advice your advisor provides to you. The trailing commission is paid out of the management fee. You don't pay these expenses directly. The rate depends on the sales charge option you choose.

3. Other Fees

Trading Fees apply to all guarantee options and sales charge options and are paid to Manulife.

Fee	What you pay
Frequent Trading Fee	2% of the value of units you trade for switches exceeding 5 per year.
Early Withdrawal Fee	2% of the value of units you sell or transfer within 90 days of buying them.

What if I change my mind?

You can change your mind about your investment in a fund within two business days of the earlier of the date you received confirmation or five business days after it is mailed. You can also change your mind about subsequent transactions you make under the contract within two business days of the earlier of the date you received confirmation or five business days after it is mailed. In this case, the right to cancel only applies to the new transaction.

Unless otherwise noted, the investment objective of the underlying fund is the same or substantially similar as the segregated fund objective. Refer to the underlying fund Prospectus and/or the Investment Policy Statement (IPS) for the complete objective and strategy of the underlying fund.

Objective: This Global Equity Fund aims to achieve capital growth by investing mainly in equities of companies that benefit from global long-term market themes.

Strategy: This Fund will invest in units of the underlying mutual fund or a substantially similar fund.

Information specific to the Elite sales charge option

Elite

This section shows the information specific to the Elite sales charge option of this fund. When investing a minimum of \$1 million dollars you may qualify for Elite pricing which offers a lower management expense ratio than other sales charge options in the same product.

What you pay

- For the Elite front-end sales charge option, you pay up to 3.0% of the amount you invest.
- These are separate fees in addition to the MER.

Guarantee option	Minimum investment (\$)	MER (%)	Management fee (%)	Net asset value per unit (\$)	Units outstanding
75 Series	1,000,000	2.50	2.14	14.7440	10

For more information

This summary may not contain all the information you need. Please read the Information Folder and Contract or you may contact us at:

Manulife

500 King Street North, Waterloo ON N2J4C6 www.manulifeim.ca Canada, Outside of Quebec 1-888-790-4387 Quebec & French Business 1-800-355-6776



Manulife Global Unconstrained Bond GIF Select Quick Facts

Date Fund Available: May 2019Underlying Fund Manager: Manulife Investment Management LimitedTotal Fund Value: \$6,275,911Date Fund Created: May 2019Total Units Outstanding: 618,669Portfolio Turnover Rate: 53.46%

Guarantee option	Minimum investment (\$)	MER (%)	Management fee (%)	Net asset value per unit (\$)	Units outstanding
75 Series	2,500	2.08	1.93	10.1663	11,113

The GIF Select (original) contract is no longer available for new sales effective October 5, 2009, unless it is a sale resulting from a transfer from an existing GIF Select (original) contract. For information on the Flite sales charge option, refer to page 3.

What does the fund invest in?

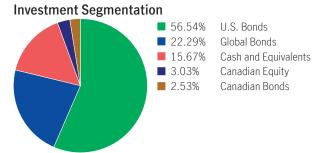
This segregated fund has a "fund-of-fund" structure and invests into the Manulife Global Unconstrained Bond Fund. The underlying mutual fund trust holds primarily Canadian fixed income investments.

Top 10 investments (of the underlying fund)

United States Treasury Bill, 0.25%, 3/15/2024	1.98%
Lamb Weston Holdings Inc., 4.13%, 1/31/2030	0.61%
Qorvo Inc., 3.38%, 4/1/2031	0.57%
Barclays PLC (FRN), 8%, 12/31/2049	0.56%
Bank of America Corp. (FRN), 6.1%, 12/29/2049	0.56%
Caesars Entertainment Inc., 7%, 2/15/2030	0.55%
Neighborly Issuer LLC, 7.31%, 1/30/2053	0.54%
Federal National Mortgage Association Guaranteed Mortgage Pass Thru	0.52%
Certificates Pool Number FS4137, 4.5%, 2/1/2053	
ING Groep N.V. (FRN), 6.5%, 12/31/2049	0.51%
Federal Home Loan Mortgage Corp Participation Certificates Pool	0.49%
Number SD4006, 9/1/2053	

Total 6.89%

Total investments: 459



Are there any guarantees?

This fund is being offered under an insurance contract. It comes with guarantees that may protect your investment if the markets go down. The MER includes a separate insurance fee that is charged for the guarantees. For details, please refer to the Information Folder and Contract.

How has the fund performed?

This section tells you how the fund has performed over the past 4 years for a contractholder who has chosen 75 Series. Returns are after the MER has been deducted.

It's important to note that this doesn't tell you how the fund will perform in the future.

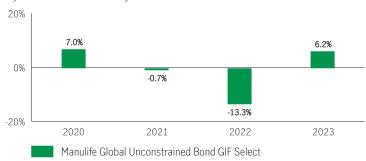
Also, your actual return will depend on the guarantee option and sales charge option you choose and on your personal tax situation.

Average return

A person who invested \$1,000 in the fund and chose the 75 Series on May 27, 2019 has \$1,016.66 on December 31, 2023. This works out to an average of 0.36% per year.

Year-by-year returns Any values close to zero may not be visible.

This chart shows how the fund has performed in each of the past 4 years for a contractholder who chose the 75 Series. In the last 4 years the fund was up in value 2 years and down in value 2 years.



For illustration purposes only. Actual segregated fund performance could be expected to vary and will depend on the guarantee option you choose.

How risky is it?

The value of your investments can go down. Please see the Information Folder for further details.



Who is this fund for?

This fund may be right for a person seeking income, diversification and return potential by investing in fixed income securities. They are comfortable with a low level of investment risk.

The following tables show the fees and expenses you could pay to invest in or sell units of the fund, and will depend on the guarantee option and sales charge option you choose. The ongoing fees and expenses are different for each guarantee option.

1. Sales Charges

Sales charge option	What you pay		How it works
Front End Sales Charge	Up to 5.0% of the amount you invest		You and your advisor decide on the rate The initial sales charge is deducted from the amount you invest. It is paid as a commission
Deferred Sales Charge (DSC) *	If you sell within: 1 year of buying 2 years of buying 3 years of buying 4 years of buying 5 years of buying 6 years of buying 7 years of buying After 7 years	% 5.50 5.00 5.00 4.00 4.00 3.00 2.00 0.00	The sales charge is deducted from the amount you sell You can sell up to 10% (20% for RRIF tax types) of your units each year without paying a sales charge You can switch to units of other funds within the same guarantee option and sales charge option without paying any sales charge. The sales charge schedule will be based on the date you invest in your first fund Any sales charge you pay goes to Manulife
Low Load Sales Charge *	If you sell within: 1 year of buying 2 years of buying 3 years of buying After 3 years	% 2.50 2.00 1.50 0.00	

^{*} Deferred and Low Load sales charge options no longer allow new deposits, subsequent deposits, new or existing PACs or switches in from other sales charge options. Switches within the same sales charge option are permitted. Existing investments in these sales charge options will remain invested and the existing sales charge schedule will apply to any withdrawals.

2. Ongoing Fund Expenses

The management expense ratio (MER) includes the management fee and operating expenses of the fund and, if applicable, any underlying fund(s). The MER includes the insurance cost for the guarantee. You don't pay these expenses directly. MERs and guarantee fees affect you because they reduce the return you get on your investment. For details about how the guarantees work, see your Information Folder and Contract.

Guarantee option	MER (Annual rate as a % of	Management fee	Fund fee
	the fund value)	(%)	rate (%)
75 Series	2.08	1.93	_

Trailing commission

Manulife pays a trailing commission of up to 0.50% of the value of your investments each year for as long as you own the fund. It is for the services and advice your advisor provides to you. The trailing commission is paid out of the management fee. You don't pay these expenses directly. The rate depends on the sales charge option you choose.

3. Other Fees

Trading Fees apply to all guarantee options and sales charge options and are paid to Manulife.

Fee	What you pay
Frequent Trading Fee	2% of the value of units you trade for switches exceeding 5 per year.
Early Withdrawal Fee	2% of the value of units you sell or transfer within 90 days of buying them.

What if I change my mind?

You can change your mind about your investment in a fund within two business days of the earlier of the date you received confirmation or five business days after it is mailed. You can also change your mind about subsequent transactions you make under the contract within two business days of the earlier of the date you received confirmation or five business days after it is mailed. In this case, the right to cancel only applies to the new transaction.

Unless otherwise noted, the investment objective of the underlying fund is the same or substantially similar as the segregated fund objective. Refer to the underlying fund Prospectus and/or the Investment Policy Statement (IPS) for the complete objective and strategy of the underlying fund.

Objective: The Fund's investment objectives are to provide securityholders with monthly distributions and to preserve capital while providing the opportunity for long-term capital appreciation.

Strategy: This Fund will invest in units of the underlying mutual fund or a substantially similar fund.

Information specific to the Elite sales charge option

Elite

This section shows the information specific to the Elite sales charge option of this fund. When investing a minimum of \$1 million dollars you may qualify for Elite pricing which offers a lower management expense ratio than other sales charge options in the same product.

What you pay

- For the Elite front-end sales charge option, you pay up to 3.0% of the amount you invest.
- These are separate fees in addition to the MER.

Guarantee option	Minimum investment (\$)	MER (%)	Management fee (%)	Net asset value per unit (\$)	Units outstanding
75 Series	2,500	1.74	1.52	10.8200	10

For more information

This summary may not contain all the information you need. Please read the Information Folder and Contract or you may contact us at:

Manulife

500 King Street North, Waterloo ON N2J4C6 www.manulifeim.ca Canada, Outside of Quebec 1-888-790-4387 Quebec & French Business 1-800-355-6776



Manulife Growth Opportunities GIF Select Quick Facts

Date Fund Available: October 2006Underlying Fund Manager: Manulife Investment Management LimitedTotal Fund Value: \$35,260,957Date Fund Created: July 2002Total Units Outstanding: 1,619,622Portfolio Turnover Rate: 7.41%

Guarantee option	Minimum investment (\$)	MER (%)	Management fee (%)	Net asset value per unit (\$)	Units outstanding
75 Series	2,500	2.92	2.35	17.5100	149,986

The GIF Select (original) contract is no longer available for new sales effective October 5, 2009, unless it is a sale resulting from a transfer from an existing GIF Select (original) contract. For information on the Elite sales charge option, refer to page 3.

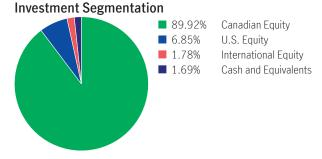
What does the fund invest in?

This segregated fund has a "fund-of-fund" structure and invests into the Manulife Growth Opportunities Fund. The underlying mutual fund trust holds primarily Canadian equities.

Top 10 investments (of the underlying fund)

GFL Environmental Inc. Sub Vtg Shs	3.32%
MEG Energy Corp.	3.31%
Colliers International Group Inc. Sub Vtg Sh	3.12%
Pan American Silver Corp.	3.05%
ARC Resources Ltd.	3.05%
Whitecap Resources Inc. Com New	2.90%
Boyd Group Services Inc.	2.83%
Boralex Inc. CI A New	2.79%
Element Fleet Management Corp.	2.74%
Arkansas Best Corp.	2.49%
Total	29.59%

Total investments: 53



Are there any guarantees?

This fund is being offered under an insurance contract. It comes with guarantees that may protect your investment if the markets go down. The MER includes a separate insurance fee that is charged for the guarantees. For details, please refer to the Information Folder and Contract.

How has the fund performed?

This section tells you how the fund has performed over the past 10 years for a contractholder who has chosen 75 Series. Returns are after the MER has been deducted.

It's important to note that this doesn't tell you how the fund will perform in the future.

Also, your actual return will depend on the guarantee option and sales charge option you choose and on your personal tax situation.

Average return

A person who invested \$1,000 in the fund and chose the 75 Series 10 years ago has \$1,280.82 on December 31, 2023. This works out to an average of 2.51% per year

Year-by-year returns Any values close to zero may not be visible.

This chart shows how the fund has performed in each of the past 10 years for a contractholder who chose the 75 Series. In the last 10 years the fund was up in value 6 years and down in value 4 years.



For illustration purposes only. Actual segregated fund performance could be expected to vary and will depend on the guarantee option you choose.

How risky is it?

The value of your investments can go down. Please see the Information Folder for further details.



Who is this fund for?

This fund may be right for a person seeking the potential for growth and who is comfortable with the ups and downs of the equity market.

The following tables show the fees and expenses you could pay to invest in or sell units of the fund, and will depend on the guarantee option and sales charge option you choose. The ongoing fees and expenses are different for each guarantee option.

1. Sales Charges

Sales charge option	What you pay		How it works
Front End Sales Charge	Up to 5.0% of the amount you invest		You and your advisor decide on the rate The initial sales charge is deducted from the amount you invest. It is paid as a commission
Deferred Sales Charge (DSC) *	If you sell within: 1 year of buying 2 years of buying 3 years of buying 4 years of buying 5 years of buying 6 years of buying 7 years of buying After 7 years	% 5.50 5.00 5.00 4.00 4.00 3.00 2.00 0.00	The sales charge is deducted from the amount you sell You can sell up to 10% (20% for RRIF tax types) of your units each year without paying a sales charge You can switch to units of other funds within the same guarantee option and sales charge option without paying any sales charge. The sales charge schedule will be based on the date you invest in your first fund Any sales charge you pay goes to Manulife
Low Load Sales Charge *	If you sell within: 1 year of buying 2 years of buying 3 years of buying After 3 years	% 2.50 2.00 1.50 0.00	

^{*} **Deferred** and **Low Load** sales charge options no longer allow new deposits, subsequent deposits, new or existing PACs or switches in from other sales charge options. Switches within the same sales charge option are permitted. Existing investments in these sales charge options will remain invested and the existing sales charge schedule will apply to any withdrawals.

2. Ongoing Fund Expenses

The management expense ratio (MER) includes the management fee and operating expenses of the fund and, if applicable, any underlying fund(s). The MER includes the insurance cost for the guarantee. You don't pay these expenses directly. MERs and guarantee fees affect you because they reduce the return you get on your investment. For details about how the guarantees work, see your Information Folder and Contract.

Guarantee option	MER (Annual rate as a % of	Management fee	Fund fee
	the fund value)	(%)	rate (%)
75 Series	2.92	2.35	_

Trailing commission

Manulife pays a trailing commission of up to 1.00% of the value of your investments each year for as long as you own the fund. It is for the services and advice your advisor provides to you. The trailing commission is paid out of the management fee. You don't pay these expenses directly. The rate depends on the sales charge option you choose.

3. Other Fees

Trading Fees apply to all guarantee options and sales charge options and are paid to Manulife.

Fee	What you pay
Frequent Trading Fee	2% of the value of units you trade for switches exceeding 5 per year.
Early Withdrawal Fee	2% of the value of units you sell or transfer within 90 days of buying them.

What if I change my mind?

You can change your mind about your investment in a fund within two business days of the earlier of the date you received confirmation or five business days after it is mailed. You can also change your mind about subsequent transactions you make under the contract within two business days of the earlier of the date you received confirmation or five business days after it is mailed. In this case, the right to cancel only applies to the new transaction.

Unless otherwise noted, the investment objective of the underlying fund is the same or substantially similar as the segregated fund objective. Refer to the underlying fund Prospectus and/or the Investment Policy Statement (IPS) for the complete objective and strategy of the underlying fund.

Objective: This Canadian Equity Fund aims to obtain long-term capital growth. The Fund invests primarily in high quality securities and convertible instruments of small- and mid-cap Canadian companies.

Strategy: This Fund will invest in units of the underlying mutual fund or a substantially similar fund.

Information specific to the Elite sales charge option

Elite

This section shows the information specific to the Elite sales charge option of this fund. When investing a minimum of \$1 million dollars you may qualify for Elite pricing which offers a lower management expense ratio than other sales charge options in the same product.

What you pay

- For the Elite front-end sales charge option, you pay up to 3.0% of the amount you invest.
- These are separate fees in addition to the MER.

Guarantee option	Minimum investment (\$)	MER (%)	Management fee (%)	Net asset value per unit (\$)	Units outstanding
75 Series	1,000,000	2.20	1.72	14.6060	10

For more information

This summary may not contain all the information you need. Please read the Information Folder and Contract or you may contact us at:

Manulife

500 King Street North, Waterloo ON N2J4C6 www.manulifeim.ca Canada, Outside of Quebec 1-888-790-4387 Quebec & French Business 1-800-355-6776



Manulife Growth Portfolio GIF Select

Quick Facts

Date Fund Available: May 2017Underlying Fund Manager: Manulife Investment Management LimitedTotal Fund Value: \$266,476,286Date Fund Created: May 2017Total Units Outstanding: 20,021,803Portfolio Turnover Rate: 13.36%

Guarantee option	Minimum investment (\$)	MER (%)	Management fee (%)	Net asset value per unit (\$)	Units outstanding
75 Series	2,500	2.82	2.39	13.1164	127,844

The GIF Select (original) contract is no longer available for new sales effective October 5, 2009, unless it is a sale resulting from a transfer from an existing GIF Select (original) contract. For information on the Elite sales charge option, refer to page 3.

What does the fund invest in?

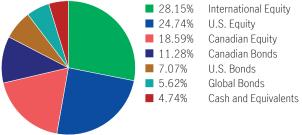
This segregated fund has a "fund-of-fund" structure and invests into the Manulife Growth Portfolio. The underlying mutual fund trust holds primarily Canadian and foreign equities as well as fixed income investments.

Top 10 investments (of the underlying fund)

Total	56.37%
MIM Global Small Cap Equity Pooled Fund	4.29%
Manulife Multifactor US Large Cap Index	4.54%
Manulife Growth Opportunities Fund	4.94%
Manulife Dividend Income Fund	5.34%
Manulife World Investment Fund	5.83%
Manulife Global Dividend Fund	6.06%
Manulife Fundamental Equity Fund	6.10%
Manulife Multifactor Canadian Large Cap	6.20%
Manulife U.S. All Cap Equity Fund	6.26%
Manulife Bond Fund	6.81%

Total investments: 31

Investment Segmentation



Are there any guarantees?

This fund is being offered under an insurance contract. It comes with guarantees that may protect your investment if the markets go down. The MER includes a separate insurance fee that is charged for the guarantees. For details, please refer to the Information Folder and Contract.

How has the fund performed?

This section tells you how the fund has performed over the past 6 years for a contractholder who has chosen 75 Series. Returns are after the MER has been deducted.

It's important to note that this doesn't tell you how the fund will perform in the future.

Also, your actual return will depend on the guarantee option and sales charge option you choose and on your personal tax situation.

Average return

A person who invested \$1,000 in the fund and chose the 75 Series on May 19, 2017 has \$1,311.93 on December 31, 2023. This works out to an average of 4.19% per year.

Year-by-year returns Any values close to zero may not be visible.

This chart shows how the fund has performed in each of the past 6 years for a contractholder who chose the 75 Series. In the last 6 years the fund was up in value 4 years and down in value 2 years.



For illustration purposes only. Actual segregated fund performance could be expected to vary and will depend on the guarantee option you choose.

How risky is it?

The value of your investments can go down. Please see the Information Folder for further details.



Who is this fund for?

This fund may be right for people seeking long-term growth potential with a greater emphasis on the equity portion of their portfolio through a diversified portfolio of Canadian and global equity and fixed income securities.

The following tables show the fees and expenses you could pay to invest in or sell units of the fund, and will depend on the guarantee option and sales charge option you choose. The ongoing fees and expenses are different for each guarantee option.

1. Sales Charges

Sales charge option	What you pay		How it works
Front End Sales Charge	Up to 5.0% of the amount you invest		You and your advisor decide on the rate The initial sales charge is deducted from the amount you invest. It is paid as a commission
Deferred Sales Charge (DSC) *	If you sell within: 1 year of buying 2 years of buying 3 years of buying 4 years of buying 5 years of buying 6 years of buying 7 years of buying After 7 years	% 5.50 5.00 5.00 4.00 4.00 3.00 2.00 0.00	The sales charge is deducted from the amount you sell You can sell up to 10% (20% for RRIF tax types) of your units each year without paying a sales charge You can switch to units of other funds within the same guarantee option and sales charge option without paying any sales charge. The sales charge schedule will be based on the date you invest in your first fund Any sales charge you pay goes to Manulife
Low Load Sales Charge *	If you sell within: 1 year of buying 2 years of buying 3 years of buying After 3 years	% 2.50 2.00 1.50 0.00	

^{*} **Deferred** and **Low Load** sales charge options no longer allow new deposits, subsequent deposits, new or existing PACs or switches in from other sales charge options. Switches within the same sales charge option are permitted. Existing investments in these sales charge options will remain invested and the existing sales charge schedule will apply to any withdrawals.

2. Ongoing Fund Expenses

The management expense ratio (MER) includes the management fee and operating expenses of the fund and, if applicable, any underlying fund(s). The MER includes the insurance cost for the guarantee. You don't pay these expenses directly. MERs and guarantee fees affect you because they reduce the return you get on your investment. For details about how the guarantees work, see your Information Folder and Contract.

Guarantee option	MER (Annual rate as a % of	Management fee	Fund fee
	the fund value)	(%)	rate (%)
75 Series	2.82	2.39	_

Trailing commission

Manulife pays a trailing commission of up to 1.00% of the value of your investments each year for as long as you own the fund. It is for the services and advice your advisor provides to you. The trailing commission is paid out of the management fee. You don't pay these expenses directly. The rate depends on the sales charge option you choose.

3. Other Fees

Trading Fees apply to all guarantee options and sales charge options and are paid to Manulife.

Fee	What you pay
Frequent Trading Fee	2% of the value of units you trade for switches exceeding 5 per year.
Early Withdrawal Fee	2% of the value of units you sell or transfer within 90 days of buying them.

What if I change my mind?

You can change your mind about your investment in a fund within two business days of the earlier of the date you received confirmation or five business days after it is mailed. You can also change your mind about subsequent transactions you make under the contract within two business days of the earlier of the date you received confirmation or five business days after it is mailed. In this case, the right to cancel only applies to the new transaction.

Unless otherwise noted, the investment objective of the underlying fund is the same or substantially similar as the segregated fund objective. Refer to the underlying fund Prospectus and/or the Investment Policy Statement (IPS) for the complete objective and strategy of the underlying fund.

Objective: This Global Equity Portfolio aims to achieve long-term capital appreciation. The Portfolio seeks to accomplish its objective by primarily investing in securities of Underlying Funds and/or ETFs. These Underlying Funds and/or ETFs generally invest in domestic and global equity securities and/or domestic and global fixed income securities.

Strategy: This Fund will invest in units of the underlying mutual fund or a substantially similar fund.

Information specific to the Elite sales charge option

Elite

This section shows the information specific to the Elite sales charge option of this fund. When investing a minimum of \$1 million dollars you may qualify for Elite pricing which offers a lower management expense ratio than other sales charge options in the same product.

What you pay

- For the Elite front-end sales charge option, you pay up to 3.0% of the amount you invest.
- These are separate fees in addition to the MER.

Guarantee option	Minimum investment (\$)	MER (%)	Management fee (%)	Net asset value per unit (\$)	Units outstanding
75 Series	1,000,000	2.20	1.87	13.6160	10

For more information

This summary may not contain all the information you need. Please read the Information Folder and Contract or you may contact us at:

Manulife

500 King Street North, Waterloo ON N2J4C6 www.manulifeim.ca Canada, Outside of Quebec 1-888-790-4387 Quebec & French Business 1-800-355-6776



Manulife High Interest Savings GIF Select Quick Facts

Date Fund Available: October 2006Fund Manager: ManulifeTotal Fund Value: \$458,911,021Date Fund Created: October 2006Total Units Outstanding: 40,453,162Portfolio Turnover Rate: --

Guarantee option	Minimum investment (\$)	MER (%)	Management fee (%)	Net asset value per unit (\$)	Units outstanding
75 Series	2,500	0.00	0.00	12.5454	2,511,966
IncomePlus	25,000	0.00	0.00	12.5454	3,059,748

The GIF Select (original) contract is no longer available for new sales effective October 5, 2009, unless it is a sale resulting from a transfer from an existing GIF Select (original) contract. For information on the Elite sales charge option, refer to page 3.

What does the fund invest in?

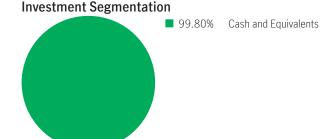
This Segregated Fund invests directly into a Manulife Bank demand deposit account.

Top 10 investments

Canadian Dollar 99.80%

Total 99.80%

Total investments: 1



How has the fund performed?

This section tells you how the fund has performed over the past 10 years for a contractholder who has chosen 75 Series. Returns are after the MER has been deducted.

It's important to note that this doesn't tell you how the fund will perform in the future. Also, your actual return will depend on the guarantee option and sales charge option you choose and on your personal tax situation.

Average return

A person who invested \$1,000 in the fund and chose the 75 Series 10 years ago has \$1,087.12 on December 31, 2023. This works out to an average of 0.84% per year.

Year-by-year returns Any values close to zero may not be visible.

This chart shows how the fund has performed in each of the past 10 years for a contractholder. In the past 10 years the Fund was up in value.



For illustration purposes only. Actual segregated fund performance could be expected to vary and will depend on the guarantee option you choose.

Are there any guarantees?

This fund is being offered under an insurance contract. It comes with guarantees that may protect your investment if the markets go down. The MER includes a separate insurance fee that is charged for the guarantees. For details, please refer to the Information Folder and Contract.

How risky is it?

The value of your investments can go down. Please see the Information Folder for further details.



Who is this fund for?

This fund may be right for a person seeking interest income with an emphasis on capital preservation.

The following tables show the fees and expenses you could pay to invest in or sell units of the fund, and will depend on the guarantee option and sales charge option you choose. The ongoing fees and expenses are different for each guarantee option.

1. Sales Charges

Sales charge option	What you pay		How it works
Front End Sales Charge	Up to 5.0% of the amount you invest		You and your advisor decide on the rate The initial sales charge is deducted from the amount you invest. It is paid as a commission
Deferred Sales Charge (DSC) *	If you sell within: 1 year of buying 2 years of buying 3 years of buying 4 years of buying 5 years of buying 6 years of buying 7 years of buying After 7 years	% 1.50 1.50 1.50 1.00 1.00 1.00 0.50 0.00	The sales charge is deducted from the amount you sell You can sell up to 10% (20% for RRIF tax types) of your units each year without paying a sales charge You can switch to units of other funds within the same guarantee option and sales charge option without paying any sales charge. The sales charge schedule will be based on the date you invest in your first fund Any sales charge you pay goes to Manulife
Low Load Sales Charge *	If you sell within: 1 years of buying 2 years of buying 3 years of buying After 3 years	% 1.00 0.50 0.50 0.00	

^{*} **Deferred** and **Low Load** sales charge options no longer allow new deposits, subsequent deposits, new or existing PACs or switches in from other sales charge options. Switches within the same sales charge option are permitted. Existing investments in these sales charge options will remain invested and the existing sales charge schedule will apply to any withdrawals.

2. Ongoing Fund Expenses

The management expense ratio (MER) includes the management fee and operating expenses of the fund and, if applicable, any underlying fund(s). The MER includes the insurance cost for the guarantee. You don't pay these expenses directly. MERs and guarantee fees affect you because they reduce the return you get on your investment.

Guarantee option	MER (Annual rate as a % of the fund value)	Management fee (%)	Fund fee rate (%)
75 Series	0.00	0.00	_
IncomePlus	0.00	0.00	0.55

Manulife is currently waiving the management fee of this fund, at its discretion.

Rather. Manulife is receiving a negotiated fee from Manulife Bank at a level that allows

the fund to provide an interest rate comparable to the returns of Canadian money market segregated funds with similar features. This fee arrangement may change or be terminated at any time. In the event the fee arrangement is terminated, a management fee not exceeding 1.0% may be charged to the fund. For details about how the guarantees work, see your Information Folder and Contract.

Trailing commission

Manulife pays a trailing commission of up to 0.25% of the value of your investments each year for as long as you own the fund. It is for the services and advice your advisor provides to you. The trailing commission is paid out of the management fee. You don't pay these expenses directly. The rate depends on the sales charge option you choose.

3. Other Fees

Trading Fees apply to all guarantee options and sales charge options and are paid to Manulife.

Fee	What you pay	
Frequent Trading Fee	2% of the value of units you trade for switches exceeding 5 per year.	
Early Withdrawal Fee	2% of the value of units you sell or transfer within 90 days of buying them.	

What if I change my mind?

You can change your mind about your investment in a fund within two business days of the earlier of the date you received confirmation or five business days after it is mailed. You can also change your mind about subsequent transactions you make under the contract within two business days of the earlier of the date you received confirmation or five business days after it is mailed. In this case, the right to cancel only applies to the new transaction.

Objective: The fund seeks to provide investors with interest income by generally holding all of its portfolio assets on deposit in a demand deposit (cashable) account with an administered interest rate at its affiliate, Manulife Bank of Canada.

Strategy: The fund seeks to provide investors with interest income by generally holding all of its portfolio assets on deposit in a demand deposit (cashable) account where Manulife is receiving a negotiated fee from Manulife Bank at a level that allows the fund to provide an interest rate comparable to the returns of Canadian money market segregated funds with similar features. The strategy for this fund is available through the Investment Policy Statement (IPS).

For more information

This summary may not contain all the information you need. Please read the Information Folder and Contract or you may contact us at:

Manulife

500 King Street North, Waterloo ON N2J4C6 www.manulifeim.ca Canada, Outside of Quebec 1-888-790-4387 Quebec & French Business 1-800-355-6776



Manulife International Large Cap GIF Select Quick Facts

Date Fund Available: September 2024Underlying Fund Manager: Manulife Investment Management LimitedTotal Fund Value: \$100Date Fund Created: September 2024Total Units Outstanding: 110Portfolio Turnover Rate: --

Guarantee option	Minimum investment (\$)	MER (%)	Management fee (%)	Net asset value per unit (\$)	Units outstanding
75 Series	2,500	2.90	2.60	10.0000	10

The GIF Select (original) contract is no longer available for new sales effective October 5, 2009, unless it is a sale resulting from a transfer from an existing GIF Select (original) contract. For information on the Elite sales charge option, refer to page 3.

What does the fund invest in?

This segregated fund has a "fund-of-fund" structure and invests into the Manulife International Large Cap Fund. The underlying mutual fund trust hold primarily foreign equities.

This fund did not exist prior to December 31, 2023, so no information is available for the Top 10 Holdings.

This fund did not exist prior to December 31, 2023, so no information is available for the Investment Segmentation.

Are there any guarantees?

This fund is being offered under an insurance contract. It comes with guarantees that may protect your investment if the markets go down. The MER includes a separate insurance fee that is charged for the guarantees. For details, please refer to the Information Folder and Contract.

How has the fund performed?

This section tells you how the fund has performed over the past years for a contractholder who has chosen 75 Series. Returns are after the MER has been deducted.

It's important to note that this doesn't tell you how the fund will perform in the future.

Also, your actual return will depend on the guarantee option and sales charge option you choose and on your personal tax situation.

Average return

The fund is not old enough to show performance history.

Year-by-year returns Any values close to zero may not be visible.

The fund is not old enough to show performance history.

How risky is it?

The value of your investments can go down. Please see the Information Folder for further details.



Who is this fund for?

This fund may be right for a person seeking capital appreciation, investing for the medium to long term and who is willing to accept a medium level of investment risk.

The following tables show the fees and expenses you could pay to invest in or sell units of the fund, and will depend on the guarantee option and sales charge option you choose. The ongoing fees and expenses are different for each guarantee option.

1. Sales Charges

Sales charge option	What you pay		How it works
Front End Sales Charge	Up to 5.0% of the amount you invest		You and your advisor decide on the rate The initial sales charge is deducted from the amount you invest. It is paid as a commission
Deferred Sales Charge (DSC) *	If you sell within: 1 year of buying 2 years of buying 3 years of buying 4 years of buying 5 years of buying 6 years of buying 7 years of buying After 7 years	% 5.50 5.00 5.00 4.00 4.00 3.00 2.00 0.00	The sales charge is deducted from the amount you sell You can sell up to 10% (20% for RRIF tax types) of your units each year without paying a sales charge You can switch to units of other funds within the same guarantee option and sales charge option without paying any sales charge. The sales charge schedule will be based on the date you invest in your first fund Any sales charge you pay goes to Manulife
Low Load Sales Charge *	If you sell within: 1 year of buying 2 years of buying 3 years of buying After 3 years	% 2.50 2.00 1.50 0.00	

^{*} **Deferred** and **Low Load** sales charge options no longer allow new deposits, subsequent deposits, new or existing PACs or switches in from other sales charge options. Switches within the same sales charge option are permitted. Existing investments in these sales charge options will remain invested and the existing sales charge schedule will apply to any withdrawals.

2. Ongoing Fund Expenses

The management expense ratio (MER) includes the management fee and operating expenses of the fund and, if applicable, any underlying fund(s). The MER includes the insurance cost for the guarantee. You don't pay these expenses directly. MERs and guarantee fees affect you because they reduce the return you get on your investment. For details about how the guarantees work, see your Information Folder and Contract.

Guarantee option	MER (Annual rate as a % of	Management fee	Fund fee
	the fund value)	(%)	rate (%)
75 Series	2.90	2.60	_

Trailing commission

Manulife pays a trailing commission of up to 1.00% of the value of your investments each year for as long as you own the fund. It is for the services and advice your advisor provides to you. The trailing commission is paid out of the management fee. You don't pay these expenses directly. The rate depends on the sales charge option you choose.

3. Other Fees

Trading Fees apply to all guarantee options and sales charge options and are paid to Manulife.

Fee	What you pay
Frequent Trading Fee	2% of the value of units you trade for switches exceeding 5 per year.
Early Withdrawal Fee	2% of the value of units you sell or transfer within 90 days of buying them.

What if I change my mind?

You can change your mind about your investment in a fund within two business days of the earlier of the date you received confirmation or five business days after it is mailed. You can also change your mind about subsequent transactions you make under the contract within two business days of the earlier of the date you received confirmation or five business days after it is mailed. In this case, the right to cancel only applies to the new transaction.

Unless otherwise noted, the investment objective of the underlying fund is the same or substantially similar as the segregated fund objective. Refer to the underlying fund Prospectus and/or the Investment Policy Statement (IPS) for the complete objective and strategy of the underlying fund.

Objective: The investment objective of the Fund is to aim to achieve above-average long-term risk-adjusted returns and to provide diversification of risk by investing primarily in equity and equity related securities of larger companies located in developed countries outside of Canada and the United States, primarily in Europe, Australasia and the Far East (EAFE).

Strategy: This fund will invest in units of the underlying mutual fund or a substantially similar fund.

Information specific to the Elite sales charge option

Elite

This section shows the information specific to the Elite sales charge option of this fund. When investing a minimum of \$1 million dollars you may qualify for Elite pricing which offers a lower management expense ratio than other sales charge options in the same product.

What you pay

- For the Elite front-end sales charge option, you pay up to 3.0% of the amount you invest.
- These are separate fees in addition to the MER.

Guarantee option	Minimum investment (\$)	MER (%)	Management fee (%)	Net asset value per unit (\$)	Units outstanding
75 Series	1,000,000	2.31	2.07	10.0000	10

For more information

This summary may not contain all the information you need. Please read the Information Folder and Contract or you may contact us at:

Manulife

500 King Street North, Waterloo ON N2J4C6 www.manulifeim.ca Canada, Outside of Quebec 1-888-790-4387 Quebec & French Business 1-800-355-6776



Manulife Invesco Canadian Premier Balanced GIF Select Quick Facts

Date Fund Available: October 2006Underlying Fund Manager: Invesco Canada Ltd.Total Fund Value: \$138,042,870Date Fund Created: December 2000Total Units Outstanding: 7,107,246Portfolio Turnover Rate: 5.38%

Guarantee option	Minimum investment (\$)	MER (%)	Management fee (%)	Net asset value per unit (\$)	Units outstanding
75 Series	2,500	2.68	2.15	18.9053	272,754
IncomePlus	25,000	2.68	2.15	18.9053	4,083,487

The GIF Select (original) contract is no longer available for new sales effective October 5, 2009, unless it is a sale resulting from a transfer from an existing GIF Select (original) contract. For information on the Elite sales charge option, refer to page 3.

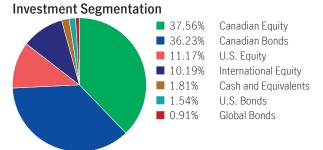
What does the fund invest in?

This segregated fund has a "fund-of-fund" structure and invests into the Invesco Canadian Premier Balanced Fund. The underlying mutual fund trust holds primarily Canadian equities and Canadian fixed income investments.

Top 10 investments (of the underlying fund)

Total	18.10%
Colliers International Group Inc. Sub Vtg Sh	1.27%
CGI Inc. CI A Sub Vtg	1.31%
Intact Financial Corporation	1.35%
Aritzia Inc. Sub Vtg Shs	1.39%
Canadian Pacific Kansas City Limited	1.66%
Fairfax Financial Holdings Ltd. Sub Vtg	1.93%
Toromont Industries Ltd.	1.95%
Royal Bank of Canada	2.09%
Element Fleet Management Corp.	2.39%
Celestica Inc. Sub Vtg Shs	2.76%

Total investments: 275



Are there any guarantees?

This fund is being offered under an insurance contract. It comes with guarantees that may protect your investment if the markets go down. The MER includes a separate insurance fee that is charged for the guarantees. For details, please refer to the Information Folder and Contract.

How has the fund performed?

This section tells you how the fund has performed over the past 10 years for a contractholder who has chosen 75 Series. Returns are after the MER has been deducted.

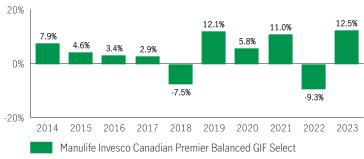
It's important to note that this doesn't tell you how the fund will perform in the future. Also, your actual return will depend on the guarantee option and sales charge option you choose and on your personal tax situation.

Average return

A person who invested \$1,000 in the fund and chose the 75 Series 10 years ago has \$1,493.49 on December 31, 2023. This works out to an average of 4.09% per year.

Year-by-year returns Any values close to zero may not be visible.

This chart shows how the fund has performed in each of the past 10 years for a contractholder who chose the 75 Series. In the last 10 years the fund was up in value 8 years and down in value 2 years.



For illustration purposes only. Actual segregated fund performance could be expected to vary and will depend on the guarantee option you choose.

How risky is it?

The value of your investments can go down. Please see the Information Folder for further details.



Who is this fund for?

This fund may be right for a person seeking a balance of growth and interest income and who is comfortable with the ups and downs of the equity and bond markets.

The following tables show the fees and expenses you could pay to invest in or sell units of the fund, and will depend on the guarantee option and sales charge option you choose. The ongoing fees and expenses are different for each guarantee option.

1. Sales Charges

Sales charge option	What you pay		How it works
Front End Sales Charge	Up to 5.0% of the amount you invest		You and your advisor decide on the rate The initial sales charge is deducted from the amount you invest. It is paid as a commission
Deferred Sales Charge (DSC) *	If you sell within: 1 year of buying 2 years of buying 3 years of buying 4 years of buying 5 years of buying 6 years of buying 7 years of buying After 7 years	% 5.50 5.00 5.00 4.00 4.00 3.00 2.00 0.00	The sales charge is deducted from the amount you sell You can sell up to 10% (20% for RRIF tax types) of your units each year without paying a sales charge You can switch to units of other funds within the same guarantee option and sales charge option without paying any sales charge. The sales charge schedule will be based on the date you invest in your first fund Any sales charge you pay goes to Manulife
Low Load Sales Charge *	If you sell within: 1 year of buying 2 years of buying 3 years of buying After 3 years	% 2.50 2.00 1.50 0.00	

^{*} **Deferred** and **Low Load** sales charge options no longer allow new deposits, subsequent deposits, new or existing PACs or switches in from other sales charge options. Switches within the same sales charge option are permitted. Existing investments in these sales charge options will remain invested and the existing sales charge schedule will apply to any withdrawals.

2. Ongoing Fund Expenses

The management expense ratio (MER) includes the management fee and operating expenses of the fund and, if applicable, any underlying fund(s). The MER includes the insurance cost for the guarantee. You don't pay these expenses directly. Additional fees will apply to the IncomePlus guarantee option and are paid out of the contract each year. The fund fee rate for this fund is a Level 3. MERs and guarantee fees affect you because they reduce the return you get on your investment. For details about how the guarantees work, see your Information Folder and Contract.

Guarantee option	MER (Annual rate as a % of the fund value)	Management fee (%)	Fund fee rate (%)
75 Series	2.68	2.15	_
IncomePlus	2.68	2.15	0.85

Trailing commission

Manulife pays a trailing commission of up to 1.00% of the value of your investments each year for as long as you own the fund. It is for the services and advice your advisor provides to you. The trailing commission is paid out of the management fee. You don't pay these expenses directly. The rate depends on the sales charge option you choose.

3. Other Fees

Trading Fees apply to all guarantee options and sales charge options and are paid to Manulife.

Fee	What you pay
Frequent Trading Fee	2% of the value of units you trade for switches exceeding 5 per year.
Early Withdrawal Fee	2% of the value of units you sell or transfer within 90 days of buying them.

What if I change my mind?

You can change your mind about your investment in a fund within two business days of the earlier of the date you received confirmation or five business days after it is mailed. You can also change your mind about subsequent transactions you make under the contract within two business days of the earlier of the date you received confirmation or five business days after it is mailed. In this case, the right to cancel only applies to the new transaction.

Unless otherwise noted, the investment objective of the underlying fund is the same or substantially similar as the segregated fund objective. Refer to the underlying fund Prospectus and/or the Investment Policy Statement (IPS) for the complete objective and strategy of the underlying fund.

Objective: The Fund seeks to generate capital growth and income by investing mainly in Canadian equities with strong growth potential, high-quality Canadian government and corporate fixed-income securities, foreign equities, and high-quality U.S. government and corporate fixed-income securities.

Strategy: This Fund will invest in units of the underlying mutual fund or a substantially similar fund.

Information specific to the Elite sales charge option

Elite

This section shows the information specific to the Elite sales charge option of this fund. When investing a minimum of \$1 million dollars you may qualify for Elite pricing which offers a lower management expense ratio than other sales charge options in the same product.

What you pay

- For the Elite front-end sales charge option, you pay up to 3.0% of the amount you invest.
- These are separate fees in addition to the MER.

Guarantee option	Minimum investment (\$)	MER (%)	Management fee (%)	Net asset value per unit (\$)	Units outstanding
75 Series	1,000,000	2.04	1.65	19.3810	10
IncomePlus	1,000,000	2.04	1.65	19.3810	29,476

For more information

This summary may not contain all the information you need. Please read the Information Folder and Contract or you may contact us at:

Manulife

500 King Street North, Waterloo ON N2J4C6 www.manulifeim.ca Canada, Outside of Quebec 1-888-790-4387

Quebec & French Business 1-800-355-6776



Manulife Invesco EQV Canadian Premier Equity Class GIF Select Quick Facts

Date Fund Available: October 2006Underlying Fund Manager: Invesco Canada Ltd.Total Fund Value: \$44,603,959Date Fund Created: January 1997Total Units Outstanding: 1,508,218Portfolio Turnover Rate: 4.15%

Guarantee option	Minimum investment (\$)	MER (%)	Management fee (%)	Net asset value per unit (\$)	Units outstanding
75 Series	2,500	2.85	2.32	22.5608	60,752

The GIF Select (original) contract is no longer available for new sales effective October 5, 2009, unless it is a sale resulting from a transfer from an existing GIF Select (original) contract. For information on the Flite sales charge option, refer to page 3.

What does the fund invest in?

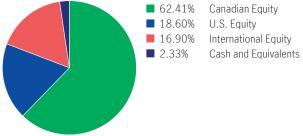
This segregated fund has a "fund-of-fund" structure and invests into the Invesco EQV Canadian Premier Equity Class. The underlying corporate class mutual fund holds primarily Canadian equities.

Top 10 investments (of the underlying fund)

Celestica Inc. Sub Vtg Shs	4.58%
Element Fleet Management Corp.	3.98%
Royal Bank of Canada	3.48%
Toromont Industries Ltd.	3.24%
Fairfax Financial Holdings Ltd. Sub Vtg	3.21%
Canadian Pacific Kansas City Limited	2.75%
Aritzia Inc. Sub Vtg Shs	2.31%
Intact Financial Corporation	2.24%
CGI Inc. CI A Sub Vtg	2.18%
Colliers International Group Inc. Sub Vtg Sh	2.10%
Total	30.07%

Total investments: 99





Are there any guarantees?

This fund is being offered under an insurance contract. It comes with guarantees that may protect your investment if the markets go down. The MER includes a separate insurance fee that is charged for the guarantees. For details, please refer to the Information Folder and Contract.

How has the fund performed?

This section tells you how the fund has performed over the past 10 years for a contractholder who has chosen 75 Series. Returns are after the MER has been deducted.

It's important to note that this doesn't tell you how the fund will perform in the future.

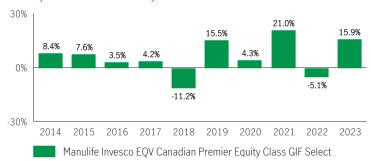
Also, your actual return will depend on the guarantee option and sales charge option you choose and on your personal tax situation.

Average return

A person who invested \$1,000 in the fund and chose the 75 Series 10 years ago has \$1,788.18 on December 31, 2023. This works out to an average of 5.99% per year

Year-by-year returns Any values close to zero may not be visible.

This chart shows how the fund has performed in each of the past 10 years for a contractholder who chose the 75 Series. In the last 10 years the fund was up in value 8 years and down in value 2 years.



For illustration purposes only. Actual segregated fund performance could be expected to vary and will depend on the guarantee option you choose.

How risky is it?

The value of your investments can go down. Please see the Information Folder for further details.



Who is this fund for?

This fund may be right for a person seeking the potential for growth and who is comfortable with the ups and downs of the equity market.

The following tables show the fees and expenses you could pay to invest in or sell units of the fund, and will depend on the guarantee option and sales charge option you choose. The ongoing fees and expenses are different for each guarantee option.

1. Sales Charges

Sales charge option	What you pay		How it works
Front End Sales Charge	Up to 5.0% of the amount you invest		You and your advisor decide on the rate The initial sales charge is deducted from the amount you invest. It is paid as a commission
Deferred Sales Charge (DSC) *	If you sell within: 1 year of buying 2 years of buying 3 years of buying 4 years of buying 5 years of buying 6 years of buying 7 years of buying After 7 years	% 5.50 5.00 5.00 4.00 4.00 3.00 2.00 0.00	The sales charge is deducted from the amount you sell You can sell up to 10% (20% for RRIF tax types) of your units each year without paying a sales charge You can switch to units of other funds within the same guarantee option and sales charge option without paying any sales charge. The sales charge schedule will be based on the date you invest in your first fund Any sales charge you pay goes to Manulife
Low Load Sales Charge *	If you sell within: 1 year of buying 2 years of buying 3 years of buying After 3 years	% 2.50 2.00 1.50 0.00	

^{*} Deferred and Low Load sales charge options no longer allow new deposits, subsequent deposits, new or existing PACs or switches in from other sales charge options. Switches within the same sales charge option are permitted. Existing investments in these sales charge options will remain invested and the existing sales charge schedule will apply to any withdrawals.

2. Ongoing Fund Expenses

The management expense ratio (MER) includes the management fee and operating expenses of the fund and, if applicable, any underlying fund(s). The MER includes the insurance cost for the guarantee. You don't pay these expenses directly. MERs and guarantee fees affect you because they reduce the return you get on your investment. For details about how the guarantees work, see your Information Folder and Contract.

Guarantee option	MER (Annual rate as a % of	Management fee	Fund fee
	the fund value)	(%)	rate (%)
75 Series	2.85	2.32	_

Trailing commission

Manulife pays a trailing commission of up to 1.00% of the value of your investments each year for as long as you own the fund. It is for the services and advice your advisor provides to you. The trailing commission is paid out of the management fee. You don't pay these expenses directly. The rate depends on the sales charge option you choose.

3. Other Fees

Trading Fees apply to all guarantee options and sales charge options and are paid to Manulife.

Fee	What you pay
Frequent Trading Fee	2% of the value of units you trade for switches exceeding 5 per year.
Early Withdrawal Fee	2% of the value of units you sell or transfer within 90 days of buying them.

What if I change my mind?

You can change your mind about your investment in a fund within two business days of the earlier of the date you received confirmation or five business days after it is mailed. You can also change your mind about subsequent transactions you make under the contract within two business days of the earlier of the date you received confirmation or five business days after it is mailed. In this case, the right to cancel only applies to the new transaction.

Unless otherwise noted, the investment objective of the underlying fund is the same or substantially similar as the segregated fund objective. Refer to the underlying fund Prospectus and/or the Investment Policy Statement (IPS) for the complete objective and strategy of the underlying fund.

Objective: The Fund seeks to generate long-term capital growth by investing mainly in equities of small-, medium- and large-cap Canadian companies that offer growth potential

Strategy: This Fund will invest in units of the underlying mutual fund or a substantially similar fund.

Information specific to the Elite sales charge option

Elite

This section shows the information specific to the Elite sales charge option of this fund. When investing a minimum of \$1 million dollars you may qualify for Elite pricing which offers a lower management expense ratio than other sales charge options in the same product.

What you pay

- For the Elite front-end sales charge option, you pay up to 3.0% of the amount you invest.
- These are separate fees in addition to the MER.

Guarantee option	Minimum investment (\$)	MER (%)	Management fee (%)	Net asset value per unit (\$)	Units outstanding
75 Series	1,000,000	2.29	1.78	23.2095	10

For more information

This summary may not contain all the information you need. Please read the Information Folder and Contract or you may contact us at:

Manulife

500 King Street North, Waterloo ON N2J4C6 www.manulifeim.ca Canada, Outside of Quebec 1-888-790-4387 Quebec & French Business 1-800-355-6776



Manulife Invesco EQV European Equity GIF Select Quick Facts

Date Fund Available: October 2007Underlying Fund Manager: Invesco Canada Ltd.Total Fund Value: \$14,219,052Date Fund Created: January 2000Total Units Outstanding: 600,489Portfolio Turnover Rate: 2.73%

Guarantee option	Minimum investment (\$)	MER (%)	Management fee (%)	Net asset value per unit (\$)	Units outstanding
75 Series	2,500	3.01	2.35	16.2055	29,019

The GIF Select (original) contract is no longer available for new sales effective October 5, 2009, unless it is a sale resulting from a transfer from an existing GIF Select (original) contract. For information on the Flite sales charge option, refer to page 3.

What does the fund invest in?

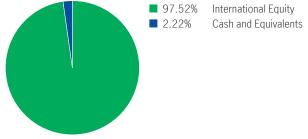
This segregated fund has a "fund-of-fund" structure and invests into the Invesco EQV European Equity Fund. The underlying mutual fund trust holds primarily foreign equities.

Top 10 investments (of the underlying fund)

Novo Nordisk A/S	3.57%
Investor AB Share Ak B	3.41%
Heineken Holding N.V. Shs	3.31%
Nestle S.A. Shs Nom	3.22%
RELX PLC Shs	3.14%
Deutsche Boerse AG Namen -Akt	2.84%
FinecoBank S.p.A. Shs	2.79%
Richter Gedeon Vegyészeti Gyár Nyilvánosan Muködo Rt. Richter	2.63%
Gedeon Nyrt Torzsreszveny	
ASML Holding N.V.	2.59%
Enento Group Oyj Enento Group Oyj	2.58%
Total	30.05%

Total investments: 80





Are there any guarantees?

This fund is being offered under an insurance contract. It comes with guarantees that may protect your investment if the markets go down. The MER includes a separate insurance fee that is charged for the guarantees. For details, please refer to the Information Folder and Contract.

How has the fund performed?

This section tells you how the fund has performed over the past 10 years for a contractholder who has chosen 75 Series. Returns are after the MER has been deducted.

It's important to note that this doesn't tell you how the fund will perform in the future.

Also, your actual return will depend on the guarantee option and sales charge option you choose and on your personal tax situation.

Average return

A person who invested \$1,000 in the fund and chose the 75 Series 10 years ago has \$1,385.09 on December 31, 2023. This works out to an average of 3.31% per year.

Year-by-year returns Any values close to zero may not be visible.

This chart shows how the fund has performed in each of the past 10 years for a contractholder who chose the 75 Series. In the last 10 years the fund was up in value 7 years and down in value 3 years.



For illustration purposes only. Actual segregated fund performance could be expected to vary and will depend on the guarantee option you choose.

How risky is it?

The value of your investments can go down. Please see the Information Folder for further details.



Who is this fund for?

This fund may be right for a person seeking the potential for growth and who is comfortable with the ups and downs of the equity market.

The following tables show the fees and expenses you could pay to invest in or sell units of the fund, and will depend on the guarantee option and sales charge option you choose. The ongoing fees and expenses are different for each guarantee option.

1. Sales Charges

Sales charge option	What you pay		How it works
Front End Sales Charge	Up to 5.0% of the amount you invest		You and your advisor decide on the rate The initial sales charge is deducted from the amount you invest. It is paid as a commission
Deferred Sales Charge (DSC) *	If you sell within: 1 year of buying 2 years of buying 3 years of buying 4 years of buying 5 years of buying 6 years of buying 7 years of buying After 7 years	% 5.50 5.00 5.00 4.00 4.00 3.00 2.00 0.00	The sales charge is deducted from the amount you sell You can sell up to 10% (20% for RRIF tax types) of your units each year without paying a sales charge You can switch to units of other funds within the same guarantee option and sales charge option without paying any sales charge. The sales charge schedule will be based on the date you invest in your first fund Any sales charge you pay goes to Manulife
Low Load Sales Charge *	If you sell within: 1 year of buying 2 years of buying 3 years of buying After 3 years	% 2.50 2.00 1.50 0.00	

^{*} **Deferred** and **Low Load** sales charge options no longer allow new deposits, subsequent deposits, new or existing PACs or switches in from other sales charge options. Switches within the same sales charge option are permitted. Existing investments in these sales charge options will remain invested and the existing sales charge schedule will apply to any withdrawals.

2. Ongoing Fund Expenses

The management expense ratio (MER) includes the management fee and operating expenses of the fund and, if applicable, any underlying fund(s). The MER includes the insurance cost for the guarantee. You don't pay these expenses directly. MERs and guarantee fees affect you because they reduce the return you get on your investment. For details about how the guarantees work, see your Information Folder and Contract.

Guarantee option	MER (Annual rate as a % of	Management fee	Fund fee
	the fund value)	(%)	rate (%)
75 Series	3.01	2.35	_

Trailing commission

Manulife pays a trailing commission of up to 1.00% of the value of your investments each year for as long as you own the fund. It is for the services and advice your advisor provides to you. The trailing commission is paid out of the management fee. You don't pay these expenses directly. The rate depends on the sales charge option you choose.

3. Other Fees

Trading Fees apply to all guarantee options and sales charge options and are paid to Manulife.

Fee	What you pay
Frequent Trading Fee	2% of the value of units you trade for switches exceeding 5 per year.
Early Withdrawal Fee	2% of the value of units you sell or transfer within 90 days of buying them.

What if I change my mind?

You can change your mind about your investment in a fund within two business days of the earlier of the date you received confirmation or five business days after it is mailed. You can also change your mind about subsequent transactions you make under the contract within two business days of the earlier of the date you received confirmation or five business days after it is mailed. In this case, the right to cancel only applies to the new transaction.

Unless otherwise noted, the investment objective of the underlying fund is the same or substantially similar as the segregated fund objective. Refer to the underlying fund Prospectus and/or the Investment Policy Statement (IPS) for the complete objective and strategy of the underlying fund.

Objective: The Fund seeks to produce strong capital growth over the long term; it invests mainly in equities focusing on companies located in Europe, including Eastern European countries and the Commonwealth of Independent States (countries of the former Soviet Union). The Fund may, from time to time, invest in companies located in other countries, generally in the Mediterranean region.

Strategy: This Fund will invest in units of the underlying mutual fund or a substantially similar fund.

Information specific to the Elite sales charge option

Elite

This section shows the information specific to the Elite sales charge option of this fund. When investing a minimum of \$1 million dollars you may qualify for Elite pricing which offers a lower management expense ratio than other sales charge options in the same product.

What you pay

- For the Elite front-end sales charge option, you pay up to 3.0% of the amount you invest.
- These are separate fees in addition to the MER.

Guarantee option	Minimum investment (\$)	MER (%)	Management fee (%)	Net asset value per unit (\$)	Units outstanding
75 Series	1,000,000	2.40	1.65	16.2220	10

For more information

This summary may not contain all the information you need. Please read the Information Folder and Contract or you may contact us at:

Manulife

500 King Street North, Waterloo ON N2J4C6 www.manulifeim.ca Canada, Outside of Quebec 1-888-790-4387 Quebec & French Business 1-800-355-6776



Manulife Invesco Global Select Equity GIF Select Quick Facts

Date Fund Available: October 2006Underlying Fund Manager: Invesco Canada Ltd.Total Fund Value: \$54,660,479Date Fund Created: January 1997Total Units Outstanding: 2,277,066Portfolio Turnover Rate: 1.83%

Guarantee option	Minimum investment (\$)	MER (%)	Management fee (%)	Net asset value per unit (\$)	Units outstanding
75 Series	2,500	3.15	2.56	17.1567	78,080

The GIF Select (original) contract is no longer available for new sales effective October 5, 2009, unless it is a sale resulting from a transfer from an existing GIF Select (original) contract. For information on the Flite sales charge option, refer to page 3.

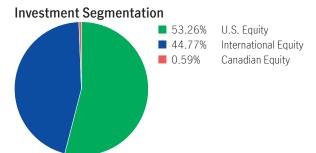
What does the fund invest in?

This segregated fund has a "fund-of-fund" structure and invests into the Invesco Global Select Equity Fund. The underlying mutual fund trust holds primarily foreign equities.

Top 10 investments (of the underlying fund)

Alphabet Inc. CI A	11.03%
Meta Platforms Inc. CI A	6.96%
DLF Limited Shs	5.15%
Analog Devices Inc.	4.83%
Intuit Inc.	4.73%
Airbus SE Airbus Group N V	4.58%
S&P Global Inc.	4.29%
Adobe Inc.	4.22%
LVMH Moet Hennessy Louis Vuitton S.E. Shs	4.22%
Novo Nordisk A/S	4.17%
Total	54.20%

Total investments: 89



Are there any guarantees?

This fund is being offered under an insurance contract. It comes with guarantees that may protect your investment if the markets go down. The MER includes a separate insurance fee that is charged for the guarantees. For details, please refer to the Information Folder and Contract.

How has the fund performed?

This section tells you how the fund has performed over the past 10 years for a contractholder who has chosen 75 Series. Returns are after the MER has been deducted.

It's important to note that this doesn't tell you how the fund will perform in the future.

Also, your actual return will depend on the guarantee option and sales charge option you choose and on your personal tax situation.

Average return

A person who invested \$1,000 in the fund and chose the 75 Series 10 years ago has \$1,726.82 on December 31, 2023. This works out to an average of 5.62% per year.

Year-by-year returns Any values close to zero may not be visible.

This chart shows how the fund has performed in each of the past 10 years for a contractholder who chose the 75 Series. In the last 10 years the fund was up in value 8 years and down in value 2 years.



For illustration purposes only. Actual segregated fund performance could be expected to vary and will depend on the guarantee option you choose.

How risky is it?

The value of your investments can go down. Please see the Information Folder for further details.



Who is this fund for?

This fund may be right for a person seeking the potential for growth and who is comfortable with the ups and downs of the equity market.

The following tables show the fees and expenses you could pay to invest in or sell units of the fund, and will depend on the guarantee option and sales charge option you choose. The ongoing fees and expenses are different for each guarantee option.

1. Sales Charges

Sales charge option	What you pay		How it works
Front End Sales Charge	Up to 5.0% of the amount you invest		You and your advisor decide on the rate The initial sales charge is deducted from the amount you invest. It is paid as a commission
Deferred Sales Charge (DSC) *	If you sell within: 1 year of buying 2 years of buying 3 years of buying 4 years of buying 5 years of buying 6 years of buying 7 years of buying After 7 years	% 5.50 5.00 5.00 4.00 4.00 3.00 2.00 0.00	The sales charge is deducted from the amount you sell You can sell up to 10% (20% for RRIF tax types) of your units each year without paying a sales charge You can switch to units of other funds within the same guarantee option and sales charge option without paying any sales charge. The sales charge schedule will be based on the date you invest in your first fund Any sales charge you pay goes to Manulife
Low Load Sales Charge *	If you sell within: 1 year of buying 2 years of buying 3 years of buying After 3 years	% 2.50 2.00 1.50 0.00	

^{*} Deferred and Low Load sales charge options no longer allow new deposits, subsequent deposits, new or existing PACs or switches in from other sales charge options. Switches within the same sales charge option are permitted. Existing investments in these sales charge options will remain invested and the existing sales charge schedule will apply to any withdrawals.

2. Ongoing Fund Expenses

The management expense ratio (MER) includes the management fee and operating expenses of the fund and, if applicable, any underlying fund(s). The MER includes the insurance cost for the guarantee. You don't pay these expenses directly. MERs and guarantee fees affect you because they reduce the return you get on your investment. For details about how the guarantees work, see your Information Folder and Contract.

Guarantee option	MER (Annual rate as a % of	Management fee	Fund fee
	the fund value)	(%)	rate (%)
75 Series	3.15	2.56	_

Trailing commission

Manulife pays a trailing commission of up to 1.00% of the value of your investments each year for as long as you own the fund. It is for the services and advice your advisor provides to you. The trailing commission is paid out of the management fee. You don't pay these expenses directly. The rate depends on the sales charge option you choose.

3. Other Fees

Trading Fees apply to all guarantee options and sales charge options and are paid to Manulife.

Fee	What you pay
Frequent Trading Fee	2% of the value of units you trade for switches exceeding 5 per year.
Early Withdrawal Fee 2% of the value of units you sell or transfer within 90 days of buying them.	

What if I change my mind?

You can change your mind about your investment in a fund within two business days of the earlier of the date you received confirmation or five business days after it is mailed. You can also change your mind about subsequent transactions you make under the contract within two business days of the earlier of the date you received confirmation or five business days after it is mailed. In this case, the right to cancel only applies to the new transaction.

Unless otherwise noted, the investment objective of the underlying fund is the same or substantially similar as the segregated fund objective. Refer to the underlying fund Prospectus and/or the Investment Policy Statement (IPS) for the complete objective and strategy of the underlying fund.

Objective: The Fund seeks to achieve strong capital growth with a high degree of reliability over the long term. The Fund invests primarily in equities of companies anywhere in the world

Strategy: This Fund will invest in units of the underlying mutual fund or a substantially similar fund.

Information specific to the Elite sales charge option

Elite

This section shows the information specific to the Elite sales charge option of this fund. When investing a minimum of \$1 million dollars you may qualify for Elite pricing which offers a lower management expense ratio than other sales charge options in the same product.

What you pay

- For the Elite front-end sales charge option, you pay up to 3.0% of the amount you invest.
- These are separate fees in addition to the MER.

Guarantee option	Minimum investment (\$)	MER (%)	Management fee (%)	Net asset value per unit (\$)	Units outstanding
75 Series	1,000,000	2.57	2.01	21.9150	10

For more information

This summary may not contain all the information you need. Please read the Information Folder and Contract or you may contact us at:

Manulife

500 King Street North, Waterloo ON N2J4C6 www.manulifeim.ca Canada, Outside of Quebec 1-888-790-4387 Quebec & French Business 1-800-355-6776



Manulife Ivy Foreign Equity GIF Select (Mackenzie) Ouick Facts

Date Fund Available: October 2006Fund Manager: Mackenzie FinancialTotal Fund Value: \$33,049,574Date Fund Created: January 2005Total Units Outstanding: 1,374,720Portfolio Turnover Rate: 28.66%

Guarantee option	Minimum investment (\$)	MER (%)	Management fee (%)	Net asset value per unit (\$)	Units outstanding
75 Series	2,500	3.00	2.46	23.5216	75,648

The GIF Select (original) contract is no longer available for new sales effective October 5, 2009, unless it is a sale resulting from a transfer from an existing GIF Select (original) contract. For information on the Flite sales charge option, refer to page 3.

What does the fund invest in?

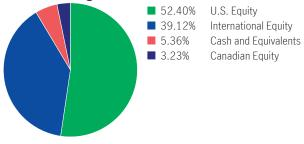
This segregated fund invests directly into a basket of securities holding primarily foreign equities.

Top 10 investments

Danaher Corp.	4.41%
Colgate-Palmolive Co.	3.69%
RBC 02JAN24 5.31% TD	3.67%
Brookfield Corporation Vtg Shs Cl A	3.23%
Alphabet Inc. CI A	3.22%
Berkshire Hathaway Inc. CI B New	3.12%
Johnson & Johnson	3.07%
Reckitt Benckiser Group PLC Shs	2.92%
Compass Group PLC Ord Gbp0.1105	2.88%
Seven & i Holdings Co. Ltd. Shs	2.81%
Total	33.00%

Total investments: 46

Investment Segmentation



Are there any guarantees?

This fund is being offered under an insurance contract. It comes with guarantees that may protect your investment if the markets go down. The MER includes a separate insurance fee that is charged for the guarantees. For details, please refer to the Information Folder and Contract.

How has the fund performed?

This section tells you how the fund has performed over the past 10 years for a contractholder who has chosen 75 Series. Returns are after the MER has been deducted.

It's important to note that this doesn't tell you how the fund will perform in the future.

Also, your actual return will depend on the guarantee option and sales charge option you choose and on your personal tax situation.

Average return

A person who invested \$1,000 in the fund and chose the 75 Series 10 years ago has \$1,631.69 on December 31, 2023. This works out to an average of 5.02% per year

Year-by-year returns Any values close to zero may not be visible.

This chart shows how the fund has performed in each of the past 10 years for a contractholder who chose the 75 Series. In the last 10 years the fund was up in value 8 years and down in value 2 years.



For illustration purposes only. Actual segregated fund performance could be expected to vary and will depend on the guarantee option you choose.

How risky is it?

The value of your investments can go down. Please see the Information Folder for further details.



Who is this fund for?

This fund may be right for a person seeking the potential for growth and who is comfortable with the ups and downs of the equity market.

The following tables show the fees and expenses you could pay to invest in or sell units of the fund, and will depend on the guarantee option and sales charge option you choose. The ongoing fees and expenses are different for each guarantee option.

1. Sales Charges

Sales charge option	What you pay		How it works
Front End Sales Charge	Up to 5.0% of the amount you invest		You and your advisor decide on the rate The initial sales charge is deducted from the amount you invest. It is paid as a commission
Deferred Sales Charge (DSC) *	If you sell within: 1 year of buying 2 years of buying 3 years of buying 4 years of buying 5 years of buying 6 years of buying 7 years of buying After 7 years	% 5.50 5.00 5.00 4.00 4.00 3.00 2.00 0.00	The sales charge is deducted from the amount you sell You can sell up to 10% (20% for RRIF tax types) of your units each year without paying a sales charge You can switch to units of other funds within the same guarantee option and sales charge option without paying any sales charge. The sales charge schedule will be based on the date you invest in your first fund Any sales charge you pay goes to Manulife
Low Load Sales Charge *	If you sell within: 1 year of buying 2 years of buying 3 years of buying After 3 years	% 2.50 2.00 1.50 0.00	

^{*} Deferred and Low Load sales charge options no longer allow new deposits, subsequent deposits, new or existing PACs or switches in from other sales charge options. Switches within the same sales charge option are permitted. Existing investments in these sales charge options will remain invested and the existing sales charge schedule will apply to any withdrawals.

2. Ongoing Fund Expenses

The management expense ratio (MER) includes the management fee and operating expenses of the fund and, if applicable, any underlying fund(s). The MER includes the insurance cost for the guarantee. You don't pay these expenses directly. MERs and guarantee fees affect you because they reduce the return you get on your investment. For details about how the guarantees work, see your Information Folder and Contract.

Guarantee option	MER (Annual rate as a % of	Management fee	Fund fee
	the fund value)	(%)	rate (%)
75 Series	3.00	2.46	_

Trailing commission

Manulife pays a trailing commission of up to 1.00% of the value of your investments each year for as long as you own the fund. It is for the services and advice your advisor provides to you. The trailing commission is paid out of the management fee. You don't pay these expenses directly. The rate depends on the sales charge option you choose.

3. Other Fees

Trading Fees apply to all guarantee options and sales charge options and are paid to Manulife.

Fee	What you pay
Frequent Trading Fee	2% of the value of units you trade for switches exceeding 5 per year.
Early Withdrawal Fee 2% of the value of units you sell or transfer within 90 days of buying them.	

What if I change my mind?

You can change your mind about your investment in a fund within two business days of the earlier of the date you received confirmation or five business days after it is mailed. You can also change your mind about subsequent transactions you make under the contract within two business days of the earlier of the date you received confirmation or five business days after it is mailed. In this case, the right to cancel only applies to the new transaction.

Objective: The Fund seeks for long-term capital growth consistent with protection of capital. The Fund invests the majority of its assets in equity securities of American companies although the Fund's investments are not limited geographically and the Fund will pursue investments in other international markets. The Fund may also purchase fixed income securities if appropriate in relation to economic and market conditions.

Strategy: The portfolio advisor follows a blended value and growth investment style. While the team's focus is on companies which appear likely to have superior and relatively consistent longer term growth prospects, strong consideration is placed on assessing the investment's true worth relative to its stock price. The review process includes analysis of the company's competitive position, management strengths, expected profitability and financial position. The strategy for this fund is available through the Investment Policy Statement (IPS).

Information specific to the Elite sales charge option

Elite

This section shows the information specific to the Elite sales charge option of this fund. When investing a minimum of \$1 million dollars you may qualify for Elite pricing which offers a lower management expense ratio than other sales charge options in the same product.

What you pay

- For the Elite front-end sales charge option, you pay up to 3.0% of the amount you invest.
- These are separate fees in addition to the MER.

Guarantee option	Minimum investment (\$)	MER (%)	Management fee (%)	Net asset value per unit (\$)	Units outstanding
75 Series	1,000,000	2.45	1.92	28.1470	10

For more information

This summary may not contain all the information you need. Please read the Information Folder and Contract or you may contact us at:

Manulife

500 King Street North, Waterloo ON N2J4C6 www.manulifeim.ca Canada, Outside of Quebec 1-888-790-4387 Quebec & French Business 1-800-355-6776



Manulife Mackenzie Income GIF Select Quick Facts

Date Fund Available: October 2006Fund Manager: ManulifeTotal Fund Value: \$182,578,564Date Fund Created: May 2002Total Units Outstanding: 11,319,052Portfolio Turnover Rate: 4.71%

Guarantee option	Minimum investment (\$)	MER (%)	Management fee (%)	Net asset value per unit (\$)	Units outstanding
75 Series	2,500	2.46	1.93	16.4547	272,858
IncomePlus	25,000	2.46	1.93	16.4547	3,065,748

The GIF Select (original) contract is no longer available for new sales effective October 5, 2009, unless it is a sale resulting from a transfer from an existing GIF Select (original) contract. For information on the Elite sales charge option, refer to page 3.

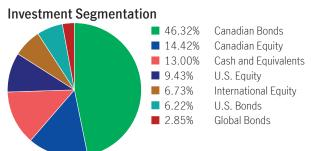
What does the fund invest in?

This segregated fund has a "fund-of-fund" structure that invests into the Manulife Sentinel Income Fund unit trust. The underlying unit trust holds primarily Canadian equities and Canadian fixed income investments.

Top 10 investments (of the underlying fund)

Total	18.02%
Gov. of Canada, 0.5%, 12/1/2050	0.85%
Bank of Montreal	0.90%
Rogers Communications Inc. (FRN), 0.05%, 12/17/2081	0.97%
Royal Bank of Canada	1.08%
Province of Alberta, 3.1%, 6/1/2050	1.68%
United States Treasury Bill, 0.5%, 4/15/2024	1.89%
Province of Quebec, 3.6%, 9/1/2033	2.14%
Gov. of Canada, 2/29/2024	2.21%
Province of Quebec, 4.4%, 12/1/2055	2.31%
Province of Ontario, 3.65%, 6/2/2033	3.99%
, , , , , , , , , , , , , , , , , , , ,	

Total investments: 626



Are there any guarantees?

This fund is being offered under an insurance contract. It comes with guarantees that may protect your investment if the markets go down. The MER includes a separate insurance fee that is charged for the guarantees. For details, please refer to the Information Folder and Contract.

How has the fund performed?

This section tells you how the fund has performed over the past 10 years for a contractholder who has chosen 75 Series. Returns are after the MER has been deducted.

It's important to note that this doesn't tell you how the fund will perform in the future. Also, your actual return will depend on the guarantee option and sales charge option

you choose and on your personal tax situation. Average return

A person who invested \$1,000 in the fund and chose the 75 Series 10 years ago has \$1,317.53 on December 31, 2023. This works out to an average of 2.80% per year.

Year-by-year returns Any values close to zero may not be visible.

This chart shows how the fund has performed in each of the past 10 years for a contractholder who chose the 75 Series. In the last 10 years the fund was up in value 8 years and down in value 2 years.



For illustration purposes only. Actual segregated fund performance could be expected to vary and will depend on the guarantee option you choose.

How risky is it?

The value of your investments can go down. Please see the Information Folder for further details.



Who is this fund for?

This fund may be right for a person seeking a balance of growth and interest income and who is comfortable with the ups and downs of the equity and bond markets.

The following tables show the fees and expenses you could pay to invest in or sell units of the fund, and will depend on the guarantee option and sales charge option you choose. The ongoing fees and expenses are different for each guarantee option.

1. Sales Charges

Sales charge option	What you pay		How it works
Front End Sales Charge	Up to 5.0% of the amount you invest		You and your advisor decide on the rate The initial sales charge is deducted from the amount you invest. It is paid as a commission
Deferred Sales Charge (DSC) *	If you sell within: 1 year of buying 2 years of buying 3 years of buying 4 years of buying 5 years of buying 6 years of buying 7 years of buying After 7 years	% 5.50 5.00 5.00 4.00 4.00 3.00 2.00 0.00	The sales charge is deducted from the amount you sell You can sell up to 10% (20% for RRIF tax types) of your units each year without paying a sales charge You can switch to units of other funds within the same guarantee option and sales charge option without paying any sales charge. The sales charge schedule will be based on the date you invest in your first fund Any sales charge you pay goes to Manulife
Low Load Sales Charge *	If you sell within: 1 year of buying 2 years of buying 3 years of buying After 3 years	% 2.50 2.00 1.50 0.00	

^{*} Deferred and Low Load sales charge options no longer allow new deposits, subsequent deposits, new or existing PACs or switches in from other sales charge options. Switches within the same sales charge option are permitted. Existing investments in these sales charge options will remain invested and the existing sales charge schedule will apply to any withdrawals.

2. Ongoing Fund Expenses

The management expense ratio (MER) includes the management fee and operating expenses of the fund and, if applicable, any underlying fund(s). The MER includes the insurance cost for the guarantee. You don't pay these expenses directly. Additional fees will apply to the IncomePlus guarantee option and are paid out of the contract each year. The fund fee rate for this fund is a Level 2. MERs and guarantee fees affect you because they reduce the return you get on your investment. For details about how the guarantees work, see your Information Folder and Contract.

Guarantee option	MER (Annual rate as a % of the fund value)	Management fee (%)	Fund fee rate (%)
75 Series	2.46	1.93	_
IncomePlus	2.46	1.93	0.75

Trailing commission

Manulife pays a trailing commission of up to 1.00% of the value of your investments each year for as long as you own the fund. It is for the services and advice your advisor provides to you. The trailing commission is paid out of the management fee. You don't pay these expenses directly. The rate depends on the sales charge option you choose.

3. Other Fees

Trading Fees apply to all guarantee options and sales charge options and are paid to Manulife.

Fee	What you pay	
Frequent Trading Fee	2% of the value of units you trade for switches exceeding 5 per year.	
Early Withdrawal Fee 2% of the value of units you sell or transfer within 90 days of buying them.		

What if I change my mind?

You can change your mind about your investment in a fund within two business days of the earlier of the date you received confirmation or five business days after it is mailed. You can also change your mind about subsequent transactions you make under the contract within two business days of the earlier of the date you received confirmation or five business days after it is mailed. In this case, the right to cancel only applies to the new transaction.

Objective: This Fund seeks a steady flow of income with reasonable safety of capital by investing primarily in a combination of fixed-income and equity securities of issuers anywhere in the world.

Strategy: When selecting equity securities, the portfolio advisor uses a five step value-oriented investment selection approach which involves studying industries and companies to gain a deeper understanding of fundamental conditions and competitive forces, estimating the value of the companies using a cash flow analysis, comparing those values to current stock prices to ensure both significant potential upside and to provide a margin of safety, ensuring consistency in the overall analysis across all prospective investments; and, finally when selecting securities for the portfolio, emphasizing securities with a higher yield. The strategy for this fund is available through the Investment Policy Statement (IPS).

Information specific to the Elite sales charge option

Elite

This section shows the information specific to the Elite sales charge option of this fund. When investing a minimum of \$1 million dollars you may qualify for Elite pricing which offers a lower management expense ratio than other sales charge options in the same product.

What you pay

- For the Elite front-end sales charge option, you pay up to 3.0% of the amount you invest.
- These are separate fees in addition to the MER.

Guarantee option	Minimum investment (\$)	MER (%)	Management fee (%)	Net asset value per unit (\$)	Units outstanding
75 Series	1,000,000	1.92	1.59	17.4321	10,271
IncomePlus	1,000,000	1.92	1.59	17.4321	103,288

For more information

This summary may not contain all the information you need. Please read the Information Folder and Contract or you may contact us at:

Manulife

500 King Street North, Waterloo ON N2J4C6 www.manulifeim.ca Canada, Outside of Quebec 1-888-790-4387

Quebec & French Business 1-800-355-6776



Manulife Moderate Portfolio GIF Select Quick Facts

Date Fund Available: May 2017Underlying Fund Manager: Manulife Investment Management LimitedTotal Fund Value: \$245,511,765Date Fund Created: May 2017Total Units Outstanding: 20,822,428Portfolio Turnover Rate: 11.63%

Guarantee option	Minimum investment (\$)	MER (%)	Management fee (%)	Net asset value per unit (\$)	Units outstanding
75 Series	2,500	2.55	2.18	11.6115	133,157

The GIF Select (original) contract is no longer available for new sales effective October 5, 2009, unless it is a sale resulting from a transfer from an existing GIF Select (original) contract. For information on the Flite sales charge option, refer to page 3.

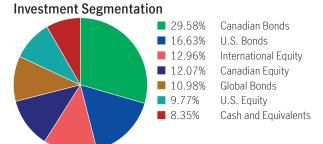
What does the fund invest in?

This segregated fund has a "fund-of-fund" structure and invests into the Manulife Moderate Portfolio. The underlying mutual fund trust holds primarily Canadian and foreign equities and fixed income investments.

Top 10 investments (of the underlying fund)

Manulife Bond Fund	21.04%
Manulife Strategic Income Fund	14.43%
Manulife Global Unconstrained Bond Fund	5.31%
MIM Emerging Markets Corporate Debt Pooled Fund	5.26%
Manulife Corporate Bond Fund	4.96%
Manulife World Investment Fund	4.47%
Manulife U.S. All Cap Equity Fund	4.37%
Manulife Multifactor Canadian Large Cap	4.37%
Manulife Fundamental Equity Fund	4.30%
iShares 1-5 Year Laddered Corporate Bond Index ETF	3.50%
Total	72.01%

Total investments: 26



Are there any guarantees?

This fund is being offered under an insurance contract. It comes with guarantees that may protect your investment if the markets go down. The MER includes a separate insurance fee that is charged for the guarantees. For details, please refer to the Information Folder and Contract.

How has the fund performed?

This section tells you how the fund has performed over the past 6 years for a contractholder who has chosen 75 Series. Returns are after the MER has been deducted.

It's important to note that this doesn't tell you how the fund will perform in the future.

Also, your actual return will depend on the guarantee option and sales charge option you choose and on your personal tax situation.

Average return

A person who invested \$1,000 in the fund and chose the 75 Series on May 19, 2017 has \$1,161.29 on December 31, 2023. This works out to an average of 2.29% per year.

Year-by-year returns Any values close to zero may not be visible.

This chart shows how the fund has performed in each of the past 6 years for a contractholder who chose the 75 Series. In the last 6 years the fund was up in value 4 years and down in value 2 years.



For illustration purposes only. Actual segregated fund performance could be expected to vary and will depend on the guarantee option you choose.

How risky is it?

The value of your investments can go down. Please see the Information Folder for further details.



Who is this fund for?

This fund may be right for people seeking long-term growth consistent with capital preservation and are looking for a greater emphasis on the fixed income portion of their portfolio.

The following tables show the fees and expenses you could pay to invest in or sell units of the fund, and will depend on the guarantee option and sales charge option you choose. The ongoing fees and expenses are different for each guarantee option.

1. Sales Charges

Sales charge option	What you pay		How it works
Front End Sales Charge	Up to 5.0% of the amount you invest		You and your advisor decide on the rate The initial sales charge is deducted from the amount you invest. It is paid as a commission
Deferred Sales Charge (DSC) *	If you sell within: 1 year of buying 2 years of buying 3 years of buying 4 years of buying 5 years of buying 6 years of buying 7 years of buying After 7 years	% 5.50 5.00 5.00 4.00 4.00 3.00 2.00 0.00	The sales charge is deducted from the amount you sell You can sell up to 10% (20% for RRIF tax types) of your units each year without paying a sales charge You can switch to units of other funds within the same guarantee option and sales charge option without paying any sales charge. The sales charge schedule will be based on the date you invest in your first fund Any sales charge you pay goes to Manulife
Low Load Sales Charge *	If you sell within: 1 year of buying 2 years of buying 3 years of buying After 3 years	% 2.50 2.00 1.50 0.00	

^{*} **Deferred** and **Low Load** sales charge options no longer allow new deposits, subsequent deposits, new or existing PACs or switches in from other sales charge options. Switches within the same sales charge option are permitted. Existing investments in these sales charge options will remain invested and the existing sales charge schedule will apply to any withdrawals.

2. Ongoing Fund Expenses

The management expense ratio (MER) includes the management fee and operating expenses of the fund and, if applicable, any underlying fund(s). The MER includes the insurance cost for the guarantee. You don't pay these expenses directly. MERs and guarantee fees affect you because they reduce the return you get on your investment. For details about how the guarantees work, see your Information Folder and Contract.

Guarantee option	MER (Annual rate as a % of	Management fee	Fund fee
	the fund value)	(%)	rate (%)
75 Series	2.55	2.18	_

Trailing commission

Manulife pays a trailing commission of up to 1.00% of the value of your investments each year for as long as you own the fund. It is for the services and advice your advisor provides to you. The trailing commission is paid out of the management fee. You don't pay these expenses directly. The rate depends on the sales charge option you choose.

3. Other Fees

Trading Fees apply to all guarantee options and sales charge options and are paid to Manulife.

Fee	What you pay
Frequent Trading Fee	2% of the value of units you trade for switches exceeding 5 per year.
Early Withdrawal Fee	2% of the value of units you sell or transfer within 90 days of buying them.

What if I change my mind?

You can change your mind about your investment in a fund within two business days of the earlier of the date you received confirmation or five business days after it is mailed. You can also change your mind about subsequent transactions you make under the contract within two business days of the earlier of the date you received confirmation or five business days after it is mailed. In this case, the right to cancel only applies to the new transaction.

Unless otherwise noted, the investment objective of the underlying fund is the same or substantially similar as the segregated fund objective. Refer to the underlying fund Prospectus and/or the Investment Policy Statement (IPS) for the complete objective and strategy of the underlying fund.

Objective: This Fixed Income Portfolio aims to primarily achieve long-term growth consistent with capital preservation along with a secondary focus on income. The Portfolio seeks to accomplish its objective by primarily investing in securities of Underlying Funds and/or ETFs. These Underlying Funds and/or ETFs generally invest in domestic and global fixed income securities and/or domestic and global equity securities.

Strategy: This Fund will invest in units of the underlying mutual fund or a substantially similar fund.

Information specific to the Elite sales charge option

Elite

This section shows the information specific to the Elite sales charge option of this fund. When investing a minimum of \$1 million dollars you may qualify for Elite pricing which offers a lower management expense ratio than other sales charge options in the same product.

What you pay

- For the Elite front-end sales charge option, you pay up to 3.0% of the amount you invest.
- These are separate fees in addition to the MER.

Guarantee option	Minimum investment (\$)	MER (%)	Management fee (%)	Net asset value per unit (\$)	Units outstanding
75 Series	1,000,000	1.94	1.65	11.9790	10

For more information

This summary may not contain all the information you need. Please read the Information Folder and Contract or you may contact us at:

Manulife

500 King Street North, Waterloo ON N2J4C6 www.manulifeim.ca Canada, Outside of Quebec 1-888-790-4387 Quebec & French Business 1-800-355-6776



Manulife Monthly High Income GIF Select Quick Facts

Date Fund Available: October 2006Underlying Fund Manager: Manulife Investment Management LimitedTotal Fund Value: \$3,590,776,302Date Fund Created: December 2000Total Units Outstanding: 153,006,253Portfolio Turnover Rate: 7.66%

Guarantee option	Minimum investment (\$)	MER (%)	Management fee (%)	Net asset value per unit (\$)	Units outstanding
75 Series	2,500	2.61	2.05	22.0035	3,038,160
IncomePlus	25,000	2.61	2.05	22.0035	40,373,764

The GIF Select (original) contract is no longer available for new sales effective October 5, 2009, unless it is a sale resulting from a transfer from an existing GIF Select (original) contract. For information on the Elite sales charge option, refer to page 3.

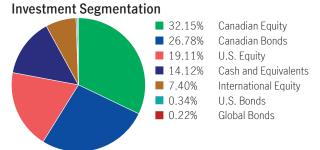
What does the fund invest in?

This segregated fund has a "fund-of-fund" structure and invests into the Manulife Monthly High Income Fund. The underlying mutual fund trust holds primarily Canadian equities and Canadian fixed income investments.

Top 10 investments (of the underlying fund)

- op = 0 o (o a a y g .a a)	
Brookfield Corporation Vtg Shs Cl A	2.90%
Thermo Fisher Scientific Inc.	2.76%
Alimentation Couche-Tard Inc.	2.71%
Constellation Software Inc.	2.55%
Dollar General Corp.	2.55%
Aon PLC Shs CI A	2.52%
Berkshire Hathaway Inc. CI B New	2.51%
Microsoft Corp.	2.49%
Brookfield Infrastructure Partners L.P. Partnership Units	2.42%
Alphabet Inc. CI A	1.99%
Total	25.41%

Total investments: 335



Are there any guarantees?

This fund is being offered under an insurance contract. It comes with guarantees that may protect your investment if the markets go down. The MER includes a separate insurance fee that is charged for the guarantees. For details, please refer to the Information Folder and Contract.

How has the fund performed?

This section tells you how the fund has performed over the past 10 years for a contractholder who has chosen 75 Series. Returns are after the MER has been deducted.

It's important to note that this doesn't tell you how the fund will perform in the future.

Also, your actual return will depend on the guarantee option and sales charge option you choose and on your personal tax situation.

Average return

A person who invested \$1,000 in the fund and chose the 75 Series 10 years ago has \$1,619.46 on December 31, 2023. This works out to an average of 4.94% per year.

Year-by-year returns Any values close to zero may not be visible.

This chart shows how the fund has performed in each of the past 10 years for a contractholder who chose the 75 Series. In the last 10 years the fund was up in value 7 years and down in value 3 years.



For illustration purposes only. Actual segregated fund performance could be expected to vary and will depend on the guarantee option you choose.

How risky is it?

The value of your investments can go down. Please see the Information Folder for further details.



Who is this fund for?

This fund may be right for a person seeking a balance of growth and interest income and who is comfortable with the ups and downs of the equity and bond markets.

The following tables show the fees and expenses you could pay to invest in or sell units of the fund, and will depend on the guarantee option and sales charge option you choose. The ongoing fees and expenses are different for each guarantee option.

1. Sales Charges

Sales charge option	What you pay		How it works
Front End Sales Charge	Up to 5.0% of the amount you invest		You and your advisor decide on the rate The initial sales charge is deducted from the amount you invest. It is paid as a commission
Deferred Sales Charge (DSC) *	If you sell within: 1 year of buying 2 years of buying 3 years of buying 4 years of buying 5 years of buying 6 years of buying 7 years of buying After 7 years	% 5.50 5.00 5.00 4.00 4.00 3.00 2.00 0.00	The sales charge is deducted from the amount you sell You can sell up to 10% (20% for RRIF tax types) of your units each year without paying a sales charge You can switch to units of other funds within the same guarantee option and sales charge option without paying any sales charge. The sales charge schedule will be based on the date you invest in your first fund Any sales charge you pay goes to Manulife
Low Load Sales Charge *	If you sell within: 1 year of buying 2 years of buying 3 years of buying After 3 years	% 2.50 2.00 1.50 0.00	

^{*} **Deferred** and **Low Load** sales charge options no longer allow new deposits, subsequent deposits, new or existing PACs or switches in from other sales charge options. Switches within the same sales charge option are permitted. Existing investments in these sales charge options will remain invested and the existing sales charge schedule will apply to any withdrawals.

2. Ongoing Fund Expenses

The management expense ratio (MER) includes the management fee and operating expenses of the fund and, if applicable, any underlying fund(s). The MER includes the insurance cost for the guarantee. You don't pay these expenses directly. Additional fees will apply to the IncomePlus guarantee option and are paid out of the contract each year. The fund fee rate for this fund is a Level 4. MERs and guarantee fees affect you because they reduce the return you get on your investment. For details about how the guarantees work, see your Information Folder and Contract.

Guarantee option	MER (Annual rate as a % of the fund value)	Management fee (%)	Fund fee rate (%)
75 Series	2.61	2.05	_
IncomePlus	2.61	2.05	1.15

Trailing commission

Manulife pays a trailing commission of up to 1.00% of the value of your investments each year for as long as you own the fund. It is for the services and advice your advisor provides to you. The trailing commission is paid out of the management fee. You don't pay these expenses directly. The rate depends on the sales charge option you choose.

3. Other Fees

Trading Fees apply to all guarantee options and sales charge options and are paid to Manulife.

Fee	What you pay	
Frequent Trading Fee 2% of the value of units you trade for switches exceeding 5 per year.		
Early Withdrawal Fee 2% of the value of units you sell or transfer within 90 days of buying them.		

What if I change my mind?

You can change your mind about your investment in a fund within two business days of the earlier of the date you received confirmation or five business days after it is mailed. You can also change your mind about subsequent transactions you make under the contract within two business days of the earlier of the date you received confirmation or five business days after it is mailed. In this case, the right to cancel only applies to the new transaction.

Unless otherwise noted, the investment objective of the underlying fund is the same or substantially similar as the segregated fund objective. Refer to the underlying fund Prospectus and/or the Investment Policy Statement (IPS) for the complete objective and strategy of the underlying fund.

Objective: This Balanced Fund aims to provide steady flow of monthly income and capital growth. The Fund invests primarily in Canadian fixed income and large-cap Canadian equity securities. The Fund may also invest in securities of royalty trusts and real estate investment trusts ("REITs").

Strategy: This Fund will invest in units of the underlying mutual fund or a substantially similar fund.

Information specific to the Elite sales charge option

Elite

This section shows the information specific to the Elite sales charge option of this fund. When investing a minimum of \$1 million dollars you may qualify for Elite pricing which offers a lower management expense ratio than other sales charge options in the same product.

What you pay

- For the Elite front-end sales charge option, you pay up to 3.0% of the amount you invest.
- These are separate fees in addition to the MER.

Guarantee option	Minimum investment (\$)	MER (%)	Management fee (%)	Net asset value per unit (\$)	Units outstanding
75 Series	1,000,000	1.79	1.47	23.7939	166,980
IncomePlus	1,000,000	1.79	1.47	23.7939	649,799

For more information

This summary may not contain all the information you need. Please read the Information Folder and Contract or you may contact us at:

Manulife

500 King Street North, Waterloo ON N2J4C6 www.manulifeim.ca Canada, Outside of Quebec 1-888-790-4387

Quebec & French Business 1-800-355-6776



Manulife National Bank Bundle GIF Select Quick Facts

Date Fund Available: October 2016Fund Manager: ManulifeTotal Fund Value: \$302,762,941Date Fund Created: October 2016Total Units Outstanding: 19,440,848Portfolio Turnover Rate: 9.91%

Guarantee option	Minimum investment (\$)	MER (%)	Management fee (%)	Net asset value per unit (\$)	Units outstanding
75 Series	2,500	2.92	2.09	15.5869	235,325
IncomePlus	25,000	2.92	2.09	15.5869	8,551,900

The GIF Select (original) contract is no longer available for new sales effective October 5, 2009, unless it is a sale resulting from a transfer from an existing GIF Select (original) contract. For information on the Elite sales charge option, refer to page 3.

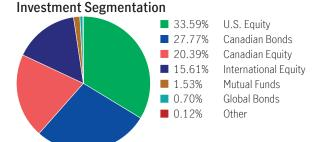
What does the fund invest in?

This segregated fund has a "fund-of-fund" structure that invests into a basket of funds which includes, but is not limited to, mutual funds. The underlying funds hold primarily foreign equities and Canadian fixed income investments.

Top 10 investments

Total	100.26%
National Bank Canadian All Cap Equity Fund	20.28%
National Bank Bond Fund	30.23%
National Bank Global Equity Fund	49.76%

Total investments: 3



Are there any guarantees?

This fund is being offered under an insurance contract. It comes with guarantees that may protect your investment if the markets go down. The MER includes a separate insurance fee that is charged for the guarantees. For details, please refer to the Information Folder and Contract.

How has the fund performed?

This section tells you how the fund has performed over the past 7 years for a contractholder who has chosen 75 Series. Returns are after the MER has been deducted.

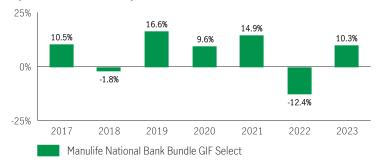
It's important to note that this doesn't tell you how the fund will perform in the future. Also, your actual return will depend on the guarantee option and sales charge option you choose and on your personal tax situation.

Average return

A person who invested \$1,000 in the fund and chose the 75 Series on October 14, 2016 has \$1,559.22 on December 31, 2023. This works out to an average of 6.35% per year.

Year-by-year returns Any values close to zero may not be visible.

This chart shows how the fund has performed in each of the past 7 years for a contractholder who chose the 75 Series. In the last 7 years the fund was up in value 5 years and down in value 2 years.



For illustration purposes only. Actual segregated fund performance could be expected to vary and will depend on the guarantee option you choose.

How risky is it?

The value of your investments can go down. Please see the Information Folder for further details.



Who is this fund for?

This fund may be right for a person seeking a balance of growth and interest income and who is comfortable with the ups and downs of the equity and bond markets.

The following tables show the fees and expenses you could pay to invest in or sell units of the fund, and will depend on the guarantee option and sales charge option you choose. The ongoing fees and expenses are different for each guarantee option.

1. Sales Charges

Sales charge option	What you pay		How it works
Front End Sales Charge	Up to 5.0% of the amount you invest		You and your advisor decide on the rate The initial sales charge is deducted from the amount you invest. It is paid as a commission
Deferred Sales Charge (DSC) *	If you sell within: 1 year of buying 2 years of buying 3 years of buying 4 years of buying 5 years of buying 6 years of buying 7 years of buying After 7 years	% 5.50 5.00 5.00 4.00 4.00 3.00 2.00 0.00	The sales charge is deducted from the amount you sell You can sell up to 10% (20% for RRIF tax types) of your units each year without paying a sales charge You can switch to units of other funds within the same guarantee option and sales charge option without paying any sales charge. The sales charge schedule will be based on the date you invest in your first fund Any sales charge you pay goes to Manulife
Low Load Sales Charge *	If you sell within: 1 year of buying 2 years of buying 3 years of buying After 3 years	% 2.50 2.00 1.50 0.00	

^{*} Deferred and Low Load sales charge options no longer allow new deposits, subsequent deposits, new or existing PACs or switches in from other sales charge options. Switches within the same sales charge option are permitted. Existing investments in these sales charge options will remain invested and the existing sales charge schedule will apply to any withdrawals.

2. Ongoing Fund Expenses

The management expense ratio (MER) includes the management fee and operating expenses of the fund and, if applicable, any underlying fund(s). The MER includes the insurance cost for the guarantee. You don't pay these expenses directly. Additional fees will apply to the IncomePlus guarantee option and are paid out of the contract each year. The fund fee rate for this fund is a Level 4. MERs and guarantee fees affect you because they reduce the return you get on your investment. For details about how the guarantees work, see your Information Folder and Contract.

Guarantee option	MER (Annual rate as a % of the fund value)	Management fee (%)	Fund fee rate (%)
75 Series	2.92	2.09	_
IncomePlus	2.92	2.09	1.15

Trailing commission

Manulife pays a trailing commission of up to 1.00% of the value of your investments each year for as long as you own the fund. It is for the services and advice your advisor provides to you. The trailing commission is paid out of the management fee. You don't pay these expenses directly. The rate depends on the sales charge option you choose.

3. Other Fees

Trading Fees apply to all guarantee options and sales charge options and are paid to Manulife.

Fee	What you pay	
Frequent Trading Fee 2% of the value of units you trade for switches exceeding 5 per year.		
Early Withdrawal Fee 2% of the value of units you sell or transfer within 90 days of buying them.		

What if I change my mind?

You can change your mind about your investment in a fund within two business days of the earlier of the date you received confirmation or five business days after it is mailed. You can also change your mind about subsequent transactions you make under the contract within two business days of the earlier of the date you received confirmation or five business days after it is mailed. In this case, the right to cancel only applies to the new transaction.

Objective: The bundle is an investment solution that incorporates components from three National Bank Mutual Funds including a global equity fund, a Canadian equity fund, and a fixed income fund. Typically, this fund will maintain an asset mix of approximately 20% fixed income investments and 80% equities.

Strategy: This fund will invest in units of multiple underlying funds. The strategy for this fund is available through the Investment Policy Statement (IPS).

Information specific to the Elite sales charge option

Elite

This section shows the information specific to the Elite sales charge option of this fund. When investing a minimum of \$1 million dollars you may qualify for Elite pricing which offers a lower management expense ratio than other sales charge options in the same product.

What you pay

- For the Elite front-end sales charge option, you pay up to 3.0% of the amount you invest.
- These are separate fees in addition to the MER.

Guarantee option	Minimum investment (\$)	MER (%)	Management fee (%)	Net asset value per unit (\$)	Units outstanding
75 Series	1,000,000	2.32	1.46	16.2627	10
IncomePlus	1,000,000	2.32	1.46	16.2627	168,671

For more information

This summary may not contain all the information you need. Please read the Information Folder and Contract or you may contact us at:

Manulife

500 King Street North, Waterloo ON N2J4C6 www.manulifeim.ca Canada, Outside of Quebec 1-888-790-4387 Quebec & French Business 1-800-355-6776



Manulife Opportunities Bundle GIF Select Quick Facts

Date Fund Available: July 2008Fund Manager: ManulifeTotal Fund Value: \$294,436,369Date Fund Created: July 2008Total Units Outstanding: 14,038,274Portfolio Turnover Rate: 12.52%

Guarantee option	Minimum investment (\$)	MER (%)	Management fee (%)	Net asset value per unit (\$)	Units outstanding
75 Series	2,500	2.79	1.89	20.4644	374,584
IncomePlus	25,000	2.79	1.89	20.4644	6,177,755

The GIF Select (original) contract is no longer available for new sales effective October 5, 2009, unless it is a sale resulting from a transfer from an existing GIF Select (original) contract. For information on the Elite sales charge option, refer to page 3.

What does the fund invest in?

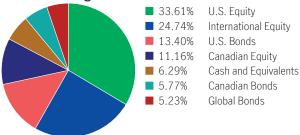
This segregated fund has a "fund-of-fund" structure that invests into a basket of funds which includes, but is not limited to, mutual funds. The underlying funds hold primarily foreign equities and Canadian fixed income investments.

Top 10 investments

Total	100.19%
Manulife Strategic Income Fund	15.08%
Manulife Corporate Bond Fund	15.17%
Manulife Fundamental Equity Fund	20.29%
Manulife Global Dividend Fund	49.66%

Total investments: 4





Are there any guarantees?

This fund is being offered under an insurance contract. It comes with guarantees that may protect your investment if the markets go down. The MER includes a separate insurance fee that is charged for the guarantees. For details, please refer to the Information Folder and Contract.

How has the fund performed?

This section tells you how the fund has performed over the past 10 years for a contractholder who has chosen 75 Series. Returns are after the MER has been deducted.

It's important to note that this doesn't tell you how the fund will perform in the future. Also, your actual return will depend on the guarantee option and sales charge option you choose and on your personal tax situation.

Average return

A person who invested \$1,000 in the fund and chose the 75 Series 10 years ago has \$1,779.82 on December 31, 2023. This works out to an average of 5.94% per year.

Year-by-year returns Any values close to zero may not be visible.

This chart shows how the fund has performed in each of the past 10 years for a contractholder who chose the 75 Series. In the last 10 years the fund was up in value 8 years and down in value 2 years.



For illustration purposes only. Actual segregated fund performance could be expected to vary and will depend on the guarantee option you choose.

How risky is it?

The value of your investments can go down. Please see the Information Folder for further details.



Who is this fund for?

This fund may be right for a person seeking a balance of growth and interest income and who is comfortable with the ups and downs of the equity and bond markets.

The following tables show the fees and expenses you could pay to invest in or sell units of the fund, and will depend on the guarantee option and sales charge option you choose. The ongoing fees and expenses are different for each guarantee option.

1. Sales Charges

Sales charge option	What you pay		How it works
Front End Sales Charge	Up to 5.0% of the amount you invest		You and your advisor decide on the rate The initial sales charge is deducted from the amount you invest. It is paid as a commission
Deferred Sales Charge (DSC) *	If you sell within: 1 year of buying 2 years of buying 3 years of buying 4 years of buying 5 years of buying 6 years of buying 7 years of buying After 7 years	% 5.50 5.00 5.00 4.00 4.00 3.00 2.00 0.00	The sales charge is deducted from the amount you sell You can sell up to 10% (20% for RRIF tax types) of your units each year without paying a sales charge You can switch to units of other funds within the same guarantee option and sales charge option without paying any sales charge. The sales charge schedule will be based on the date you invest in your first fund Any sales charge you pay goes to Manulife
Low Load Sales Charge *	If you sell within: 1 year of buying 2 years of buying 3 years of buying After 3 years	% 2.50 2.00 1.50 0.00	

^{*} **Deferred** and **Low Load** sales charge options no longer allow new deposits, subsequent deposits, new or existing PACs or switches in from other sales charge options. Switches within the same sales charge option are permitted. Existing investments in these sales charge options will remain invested and the existing sales charge schedule will apply to any withdrawals.

2. Ongoing Fund Expenses

The management expense ratio (MER) includes the management fee and operating expenses of the fund and, if applicable, any underlying fund(s). The MER includes the insurance cost for the guarantee. You don't pay these expenses directly. Additional fees will apply to the IncomePlus guarantee option and are paid out of the contract each year. The fund fee rate for this fund is a Level 4. MERs and guarantee fees affect you because they reduce the return you get on your investment. For details about how the guarantees work, see your Information Folder and Contract.

Guarantee option	MER (Annual rate as a % of the fund value)	Management fee (%)	Fund fee rate (%)
75 Series	2.79	1.89	_
IncomePlus	2.79	1.89	1.15

Trailing commission

Manulife pays a trailing commission of up to 1.00% of the value of your investments each year for as long as you own the fund. It is for the services and advice your advisor provides to you. The trailing commission is paid out of the management fee. You don't pay these expenses directly. The rate depends on the sales charge option you choose.

3. Other Fees

Trading Fees apply to all guarantee options and sales charge options and are paid to Manulife.

Fee	What you pay	
Frequent Trading Fee 2% of the value of units you trade for switches exceeding 5 per year.		
Early Withdrawal Fee 2% of the value of units you sell or transfer within 90 days of buying them.		

What if I change my mind?

You can change your mind about your investment in a fund within two business days of the earlier of the date you received confirmation or five business days after it is mailed. You can also change your mind about subsequent transactions you make under the contract within two business days of the earlier of the date you received confirmation or five business days after it is mailed. In this case, the right to cancel only applies to the new transaction.

Objective: The bundle is an investment solution that incorporates components from four Manulife Mutual Funds including two global equity funds, a Canadian equity fund, and a fixed income fund. Typically, this fund will maintain an asset mix of approximately 20% fixed income investments and 80% equities.

Strategy: This fund will invest in units of multiple underlying funds. The strategy for this fund is available through the Investment Policy Statement (IPS).

Information specific to the Elite sales charge option

Elite

This section shows the information specific to the Elite sales charge option of this fund. When investing a minimum of \$1 million dollars you may qualify for Elite pricing which offers a lower management expense ratio than other sales charge options in the same product.

What you pay

- For the Elite front-end sales charge option, you pay up to 3.0% of the amount you invest.
- These are separate fees in addition to the MER.

Guarantee option	Minimum investment (\$)	MER (%)	Management fee (%)	Net asset value per unit (\$)	Units outstanding
75 Series	1,000,000	2.02	1.17	23.0054	22,002
IncomePlus	1,000,000	2.02	1.17	23.0054	138,021

For more information

This summary may not contain all the information you need. Please read the Information Folder and Contract or you may contact us at:

Manulife

500 King Street North, Waterloo ON N2J4C6 www.manulifeim.ca Canada, Outside of Quebec 1-888-790-4387 Quebec & French Business 1-800-355-6776



Manulife Simplicity Balanced Portfolio GIF Select Quick Facts

Date Fund Available: October 2006Underlying Fund Manager: Manulife Investment Management LimitedTotal Fund Value: \$874,742,743Date Fund Created: October 2006Total Units Outstanding: 46,235,988Portfolio Turnover Rate: 5.17%

Guarantee option	Minimum investment (\$)	MER (%)	Management fee (%)	Net asset value per unit (\$)	Units outstanding
75 Series	2,500	2.66	2.11	18.4121	1,214,170
IncomePlus	25,000	2.66	2.11	18.4121	22,820,672

The GIF Select (original) contract is no longer available for new sales effective October 5, 2009, unless it is a sale resulting from a transfer from an existing GIF Select (original) contract. For information on the Elite sales charge option, refer to page 3.

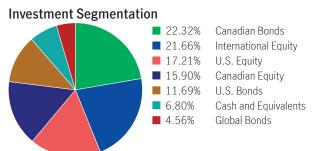
What does the fund invest in?

This segregated fund has a "fund-of-fund" structure and invests into the Manulife Simplicity Balanced Portfolio. The underlying mutual fund trust holds primarily Canadian equities and Canadian fixed income investments.

Top 10 investments (of the underlying fund)

Manulife Bond Fund	20.10%
Manulife Strategic Income Fund	13.07%
Manulife U.S. All Cap Equity Fund	6.47%
Manulife Covered Call U.S. Equity Fund	5.43%
Manulife World Investment Class	5.27%
Manulife Multifactor Canadian Large Cap	4.60%
Manulife Fundamental Equity Fund	4.31%
Manulife Smart International Dividend ETF	4.30%
Manulife Canadian Investment Fund	4.26%
Manulife Dividend Income Fund	4.22%
Total	72.02%

Total investments: 20



Are there any guarantees?

This fund is being offered under an insurance contract. It comes with guarantees that may protect your investment if the markets go down. The MER includes a separate insurance fee that is charged for the guarantees. For details, please refer to the Information Folder and Contract.

How has the fund performed?

This section tells you how the fund has performed over the past 10 years for a contractholder who has chosen 75 Series. Returns are after the MER has been deducted.

It's important to note that this doesn't tell you how the fund will perform in the future. Also, your actual return will depend on the guarantee option and sales charge option you choose and on your personal tax situation.

Average return

A person who invested \$1,000 in the fund and chose the 75 Series 10 years ago has \$1,526.82 on December 31, 2023. This works out to an average of 4.32% per year.

Year-by-year returns Any values close to zero may not be visible.

This chart shows how the fund has performed in each of the past 10 years for a contractholder who chose the 75 Series. In the last 10 years the fund was up in value 8 years and down in value 2 years.



For illustration purposes only. Actual segregated fund performance could be expected to vary and will depend on the guarantee option you choose.

How risky is it?

The value of your investments can go down. Please see the Information Folder for further details.



Who is this fund for?

This fund may be right for a person seeking a balance of growth and interest income and who is comfortable with the ups and downs of the equity and bond markets.

The following tables show the fees and expenses you could pay to invest in or sell units of the fund, and will depend on the guarantee option and sales charge option you choose. The ongoing fees and expenses are different for each guarantee option.

1. Sales Charges

Sales charge option	What you pay		How it works
Front End Sales Charge	Up to 5.0% of the amount you invest		You and your advisor decide on the rate The initial sales charge is deducted from the amount you invest. It is paid as a commission
Deferred Sales Charge (DSC) *	If you sell within: 1 year of buying 2 years of buying 3 years of buying 4 years of buying 5 years of buying 6 years of buying 7 years of buying After 7 years	% 5.50 5.00 5.00 4.00 4.00 3.00 2.00 0.00	The sales charge is deducted from the amount you sell You can sell up to 10% (20% for RRIF tax types) of your units each year without paying a sales charge You can switch to units of other funds within the same guarantee option and sales charge option without paying any sales charge. The sales charge schedule will be based on the date you invest in your first fund Any sales charge you pay goes to Manulife
Low Load Sales Charge *	If you sell within: 1 year of buying 2 years of buying 3 years of buying After 3 years	% 2.50 2.00 1.50 0.00	

^{*} **Deferred** and **Low Load** sales charge options no longer allow new deposits, subsequent deposits, new or existing PACs or switches in from other sales charge options. Switches within the same sales charge option are permitted. Existing investments in these sales charge options will remain invested and the existing sales charge schedule will apply to any withdrawals.

2. Ongoing Fund Expenses

The management expense ratio (MER) includes the management fee and operating expenses of the fund and, if applicable, any underlying fund(s). The MER includes the insurance cost for the guarantee. You don't pay these expenses directly. Additional fees will apply to the IncomePlus guarantee option and are paid out of the contract each year. The fund fee rate for this fund is a Level 3. MERs and guarantee fees affect you because they reduce the return you get on your investment. For details about how the guarantees work, see your Information Folder and Contract.

Guarantee option	MER (Annual rate as a % of the fund value)	Management fee (%)	Fund fee rate (%)
75 Series	2.66	2.11	_
IncomePlus	2.66	2.11	0.85

Trailing commission

Manulife pays a trailing commission of up to 1.00% of the value of your investments each year for as long as you own the fund. It is for the services and advice your advisor provides to you. The trailing commission is paid out of the management fee. You don't pay these expenses directly. The rate depends on the sales charge option you choose.

3. Other Fees

Trading Fees apply to all guarantee options and sales charge options and are paid to Manulife.

Fee	What you pay	
Frequent Trading Fee 2% of the value of units you trade for switches exceeding 5 per year.		
Early Withdrawal Fee 2% of the value of units you sell or transfer within 90 days of buying them.		

What if I change my mind?

You can change your mind about your investment in a fund within two business days of the earlier of the date you received confirmation or five business days after it is mailed. You can also change your mind about subsequent transactions you make under the contract within two business days of the earlier of the date you received confirmation or five business days after it is mailed. In this case, the right to cancel only applies to the new transaction.

Unless otherwise noted, the investment objective of the underlying fund is the same or substantially similar as the segregated fund objective. Refer to the underlying fund Prospectus and/or the Investment Policy Statement (IPS) for the complete objective and strategy of the underlying fund.

Objective: The Portfolio aims to achieve long term growth consistent with safety of capital. It is a strategic asset allocation portfolio. It invests its assets in other mutual funds managed by Manulife focusing on Canadian equity and fixed income funds. The Portfolio may also invest in foreign equity and money market funds within permitted ranges. The portfolio advisor may move up to 25% of the net assets of the Portfolio into cash if it feels that market conditions warrant it.

Strategy: This Fund will invest in units of the underlying mutual fund or a substantially similar fund.

Information specific to the Elite sales charge option

Flite

This section shows the information specific to the Elite sales charge option of this fund. When investing a minimum of \$1 million dollars you may qualify for Elite pricing which offers a lower management expense ratio than other sales charge options in the same product.

What you pay

- For the Elite front-end sales charge option, you pay up to 3.0% of the amount you invest.
- These are separate fees in addition to the MER.

Guarantee option	Minimum investment (\$)	MER (%)	Management fee (%)	Net asset value per unit (\$)	Units outstanding
75 Series	1,000,000	1.88	1.49	20.1133	29,113
IncomePlus	1,000,000	1.88	1.49	20.1133	194,097

For more information

This summary may not contain all the information you need. Please read the Information Folder and Contract or you may contact us at:

Manulife

500 King Street North, Waterloo ON N2J4C6 www.manulifeim.ca Canada, Outside of Quebec 1-888-790-4387 Quebec & French Business 1-800-355-6776



Manulife Simplicity Conservative Portfolio GIF Select Quick Facts

Date Fund Available: October 2006Underlying Fund Manager: Manulife Investment Management LimitedTotal Fund Value: \$231,956,608Date Fund Created: October 2006Total Units Outstanding: 15,232,178Portfolio Turnover Rate: 5.32%

Guarantee option	Minimum investment (\$)	MER (%)	Management fee (%)	Net asset value per unit (\$)	Units outstanding
75 Series	2,500	2.19	1.69	15.8603	516,678
IncomePlus	25,000	2.19	1.69	15.8603	4,201,855

The GIF Select (original) contract is no longer available for new sales effective October 5, 2009, unless it is a sale resulting from a transfer from an existing GIF Select (original) contract. For information on the Elite sales charge option, refer to page 3.

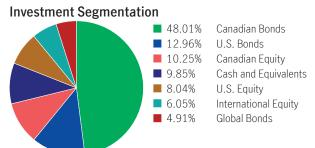
What does the fund invest in?

This segregated fund has a "fund of fund" structure and invests into the Manulife Simplicity Conservative Portfolio. The underlying mutual fund trust holds primarily Canadian fixed income and money market funds.

Top 10 investments (of the underlying fund)

Manulife Bond Fund	31.40%
Manulife Canadian Universe Bond Fund	17.75%
Manulife Strategic Income Fund	12.96%
Manulife Smart Short-Term Bond ETF	4.99%
Manulife Global Equity Class	4.87%
Manulife Global Listed Infrastructure Fund	3.92%
Manulife Global Dividend Class	3.90%
Manulife Corporate Bond Fund	3.49%
Manulife Multifactor Canadian Large Cap	2.52%
Manulife Canadian Investment Fund	2.49%
Total	88.29%

Total investments: 15



Are there any guarantees?

This fund is being offered under an insurance contract. It comes with guarantees that may protect your investment if the markets go down. The MER includes a separate insurance fee that is charged for the guarantees. For details, please refer to the Information Folder and Contract.

How has the fund performed?

This section tells you how the fund has performed over the past 10 years for a contractholder who has chosen 75 Series. Returns are after the MER has been deducted.

It's important to note that this doesn't tell you how the fund will perform in the future. Also, your actual return will depend on the guarantee option and sales charge option you choose and on your personal tax situation.

Average return

A person who invested \$1,000 in the fund and chose the 75 Series 10 years ago has \$1,270.47 on December 31, 2023. This works out to an average of 2.42% per year.

Year-by-year returns Any values close to zero may not be visible.

This chart shows how the fund has performed in each of the past 10 years for a contractholder who chose the 75 Series. In the last 10 years the fund was up in value 8 years and down in value 2 years.



For illustration purposes only. Actual segregated fund performance could be expected to vary and will depend on the guarantee option you choose.

How risky is it?

The value of your investments can go down. Please see the Information Folder for further details.



Who is this fund for?

This fund may be right for a person seeking a balance of growth and interest income and who is comfortable with the ups and downs of the bond markets.

The following tables show the fees and expenses you could pay to invest in or sell units of the fund, and will depend on the guarantee option and sales charge option you choose. The ongoing fees and expenses are different for each guarantee option.

1. Sales Charges

Sales charge option	What you pay		How it works
Front End Sales Charge	Up to 5.0% of the amount you invest		You and your advisor decide on the rate The initial sales charge is deducted from the amount you invest. It is paid as a commission
Deferred Sales Charge (DSC) *	If you sell within: 1 year of buying 2 years of buying 3 years of buying 4 years of buying 5 years of buying 6 years of buying 7 years of buying After 7 years	% 5.50 5.00 5.00 4.00 4.00 3.00 2.00 0.00	The sales charge is deducted from the amount you sell You can sell up to 10% (20% for RRIF tax types) of your units each year without paying a sales charge You can switch to units of other funds within the same guarantee option and sales charge option without paying any sales charge. The sales charge schedule will be based on the date you invest in your first fund Any sales charge you pay goes to Manulife
Low Load Sales Charge *	If you sell within: 1 year of buying 2 years of buying 3 years of buying After 3 years	% 2.50 2.00 1.50 0.00	

^{*} Deferred and Low Load sales charge options no longer allow new deposits, subsequent deposits, new or existing PACs or switches in from other sales charge options. Switches within the same sales charge option are permitted. Existing investments in these sales charge options will remain invested and the existing sales charge schedule will apply to any withdrawals.

2. Ongoing Fund Expenses

The management expense ratio (MER) includes the management fee and operating expenses of the fund and, if applicable, any underlying fund(s). The MER includes the insurance cost for the guarantee. You don't pay these expenses directly. Additional fees will apply to the IncomePlus guarantee option and are paid out of the contract each year. The fund fee rate for this fund is a Level 2. MERs and guarantee fees affect you because they reduce the return you get on your investment. For details about how the guarantees work, see your Information Folder and Contract.

Guarantee option	MER (Annual rate as a % of the fund value)	Management fee (%)	Fund fee rate (%)
75 Series	2.19	1.69	_
IncomePlus	2.19	1.69	0.75

Trailing commission

Manulife pays a trailing commission of up to 1.00% of the value of your investments each year for as long as you own the fund. It is for the services and advice your advisor provides to you. The trailing commission is paid out of the management fee. You don't pay these expenses directly. The rate depends on the sales charge option you choose.

3. Other Fees

Trading Fees apply to all guarantee options and sales charge options and are paid to Manulife.

Fee	What you pay		
Frequent Trading Fee	nent Trading Fee 2% of the value of units you trade for switches exceeding 5 per year.		
Early Withdrawal Fee 2% of the value of units you sell or transfer within 90 days of buying them.			

What if I change my mind?

You can change your mind about your investment in a fund within two business days of the earlier of the date you received confirmation or five business days after it is mailed. You can also change your mind about subsequent transactions you make under the contract within two business days of the earlier of the date you received confirmation or five business days after it is mailed. In this case, the right to cancel only applies to the new transaction.

Unless otherwise noted, the investment objective of the underlying fund is the same or substantially similar as the segregated fund objective. Refer to the underlying fund Prospectus and/or the Investment Policy Statement (IPS) for the complete objective and strategy of the underlying fund.

Objective: The Portfolio seeks to generate income with an emphasis on preserving capital. It is a strategic asset allocation portfolio. It invests its assets in other mutual funds, focusing on Canadian fixed income and money market funds. The Portfolio may also invest in Canadian and foreign equity funds within permitted ranges.

Strategy: This Fund will invest in units of the underlying mutual fund or a substantially similar fund.

Information specific to the Elite sales charge option

Elite

This section shows the information specific to the Elite sales charge option of this fund. When investing a minimum of \$1 million dollars you may qualify for Elite pricing which offers a lower management expense ratio than other sales charge options in the same product.

What you pay

- For the Elite front-end sales charge option, you pay up to 3.0% of the amount you invest.
- These are separate fees in addition to the MER.

Guarantee option	Minimum investment (\$)	MER (%)	Management fee (%)	Net asset value per unit (\$)	Units outstanding
75 Series	1,000,000	1.74	1.36	16.7874	9,394
IncomePlus	1,000,000	1.74	1.36	16.7874	_

For more information

This summary may not contain all the information you need. Please read the Information Folder and Contract or you may contact us at:

Manulife

500 King Street North, Waterloo ON N2J4C6 www.manulifeim.ca Canada, Outside of Quebec 1-888-790-4387

Quebec & French Business 1-800-355-6776



Manulife Simplicity Global Balanced Portfolio GIF Select Quick Facts

Date Fund Available: May 2007Underlying Fund Manager: Manulife Investment Management LimitedTotal Fund Value: \$528,159,362Date Fund Created: April 2007Total Units Outstanding: 27,523,907Portfolio Turnover Rate: 5.26%

Guarantee option	Minimum investment (\$)	MER (%)	Management fee (%)	Net asset value per unit (\$)	Units outstanding
75 Series	2,500	2.81	2.12	18.4099	795,658
IncomePlus	25,000	2.81	2.12	18.4099	14,149,521

The GIF Select (original) contract is no longer available for new sales effective October 5, 2009, unless it is a sale resulting from a transfer from an existing GIF Select (original) contract. For information on the Elite sales charge option, refer to page 3.

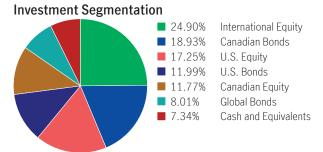
What does the fund invest in?

This segregated fund has a "fund-of-fund" structure and invests into the Manulife Simplicity Global Balanced Portfolio. The underlying mutual fund trust holds primarily foreign equities and Canadian fixed income investments.

Top 10 investments (of the underlying fund)

. ,	
Manulife Bond Fund	15.06%
Manulife Strategic Income Fund	9.54%
Manulife U.S. All Cap Equity Fund	6.65%
Manulife Covered Call U.S. Equity Fund	5.88%
Manulife World Investment Class	5.17%
Manulife Canadian Unconstrained Bond Fund	5.02%
Manulife Global Listed Infrastructure Fund	4.88%
Manulife Smart International Dividend ETF	4.87%
MIM Emerging Markets Corporate Debt Pooled Fund	4.39%
Manulife Multifactor Developed International	4.27%
Total	65.71%

Total investments: 21



Are there any guarantees?

This fund is being offered under an insurance contract. It comes with guarantees that may protect your investment if the markets go down. The MER includes a separate insurance fee that is charged for the guarantees. For details, please refer to the Information Folder and Contract.

How has the fund performed?

This section tells you how the fund has performed over the past 10 years for a contractholder who has chosen 75 Series. Returns are after the MER has been deducted.

It's important to note that this doesn't tell you how the fund will perform in the future. Also, your actual return will depend on the guarantee option and sales charge option

Also, your actual return will depend on the guarantee option and sales charge you choose and on your personal tax situation.

Average return

A person who invested \$1,000 in the fund and chose the 75 Series 10 years ago has \$1,527.96 on December 31, 2023. This works out to an average of 4.33% per year.

Year-by-year returns Any values close to zero may not be visible.

This chart shows how the fund has performed in each of the past 10 years for a contractholder who chose the 75 Series. In the last 10 years the fund was up in value 8 years and down in value 2 years.



For illustration purposes only. Actual segregated fund performance could be expected to vary and will depend on the guarantee option you choose.

How risky is it?

The value of your investments can go down. Please see the Information Folder for further details.



Who is this fund for?

This fund may be right for a person seeking a balance of growth and interest income and who is comfortable with the ups and downs of the equity and bond markets.

The following tables show the fees and expenses you could pay to invest in or sell units of the fund, and will depend on the guarantee option and sales charge option you choose. The ongoing fees and expenses are different for each guarantee option.

1. Sales Charges

Sales charge option	What you pay		How it works
Front End Sales Charge	Up to 5.0% of the amount you invest		You and your advisor decide on the rate The initial sales charge is deducted from the amount you invest. It is paid as a commission
Deferred Sales Charge (DSC) *	If you sell within: 1 year of buying 2 years of buying 3 years of buying 4 years of buying 5 years of buying 6 years of buying 7 years of buying After 7 years	% 5.50 5.00 5.00 4.00 4.00 3.00 2.00 0.00	The sales charge is deducted from the amount you sell You can sell up to 10% (20% for RRIF tax types) of your units each year without paying a sales charge You can switch to units of other funds within the same guarantee option and sales charge option without paying any sales charge. The sales charge schedule will be based on the date you invest in your first fund Any sales charge you pay goes to Manulife
Low Load Sales Charge *	If you sell within: 1 year of buying 2 years of buying 3 years of buying After 3 years	% 2.50 2.00 1.50 0.00	

^{*} Deferred and Low Load sales charge options no longer allow new deposits, subsequent deposits, new or existing PACs or switches in from other sales charge options. Switches within the same sales charge option are permitted. Existing investments in these sales charge options will remain invested and the existing sales charge schedule will apply to any withdrawals.

2. Ongoing Fund Expenses

The management expense ratio (MER) includes the management fee and operating expenses of the fund and, if applicable, any underlying fund(s). The MER includes the insurance cost for the guarantee. You don't pay these expenses directly. Additional fees will apply to the IncomePlus guarantee option and are paid out of the contract each year. The fund fee rate for this fund is a Level 4. MERs and guarantee fees affect you because they reduce the return you get on your investment. For details about how the guarantees work, see your Information Folder and Contract.

Guarantee option	MER (Annual rate as a % of the fund value)	Management fee (%)	Fund fee rate (%)
75 Series	2.81	2.12	_
IncomePlus	2.81	2.12	1.15

Trailing commission

Manulife pays a trailing commission of up to 1.00% of the value of your investments each year for as long as you own the fund. It is for the services and advice your advisor provides to you. The trailing commission is paid out of the management fee. You don't pay these expenses directly. The rate depends on the sales charge option you choose.

3. Other Fees

Trading Fees apply to all guarantee options and sales charge options and are paid to Manulife.

Fee	What you pay
Frequent Trading Fee	2% of the value of units you trade for switches exceeding 5 per year.
Early Withdrawal Fee	2% of the value of units you sell or transfer within 90 days of buying them.

What if I change my mind?

You can change your mind about your investment in a fund within two business days of the earlier of the date you received confirmation or five business days after it is mailed. You can also change your mind about subsequent transactions you make under the contract within two business days of the earlier of the date you received confirmation or five business days after it is mailed. In this case, the right to cancel only applies to the new transaction.

Unless otherwise noted, the investment objective of the underlying fund is the same or substantially similar as the segregated fund objective. Refer to the underlying fund Prospectus and/or the Investment Policy Statement (IPS) for the complete objective and strategy of the underlying fund.

Objective: The Portfolio aims to obtain long term returns consistent with safety of capital. It is a strategic asset allocation portfolio. It invests its assets in other mutual funds (the "Underlying Funds") focusing on global equity and fixed income funds. The portfolio advisor may move up to 25% of the net assets of the Portfolio into cash if it feels that market conditions warrant.

Strategy: This Fund will invest in units of the underlying mutual fund or a substantially similar fund.

Information specific to the Elite sales charge option

Flite

This section shows the information specific to the Elite sales charge option of this fund. When investing a minimum of \$1 million dollars you may qualify for Elite pricing which offers a lower management expense ratio than other sales charge options in the same product.

What you pay

- For the Elite front-end sales charge option, you pay up to 3.0% of the amount you invest.
- These are separate fees in addition to the MER.

Guarantee option	Minimum investment (\$)	MER (%)	Management fee (%)	Net asset value per unit (\$)	Units outstanding
75 Series	1,000,000	2.07	1.53	21.7288	11
IncomePlus	1,000,000	2.07	1.53	21.7288	64,273

For more information

This summary may not contain all the information you need. Please read the Information Folder and Contract or you may contact us at:

Manulife

500 King Street North, Waterloo ON N2J4C6 www.manulifeim.ca Canada, Outside of Quebec 1-888-790-4387 Quebec & French Business 1-800-355-6776



Manulife Simplicity Growth Portfolio GIF Select Quick Facts

Date Fund Available: October 2006Underlying Fund Manager: Manulife Investment Management LimitedTotal Fund Value: \$739,835,980Date Fund Created: October 2006Total Units Outstanding: 36,613,169Portfolio Turnover Rate: 5.82%

Guarantee option	Minimum investment (\$)	MER (%)	Management fee (%)	Net asset value per unit (\$)	Units outstanding
75 Series	2,500	2.77	2.19	19.3748	1,173,806
IncomePlus	25,000	2.77	2.19	19.3748	24,269,720

The GIF Select (original) contract is no longer available for new sales effective October 5, 2009, unless it is a sale resulting from a transfer from an existing GIF Select (original) contract. For information on the Elite sales charge option, refer to page 3.

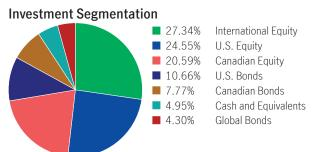
What does the fund invest in?

This segregated fund has a "fund-of-fund" structure and invests into the Manulife Simplicity Growth Portfolio. The underlying mutual fund trust holds primarily foreign equities.

Top 10 investments (of the underlying fund)

Manulife Strategic Income Fund	13.03%
Manulife U.S. All Cap Equity Fund	7.98%
Manulife Covered Call U.S. Equity Fund	6.89%
Manulife Bond Fund	6.01%
Manulife Growth Opportunities Fund	5.50%
Manulife World Investment Class	5.13%
Manulife Multifactor Canadian Large Cap	5.10%
Manulife Canadian Investment Fund	5.02%
Manulife Fundamental Equity Fund	5.01%
Manulife Smart International Dividend ETF	4.94%
Total	64.62%

Total investments: 22



Are there any guarantees?

This fund is being offered under an insurance contract. It comes with guarantees that may protect your investment if the markets go down. The MER includes a separate insurance fee that is charged for the guarantees. For details, please refer to the Information Folder and Contract.

How has the fund performed?

This section tells you how the fund has performed over the past 10 years for a contractholder who has chosen 75 Series. Returns are after the MER has been deducted.

It's important to note that this doesn't tell you how the fund will perform in the future. Also, your actual return will depend on the guarantee option and sales charge option you choose and on your personal tax situation.

Average return

A person who invested \$1,000 in the fund and chose the 75 Series 10 years ago has \$1,694.68 on December 31, 2023. This works out to an average of 5.42% per year.

Year-by-year returns Any values close to zero may not be visible.

This chart shows how the fund has performed in each of the past 10 years for a contractholder who chose the 75 Series. In the last 10 years the fund was up in value 8 years and down in value 2 years.



For illustration purposes only. Actual segregated fund performance could be expected to vary and will depend on the guarantee option you choose.

How risky is it?

The value of your investments can go down. Please see the Information Folder for further details.



Who is this fund for?

This fund may be right for a person seeking a balance of growth and interest income and who is comfortable with the ups and downs of the equity and bond markets.

The following tables show the fees and expenses you could pay to invest in or sell units of the fund, and will depend on the guarantee option and sales charge option you choose. The ongoing fees and expenses are different for each guarantee option.

1. Sales Charges

Sales charge option	What you pay		How it works
Front End Sales Charge	Up to 5.0% of the amount you invest		You and your advisor decide on the rate The initial sales charge is deducted from the amount you invest. It is paid as a commission
Deferred Sales Charge (DSC) *	If you sell within: 1 year of buying 2 years of buying 3 years of buying 4 years of buying 5 years of buying 6 years of buying 7 years of buying After 7 years	% 5.50 5.00 5.00 4.00 4.00 3.00 2.00 0.00	The sales charge is deducted from the amount you sell You can sell up to 10% (20% for RRIF tax types) of your units each year without paying a sales charge You can switch to units of other funds within the same guarantee option and sales charge option without paying any sales charge. The sales charge schedule will be based on the date you invest in your first fund Any sales charge you pay goes to Manulife
Low Load Sales Charge *	If you sell within: 1 year of buying 2 years of buying 3 years of buying After 3 years	% 2.50 2.00 1.50 0.00	

^{*} **Deferred** and **Low Load** sales charge options no longer allow new deposits, subsequent deposits, new or existing PACs or switches in from other sales charge options. Switches within the same sales charge option are permitted. Existing investments in these sales charge options will remain invested and the existing sales charge schedule will apply to any withdrawals.

2. Ongoing Fund Expenses

The management expense ratio (MER) includes the management fee and operating expenses of the fund and, if applicable, any underlying fund(s). The MER includes the insurance cost for the guarantee. You don't pay these expenses directly. Additional fees will apply to the IncomePlus guarantee option and are paid out of the contract each year. The fund fee rate for this fund is a Level 4. MERs and guarantee fees affect you because they reduce the return you get on your investment. For details about how the guarantees work, see your Information Folder and Contract.

Guarantee option	MER (Annual rate as a % of the fund value)	Management fee (%)	Fund fee rate (%)
75 Series	2.77	2.19	_
IncomePlus	2.77	2.19	1.15

Trailing commission

Manulife pays a trailing commission of up to 1.00% of the value of your investments each year for as long as you own the fund. It is for the services and advice your advisor provides to you. The trailing commission is paid out of the management fee. You don't pay these expenses directly. The rate depends on the sales charge option you choose.

3. Other Fees

Trading Fees apply to all guarantee options and sales charge options and are paid to Manulife.

Fee	What you pay	
Frequent Trading Fee 2% of the value of units you trade for switches exceeding 5 per year.		
Early Withdrawal Fee 2% of the value of units you sell or transfer within 90 days of buying them.		

What if I change my mind?

You can change your mind about your investment in a fund within two business days of the earlier of the date you received confirmation or five business days after it is mailed. You can also change your mind about subsequent transactions you make under the contract within two business days of the earlier of the date you received confirmation or five business days after it is mailed. In this case, the right to cancel only applies to the new transaction.

Unless otherwise noted, the investment objective of the underlying fund is the same or substantially similar as the segregated fund objective. Refer to the underlying fund Prospectus and/or the Investment Policy Statement (IPS) for the complete objective and strategy of the underlying fund.

Objective: The Portfolio aims to provide long-term capital growth and increased foreign content exposure. It is a strategic asset allocation portfolio. It invests its assets in other mutual funds managed by us focusing on Canadian and foreign equity funds. The portfolio advisor may move up to 25% of the net assets of the Portfolio into cash if it feels that market conditions warrant it.

Strategy: This Fund will invest in units of the underlying mutual fund or a substantially similar fund.

Information specific to the Elite sales charge option

Elite

This section shows the information specific to the Elite sales charge option of this fund. When investing a minimum of \$1 million dollars you may qualify for Elite pricing which offers a lower management expense ratio than other sales charge options in the same product.

What you pay

- For the Elite front-end sales charge option, you pay up to 3.0% of the amount you invest.
- These are separate fees in addition to the MER.

Guarantee option	Minimum investment (\$)	MER (%)	Management fee (%)	Net asset value per unit (\$)	Units outstanding
75 Series	1,000,000	1.95	1.64	21.0620	11,969
IncomePlus	1,000,000	1.95	1.64	21.0620	369,104

For more information

This summary may not contain all the information you need. Please read the Information Folder and Contract or you may contact us at:

Manulife

500 King Street North, Waterloo ON N2J4C6 www.manulifeim.ca Canada, Outside of Quebec 1-888-790-4387 Quebec & French Business 1-800-355-6776



Manulife Simplicity Moderate Portfolio GIF Select Quick Facts

Date Fund Available: October 2006Underlying Fund Manager: Manulife Investment Management LimitedTotal Fund Value: \$199,957,096Date Fund Created: October 2006Total Units Outstanding: 11,440,142Portfolio Turnover Rate: 5.99%

Guarantee option	Minimum investment (\$)	MER (%)	Management fee (%)	Net asset value per unit (\$)	Units outstanding
75 Series	2,500	2.36	1.83	17.3824	299,800
IncomePlus	25,000	2.36	1.83	17.3824	4,194,087

The GIF Select (original) contract is no longer available for new sales effective October 5, 2009, unless it is a sale resulting from a transfer from an existing GIF Select (original) contract. For information on the Elite sales charge option, refer to page 3.

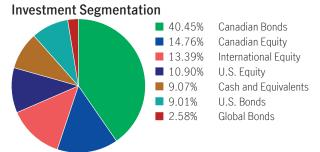
What does the fund invest in?

This segregated fund has a "fund-of-fund" structure and invests into the Manulife Simplicity Moderate Portfolio. The underlying mutual fund trust holds primarily Canadian equities and Canadian fixed income investments.

Top 10 investments (of the underlying fund)

Manulife Bond Fund	28.54%
Manulife Canadian Universe Bond Fund	8.92%
Manulife Canadian Unconstrained Bond Fund	5.50%
Manulife Smart Short-Term Bond ETF	5.05%
Manulife Corporate Bond Fund	5.01%
Manulife Strategic Income Fund	5.01%
Manulife Multifactor Canadian Large Cap	4.08%
Manulife Canadian Investment Fund	4.00%
Manulife World Investment Class	3.96%
Manulife Global Listed Infrastructure Fund	3.89%
Total	73.96%

Total investments: 19



Are there any guarantees?

This fund is being offered under an insurance contract. It comes with guarantees that may protect your investment if the markets go down. The MER includes a separate insurance fee that is charged for the guarantees. For details, please refer to the Information Folder and Contract.

How has the fund performed?

This section tells you how the fund has performed over the past 10 years for a contractholder who has chosen 75 Series. Returns are after the MER has been deducted.

It's important to note that this doesn't tell you how the fund will perform in the future. Also, your actual return will depend on the guarantee option and sales charge option you choose and on your personal tax situation.

Average return

A person who invested \$1,000 in the fund and chose the 75 Series 10 years ago has \$1,419.22 on December 31, 2023. This works out to an average of 3.56% per year.

Year-by-year returns Any values close to zero may not be visible.

This chart shows how the fund has performed in each of the past 10 years for a contractholder who chose the 75 Series. In the last 10 years the fund was up in value 8 years and down in value 2 years.



For illustration purposes only. Actual segregated fund performance could be expected to vary and will depend on the guarantee option you choose.

How risky is it?

The value of your investments can go down. Please see the Information Folder for further details.



Who is this fund for?

This fund may be right for a person seeking a balance of growth and interest income and who is comfortable with the ups and downs of the equity and bond markets.

The following tables show the fees and expenses you could pay to invest in or sell units of the fund, and will depend on the guarantee option and sales charge option you choose. The ongoing fees and expenses are different for each guarantee option.

1. Sales Charges

Sales charge option	What you pay		How it works
Front End Sales Charge	Up to 5.0% of the amount you invest		You and your advisor decide on the rate The initial sales charge is deducted from the amount you invest. It is paid as a commission
Deferred Sales Charge (DSC) *	If you sell within: 1 year of buying 2 years of buying 3 years of buying 4 years of buying 5 years of buying 6 years of buying 7 years of buying After 7 years	% 5.50 5.00 5.00 4.00 4.00 3.00 2.00 0.00	The sales charge is deducted from the amount you sell You can sell up to 10% (20% for RRIF tax types) of your units each year without paying a sales charge You can switch to units of other funds within the same guarantee option and sales charge option without paying any sales charge. The sales charge schedule will be based on the date you invest in your first fund Any sales charge you pay goes to Manulife
Low Load Sales Charge *	If you sell within: 1 year of buying 2 years of buying 3 years of buying After 3 years	% 2.50 2.00 1.50 0.00	

^{*} **Deferred** and **Low Load** sales charge options no longer allow new deposits, subsequent deposits, new or existing PACs or switches in from other sales charge options. Switches within the same sales charge option are permitted. Existing investments in these sales charge options will remain invested and the existing sales charge schedule will apply to any withdrawals.

2. Ongoing Fund Expenses

The management expense ratio (MER) includes the management fee and operating expenses of the fund and, if applicable, any underlying fund(s). The MER includes the insurance cost for the guarantee. You don't pay these expenses directly. Additional fees will apply to the IncomePlus guarantee option and are paid out of the contract each year. The fund fee rate for this fund is a Level 2. MERs and guarantee fees affect you because they reduce the return you get on your investment. For details about how the guarantees work, see your Information Folder and Contract.

Guarantee option	MER (Annual rate as a % of the fund value)	Management fee (%)	Fund fee rate (%)
75 Series	2.36	1.83	_
IncomePlus	2.36	1.83	0.75

Trailing commission

Manulife pays a trailing commission of up to 1.00% of the value of your investments each year for as long as you own the fund. It is for the services and advice your advisor provides to you. The trailing commission is paid out of the management fee. You don't pay these expenses directly. The rate depends on the sales charge option you choose.

3. Other Fees

Trading Fees apply to all guarantee options and sales charge options and are paid to Manulife.

Fee	What you pay	
Frequent Trading Fee 2% of the value of units you trade for switches exceeding 5 per year.		
Early Withdrawal Fee 2% of the value of units you sell or transfer within 90 days of buying them.		

What if I change my mind?

You can change your mind about your investment in a fund within two business days of the earlier of the date you received confirmation or five business days after it is mailed. You can also change your mind about subsequent transactions you make under the contract within two business days of the earlier of the date you received confirmation or five business days after it is mailed. In this case, the right to cancel only applies to the new transaction.

Unless otherwise noted, the investment objective of the underlying fund is the same or substantially similar as the segregated fund objective. Refer to the underlying fund Prospectus and/or the Investment Policy Statement (IPS) for the complete objective and strategy of the underlying fund.

Objective: The Portfolio aims to generate income and to provide long-term growth consistent with preservation of capital. It is a strategic asset allocation portfolio. It invests its assets in other mutual funds, focusing on Canadian fixed income and money market funds, with a portion in Canadian equity funds. The Portfolio may also invest in foreign equity funds within permitted ranges. The portfolio advisor may move up to 25% of the net assets of the Portfolio into cash if it feels that market conditions warrant it.

Strategy: This Fund will invest in units of the underlying mutual fund or a substantially similar fund.

Information specific to the Elite sales charge option

Flite

This section shows the information specific to the Elite sales charge option of this fund. When investing a minimum of \$1 million dollars you may qualify for Elite pricing which offers a lower management expense ratio than other sales charge options in the same product.

What you pay

- For the Elite front-end sales charge option, you pay up to 3.0% of the amount you invest.
- These are separate fees in addition to the MER.

Guarantee option	Minimum investment (\$)	MER (%)	Management fee (%)	Net asset value per unit (\$)	Units outstanding
75 Series	1,000,000	1.73	1.41	18.6569	27,895
IncomePlus	1,000,000	1.73	1.41	18.6569	116,564

For more information

This summary may not contain all the information you need. Please read the Information Folder and Contract or you may contact us at:

Manulife

500 King Street North, Waterloo ON N2J4C6 www.manulifeim.ca Canada, Outside of Quebec 1-888-790-4387 Quebec & French Business 1-800-355-6776



Manulife Strategic Balanced Yield GIF Select Ouick Facts

Date Fund Available: October 2012 Underlying Fund Manager: Manulife Investment Management Limited Total Fund Value: \$441,936,008

Date Fund Created: October 2012 Total Units Outstanding: 20,488,089 Portfolio Turnover Rate: 3.74%

Guarantee option	Minimum investment (\$)	MER (%)	Management fee (%)	Net asset value per unit (\$)	Units outstanding
75 Series	2,500	2.69	1.90	22.2720	409,427

The GIF Select (original) contract is no longer available for new sales effective October 5, 2009, unless it is a sale resulting from a transfer from an existing GIF Select (original) contract. For information on the Flite sales charge option, refer to page 3.

What does the fund invest in?

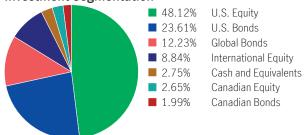
This segregated fund has a "fund-of-fund" structure and invests into the Manulife Strategic Balanced Yield Fund. The underlying mutual fund trust holds primarily foreign equities and foreign fixed income investments.

Top 10 investments (of the underlying fund)

Crown Castle Inc.	3.68%
KKR & Co. Inc.	3.46%
Apple Inc.	2.75%
Cellnex Telecom S.A. Cellnex Telecom S A Acciones	2.09%
Nasdaq Inc.	1.94%
Danone Shs	1.92%
Lennar Corp. CI A	1.86%
Elevance Health Inc.	1.80%
American Tower Corp.	1.78%
Analog Devices Inc.	1.77%
Total	23.05%

Total investments: 491

Investment Segmentation



Are there any guarantees?

This fund is being offered under an insurance contract. It comes with guarantees that may protect your investment if the markets go down. The MER includes a separate insurance fee that is charged for the guarantees. For details, please refer to the Information Folder and Contract.

How has the fund performed?

This section tells you how the fund has performed over the past 10 years for a contractholder who has chosen 75 Series. Returns are after the MER has been deducted.

It's important to note that this doesn't tell you how the fund will perform in the future.

Also, your actual return will depend on the guarantee option and sales charge option you choose and on your personal tax situation.

Average return

A person who invested \$1,000 in the fund and chose the 75 Series 10 years ago has \$1,799.18 on December 31, 2023. This works out to an average of 6.05% per year

Year-by-year returns Any values close to zero may not be visible.

This chart shows how the fund has performed in each of the past 10 years for a contractholder who chose the 75 Series. In the last 10 years the fund was up in value 8 years and down in value 2 years.



For illustration purposes only. Actual segregated fund performance could be expected to vary and will depend on the guarantee option you choose.

How risky is it?

The value of your investments can go down. Please see the Information Folder for further details.



Who is this fund for?

This fund may be right for a person seeking a balance of growth and interest income and who is comfortable with the ups and downs of the equity and bond markets.

The following tables show the fees and expenses you could pay to invest in or sell units of the fund, and will depend on the guarantee option and sales charge option you choose. The ongoing fees and expenses are different for each guarantee option.

1. Sales Charges

Sales charge option	What you pay		How it works
Front End Sales Charge	Up to 5.0% of the amount you invest		You and your advisor decide on the rate The initial sales charge is deducted from the amount you invest. It is paid as a commission
Deferred Sales Charge (DSC) *	If you sell within: 1 year of buying 2 years of buying 3 years of buying 4 years of buying 5 years of buying 6 years of buying 7 years of buying After 7 years	% 5.50 5.00 5.00 4.00 4.00 3.00 2.00 0.00	The sales charge is deducted from the amount you sell You can sell up to 10% (20% for RRIF tax types) of your units each year without paying a sales charge You can switch to units of other funds within the same guarantee option and sales charge option without paying any sales charge. The sales charge schedule will be based on the date you invest in your first fund Any sales charge you pay goes to Manulife
Low Load Sales Charge *	If you sell within: 1 year of buying 2 years of buying 3 years of buying After 3 years	% 2.50 2.00 1.50 0.00	

^{*} **Deferred** and **Low Load** sales charge options no longer allow new deposits, subsequent deposits, new or existing PACs or switches in from other sales charge options. Switches within the same sales charge option are permitted. Existing investments in these sales charge options will remain invested and the existing sales charge schedule will apply to any withdrawals.

2. Ongoing Fund Expenses

The management expense ratio (MER) includes the management fee and operating expenses of the fund and, if applicable, any underlying fund(s). The MER includes the insurance cost for the guarantee. You don't pay these expenses directly. MERs and guarantee fees affect you because they reduce the return you get on your investment. For details about how the guarantees work, see your Information Folder and Contract.

Guarantee option	MER (Annual rate as a % of	Management fee	Fund fee
	the fund value)	(%)	rate (%)
75 Series	2.69	1.90	_

Trailing commission

Manulife pays a trailing commission of up to 1.00% of the value of your investments each year for as long as you own the fund. It is for the services and advice your advisor provides to you. The trailing commission is paid out of the management fee. You don't pay these expenses directly. The rate depends on the sales charge option you choose.

3. Other Fees

Trading Fees apply to all guarantee options and sales charge options and are paid to Manulife.

Fee	What you pay
Frequent Trading Fee	2% of the value of units you trade for switches exceeding 5 per year.
Early Withdrawal Fee	2% of the value of units you sell or transfer within 90 days of buying them.

What if I change my mind?

You can change your mind about your investment in a fund within two business days of the earlier of the date you received confirmation or five business days after it is mailed. You can also change your mind about subsequent transactions you make under the contract within two business days of the earlier of the date you received confirmation or five business days after it is mailed. In this case, the right to cancel only applies to the new transaction.

Unless otherwise noted, the investment objective of the underlying fund is the same or substantially similar as the segregated fund objective. Refer to the underlying fund Prospectus and/or the Investment Policy Statement (IPS) for the complete objective and strategy of the underlying fund.

Objective: The Fund seeks to provide a combination of income and capital appreciation by investing primarily in a diversified portfolio of dividend paying equity securities and fixed income securities.

Strategy: This Fund will invest in units of the underlying mutual fund or a substantially similar fund.

Information specific to the Elite sales charge option

Elite

This section shows the information specific to the Elite sales charge option of this fund. When investing a minimum of \$1 million dollars you may qualify for Elite pricing which offers a lower management expense ratio than other sales charge options in the same product.

What you pay

- For the Elite front-end sales charge option, you pay up to 3.0% of the amount you invest.
- These are separate fees in addition to the MER.

Guarantee option	Minimum investment (\$)	MER (%)	Management fee (%)	Net asset value per unit (\$)	Units outstanding
75 Series	1,000,000	1.86	1.19	24.4705	47,744

For more information

This summary may not contain all the information you need. Please read the Information Folder and Contract or you may contact us at:

Manulife

500 King Street North, Waterloo ON N2J4C6 www.manulifeim.ca Canada, Outside of Quebec 1-888-790-4387 Quebec & French Business 1-800-355-6776



Manulife Strategic Dividend Bundle GIF Select Quick Facts

Date Fund Available: August 2015Underlying Fund Manager: Manulife Investment Management LimitedTotal Fund Value: \$541,151,728Date Fund Created: August 2015Total Units Outstanding: 35,753,319Portfolio Turnover Rate: 6.77%

Guarantee option	Minimum investment (\$)	MER (%)	Management fee (%)	Net asset value per unit (\$)	Units outstanding
75 Series	2,500	2.55	1.63	15.4492	957,376

The GIF Select (original) contract is no longer available for new sales effective October 5, 2009, unless it is a sale resulting from a transfer from an existing GIF Select (original) contract. For information on the Elite sales charge option, refer to page 3.

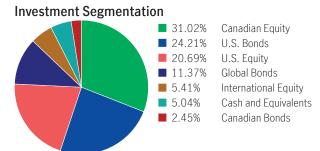
What does the fund invest in?

This segregated fund has a "fund-of-fund" structure and invests into the Manulife Strategic Dividend Bundle. The underlying mutual fund trusts hold primarily Canadian and foreign equities as well as fixed income investments.

Top 10 investments (of the underlying fund)

Total	100.24%
Manulife Global Unconstrained Bond Fund	10.04%
Manulife Dividend Income Plus Fund	20.05%
Manulife Strategic Income Fund	30.07%
Manulife Dividend Income Fund	40.08%

Total investments: 4



Are there any guarantees?

This fund is being offered under an insurance contract. It comes with guarantees that may protect your investment if the markets go down. The MER includes a separate insurance fee that is charged for the guarantees. For details, please refer to the Information Folder and Contract.

How has the fund performed?

This section tells you how the fund has performed over the past 8 years for a contractholder who has chosen 75 Series. Returns are after the MER has been deducted.

It's important to note that this doesn't tell you how the fund will perform in the future.

Also, your actual return will depend on the guarantee option and sales charge option you choose and on your personal tax situation.

Average return

A person who invested \$1,000 in the fund and chose the 75 Series on August 24, 2015 has \$1,545.36 on December 31, 2023. This works out to an average of 5.35% per year.

Year-by-year returns Any values close to zero may not be visible.

This chart shows how the fund has performed in each of the past 8 years for a contractholder who chose the 75 Series. In the last 8 years the fund was up in value 6 years and down in value 2 years.



For illustration purposes only. Actual segregated fund performance could be expected to vary and will depend on the guarantee option you choose.

How risky is it?

The value of your investments can go down. Please see the Information Folder for further details.



Who is this fund for?

This fund may be right for a person seeking a balance of growth and interest income and who is comfortable with the ups and downs of the equity and bond markets.

The following tables show the fees and expenses you could pay to invest in or sell units of the fund, and will depend on the guarantee option and sales charge option you choose. The ongoing fees and expenses are different for each guarantee option.

1. Sales Charges

Sales charge option	What you pay		How it works
Front End Sales Charge	Up to 5.0% of the amount you invest		You and your advisor decide on the rate The initial sales charge is deducted from the amount you invest. It is paid as a commission
Deferred Sales Charge (DSC) *	If you sell within: 1 year of buying 2 years of buying 3 years of buying 4 years of buying 5 years of buying 6 years of buying 7 years of buying After 7 years	% 5.50 5.00 5.00 4.00 4.00 3.00 2.00 0.00	The sales charge is deducted from the amount you sell You can sell up to 10% (20% for RRIF tax types) of your units each year without paying a sales charge You can switch to units of other funds within the same guarantee option and sales charge option without paying any sales charge. The sales charge schedule will be based on the date you invest in your first fund Any sales charge you pay goes to Manulife
Low Load Sales Charge *	If you sell within: 1 year of buying 2 years of buying 3 years of buying After 3 years	% 2.50 2.00 1.50 0.00	

^{*} **Deferred** and **Low Load** sales charge options no longer allow new deposits, subsequent deposits, new or existing PACs or switches in from other sales charge options. Switches within the same sales charge option are permitted. Existing investments in these sales charge options will remain invested and the existing sales charge schedule will apply to any withdrawals.

2. Ongoing Fund Expenses

The management expense ratio (MER) includes the management fee and operating expenses of the fund and, if applicable, any underlying fund(s). The MER includes the insurance cost for the guarantee. You don't pay these expenses directly. MERs and guarantee fees affect you because they reduce the return you get on your investment. For details about how the guarantees work, see your Information Folder and Contract.

Guarantee option	MER (Annual rate as a % of	Management fee	Fund fee
	the fund value)	(%)	rate (%)
75 Series	2.55	1.63	_

Trailing commission

Manulife pays a trailing commission of up to 1.00% of the value of your investments each year for as long as you own the fund. It is for the services and advice your advisor provides to you. The trailing commission is paid out of the management fee. You don't pay these expenses directly. The rate depends on the sales charge option you choose.

3. Other Fees

Trading Fees apply to all guarantee options and sales charge options and are paid to Manulife.

Fee	What you pay
Frequent Trading Fee	2% of the value of units you trade for switches exceeding 5 per year.
Early Withdrawal Fee	2% of the value of units you sell or transfer within 90 days of buying them.

What if I change my mind?

You can change your mind about your investment in a fund within two business days of the earlier of the date you received confirmation or five business days after it is mailed. You can also change your mind about subsequent transactions you make under the contract within two business days of the earlier of the date you received confirmation or five business days after it is mailed. In this case, the right to cancel only applies to the new transaction.

Unless otherwise noted, the investment objective of the underlying fund is the same or substantially similar as the segregated fund objective. Refer to the underlying fund Prospectus and/or the Investment Policy Statement (IPS) for the complete objective and strategy of the underlying fund.

Objective: This Balanced Fund seeks to provide a combination of income and capital appreciation. The Fund seeks to accomplish its objective by investing primarily in securities of other mutual funds to gain exposure to Canadian and foreign equity and fixed income securities.

Strategy: This Fund will invest in units of the underlying mutual fund or a substantially similar fund.

Information specific to the Elite sales charge option

Elite

This section shows the information specific to the Elite sales charge option of this fund. When investing a minimum of \$1 million dollars you may qualify for Elite pricing which offers a lower management expense ratio than other sales charge options in the same product.

What you pay

- For the Elite front-end sales charge option, you pay up to 3.0% of the amount you invest.
- These are separate fees in addition to the MER.

Guarantee option	Minimum investment (\$)	MER (%)	Management fee (%)	Net asset value per unit (\$)	Units outstanding
75 Series	1,000,000	1.71	0.95	16.4994	325,051

For more information

This summary may not contain all the information you need. Please read the Information Folder and Contract or you may contact us at:

Manulife

500 King Street North, Waterloo ON N2J4C6 www.manulifeim.ca Canada, Outside of Quebec 1-888-790-4387 Quebec & French Business 1-800-355-6776



Manulife Strategic Income GIF Select Quick Facts

Date Fund Available: October 2006Underlying Fund Manager: Manulife Investment Management LimitedTotal Fund Value: \$551,436,163Date Fund Created: April 2006Total Units Outstanding: 34,179,297Portfolio Turnover Rate: 7.48%

Guarantee option	Minimum investment (\$)	MER (%)	Management fee (%)	Net asset value per unit (\$)	Units outstanding
75 Series	2,500	2.23	1.74	20.8942	728,717
IncomePlus	25,000	2.23	1.74	20.8942	4,556,058

The GIF Select (original) contract is no longer available for new sales effective October 5, 2009, unless it is a sale resulting from a transfer from an existing GIF Select (original) contract. For information on the Elite sales charge option, refer to page 3.

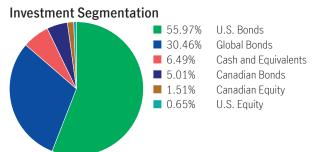
What does the fund invest in?

This segregated fund has a "fund-of-fund" structure and invests into the Manulife Strategic Income Fund. The underlying mutual fund trust holds primarily foreign fixed income investments.

Top 10 investments (of the underlying fund)

rop 20 mroomonto (or the underlying rand)	
United States Treasury Note, 3.5%, 2/15/2033	2.14%
United States Treasury Note, 2.88%, 5/15/2032	2.09%
United States Treasury Note, 2.75%, 8/15/2032	2.02%
United States Treasury Note, 1.88%, 2/15/2032	1.85%
New Zealand, 3.5%, 4/14/2033	0.98%
Federal Home Loan Mortgage Corp Participation Certificates Pool	0.93%
Number SD-7565, 5.5%, 9/1/2053	
United States Treasury Note, 3%, 2/15/2049	0.83%
Korea (the Republic of), 2.38%, 3/10/2027	0.83%
Indonesia, 6.5%, 6/15/2025	0.82%
Skymiles lp Ltd., 4.75%, 10/20/2028	0.80%
Total	13.30%

Total investments: 471



Are there any guarantees?

This fund is being offered under an insurance contract. It comes with guarantees that may protect your investment if the markets go down. The MER includes a separate insurance fee that is charged for the guarantees. For details, please refer to the Information Folder and Contract.

How has the fund performed?

This section tells you how the fund has performed over the past 10 years for a contractholder who has chosen 75 Series. Returns are after the MER has been deducted.

It's important to note that this doesn't tell you how the fund will perform in the future.

Also, your actual return will depend on the guarantee option and sales charge option you choose and on your personal tax situation.

Average return

A person who invested \$1,000 in the fund and chose the 75 Series 10 years ago has \$1,225.20 on December 31, 2023. This works out to an average of 2.05% per year.

Year-by-year returns Any values close to zero may not be visible.

This chart shows how the fund has performed in each of the past 10 years for a contractholder who chose the 75 Series. In the last 10 years the fund was up in value 7 years and down in value 3 years.



For illustration purposes only. Actual segregated fund performance could be expected to vary and will depend on the guarantee option you choose.

How risky is it?

The value of your investments can go down. Please see the Information Folder for further details.

Low	Low to Medium	Medium	Medium to High	High

Who is this fund for?

This fund may be right for a person seeking interest income with an emphasis on capital preservation.

The following tables show the fees and expenses you could pay to invest in or sell units of the fund, and will depend on the guarantee option and sales charge option you choose. The ongoing fees and expenses are different for each guarantee option.

1. Sales Charges

Sales charge option	What you pay		How it works
Front End Sales Charge	Up to 5.0% of the amount you invest		You and your advisor decide on the rate The initial sales charge is deducted from the amount you invest. It is paid as a commission
Deferred Sales Charge (DSC) *	If you sell within: 1 year of buying 2 years of buying 3 years of buying 4 years of buying 5 years of buying 6 years of buying 7 years of buying After 7 years	% 5.50 5.00 5.00 4.00 4.00 3.00 2.00 0.00	The sales charge is deducted from the amount you sell You can sell up to 10% (20% for RRIF tax types) of your units each year without paying a sales charge You can switch to units of other funds within the same guarantee option and sales charge option without paying any sales charge. The sales charge schedule will be based on the date you invest in your first fund Any sales charge you pay goes to Manulife
Low Load Sales Charge *	If you sell within: 1 year of buying 2 years of buying 3 years of buying After 3 years	% 2.50 2.00 1.50 0.00	

^{*} **Deferred** and **Low Load** sales charge options no longer allow new deposits, subsequent deposits, new or existing PACs or switches in from other sales charge options. Switches within the same sales charge option are permitted. Existing investments in these sales charge options will remain invested and the existing sales charge schedule will apply to any withdrawals.

2. Ongoing Fund Expenses

The management expense ratio (MER) includes the management fee and operating expenses of the fund and, if applicable, any underlying fund(s). The MER includes the insurance cost for the guarantee. You don't pay these expenses directly. Additional fees will apply to the IncomePlus guarantee option and are paid out of the contract each year. The fund fee rate for this fund is a Level 1. MERs and guarantee fees affect you because they reduce the return you get on your investment. For details about how the guarantees work, see your Information Folder and Contract.

Guarantee option	MER (Annual rate as a % of the fund value)	Management fee (%)	Fund fee rate (%)
75 Series	2.23	1.74	_
IncomePlus	2.23	1.74	0.55

Trailing commission

Manulife pays a trailing commission of up to 0.50% of the value of your investments each year for as long as you own the fund. It is for the services and advice your advisor provides to you. The trailing commission is paid out of the management fee. You don't pay these expenses directly. The rate depends on the sales charge option you choose.

3. Other Fees

Trading Fees apply to all guarantee options and sales charge options and are paid to Manulife.

Fee	What you pay	
Frequent Trading Fee 2% of the value of units you trade for switches exceeding 5 per year.		
Early Withdrawal Fee 2% of the value of units you sell or transfer within 90 days of buying them.		

What if I change my mind?

You can change your mind about your investment in a fund within two business days of the earlier of the date you received confirmation or five business days after it is mailed. You can also change your mind about subsequent transactions you make under the contract within two business days of the earlier of the date you received confirmation or five business days after it is mailed. In this case, the right to cancel only applies to the new transaction.

Unless otherwise noted, the investment objective of the underlying fund is the same or substantially similar as the segregated fund objective. Refer to the underlying fund Prospectus and/or the Investment Policy Statement (IPS) for the complete objective and strategy of the underlying fund.

Objective: This Fixed Income Fund aims to generate income with an emphasis on capital preservation. This Fund invests primarily in government and corporate debt securities from developed and emerging markets. It also invests in U.S. government and agency securities and high yield bonds. The Fund may also invest in preferred shares and other types of debt securities.

Strategy: This Fund will invest in units of the underlying mutual fund or a substantially similar fund.

Information specific to the Elite sales charge option

Elite

This section shows the information specific to the Elite sales charge option of this fund. When investing a minimum of \$1 million dollars you may qualify for Elite pricing which offers a lower management expense ratio than other sales charge options in the same product.

What you pay

- For the Elite front-end sales charge option, you pay up to 3.0% of the amount you invest.
- These are separate fees in addition to the MER.

Guarantee option	Minimum investment (\$)	MER (%)	Management fee (%)	Net asset value per unit (\$)	Units outstanding
75 Series	1,000,000	1.75	1.33	22.6285	10
IncomePlus	1,000,000	1.75	1.33	22.6285	48,503

For more information

This summary may not contain all the information you need. Please read the Information Folder and Contract or you may contact us at:

Manulife

500 King Street North, Waterloo ON N2J4C6 www.manulifeim.ca Canada, Outside of Quebec 1-888-790-4387 Quebec & French Business 1-800-355-6776



Manulife Strategic Investment Grade Global Bond GIF Select Quick Facts

Date Fund Available: April 2015Underlying Fund Manager: Manulife Investment Management LimitedTotal Fund Value: \$2,601,701Date Fund Created: April 2015Total Units Outstanding: 251,063Portfolio Turnover Rate: 23.03%

Guarantee option	Minimum investment (\$)	MER (%)	Management fee (%)	Net asset value per unit (\$)	Units outstanding
75 Series	2,500	2.28	1.36	10.3797	2,733

The GIF Select (original) contract is no longer available for new sales effective October 5, 2009, unless it is a sale resulting from a transfer from an existing GIF Select (original) contract. For information on the Flite sales charge option, refer to page 3.

What does the fund invest in?

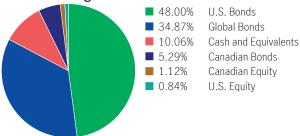
This segregated fund has a "fund-of-fund" structure and invests into the Manulife Strategic Investment Grade Global Bond Fund. The underlying mutual fund trust holds primarily foreign fixed income investments.

Top 10 investments (of the underlying fund)

rep = e miree mie (er mie amaeri) mg rama,	
United States Treasury Note, 2.88%, 5/15/2032	2.16%
United States Treasury Note, 3.5%, 2/15/2033	2.10%
United States Treasury Note, 2.75%, 8/15/2032	1.96%
United States Treasury Note, 1.88%, 2/15/2032	1.79%
Denmark, 1.75%, 11/15/2025	1.08%
Federal Home Loan Mortgage Corp Participation Certificates Pool	0.92%
Number SD-7565, 5.5%, 9/1/2053	
LIFE 2022-BMR2 Mortgage Trust, 5/15/2039	0.84%
New Zealand, 3.5%, 4/14/2033	0.84%
Indonesia, 6.5%, 6/15/2025	0.83%
United States Treasury Note, 3%, 2/15/2049	0.82%
Total	13.36%

Total investments: 383

Investment Segmentation



Are there any guarantees?

This fund is being offered under an insurance contract. It comes with guarantees that may protect your investment if the markets go down. The MER includes a separate insurance fee that is charged for the guarantees. For details, please refer to the Information Folder and Contract.

How has the fund performed?

This section tells you how the fund has performed over the past 8 years for a contractholder who has chosen 75 Series. Returns are after the MER has been deducted.

It's important to note that this doesn't tell you how the fund will perform in the future.

Also, your actual return will depend on the guarantee option and sales charge option you choose and on your personal tax situation.

Average return

A person who invested \$1,000 in the fund and chose the 75 Series on April 30, 2015 has \$1,037.99 on December 31, 2023. This works out to an average of 0.43% per year.

Year-by-year returns Any values close to zero may not be visible.

This chart shows how the fund has performed in each of the past 8 years for a contractholder who chose the 75 Series. In the last 8 years the fund was up in value 5 years and down in value 3 years.



For illustration purposes only. Actual segregated fund performance could be expected to vary and will depend on the guarantee option you choose.

How risky is it?

The value of your investments can go down. Please see the Information Folder for further details.



Who is this fund for?

This fund may be right for a person seeking a balance of growth and interest income and who is comfortable with the ups and downs of the bond market.

The following tables show the fees and expenses you could pay to invest in or sell units of the fund, and will depend on the guarantee option and sales charge option you choose. The ongoing fees and expenses are different for each guarantee option.

1. Sales Charges

Sales charge option	What you pay		How it works
Front End Sales Charge	Up to 5.0% of the amount you invest		You and your advisor decide on the rate The initial sales charge is deducted from the amount you invest. It is paid as a commission
Deferred Sales Charge (DSC) *	If you sell within: 1 year of buying 2 years of buying 3 years of buying 4 years of buying 5 years of buying 6 years of buying 7 years of buying After 7 years	% 5.50 5.00 5.00 4.00 4.00 3.00 2.00 0.00	The sales charge is deducted from the amount you sell You can sell up to 10% (20% for RRIF tax types) of your units each year without paying a sales charge You can switch to units of other funds within the same guarantee option and sales charge option without paying any sales charge. The sales charge schedule will be based on the date you invest in your first fund Any sales charge you pay goes to Manulife
Low Load Sales Charge *	If you sell within: 1 year of buying 2 years of buying 3 years of buying After 3 years	% 2.50 2.00 1.50 0.00	

^{*} Deferred and Low Load sales charge options no longer allow new deposits, subsequent deposits, new or existing PACs or switches in from other sales charge options. Switches within the same sales charge option are permitted. Existing investments in these sales charge options will remain invested and the existing sales charge schedule will apply to any withdrawals.

2. Ongoing Fund Expenses

The management expense ratio (MER) includes the management fee and operating expenses of the fund and, if applicable, any underlying fund(s). The MER includes the insurance cost for the guarantee. You don't pay these expenses directly. MERs and guarantee fees affect you because they reduce the return you get on your investment. For details about how the guarantees work, see your Information Folder and Contract.

Guarantee option	MER (Annual rate as a % of	Management fee	Fund fee
	the fund value)	(%)	rate (%)
75 Series	2.28	1.36	_

Trailing commission

Manulife pays a trailing commission of up to 0.50% of the value of your investments each year for as long as you own the fund. It is for the services and advice your advisor provides to you. The trailing commission is paid out of the management fee. You don't pay these expenses directly. The rate depends on the sales charge option you choose.

3. Other Fees

Trading Fees apply to all guarantee options and sales charge options and are paid to Manulife.

Fee	What you pay
Frequent Trading Fee	2% of the value of units you trade for switches exceeding 5 per year.
Early Withdrawal Fee	2% of the value of units you sell or transfer within 90 days of buying them.

What if I change my mind?

You can change your mind about your investment in a fund within two business days of the earlier of the date you received confirmation or five business days after it is mailed. You can also change your mind about subsequent transactions you make under the contract within two business days of the earlier of the date you received confirmation or five business days after it is mailed. In this case, the right to cancel only applies to the new transaction.

Unless otherwise noted, the investment objective of the underlying fund is the same or substantially similar as the segregated fund objective. Refer to the underlying fund Prospectus and/or the Investment Policy Statement (IPS) for the complete objective and strategy of the underlying fund.

Objective: The Fund seeks to provide income with an emphasis on capital preservation by investing primarily in investment-grade government and corporate debt securities from developed and emerging markets globally.

Strategy: This Fund will invest in units of the underlying mutual fund or a substantially similar fund.

Information specific to the Elite sales charge option

Elite

This section shows the information specific to the Elite sales charge option of this fund. When investing a minimum of \$1 million dollars you may qualify for Elite pricing which offers a lower management expense ratio than other sales charge options in the same product.

What you pay

- For the Elite front-end sales charge option, you pay up to 3.0% of the amount you invest.
- These are separate fees in addition to the MER.

Guarantee option	Minimum investment (\$)	MER (%)	Management fee (%)	Net asset value per unit (\$)	Units outstanding
75 Series	1,000,000	1.73	0.90	11.2870	10

For more information

This summary may not contain all the information you need. Please read the Information Folder and Contract or you may contact us at:

Manulife

500 King Street North, Waterloo ON N2J4C6 www.manulifeim.ca Canada, Outside of Quebec 1-888-790-4387 Quebec & French Business 1-800-355-6776



Manulife Tax-Managed Growth GIF Select Ouick Facts

Date Fund Available: April 2008Underlying Fund Manager: Manulife Investment Management LimitedTotal Fund Value: \$17,779,799Date Fund Created: January 2002Total Units Outstanding: 556,891Portfolio Turnover Rate: 6.27%

Guarantee option	Minimum investment (\$)	MER (%)	Management fee (%)	Net asset value per unit (\$)	Units outstanding
75 Series	2,500	2.96	2.29	28.3445	16,448

The GIF Select (original) contract is no longer available for new sales effective October 5, 2009, unless it is a sale resulting from a transfer from an existing GIF Select (original) contract. For information on the Flite sales charge option, refer to page 3.

What does the fund invest in?

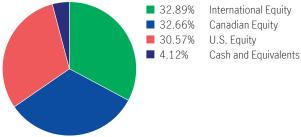
This segregated fund has a "fund-of-fund" structure and invests into the Manulife Tax-Managed Growth Fund. The underlying mutual fund trust holds primarily foreign equities.

Top 10 investments (of the underlying fund)

Royal Bank of Canada	1.51%
Microsoft Corp.	1.46%
Amphenol Corp. CI A	1.39%
Toronto-Dominion Bank Com New	1.35%
Visa Inc. Com CI A	1.33%
Canadian Natural Resources Ltd.	1.33%
Marsh & McLennan Cos.	1.27%
Gov. of Canada, 2/1/2024	1.16%
Aon PLC Shs Cl A	1.14%
Wolters Kluwer N.V. Shs	1.12%
Total	13.06%

Total investments: 255





Are there any guarantees?

This fund is being offered under an insurance contract. It comes with guarantees that may protect your investment if the markets go down. The MER includes a separate insurance fee that is charged for the guarantees. For details, please refer to the Information Folder and Contract.

How has the fund performed?

This section tells you how the fund has performed over the past 10 years for a contractholder who has chosen 75 Series. Returns are after the MER has been deducted.

It's important to note that this doesn't tell you how the fund will perform in the future.

Also, your actual return will depend on the guarantee option and sales charge option you choose and on your personal tax situation.

Average return

A person who invested \$1,000 in the fund and chose the 75 Series 10 years ago has \$2,088.81 on December 31, 2023. This works out to an average of 7.65% per year.

Year-by-year returns Any values close to zero may not be visible.

This chart shows how the fund has performed in each of the past 10 years for a contractholder who chose the 75 Series. In the last 10 years the fund was up in value 8 years and down in value 2 years.



For illustration purposes only. Actual segregated fund performance could be expected to vary and will depend on the guarantee option you choose.

How risky is it?

The value of your investments can go down. Please see the Information Folder for further details.



Who is this fund for?

This fund may be right for a person seeking the potential for growth and who is comfortable with the ups and downs of the equity market.

The following tables show the fees and expenses you could pay to invest in or sell units of the fund, and will depend on the guarantee option and sales charge option you choose. The ongoing fees and expenses are different for each guarantee option.

1. Sales Charges

Sales charge option	What you pay		How it works
Front End Sales Charge	Up to 5.0% of the amount you invest		You and your advisor decide on the rate The initial sales charge is deducted from the amount you invest. It is paid as a commission
Deferred Sales Charge (DSC) *	If you sell within: 1 year of buying 2 years of buying 3 years of buying 4 years of buying 5 years of buying 6 years of buying 7 years of buying After 7 years	% 5.50 5.00 5.00 4.00 4.00 3.00 2.00 0.00	The sales charge is deducted from the amount you sell You can sell up to 10% (20% for RRIF tax types) of your units each year without paying a sales charge You can switch to units of other funds within the same guarantee option and sales charge option without paying any sales charge. The sales charge schedule will be based on the date you invest in your first fund Any sales charge you pay goes to Manulife
Low Load Sales Charge *	If you sell within: 1 year of buying 2 years of buying 3 years of buying After 3 years	% 2.50 2.00 1.50 0.00	

^{*} Deferred and Low Load sales charge options no longer allow new deposits, subsequent deposits, new or existing PACs or switches in from other sales charge options. Switches within the same sales charge option are permitted. Existing investments in these sales charge options will remain invested and the existing sales charge schedule will apply to any withdrawals.

2. Ongoing Fund Expenses

The management expense ratio (MER) includes the management fee and operating expenses of the fund and, if applicable, any underlying fund(s). The MER includes the insurance cost for the guarantee. You don't pay these expenses directly. MERs and guarantee fees affect you because they reduce the return you get on your investment. For details about how the guarantees work, see your Information Folder and Contract.

Guarantee option	MER (Annual rate as a % of	Management fee	Fund fee
	the fund value)	(%)	rate (%)
75 Series	2.96	2.29	_

Trailing commission

Manulife pays a trailing commission of up to 1.00% of the value of your investments each year for as long as you own the fund. It is for the services and advice your advisor provides to you. The trailing commission is paid out of the management fee. You don't pay these expenses directly. The rate depends on the sales charge option you choose.

3. Other Fees

Trading Fees apply to all guarantee options and sales charge options and are paid to Manulife.

Fee	What you pay
Frequent Trading Fee	2% of the value of units you trade for switches exceeding 5 per year.
Early Withdrawal Fee	2% of the value of units you sell or transfer within 90 days of buying them.

What if I change my mind?

You can change your mind about your investment in a fund within two business days of the earlier of the date you received confirmation or five business days after it is mailed. You can also change your mind about subsequent transactions you make under the contract within two business days of the earlier of the date you received confirmation or five business days after it is mailed. In this case, the right to cancel only applies to the new transaction.

Unless otherwise noted, the investment objective of the underlying fund is the same or substantially similar as the segregated fund objective. Refer to the underlying fund Prospectus and/or the Investment Policy Statement (IPS) for the complete objective and strategy of the underlying fund.

Objective: The investment objective of this fund is to obtain after-tax portfolio efficiency to maximize overall after-tax returns by investing directly in high quality small-, mid-and large-cap Canadian, U.S. and international equities.

Strategy: This Fund will invest in units of the underlying mutual fund or a substantially similar fund.

Information specific to the Elite sales charge option

Elite

This section shows the information specific to the Elite sales charge option of this fund. When investing a minimum of \$1 million dollars you may qualify for Elite pricing which offers a lower management expense ratio than other sales charge options in the same product.

What you pay

- For the Elite front-end sales charge option, you pay up to 3.0% of the amount you invest.
- These are separate fees in addition to the MER.

Guarantee option	Minimum investment (\$)	MER (%)	Management fee (%)	Net asset value per unit (\$)	Units outstanding
75 Series	1,000,000	2.32	1.57	33.1700	10

For more information

This summary may not contain all the information you need. Please read the Information Folder and Contract or you may contact us at:

Manulife

500 King Street North, Waterloo ON N2J4C6 www.manulifeim.ca Canada, Outside of Quebec 1-888-790-4387 Quebec & French Business 1-800-355-6776



Manulife TD Diversified Monthly Income GIF Select Quick Facts

Date Fund Available: October 2012Underlying Fund Manager: TD Asset Management Inc.Total Fund Value: \$21,669,303Date Fund Created: October 2012Total Units Outstanding: 1,444,903Portfolio Turnover Rate: 12.15%

Guarantee option	Minimum investment (\$)	MER (%)	Management fee (%)	Net asset value per unit (\$)	Units outstanding
75 Series	2,500	2.80	1.89	15.0164	45,302
IncomePlus	25,000	2.80	1.89	15.0164	297,945

The GIF Select (original) contract is no longer available for new sales effective October 5, 2009, unless it is a sale resulting from a transfer from an existing GIF Select (original) contract. For information on the Elite sales charge option, refer to page 3.

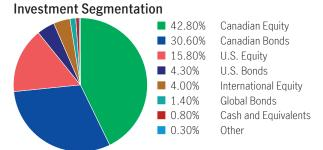
What does the fund invest in?

This segregated fund has a "fund-of-fund" structure and invests into the TD Diversified Monthly Income Fund. The underlying mutual fund trust holds primarily Canadian equities and Canadian fixed income investments.

Top 10 investments (of the underlying fund)

p =	
Royal Bank of Canada	4.91%
Toronto-Dominion Bank	3.81%
Canadian Natural Resources Limited	3.71%
Canadian Pacific Kansas City Limited	3.51%
Shopify Inc.	3.01%
Suncor Energy Inc.	2.51%
Alimentation Couche-Tard Inc.	2.31%
National Bank of Canada	2.31%
Waste Connections Inc.	2.20%
Imperial Oil Limited	2.10%
Total	30.37%

Total investments: 493



Are there any guarantees?

This fund is being offered under an insurance contract. It comes with guarantees that may protect your investment if the markets go down. The MER includes a separate insurance fee that is charged for the guarantees. For details, please refer to the Information Folder and Contract.

How has the fund performed?

This section tells you how the fund has performed over the past 10 years for a contractholder who has chosen 75 Series. Returns are after the MER has been deducted.

It's important to note that this doesn't tell you how the fund will perform in the future. Also, your actual return will depend on the guarantee option and sales charge option

Also, your actual return will depend on the guarantee option and sales charge option you choose and on your personal tax situation.

Average return

A person who invested \$1,000 in the fund and chose the 75 Series 10 years ago has \$1,437.56 on December 31, 2023. This works out to an average of 3.70% per year.

Year-by-year returns Any values close to zero may not be visible.

This chart shows how the fund has performed in each of the past 10 years for a contractholder who chose the 75 Series. In the last 10 years the fund was up in value 7 years and down in value 3 years.



For illustration purposes only. Actual segregated fund performance could be expected to vary and will depend on the guarantee option you choose.

How risky is it?

The value of your investments can go down. Please see the Information Folder for further details.



Who is this fund for?

This fund may be right for a person seeking a balance of growth and interest income and who is comfortable with the ups and downs of the equity and bond markets.

The following tables show the fees and expenses you could pay to invest in or sell units of the fund, and will depend on the guarantee option and sales charge option you choose. The ongoing fees and expenses are different for each guarantee option.

1. Sales Charges

Sales charge option	What you pay		How it works
Front End Sales Charge	Up to 5.0% of the amount you invest		You and your advisor decide on the rate The initial sales charge is deducted from the amount you invest. It is paid as a commission
Deferred Sales Charge (DSC) *	If you sell within: 1 year of buying 2 years of buying 3 years of buying 4 years of buying 5 years of buying 6 years of buying 7 years of buying After 7 years	% 5.50 5.00 5.00 4.00 4.00 3.00 2.00 0.00	The sales charge is deducted from the amount you sell You can sell up to 10% (20% for RRIF tax types) of your units each year without paying a sales charge You can switch to units of other funds within the same guarantee option and sales charge option without paying any sales charge. The sales charge schedule will be based on the date you invest in your first fund Any sales charge you pay goes to Manulife
Low Load Sales Charge *	If you sell within: 1 year of buying 2 years of buying 3 years of buying After 3 years	% 2.50 2.00 1.50 0.00	

^{*} **Deferred** and **Low Load** sales charge options no longer allow new deposits, subsequent deposits, new or existing PACs or switches in from other sales charge options. Switches within the same sales charge option are permitted. Existing investments in these sales charge options will remain invested and the existing sales charge schedule will apply to any withdrawals.

2. Ongoing Fund Expenses

The management expense ratio (MER) includes the management fee and operating expenses of the fund and, if applicable, any underlying fund(s). The MER includes the insurance cost for the guarantee. You don't pay these expenses directly. Additional fees will apply to the IncomePlus guarantee option and are paid out of the contract each year. The fund fee rate for this fund is a Level 4. MERs and guarantee fees affect you because they reduce the return you get on your investment. For details about how the guarantees work, see your Information Folder and Contract.

Guarantee option	MER (Annual rate as a % of the fund value)	Management fee (%)	Fund fee rate (%)
75 Series	2.80	1.89	_
IncomePlus	2.80	1.89	1.15

Trailing commission

Manulife pays a trailing commission of up to 1.00% of the value of your investments each year for as long as you own the fund. It is for the services and advice your advisor provides to you. The trailing commission is paid out of the management fee. You don't pay these expenses directly. The rate depends on the sales charge option you choose.

3. Other Fees

Trading Fees apply to all guarantee options and sales charge options and are paid to Manulife.

Fee	What you pay		
Frequent Trading Fee 2% of the value of units you trade for switches exceeding 5 per year.			
Early Withdrawal Fee 2% of the value of units you sell or transfer within 90 days of buying them.			

What if I change my mind?

You can change your mind about your investment in a fund within two business days of the earlier of the date you received confirmation or five business days after it is mailed. You can also change your mind about subsequent transactions you make under the contract within two business days of the earlier of the date you received confirmation or five business days after it is mailed. In this case, the right to cancel only applies to the new transaction.

Unless otherwise noted, the investment objective of the underlying fund is the same or substantially similar as the segregated fund objective. Refer to the underlying fund Prospectus and/or the Investment Policy Statement (IPS) for the complete objective and strategy of the underlying fund.

Objective: The fundamental investment objective is to seek to provide monthly income with capital appreciation as a secondary objective, by investing primarily in income producing securities

Strategy: This Fund will invest in units of the underlying mutual fund or a substantially similar fund.

Information specific to the Elite sales charge option

Elite

This section shows the information specific to the Elite sales charge option of this fund. When investing a minimum of \$1 million dollars you may qualify for Elite pricing which offers a lower management expense ratio than other sales charge options in the same product.

What you pay

- For the Elite front-end sales charge option, you pay up to 3.0% of the amount you invest.
- These are separate fees in addition to the MER.

Guarantee option	Minimum investment (\$)	MER (%)	Management fee (%)	Net asset value per unit (\$)	Units outstanding
75 Series	1,000,000	2.20	1.27	16.2760	10
IncomePlus	1,000,000	2.20	1.27	16.2760	_

For more information

This summary may not contain all the information you need. Please read the Information Folder and Contract or you may contact us at:

Manulife

500 King Street North, Waterloo ON N2J4C6 www.manulifeim.ca Canada, Outside of Quebec 1-888-790-4387 Quebec & French Business 1-800-355-6776



Manulife TD Dividend Income GIF Select Quick Facts

Date Fund Available: July 2008Underlying Fund Manager: TD Asset Management Inc.Total Fund Value: \$489,770,209Date Fund Created: July 2008Total Units Outstanding: 23,614,160Portfolio Turnover Rate: 4.37%

Guarantee option	Minimum investment (\$)	MER (%)	Management fee (%)	Net asset value per unit (\$)	Units outstanding
75 Series	2,500	2.89	2.02	20.2690	660,511
IncomePlus	25,000	2.89	2.02	20.2690	6,193,403

The GIF Select (original) contract is no longer available for new sales effective October 5, 2009, unless it is a sale resulting from a transfer from an existing GIF Select (original) contract. For information on the Elite sales charge option, refer to page 3.

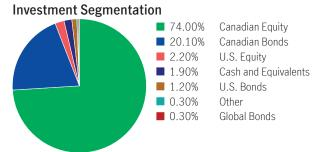
What does the fund invest in?

This segregated fund has a "fund-of-fund" structure and invests into the TD Dividend Income Fund. The underlying mutual fund trust holds primarily Canadian fixed income investments

Top 10 investments (of the underlying fund)

7.52%
7.02%
6.12%
4.91%
4.41%
3.71%
3.61%
3.41%
3.21%
2.01%
45.92%

Total investments: 660



Are there any guarantees?

This fund is being offered under an insurance contract. It comes with guarantees that may protect your investment if the markets go down. The MER includes a separate insurance fee that is charged for the guarantees. For details, please refer to the Information Folder and Contract.

How has the fund performed?

This section tells you how the fund has performed over the past 10 years for a contractholder who has chosen 75 Series. Returns are after the MER has been deducted.

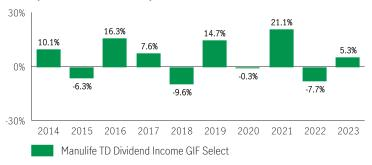
It's important to note that this doesn't tell you how the fund will perform in the future. Also, your actual return will depend on the guarantee option and sales charge option you choose and on your personal tax situation.

Average return

A person who invested \$1,000 in the fund and chose the 75 Series 10 years ago has \$1,572.09 on December 31, 2023. This works out to an average of 4.63% per year.

Year-by-year returns Any values close to zero may not be visible.

This chart shows how the fund has performed in each of the past 10 years for a contractholder who chose the 75 Series. In the last 10 years the fund was up in value 6 years and down in value 4 years.



For illustration purposes only. Actual segregated fund performance could be expected to vary and will depend on the guarantee option you choose.

How risky is it?

The value of your investments can go down. Please see the Information Folder for further details.



Who is this fund for?

This fund may be right for a person seeking a balance of growth and interest income and who is comfortable with the ups and downs of the equity and bond markets.

The following tables show the fees and expenses you could pay to invest in or sell units of the fund, and will depend on the guarantee option and sales charge option you choose. The ongoing fees and expenses are different for each guarantee option.

1. Sales Charges

Sales charge option	What you pay		How it works
Front End Sales Charge	Up to 5.0% of the amount you invest		You and your advisor decide on the rate The initial sales charge is deducted from the amount you invest. It is paid as a commission
Deferred Sales Charge (DSC) *	If you sell within: 1 year of buying 2 years of buying 3 years of buying 4 years of buying 5 years of buying 6 years of buying 7 years of buying After 7 years	% 5.50 5.00 5.00 4.00 4.00 3.00 2.00 0.00	The sales charge is deducted from the amount you sell You can sell up to 10% (20% for RRIF tax types) of your units each year without paying a sales charge You can switch to units of other funds within the same guarantee option and sales charge option without paying any sales charge. The sales charge schedule will be based on the date you invest in your first fund Any sales charge you pay goes to Manulife
Low Load Sales Charge *	If you sell within: 1 year of buying 2 years of buying 3 years of buying After 3 years	% 2.50 2.00 1.50 0.00	

^{*} Deferred and Low Load sales charge options no longer allow new deposits, subsequent deposits, new or existing PACs or switches in from other sales charge options. Switches within the same sales charge option are permitted. Existing investments in these sales charge options will remain invested and the existing sales charge schedule will apply to any withdrawals.

2. Ongoing Fund Expenses

The management expense ratio (MER) includes the management fee and operating expenses of the fund and, if applicable, any underlying fund(s). The MER includes the insurance cost for the guarantee. You don't pay these expenses directly. Additional fees will apply to the IncomePlus guarantee option and are paid out of the contract each year. The fund fee rate for this fund is a Level 5. MERs and guarantee fees affect you because they reduce the return you get on your investment. For details about how the guarantees work, see your Information Folder and Contract.

Guarantee option	MER (Annual rate as a % of the fund value)	Management fee (%)	Fund fee rate (%)
75 Series	2.89	2.02	_
IncomePlus	2.89	2.02	1.25

Trailing commission

Manulife pays a trailing commission of up to 1.00% of the value of your investments each year for as long as you own the fund. It is for the services and advice your advisor provides to you. The trailing commission is paid out of the management fee. You don't pay these expenses directly. The rate depends on the sales charge option you choose.

3. Other Fees

Trading Fees apply to all guarantee options and sales charge options and are paid to Manulife.

Fee	What you pay		
Frequent Trading Fee 2% of the value of units you trade for switches exceeding 5 per year.			
Early Withdrawal Fee 2% of the value of units you sell or transfer within 90 days of buying them.			

What if I change my mind?

You can change your mind about your investment in a fund within two business days of the earlier of the date you received confirmation or five business days after it is mailed. You can also change your mind about subsequent transactions you make under the contract within two business days of the earlier of the date you received confirmation or five business days after it is mailed. In this case, the right to cancel only applies to the new transaction.

Unless otherwise noted, the investment objective of the underlying fund is the same or substantially similar as the segregated fund objective. Refer to the underlying fund Prospectus and/or the Investment Policy Statement (IPS) for the complete objective and strategy of the underlying fund.

Objective: The fundamental investment objective is to seek to provide income with capital appreciation as a secondary objective, by investing primarily in income-producing securities.

Strategy: This Fund will invest in units of the underlying mutual fund or a substantially similar fund.

Information specific to the Elite sales charge option

Elite

This section shows the information specific to the Elite sales charge option of this fund. When investing a minimum of \$1 million dollars you may qualify for Elite pricing which offers a lower management expense ratio than other sales charge options in the same product.

What you pay

- For the Elite front-end sales charge option, you pay up to 3.0% of the amount you invest.
- These are separate fees in addition to the MER.

Guarantee option	Minimum investment (\$)	MER (%)	Management fee (%)	Net asset value per unit (\$)	Units outstanding
75 Series	1,000,000	2.28	1.40	22.4620	19,586
IncomePlus	1,000,000	2.28	1.40	22.4620	49,189

For more information

This summary may not contain all the information you need. Please read the Information Folder and Contract or you may contact us at:

Manulife

500 King Street North, Waterloo ON N2J4C6 www.manulifeim.ca Canada, Outside of Quebec 1-888-790-4387

Quebec & French Business 1-800-355-6776



Manulife U.S. All Cap Equity GIF Select Ouick Facts

Date Fund Available: April 2014Underlying Fund Manager: Manulife Investment Management LimitedTotal Fund Value: \$603,953,662Date Fund Created: October 2013Total Units Outstanding: 19,497,589Portfolio Turnover Rate: 7.96%

Guarantee option	Minimum investment (\$)	MER (%)	Management fee (%)	Net asset value per unit (\$)	Units outstanding
75 Series	2,500	2.84	2.12	27.9622	431,790

The GIF Select (original) contract is no longer available for new sales effective October 5, 2009, unless it is a sale resulting from a transfer from an existing GIF Select (original) contract. For information on the Flite sales charge option, refer to page 3.

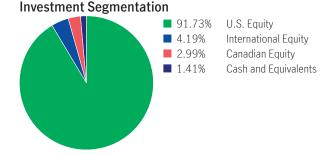
What does the fund invest in?

This segregated fund has a "fund-of-fund" structure and invests into the Manulife U.S. All Cap Equity Fund. The underlying mutual fund trust holds primarily U.S. equities.

Top 10 investments (of the underlying fund)

Total	44.32%
Goldman Sachs Group Inc. (The)	3.48%
Morgan Stanley Com New	3.57%
BancWest Corp.	3.75%
Crown Castle Inc.	3.78%
NVIDIA Corp.	3.81%
KKR & Co. Inc.	3.99%
Apple Inc.	4.25%
Lennar Corp. CI A	4.42%
Alphabet Inc. CI A	5.52%
Amazon.com Inc.	7.75%

Total investments: 49



Are there any guarantees?

This fund is being offered under an insurance contract. It comes with guarantees that may protect your investment if the markets go down. The MER includes a separate insurance fee that is charged for the guarantees. For details, please refer to the Information Folder and Contract.

How has the fund performed?

This section tells you how the fund has performed over the past 9 years for a contractholder who has chosen 75 Series. Returns are after the MER has been deducted.

It's important to note that this doesn't tell you how the fund will perform in the future.

Also, your actual return will depend on the guarantee option and sales charge option you choose and on your personal tax situation.

Average return

A person who invested \$1,000 in the fund and chose the 75 Series on April 7, 2014 has \$2,797.84 on December 31, 2023. This works out to an average of 11.15% per year.

Year-by-year returns Any values close to zero may not be visible.

This chart shows how the fund has performed in each of the past 9 years for a contractholder who chose the 75 Series. In the last 9 years the fund was up in value 7 years and down in value 2 years.



For illustration purposes only. Actual segregated fund performance could be expected to vary and will depend on the guarantee option you choose.

How risky is it?

The value of your investments can go down. Please see the Information Folder for further details.



Who is this fund for?

This fund may be right for a person seeking the potential for growth and who is comfortable with the ups and downs of the equity market.

The following tables show the fees and expenses you could pay to invest in or sell units of the fund, and will depend on the guarantee option and sales charge option you choose. The ongoing fees and expenses are different for each guarantee option.

1. Sales Charges

Sales charge option	What you pay		How it works
Front End Sales Charge	Up to 5.0% of the amount you invest		You and your advisor decide on the rate The initial sales charge is deducted from the amount you invest. It is paid as a commission
Deferred Sales Charge (DSC) *	If you sell within: 1 year of buying 2 years of buying 3 years of buying 4 years of buying 5 years of buying 6 years of buying 7 years of buying After 7 years	% 5.50 5.00 5.00 4.00 4.00 3.00 2.00 0.00	The sales charge is deducted from the amount you sell You can sell up to 10% (20% for RRIF tax types) of your units each year without paying a sales charge You can switch to units of other funds within the same guarantee option and sales charge option without paying any sales charge. The sales charge schedule will be based on the date you invest in your first fund Any sales charge you pay goes to Manulife
Low Load Sales Charge *	If you sell within: 1 year of buying 2 years of buying 3 years of buying After 3 years	% 2.50 2.00 1.50 0.00	

^{*} **Deferred** and **Low Load** sales charge options no longer allow new deposits, subsequent deposits, new or existing PACs or switches in from other sales charge options. Switches within the same sales charge option are permitted. Existing investments in these sales charge options will remain invested and the existing sales charge schedule will apply to any withdrawals.

2. Ongoing Fund Expenses

The management expense ratio (MER) includes the management fee and operating expenses of the fund and, if applicable, any underlying fund(s). The MER includes the insurance cost for the guarantee. You don't pay these expenses directly. MERs and guarantee fees affect you because they reduce the return you get on your investment. For details about how the guarantees work, see your Information Folder and Contract.

Guarantee option	MER (Annual rate as a % of	Management fee	Fund fee
	the fund value)	(%)	rate (%)
75 Series	2.84	2.12	_

Trailing commission

Manulife pays a trailing commission of up to 1.00% of the value of your investments each year for as long as you own the fund. It is for the services and advice your advisor provides to you. The trailing commission is paid out of the management fee. You don't pay these expenses directly. The rate depends on the sales charge option you choose.

3. Other Fees

Trading Fees apply to all guarantee options and sales charge options and are paid to Manulife.

Fee	What you pay
Frequent Trading Fee	2% of the value of units you trade for switches exceeding 5 per year.
Early Withdrawal Fee	2% of the value of units you sell or transfer within 90 days of buying them.

What if I change my mind?

You can change your mind about your investment in a fund within two business days of the earlier of the date you received confirmation or five business days after it is mailed. You can also change your mind about subsequent transactions you make under the contract within two business days of the earlier of the date you received confirmation or five business days after it is mailed. In this case, the right to cancel only applies to the new transaction.

Unless otherwise noted, the investment objective of the underlying fund is the same or substantially similar as the segregated fund objective. Refer to the underlying fund Prospectus and/or the Investment Policy Statement (IPS) for the complete objective and strategy of the underlying fund.

Objective: The Fund seeks to provide long-term capital appreciation by investing primarily in equity securities of U.S. companies of all sizes.

Strategy: This Fund will invest in units of the underlying mutual fund or a substantially similar fund.

Information specific to the Elite sales charge option

Elite

This section shows the information specific to the Elite sales charge option of this fund. When investing a minimum of \$1 million dollars you may qualify for Elite pricing which offers a lower management expense ratio than other sales charge options in the same product.

What you pay

- For the Elite front-end sales charge option, you pay up to 3.0% of the amount you invest.
- These are separate fees in addition to the MER.

Guarantee option	Minimum investment (\$)	MER (%)	Management fee (%)	Net asset value per unit (\$)	Units outstanding
75 Series	1,000,000	2.16	1.46	30.8719	10

For more information

This summary may not contain all the information you need. Please read the Information Folder and Contract or you may contact us at:

Manulife

500 King Street North, Waterloo ON N2J4C6 www.manulifeim.ca Canada, Outside of Quebec 1-888-790-4387 Quebec & French Business 1-800-355-6776



Manulife U.S. Dividend Income GIF Select **Quick Facts**

Date Fund Available: May 2018 Underlying Fund Manager: Manulife Investment Management Limited Total Fund Value: \$582,493,617 Date Fund Created: October 2007 Total Units Outstanding: 26,202,177 Portfolio Turnover Rate: 1.24%

Guarantee option	Minimum investment (\$)	MER (%)	Management fee (%)	Net asset value per unit (\$)	Units outstanding
75 Series	2,500	2.80	2.16	16.3642	217,427

The GIF Select (original) contract is no longer available for new sales effective October 5, 2009, unless it is a sale resulting from a transfer from an existing GIF Select (original) contract. For information on the Flite sales charge option, refer to page 3.

What does the fund invest in?

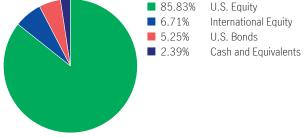
This segregated fund has a "fund-of-fund" structure and invests into the Manulife U.S. Dividend Income Fund. The underlying mutual fund trust holds primarily U.S. equities.

Top 10 investments (of the underlying fund)

rop 10 investments (or the underlying rund)	
Cintas Corp.	4.07%
Thermo Fisher Scientific Inc.	4.04%
Roper Technologies Inc.	4.04%
Linde PLC Shs	4.03%
Union Pacific Corp.	4.01%
Visa Inc. Com CI A	4.00%
Amazon.com Inc.	3.95%
Intuit Inc.	3.70%
Sherwin-Williams Co.	3.48%
Microsoft Corp.	3.37%
Total	38.68%

Total investments: 68





Are there any guarantees?

This fund is being offered under an insurance contract. It comes with guarantees that may protect your investment if the markets go down. The MER includes a separate insurance fee that is charged for the guarantees. For details, please refer to the Information Folder and Contract.

How has the fund performed?

This section tells you how the fund has performed over the past 5 years for a contractholder who has chosen 75 Series. Returns are after the MER has been deducted.

It's important to note that this doesn't tell you how the fund will perform in the future.

Also, your actual return will depend on the guarantee option and sales charge option you choose and on your personal tax situation.

Average return

A person who invested \$1,000 in the fund and chose the 75 Series on May 14, 2018 has \$1,637.20 on December 31, 2023. This works out to an average of 9.15% per year.

Year-by-year returns Any values close to zero may not be visible.

This chart shows how the fund has performed in each of the past 5 years for a contractholder who chose the 75 Series. In the last 5 years the fund was up in value 4 years and down in value 1 year.



For illustration purposes only. Actual segregated fund performance could be expected to vary and will depend on the guarantee option you choose.

How risky is it?

The value of your investments can go down. Please see the Information Folder for further details.



Who is this fund for?

This Fund may be right for people seeking potential capital growth and some income. They are comfortable with the risks of investing in U.S. equities.

The following tables show the fees and expenses you could pay to invest in or sell units of the fund, and will depend on the guarantee option and sales charge option you choose. The ongoing fees and expenses are different for each guarantee option.

1. Sales Charges

Sales charge option	What you pay		How it works
Front End Sales Charge	Up to 5.0% of the amount you invest		You and your advisor decide on the rate The initial sales charge is deducted from the amount you invest. It is paid as a commission
Deferred Sales Charge (DSC) *	If you sell within: 1 year of buying 2 years of buying 3 years of buying 4 years of buying 5 years of buying 6 years of buying 7 years of buying After 7 years	% 5.50 5.00 5.00 4.00 4.00 3.00 2.00 0.00	The sales charge is deducted from the amount you sell You can sell up to 10% (20% for RRIF tax types) of your units each year without paying a sales charge You can switch to units of other funds within the same guarantee option and sales charge option without paying any sales charge. The sales charge schedule will be based on the date you invest in your first fund Any sales charge you pay goes to Manulife
Low Load Sales Charge *	If you sell within: 1 year of buying 2 years of buying 3 years of buying After 3 years	% 2.50 2.00 1.50 0.00	

^{*} Deferred and Low Load sales charge options no longer allow new deposits, subsequent deposits, new or existing PACs or switches in from other sales charge options. Switches within the same sales charge option are permitted. Existing investments in these sales charge options will remain invested and the existing sales charge schedule will apply to any withdrawals.

2. Ongoing Fund Expenses

The management expense ratio (MER) includes the management fee and operating expenses of the fund and, if applicable, any underlying fund(s). The MER includes the insurance cost for the guarantee. You don't pay these expenses directly. MERs and guarantee fees affect you because they reduce the return you get on your investment. For details about how the guarantees work, see your Information Folder and Contract.

Guarantee option	MER (Annual rate as a % of	Management fee	Fund fee
	the fund value)	(%)	rate (%)
75 Series	2.80	2.16	_

Trailing commission

Manulife pays a trailing commission of up to 1.00% of the value of your investments each year for as long as you own the fund. It is for the services and advice your advisor provides to you. The trailing commission is paid out of the management fee. You don't pay these expenses directly. The rate depends on the sales charge option you choose.

3. Other Fees

Trading Fees apply to all guarantee options and sales charge options and are paid to Manulife.

Fee	What you pay		
Frequent Trading Fee 2% of the value of units you trade for switches exceeding 5 per year.			
Early Withdrawal Fee	2% of the value of units you sell or transfer within 90 days of buying them.		

What if I change my mind?

You can change your mind about your investment in a fund within two business days of the earlier of the date you received confirmation or five business days after it is mailed. You can also change your mind about subsequent transactions you make under the contract within two business days of the earlier of the date you received confirmation or five business days after it is mailed. In this case, the right to cancel only applies to the new transaction.

Unless otherwise noted, the investment objective of the underlying fund is the same or substantially similar as the segregated fund objective. Refer to the underlying fund Prospectus and/or the Investment Policy Statement (IPS) for the complete objective and strategy of the underlying fund.

Objective: The Fund seeks to achieve a combination of capital growth and income The Fund invests primarily in a diversified portfolio of U.S. equity and equity-type securities and other income producing investments.

Strategy: This Fund will invest in units of the underlying mutual fund or a substantially similar fund.

Information specific to the Elite sales charge option

Elite

This section shows the information specific to the Elite sales charge option of this fund. When investing a minimum of \$1 million dollars you may qualify for Elite pricing which offers a lower management expense ratio than other sales charge options in the same product.

What you pay

- For the Elite front-end sales charge option, you pay up to 3.0% of the amount you invest.
- These are separate fees in addition to the MER.

Guarantee option	Minimum investment (\$)	MER (%)	Management fee (%)	Net asset value per unit (\$)	Units outstanding
75 Series	1,000,000	2.21	1.46	17.0470	10

For more information

This summary may not contain all the information you need. Please read the Information Folder and Contract or you may contact us at:

Manulife

500 King Street North, Waterloo ON N2J4C6 www.manulifeim.ca Canada, Outside of Quebec 1-888-790-4387 Quebec & French Business 1-800-355-6776



Manulife U.S. Equity GIF Select

Quick Facts

Date Fund Available: July 2008Underlying Fund Manager: Manulife Investment Management LimitedTotal Fund Value: \$707,783,634Date Fund Created: July 2008Total Units Outstanding: 20,108,636Portfolio Turnover Rate: 4.12%

Guarantee option	Minimum investment (\$)	MER (%)	Management fee (%)	Net asset value per unit (\$)	Units outstanding
75 Series	2,500	2.90	2.18	43.1245	384,298

The GIF Select (original) contract is no longer available for new sales effective October 5, 2009, unless it is a sale resulting from a transfer from an existing GIF Select (original) contract. For information on the Flite sales charge option, refer to page 3.

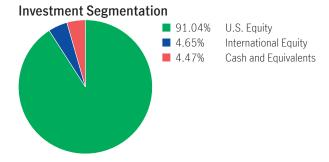
What does the fund invest in?

This segregated fund has a "fund-of-fund" structure and invests into the Manulife U.S. Equity Fund. The underlying mutual fund trust holds primarily foreign equities.

Top 10 investments (of the underlying fund)

, , , , , , , , , , , , , , , , , , , ,	
Microsoft Corp.	4.78%
Amphenol Corp. CI A	4.63%
Visa Inc. Com CI A	4.47%
Marsh & McLennan Cos.	4.16%
Alphabet Inc. Cap Stk CI C	3.62%
Verisk Analytics Inc.	3.38%
Arthur J. Gallagher & Co.	3.14%
CME Group Inc.	3.05%
Waters Corporation	2.85%
UnitedHealth Group Inc.	2.80%
Total	36.87%

Total investments: 62



Are there any guarantees?

This fund is being offered under an insurance contract. It comes with guarantees that may protect your investment if the markets go down. The MER includes a separate insurance fee that is charged for the guarantees. For details, please refer to the Information Folder and Contract.

How has the fund performed?

This section tells you how the fund has performed over the past 10 years for a contractholder who has chosen 75 Series. Returns are after the MER has been deducted.

It's important to note that this doesn't tell you how the fund will perform in the future.

Also, your actual return will depend on the guarantee option and sales charge option you choose and on your personal tax situation.

Average return

A person who invested \$1,000 in the fund and chose the 75 Series 10 years ago has \$2,848.14 on December 31, 2023. This works out to an average of 11.04% per year.

Year-by-year returns Any values close to zero may not be visible.

This chart shows how the fund has performed in each of the past 10 years for a contractholder who chose the 75 Series. In the last 10 years the fund was up in value 9 years and down in value 1 year.



For illustration purposes only. Actual segregated fund performance could be expected to vary and will depend on the guarantee option you choose.

How risky is it?

The value of your investments can go down. Please see the Information Folder for further details.



Who is this fund for?

This fund may be right for a person seeking the potential for growth and who is comfortable with the ups and downs of the equity market.

The following tables show the fees and expenses you could pay to invest in or sell units of the fund, and will depend on the guarantee option and sales charge option you choose. The ongoing fees and expenses are different for each guarantee option.

1. Sales Charges

Sales charge option	What you pay		How it works
Front End Sales Charge	Up to 5.0% of the amount you invest		You and your advisor decide on the rate The initial sales charge is deducted from the amount you invest. It is paid as a commission
Deferred Sales Charge (DSC) *	If you sell within: 1 year of buying 2 years of buying 3 years of buying 4 years of buying 5 years of buying 6 years of buying 7 years of buying After 7 years	% 5.50 5.00 5.00 4.00 4.00 3.00 2.00 0.00	The sales charge is deducted from the amount you sell You can sell up to 10% (20% for RRIF tax types) of your units each year without paying a sales charge You can switch to units of other funds within the same guarantee option and sales charge option without paying any sales charge. The sales charge schedule will be based on the date you invest in your first fund Any sales charge you pay goes to Manulife
Low Load Sales Charge *	If you sell within: 1 year of buying 2 years of buying 3 years of buying After 3 years	% 2.50 2.00 1.50 0.00	

^{*} Deferred and Low Load sales charge options no longer allow new deposits, subsequent deposits, new or existing PACs or switches in from other sales charge options. Switches within the same sales charge option are permitted. Existing investments in these sales charge options will remain invested and the existing sales charge schedule will apply to any withdrawals.

2. Ongoing Fund Expenses

The management expense ratio (MER) includes the management fee and operating expenses of the fund and, if applicable, any underlying fund(s). The MER includes the insurance cost for the guarantee. You don't pay these expenses directly. MERs and guarantee fees affect you because they reduce the return you get on your investment. For details about how the guarantees work, see your Information Folder and Contract.

Guarantee option	MER (Annual rate as a % of	Management fee	Fund fee
	the fund value)	(%)	rate (%)
75 Series	2.90	2.18	_

Trailing commission

Manulife pays a trailing commission of up to 1.00% of the value of your investments each year for as long as you own the fund. It is for the services and advice your advisor provides to you. The trailing commission is paid out of the management fee. You don't pay these expenses directly. The rate depends on the sales charge option you choose.

3. Other Fees

Trading Fees apply to all guarantee options and sales charge options and are paid to Manulife.

Fee	What you pay
Frequent Trading Fee	2% of the value of units you trade for switches exceeding 5 per year.
Early Withdrawal Fee	2% of the value of units you sell or transfer within 90 days of buying them.

What if I change my mind?

You can change your mind about your investment in a fund within two business days of the earlier of the date you received confirmation or five business days after it is mailed. You can also change your mind about subsequent transactions you make under the contract within two business days of the earlier of the date you received confirmation or five business days after it is mailed. In this case, the right to cancel only applies to the new transaction.

Unless otherwise noted, the investment objective of the underlying fund is the same or substantially similar as the segregated fund objective. Refer to the underlying fund Prospectus and/or the Investment Policy Statement (IPS) for the complete objective and strategy of the underlying fund.

Objective: The Fund aims to obtain long-term capital growth. The Fund seeks to provide above-average long-term rates of return by investing in common shares of U.S. companies. The Fund may also invest in treasury bills or short-term investments, not exceeding three years to maturity, from time to time.

Strategy: This Fund will invest in units of the underlying mutual fund or a substantially similar fund.

Information specific to the Elite sales charge option

Elite

This section shows the information specific to the Elite sales charge option of this fund. When investing a minimum of \$1 million dollars you may qualify for Elite pricing which offers a lower management expense ratio than other sales charge options in the same product.

What you pay

- For the Elite front-end sales charge option, you pay up to 3.0% of the amount you invest.
- These are separate fees in addition to the MER.

Guarantee option	Minimum investment (\$)	MER (%)	Management fee (%)	Net asset value per unit (\$)	Units outstanding
75 Series	1,000,000	2.17	1.48	49.4563	11

For more information

This summary may not contain all the information you need. Please read the Information Folder and Contract or you may contact us at:

Manulife

500 King Street North, Waterloo ON N2J4C6 www.manulifeim.ca Canada, Outside of Quebec 1-888-790-4387 Quebec & French Business 1-800-355-6776



Manulife U.S. Monthly High Income GIF Select Quick Facts

Date Fund Available: April 2014Underlying Fund Manager: Manulife Investment Management LimitedTotal Fund Value: \$1,517,907,331Date Fund Created: April 2014Total Units Outstanding: 91,813,972Portfolio Turnover Rate: 3.33%

Guarantee option	Minimum investment (\$)	MER (%)	Management fee (%)	Net asset value per unit (\$)	Units outstanding
75 Series	2,500	2.64	1.73	17.3659	1,903,241
IncomePlus	25,000	2.63	1.76	16.4267	16,521,272

The GIF Select (original) contract is no longer available for new sales effective October 5, 2009, unless it is a sale resulting from a transfer from an existing GIF Select (original) contract. For information on the Elite sales charge option, refer to page 3.

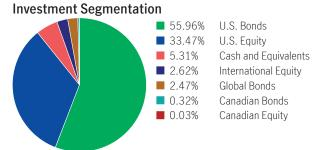
What does the fund invest in?

This segregated fund has a "fund-of-fund" structure and invests into the Manulife U.S. Monthly High Income Fund. The underlying mutual fund trust holds primarily U.S. equities and U.S. fixed income investments.

Top 10 investments (of the underlying fund)

rop 20 investments (or the underlying rand)	
UNITED STATES TREASUR 4.375000% 30NOV30	2.58%
United States Treasury Note, 4.75%, 11/15/2043	2.54%
United States Treasury Note, 4.13%, 8/15/2053	2.38%
UNITED STATES TREASUR 4.500000% 15NOV33	1.61%
Cintas Corp.	1.59%
Roper Technologies Inc.	1.57%
Thermo Fisher Scientific Inc.	1.57%
Linde PLC Shs	1.57%
Union Pacific Corp.	1.56%
Visa Inc. Com CI A	1.56%
Total	18.54%

Total investments: 888



Are there any guarantees?

This fund is being offered under an insurance contract. It comes with guarantees that may protect your investment if the markets go down. The MER includes a separate insurance fee that is charged for the guarantees. For details, please refer to the Information Folder and Contract.

How has the fund performed?

This section tells you how the fund has performed over the past 9 years for a contractholder who has chosen 75 Series. Returns are after the MER has been deducted.

It's important to note that this doesn't tell you how the fund will perform in the future. Also, your actual return will depend on the guarantee option and sales charge option

Also, your actual return will depend on the guarantee option and sales charge opt you choose and on your personal tax situation.

Average return

A person who invested \$1,000 in the fund and chose the 75 Series on April 7, 2014 has \$1,737.13 on December 31, 2023. This works out to an average of 5.84% per vear.

Year-by-year returns Any values close to zero may not be visible.

This chart shows how the fund has performed in each of the past 9 years for a contractholder who chose the 75 Series. In the last 9 years the fund was up in value 7 years and down in value 2 years.



For illustration purposes only. Actual segregated fund performance could be expected to vary and will depend on the guarantee option you choose.

How risky is it?

The value of your investments can go down. Please see the Information Folder for further details.



Who is this fund for?

This fund may be right for a person seeking a balance of growth and interest income and who is comfortable with the ups and downs of the equity and bond markets.

The following tables show the fees and expenses you could pay to invest in or sell units of the fund, and will depend on the guarantee option and sales charge option you choose. The ongoing fees and expenses are different for each guarantee option.

1. Sales Charges

Sales charge option	What you pay		How it works
Front End Sales Charge	Up to 5.0% of the amount you invest		You and your advisor decide on the rate The initial sales charge is deducted from the amount you invest. It is paid as a commission
Deferred Sales Charge (DSC) *	If you sell within: 1 year of buying 2 years of buying 3 years of buying 4 years of buying 5 years of buying 6 years of buying 7 years of buying After 7 years	% 5.50 5.00 5.00 4.00 4.00 3.00 2.00 0.00	The sales charge is deducted from the amount you sell You can sell up to 10% (20% for RRIF tax types) of your units each year without paying a sales charge You can switch to units of other funds within the same guarantee option and sales charge option without paying any sales charge. The sales charge schedule will be based on the date you invest in your first fund Any sales charge you pay goes to Manulife
Low Load Sales Charge *	If you sell within: 1 year of buying 2 years of buying 3 years of buying After 3 years	% 2.50 2.00 1.50 0.00	

^{*} **Deferred** and **Low Load** sales charge options no longer allow new deposits, subsequent deposits, new or existing PACs or switches in from other sales charge options. Switches within the same sales charge option are permitted. Existing investments in these sales charge options will remain invested and the existing sales charge schedule will apply to any withdrawals.

2. Ongoing Fund Expenses

The management expense ratio (MER) includes the management fee and operating expenses of the fund and, if applicable, any underlying fund(s). The MER includes the insurance cost for the guarantee. You don't pay these expenses directly. Additional fees will apply to the IncomePlus guarantee option and are paid out of the contract each year. The fund fee rate for this fund is a Level 4. MERs and guarantee fees affect you because they reduce the return you get on your investment. For details about how the guarantees work, see your Information Folder and Contract.

Guarantee option	MER (Annual rate as a % of the fund value)	Management fee (%)	Fund fee rate (%)
75 Series	2.64	1.73	_
IncomePlus	2.63	1.76	1.15

Trailing commission

Manulife pays a trailing commission of up to 1.00% of the value of your investments each year for as long as you own the fund. It is for the services and advice your advisor provides to you. The trailing commission is paid out of the management fee. You don't pay these expenses directly. The rate depends on the sales charge option you choose.

3. Other Fees

Trading Fees apply to all guarantee options and sales charge options and are paid to Manulife.

Fee	What you pay	
Frequent Trading Fee	quent Trading Fee 2% of the value of units you trade for switches exceeding 5 per year.	
Early Withdrawal Fee 2% of the value of units you sell or transfer within 90 days of buying them.		

What if I change my mind?

You can change your mind about your investment in a fund within two business days of the earlier of the date you received confirmation or five business days after it is mailed. You can also change your mind about subsequent transactions you make under the contract within two business days of the earlier of the date you received confirmation or five business days after it is mailed. In this case, the right to cancel only applies to the new transaction.

Unless otherwise noted, the investment objective of the underlying fund is the same or substantially similar as the segregated fund objective. Refer to the underlying fund Prospectus and/or the Investment Policy Statement (IPS) for the complete objective and strategy of the underlying fund.

Objective: This Balanced Fund seeks to provide a combination of income and capital appreciation by investing primarily in a diversified portfolio of U.S. dividend paying and other equity securities as well as fixed income securities.

Strategy: This Fund will invest in units of the underlying mutual fund or a substantially similar fund.

Information specific to the Elite sales charge option

Elite

This section shows the information specific to the Elite sales charge option of this fund. When investing a minimum of \$1 million dollars you may qualify for Elite pricing which offers a lower management expense ratio than other sales charge options in the same product.

What you pay

- For the Elite front-end sales charge option, you pay up to 3.0% of the amount you invest.
- These are separate fees in addition to the MER.

Guarantee option	Minimum investment (\$)	MER (%)	Management fee (%)	Net asset value per unit (\$)	Units outstanding
75 Series	1,000,000	1.82	1.09	18.9883	31,804
IncomePlus	1,000,000	1.89	1.13	17.5611	374,861

For more information

This summary may not contain all the information you need. Please read the Information Folder and Contract or you may contact us at:

Manulife

500 King Street North, Waterloo ON N2J4C6 www.manulifeim.ca Canada, Outside of Quebec 1-888-790-4387

Quebec & French Business 1-800-355-6776



Manulife U.S. Unconstrained Bond GIF Select Quick Facts

Date Fund Available: May 2020Underlying Fund Manager: Manulife Investment Management LimitedTotal Fund Value: \$17,259,663Date Fund Created: October 2013Total Units Outstanding: 1,203,643Portfolio Turnover Rate: 9.24%

Guarantee option	Minimum investment (\$)	MER (%)	Management fee (%)	Net asset value per unit (\$)	Units outstanding
75 Series	2,500	2.20	2.03	11.1517	21,827

The GIF Select (original) contract is no longer available for new sales effective October 5, 2009, unless it is a sale resulting from a transfer from an existing GIF Select (original) contract. For information on the Flite sales charge option, refer to page 3.

What does the fund invest in?

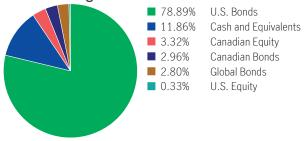
This segregated fund has a "fund-of-fund" structure and invests into the Manulife U.S. Unconstrained Bond Fund. The underlying mutual fund trust holds primarily U.S. fixed income investments.

Top 10 investments (of the underlying fund)

Total	8.16%
Group 1 Automotive Inc., 4%, 8/15/2028	0.73%
Aadvantage Loyalty IP Ltd., 10.42743%, 4/20/2028	0.75%
Verizon Florida Inc., 6.86%, 2/1/2028	0.75%
Live Nation Entertainment Inc., 4.75%, 10/15/2027	0.75%
Post Holdings Inc., 4.5%, 9/15/2031	0.75%
Ally Financial Inc., 7.1%, 11/15/2027	0.77%
HCA Inc., 3.5%, 9/1/2030	0.84%
ENBRIDGE INC FRN 15JAN84	0.86%
VICI Properties L.P, 4.63%, 12/1/2029	0.96%
BLCOCN TL B 1L USD 8.75525% 05MAY27	1.00%

Total investments: 258

Investment Segmentation



Are there any guarantees?

This fund is being offered under an insurance contract. It comes with guarantees that may protect your investment if the markets go down. The MER includes a separate insurance fee that is charged for the guarantees. For details, please refer to the Information Folder and Contract.

How has the fund performed?

This section tells you how the fund has performed over the past 3 years for a contractholder who has chosen 75 Series. Returns are after the MER has been deducted.

It's important to note that this doesn't tell you how the fund will perform in the future.

Also, your actual return will depend on the guarantee option and sales charge option you choose and on your personal tax situation.

Average return

A person who invested \$1,000 in the fund and chose the 75 Series on May 4, 2020 has \$1,115.44 on December 31, 2023. This works out to an average of 3.03% per year.

Year-by-year returns Any values close to zero may not be visible.

This chart shows how the fund has performed in each of the past 3 years for a contractholder who chose the 75 Series. In the last 3 years the fund was up in value 2 years and down in value 1 year.



For illustration purposes only. Actual segregated fund performance could be expected to vary and will depend on the guarantee option you choose.

How risky is it?

The value of your investments can go down. Please see the Information Folder for further details.



Who is this fund for?

This fund may be right for a person seeking interest income with an emphasis on capital preservation.

The following tables show the fees and expenses you could pay to invest in or sell units of the fund, and will depend on the guarantee option and sales charge option you choose. The ongoing fees and expenses are different for each guarantee option.

1. Sales Charges

Sales charge option	What you pay		How it works
Front End Sales Charge	Up to 5.0% of the amount you invest		You and your advisor decide on the rate The initial sales charge is deducted from the amount you invest. It is paid as a commission
Deferred Sales Charge (DSC) *	If you sell within: 1 year of buying 2 years of buying 3 years of buying 4 years of buying 5 years of buying 6 years of buying 7 years of buying After 7 years	% 5.50 5.00 5.00 4.00 4.00 3.00 2.00 0.00	The sales charge is deducted from the amount you sell You can sell up to 10% (20% for RRIF tax types) of your units each year without paying a sales charge You can switch to units of other funds within the same guarantee option and sales charge option without paying any sales charge. The sales charge schedule will be based on the date you invest in your first fund Any sales charge you pay goes to Manulife
Low Load Sales Charge *	If you sell within: 1 year of buying 2 years of buying 3 years of buying After 3 years	% 2.50 2.00 1.50 0.00	

^{*} **Deferred** and **Low Load** sales charge options no longer allow new deposits, subsequent deposits, new or existing PACs or switches in from other sales charge options. Switches within the same sales charge option are permitted. Existing investments in these sales charge options will remain invested and the existing sales charge schedule will apply to any withdrawals.

2. Ongoing Fund Expenses

The management expense ratio (MER) includes the management fee and operating expenses of the fund and, if applicable, any underlying fund(s). The MER includes the insurance cost for the guarantee. You don't pay these expenses directly. MERs and guarantee fees affect you because they reduce the return you get on your investment. For details about how the guarantees work, see your Information Folder and Contract.

Guarantee option	MER (Annual rate as a % of	Management fee	Fund fee
	the fund value)	(%)	rate (%)
75 Series	2.20	2.03	_

Trailing commission

Manulife pays a trailing commission of up to 0.50% of the value of your investments each year for as long as you own the fund. It is for the services and advice your advisor provides to you. The trailing commission is paid out of the management fee. You don't pay these expenses directly. The rate depends on the sales charge option you choose.

3. Other Fees

Trading Fees apply to all guarantee options and sales charge options and are paid to Manulife.

Fee	What you pay
Frequent Trading Fee	2% of the value of units you trade for switches exceeding 5 per year.
Early Withdrawal Fee	2% of the value of units you sell or transfer within 90 days of buying them.

What if I change my mind?

You can change your mind about your investment in a fund within two business days of the earlier of the date you received confirmation or five business days after it is mailed. You can also change your mind about subsequent transactions you make under the contract within two business days of the earlier of the date you received confirmation or five business days after it is mailed. In this case, the right to cancel only applies to the new transaction.

Unless otherwise noted, the investment objective of the underlying fund is the same or substantially similar as the segregated fund objective. Refer to the underlying fund Prospectus and/or the Investment Policy Statement (IPS) for the complete objective and strategy of the underlying fund.

Objective: The Fund seeks to provide long-term total return consisting of income and the potential for capital appreciation by investing primarily in a portfolio of U.S. investment grade and high yield debt securities.

Strategy: This Fund will invest in units of the underlying mutual fund or a substantially similar fund.

Information specific to the Elite sales charge option

Elite

This section shows the information specific to the Elite sales charge option of this fund. When investing a minimum of \$1 million dollars you may qualify for Elite pricing which offers a lower management expense ratio than other sales charge options in the same product.

What you pay

- For the Elite front-end sales charge option, you pay up to 3.0% of the amount you invest.
- These are separate fees in addition to the MER.

Guarantee option	Minimum investment (\$)	MER (%)	Management fee (%)	Net asset value per unit (\$)	Units outstanding
75 Series	1,000,000	1.80	1.57	11.7290	10

For more information

This summary may not contain all the information you need. Please read the Information Folder and Contract or you may contact us at:

Manulife

500 King Street North, Waterloo ON N2J4C6 www.manulifeim.ca Canada, Outside of Quebec 1-888-790-4387 Quebec & French Business 1-800-355-6776



Manulife World Investment (Capped) GIF Select Quick Facts

Date Fund Available: July 2008Underlying Fund Manager: Manulife Investment Management LimitedTotal Fund Value: \$35,377,814Date Fund Created: July 2008Total Units Outstanding: 1,669,476Portfolio Turnover Rate: 0.23%

Guarantee option	Minimum investment (\$)	MER (%)	Management fee (%)	Net asset value per unit (\$)	Units outstanding
75 Series	2,500	3.00	2.24	22.2425	55,257

The GIF Select (original) contract is no longer available for new sales effective October 5, 2009, unless it is a sale resulting from a transfer from an existing GIF Select (original) contract. For information on the Flite sales charge option, refer to page 3.

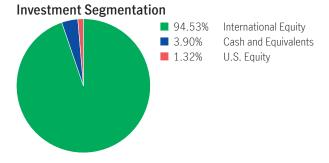
What does the fund invest in?

This segregated fund has a "fund-of-fund" structure and invests into the Manulife World Investment Class. The underlying corporate class mutual fund holds primarily foreign equities.

Top 10 investments (of the underlying fund)

A = DLC Cha CLA	4.010/
Aon PLC Shs CI A	4.01%
Wolters Kluwer N.V. Shs	3.93%
RELX PLC Shs	3.79%
Taiwan Semiconductor Manufacturing Co. Ltd. Shs	3.46%
Bunzl PLC Shs	3.37%
Compass Group PLC Ord Gbp0.1105	2.98%
Deutsche Boerse AG Namen -Akt	2.85%
NOVO NORDISK A/S	2.83%
HDFC Bank Ltd. Eq New Fv Re 1	2.61%
Ashtead Group PLC Shs	2.54%
Total	32.36%

Total investments: 64



Are there any guarantees?

This fund is being offered under an insurance contract. It comes with guarantees that may protect your investment if the markets go down. The MER includes a separate insurance fee that is charged for the guarantees. For details, please refer to the Information Folder and Contract.

How has the fund performed?

This section tells you how the fund has performed over the past 10 years for a contractholder who has chosen 75 Series. Returns are after the MER has been deducted.

It's important to note that this doesn't tell you how the fund will perform in the future.

Also, your actual return will depend on the guarantee option and sales charge option you choose and on your personal tax situation.

Average return

A person who invested \$1,000 in the fund and chose the 75 Series 10 years ago has \$1,660.16 on December 31, 2023. This works out to an average of 5.20% per year

Year-by-year returns Any values close to zero may not be visible.

This chart shows how the fund has performed in each of the past 10 years for a contractholder who chose the 75 Series. In the last 10 years the fund was up in value 7 years and down in value 3 years.



For illustration purposes only. Actual segregated fund performance could be expected to vary and will depend on the guarantee option you choose.

How risky is it?

The value of your investments can go down. Please see the Information Folder for further details.



Who is this fund for?

This fund may be right for a person seeking the potential for growth and who is comfortable with the ups and downs of the equity market.

The following tables show the fees and expenses you could pay to invest in or sell units of the fund, and will depend on the guarantee option and sales charge option you choose. The ongoing fees and expenses are different for each guarantee option.

1. Sales Charges

Sales charge option	What you pay		How it works
Front End Sales Charge	Up to 5.0% of the amount you invest		You and your advisor decide on the rate The initial sales charge is deducted from the amount you invest. It is paid as a commission
Deferred Sales Charge (DSC) *	If you sell within: 1 year of buying 2 years of buying 3 years of buying 4 years of buying 5 years of buying 6 years of buying 7 years of buying After 7 years	% 5.50 5.00 5.00 4.00 4.00 3.00 2.00 0.00	The sales charge is deducted from the amount you sell You can sell up to 10% (20% for RRIF tax types) of your units each year without paying a sales charge You can switch to units of other funds within the same guarantee option and sales charge option without paying any sales charge. The sales charge schedule will be based on the date you invest in your first fund Any sales charge you pay goes to Manulife
Low Load Sales Charge *	If you sell within: 1 year of buying 2 years of buying 3 years of buying After 3 years	% 2.50 2.00 1.50 0.00	

^{*} Deferred and Low Load sales charge options no longer allow new deposits, subsequent deposits, new or existing PACs or switches in from other sales charge options. Switches within the same sales charge option are permitted. Existing investments in these sales charge options will remain invested and the existing sales charge schedule will apply to any withdrawals.

2. Ongoing Fund Expenses

The management expense ratio (MER) includes the management fee and operating expenses of the fund and, if applicable, any underlying fund(s). The MER includes the insurance cost for the guarantee. You don't pay these expenses directly. MERs and guarantee fees affect you because they reduce the return you get on your investment. For details about how the guarantees work, see your Information Folder and Contract.

Guarantee option	MER (Annual rate as a % of	Management fee	Fund fee
	the fund value)	(%)	rate (%)
75 Series	3.00	2.24	_

Trailing commission

Manulife pays a trailing commission of up to 1.00% of the value of your investments each year for as long as you own the fund. It is for the services and advice your advisor provides to you. The trailing commission is paid out of the management fee. You don't pay these expenses directly. The rate depends on the sales charge option you choose.

3. Other Fees

Trading Fees apply to all guarantee options and sales charge options and are paid to Manulife.

Fee	What you pay
Frequent Trading Fee	2% of the value of units you trade for switches exceeding 5 per year.
Early Withdrawal Fee	2% of the value of units you sell or transfer within 90 days of buying them.

What if I change my mind?

You can change your mind about your investment in a fund within two business days of the earlier of the date you received confirmation or five business days after it is mailed. You can also change your mind about subsequent transactions you make under the contract within two business days of the earlier of the date you received confirmation or five business days after it is mailed. In this case, the right to cancel only applies to the new transaction.

Unless otherwise noted, the investment objective of the underlying fund is the same or substantially similar as the segregated fund objective. Refer to the underlying fund Prospectus and/or the Investment Policy Statement (IPS) for the complete objective and strategy of the underlying fund.

Objective: The Fund seeks to provide long-term growth and capital gains to provide diversification of risk by investing primarily in equities of companies located outside of Canada and the United States.

Strategy: This Fund will invest in units of the underlying mutual fund or a substantially similar fund.

Information specific to the Elite sales charge option

Elite

This section shows the information specific to the Elite sales charge option of this fund. When investing a minimum of \$1 million dollars you may qualify for Elite pricing which offers a lower management expense ratio than other sales charge options in the same product.

What you pay

- For the Elite front-end sales charge option, you pay up to 3.0% of the amount you invest.
- These are separate fees in addition to the MER.

Guarantee option	Minimum investment (\$)	MER (%)	Management fee (%)	Net asset value per unit (\$)	Units outstanding
75 Series	1,000,000	2.31	1.52	25.3033	10

For more information

This summary may not contain all the information you need. Please read the Information Folder and Contract or you may contact us at:

Manulife

500 King Street North, Waterloo ON N2J4C6 www.manulifeim.ca Canada, Outside of Quebec 1-888-790-4387 Quebec & French Business 1-800-355-6776



Manulife World Investment GIF Select

Quick Facts

Date Fund Available: September 2014Underlying Fund Manager: Manulife Investment Management LimitedTotal Fund Value: \$120,113,588Date Fund Created: October 2013Total Units Outstanding: 7,646,710Portfolio Turnover Rate: 7.39%

Guarantee option	Minimum investment (\$)	MER (%)	Management fee (%)	Net asset value per unit (\$)	Units outstanding
75 Series	2,500	2.96	2.19	15.6701	306,489

The GIF Select (original) contract is no longer available for new sales effective October 5, 2009, unless it is a sale resulting from a transfer from an existing GIF Select (original) contract. For information on the Elite sales charge option, refer to page 3.

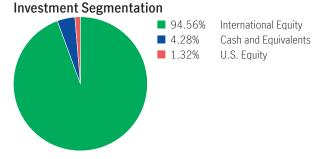
What does the fund invest in?

This segregated fund has a "fund-of-fund" structure and invests into the Manulife World Investment Fund. The underlying mutual fund trust holds primarily foreign equities.

Top 10 investments (of the underlying fund)

Aon PLC Shs Cl A	4.02%
Wolters Kluwer N.V. Shs	3.94%
RELX PLC Shs	3.80%
Taiwan Semiconductor Manufacturing Co. Ltd. Shs	3.47%
Bunzl PLC Shs	3.38%
Compass Group PLC Ord Gbp0.1105	2.99%
Deutsche Boerse AG Namen -Akt	2.84%
NOVO NORDISK A/S	2.82%
HDFC Bank Ltd. Eq New Fv Re 1	2.59%
Ashtead Group PLC Shs	2.53%
Total	32.36%

Total investments: 62



Are there any guarantees?

This fund is being offered under an insurance contract. It comes with guarantees that may protect your investment if the markets go down. The MER includes a separate insurance fee that is charged for the guarantees. For details, please refer to the Information Folder and Contract.

How has the fund performed?

This section tells you how the fund has performed over the past 9 years for a contractholder who has chosen 75 Series. Returns are after the MER has been deducted.

It's important to note that this doesn't tell you how the fund will perform in the future.

Also, your actual return will depend on the guarantee option and sales charge option you choose and on your personal tax situation.

Average return

A person who invested \$1,000 in the fund and chose the 75 Series on September 19, 2014 has \$1,567.43 on December 31, 2023. This works out to an average of 4.96% per year.

Year-by-year returns Any values close to zero may not be visible.

This chart shows how the fund has performed in each of the past 9 years for a contractholder who chose the 75 Series. In the last 9 years the fund was up in value 6 years and down in value 3 years.



For illustration purposes only. Actual segregated fund performance could be expected to vary and will depend on the guarantee option you choose.

How risky is it?

The value of your investments can go down. Please see the Information Folder for further details.



Who is this fund for?

This fund may be right for a person seeking the potential for growth and who is comfortable with the ups and downs of the equity market.

The following tables show the fees and expenses you could pay to invest in or sell units of the fund, and will depend on the guarantee option and sales charge option you choose. The ongoing fees and expenses are different for each guarantee option.

1. Sales Charges

Sales charge option	What you pay		How it works
Front End Sales Charge	Up to 5.0% of the amount you invest		You and your advisor decide on the rate The initial sales charge is deducted from the amount you invest. It is paid as a commission
Deferred Sales Charge (DSC) *	If you sell within: 1 year of buying 2 years of buying 3 years of buying 4 years of buying 5 years of buying 6 years of buying 7 years of buying After 7 years	% 5.50 5.00 5.00 4.00 4.00 3.00 2.00 0.00	The sales charge is deducted from the amount you sell You can sell up to 10% (20% for RRIF tax types) of your units each year without paying a sales charge You can switch to units of other funds within the same guarantee option and sales charge option without paying any sales charge. The sales charge schedule will be based on the date you invest in your first fund Any sales charge you pay goes to Manulife
Low Load Sales Charge *	If you sell within: 1 year of buying 2 years of buying 3 years of buying After 3 years	% 2.50 2.00 1.50 0.00	

^{*} **Deferred** and **Low Load** sales charge options no longer allow new deposits, subsequent deposits, new or existing PACs or switches in from other sales charge options. Switches within the same sales charge option are permitted. Existing investments in these sales charge options will remain invested and the existing sales charge schedule will apply to any withdrawals.

2. Ongoing Fund Expenses

The management expense ratio (MER) includes the management fee and operating expenses of the fund and, if applicable, any underlying fund(s). The MER includes the insurance cost for the guarantee. You don't pay these expenses directly. MERs and guarantee fees affect you because they reduce the return you get on your investment. For details about how the guarantees work, see your Information Folder and Contract.

Guarantee option	MER (Annual rate as a % of	Management fee	Fund fee
	the fund value)	(%)	rate (%)
75 Series	2.96	2.19	_

Trailing commission

Manulife pays a trailing commission of up to 1.00% of the value of your investments each year for as long as you own the fund. It is for the services and advice your advisor provides to you. The trailing commission is paid out of the management fee. You don't pay these expenses directly. The rate depends on the sales charge option you choose.

3. Other Fees

Trading Fees apply to all guarantee options and sales charge options and are paid to Manulife.

Fee	What you pay
Frequent Trading Fee	2% of the value of units you trade for switches exceeding 5 per year.
Early Withdrawal Fee	2% of the value of units you sell or transfer within 90 days of buying them.

What if I change my mind?

You can change your mind about your investment in a fund within two business days of the earlier of the date you received confirmation or five business days after it is mailed. You can also change your mind about subsequent transactions you make under the contract within two business days of the earlier of the date you received confirmation or five business days after it is mailed. In this case, the right to cancel only applies to the new transaction.

Unless otherwise noted, the investment objective of the underlying fund is the same or substantially similar as the segregated fund objective. Refer to the underlying fund Prospectus and/or the Investment Policy Statement (IPS) for the complete objective and strategy of the underlying fund.

Objective: The Fund seeks to provide long-term growth and capital gains to provide diversification of risk by investing primarily in equities of companies located outside of Canada and the United States.

Strategy: This Fund will invest in units of the underlying mutual fund or a substantially similar fund.

Information specific to the Elite sales charge option

Elite

This section shows the information specific to the Elite sales charge option of this fund. When investing a minimum of \$1 million dollars you may qualify for Elite pricing which offers a lower management expense ratio than other sales charge options in the same product.

What you pay

- For the Elite front-end sales charge option, you pay up to 3.0% of the amount you invest.
- These are separate fees in addition to the MER.

Guarantee option	Minimum investment (\$)	MER (%)	Management fee (%)	Net asset value per unit (\$)	Units outstanding
75 Series	1,000,000	2.36	1.57	16.6060	10

For more information

This summary may not contain all the information you need. Please read the Information Folder and Contract or you may contact us at:

Manulife

500 King Street North, Waterloo ON N2J4C6 www.manulifeim.ca Canada, Outside of Quebec 1-888-790-4387 Quebec & French Business 1-800-355-6776



Manulife Yield Opportunities GIF Select Ouick Facts

Date Fund Available: October 2010Underlying Fund Manager: Manulife Investment Management LimitedTotal Fund Value: \$366,759,531Date Fund Created: October 2010Total Units Outstanding: 23,798,678Portfolio Turnover Rate: 11.18%

Guarantee option	Minimum investment (\$)	MER (%)	Management fee (%)	Net asset value per unit (\$)	Units outstanding
75 Series	2,500	2.45	1.73	16.1523	446,608

The GIF Select (original) contract is no longer available for new sales effective October 5, 2009, unless it is a sale resulting from a transfer from an existing GIF Select (original) contract. For information on the Elite sales charge option, refer to page 3.

What does the fund invest in?

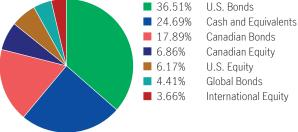
This segregated fund has a "fund-of-fund" structure and invests into the Manulife Yield Opportunities Fund. The underlying mutual fund trust holds primarily Canadian and foreign equities and fixed income investments.

Top 10 investments (of the underlying fund)

Total	22.18%
Gov. of Canada, 12/1/2053	1.19%
United States Treasury Note, 3.63%, 2/15/2053	1.39%
Federal Home Loan Banks, 1/4/2024	1.50%
Algonquin Power & Utilities Corp. (FRN), 4.75%, 1/18/2082	1.51%
ENBRIDGE INC FRN 15JAN84	1.86%
United States Treasury Note, 4.75%, 11/15/2053	2.18%
Gov. of Canada, 1.75%, 12/1/2053	2.29%
Rogers Communications Inc. (FRN), 5.25%, 3/15/2082	2.43%
United States Treasury Note, 3.88%, 5/15/2043	3.73%
United States Treasury Note, 3.88%, 2/15/2043	4.11%

Total investments: 378

Investment Segmentation



Are there any guarantees?

This fund is being offered under an insurance contract. It comes with guarantees that may protect your investment if the markets go down. The MER includes a separate insurance fee that is charged for the guarantees. For details, please refer to the Information Folder and Contract.

How has the fund performed?

This section tells you how the fund has performed over the past 10 years for a contractholder who has chosen 75 Series. Returns are after the MER has been deducted.

It's important to note that this doesn't tell you how the fund will perform in the future.

Also, your actual return will depend on the guarantee option and sales charge option you choose and on your personal tax situation.

Average return

A person who invested \$1,000 in the fund and chose the 75 Series 10 years ago has \$1,335.21 on December 31, 2023. This works out to an average of 2.93% per year.

Year-by-year returns Any values close to zero may not be visible.

This chart shows how the fund has performed in each of the past 10 years for a contractholder who chose the 75 Series. In the last 10 years the fund was up in value 7 years and down in value 3 years.



For illustration purposes only. Actual segregated fund performance could be expected to vary and will depend on the guarantee option you choose.

How risky is it?

The value of your investments can go down. Please see the Information Folder for further details.



Who is this fund for?

This fund may be right for a person seeking a balance of growth and interest income and who is comfortable with the ups and downs of the equity and bond markets.

The following tables show the fees and expenses you could pay to invest in or sell units of the fund, and will depend on the guarantee option and sales charge option you choose. The ongoing fees and expenses are different for each guarantee option.

1. Sales Charges

Sales charge option	What you pay		How it works
Front End Sales Charge	Up to 5.0% of the amount you invest		You and your advisor decide on the rate The initial sales charge is deducted from the amount you invest. It is paid as a commission
Deferred Sales Charge (DSC) *	If you sell within: 1 year of buying 2 years of buying 3 years of buying 4 years of buying 5 years of buying 6 years of buying 7 years of buying After 7 years	% 5.50 5.00 5.00 4.00 4.00 3.00 2.00 0.00	The sales charge is deducted from the amount you sell You can sell up to 10% (20% for RRIF tax types) of your units each year without paying a sales charge You can switch to units of other funds within the same guarantee option and sales charge option without paying any sales charge. The sales charge schedule will be based on the date you invest in your first fund Any sales charge you pay goes to Manulife
Low Load Sales Charge *	If you sell within: 1 year of buying 2 years of buying 3 years of buying After 3 years	% 2.50 2.00 1.50 0.00	

^{*} Deferred and Low Load sales charge options no longer allow new deposits, subsequent deposits, new or existing PACs or switches in from other sales charge options. Switches within the same sales charge option are permitted. Existing investments in these sales charge options will remain invested and the existing sales charge schedule will apply to any withdrawals.

2. Ongoing Fund Expenses

The management expense ratio (MER) includes the management fee and operating expenses of the fund and, if applicable, any underlying fund(s). The MER includes the insurance cost for the guarantee. You don't pay these expenses directly. MERs and guarantee fees affect you because they reduce the return you get on your investment. For details about how the guarantees work, see your Information Folder and Contract.

Guarantee option	MER (Annual rate as a % of	Management fee	Fund fee
	the fund value)	(%)	rate (%)
75 Series	2.45	1.73	_

Trailing commission

Manulife pays a trailing commission of up to 1.00% of the value of your investments each year for as long as you own the fund. It is for the services and advice your advisor provides to you. The trailing commission is paid out of the management fee. You don't pay these expenses directly. The rate depends on the sales charge option you choose.

3. Other Fees

Trading Fees apply to all guarantee options and sales charge options and are paid to Manulife.

Fee	What you pay		
Frequent Trading Fee 2% of the value of units you trade for switches exceeding 5 per year.			
Early Withdrawal Fee 2% of the value of units you sell or transfer within 90 days of buying them.			

What if I change my mind?

You can change your mind about your investment in a fund within two business days of the earlier of the date you received confirmation or five business days after it is mailed. You can also change your mind about subsequent transactions you make under the contract within two business days of the earlier of the date you received confirmation or five business days after it is mailed. In this case, the right to cancel only applies to the new transaction.

Unless otherwise noted, the investment objective of the underlying fund is the same or substantially similar as the segregated fund objective. Refer to the underlying fund Prospectus and/or the Investment Policy Statement (IPS) for the complete objective and strategy of the underlying fund.

Objective: This Balanced Fund's primary objective is to generate income and its secondary objective is long term capital appreciation. The Fund will seek to achieve its objective by investing directly in a diversified portfolio primarily consisting of Canadian and/or global fixed income and/or equity securities. The Fund may also indirectly invest in such securities through investments in other investment funds.

Strategy: This Fund will invest in units of the underlying mutual fund or a substantially similar fund.

Information specific to the Elite sales charge option

Elite

This section shows the information specific to the Elite sales charge option of this fund. When investing a minimum of \$1 million dollars you may qualify for Elite pricing which offers a lower management expense ratio than other sales charge options in the same product.

What you pay

- For the Elite front-end sales charge option, you pay up to 3.0% of the amount you invest.
- These are separate fees in addition to the MER.

Guarantee option	Minimum investment (\$)	MER (%)	Management fee (%)	Net asset value per unit (\$)	Units outstanding
75 Series	1,000,000	1.67	1.02	18.7560	10

For more information

This summary may not contain all the information you need. Please read the Information Folder and Contract or you may contact us at:

Manulife

500 King Street North, Waterloo ON N2J4C6 www.manulifeim.ca Canada, Outside of Quebec 1-888-790-4387 Quebec & French Business 1-800-355-6776

Potential risks of investing

The underlying investments of the segregated funds may be units of mutual funds, pooled funds or other selected investments. The risk factors of the underlying investments directly affect those investments and will also affect the segregated funds. For a comprehensive disclosure of the risks of these underlying funds, refer to the simplified prospectus or other disclosure documents of the underlying funds, copies of which are available upon request.

Asset-backed and mortgage-backed risk: If there are changes in the market's perception of the issuers of asset backed or mortgage backed securities, or in the credit worthiness of the parties involved, then the value of the securities may be affected. In addition, for asset-backed securities, there is a risk that there may be a mismatch in timing between the cash flow of the underlying assets backing the security and the repayment obligation of the security upon maturity. In the use of mortgage-backed securities, there are also risks that there may be a drop in the interest rates charged on mortgages, a mortgagor may default in its obligations under a mortgage or there may be a drop in the value of the property secured by the mortgage.

Concentration Risk occurs when a Fund, including an underlying Fund, invests in a portfolio of relatively few securities. As a result, the securities invested in may not be diversified across all sectors or they may be concentrated in specific regions or countries. By concentrating its investment, a significant portion of the Fund or the underlying Fund may be invested in a single security. This may result in higher volatility, as changes in the market value of an individual security will have a greater impact on the value of the Fund's portfolio. It may also result in a decrease in the liquidity of the Fund's portfolio.

Credit risk is the risk of default by the issuer of debt instruments, such as bond or money market instruments. Default will negatively impact the value of assets within the underlying fund, thus lowering the overall return of the Fund.

Corporate class risk: Certain underlying funds are structured as classes of shares of a single corporation which may contain multiple funds. Each corporateclass fund has its own assets and liabilities, and each fund will be chargedseparately for any expenses that are specifically attributable to that fund. However, each fund's assets are the property of the corporation. Therefore, if a fund cannot meet its obligations, the assets of the other funds of the corporation may be used to pay those obligations.

Cybersecurity Risk is the risk of cyber-attacks or data breaches of technological systems that may result in the disclosure of confidential information, unauthorized access to sensitive information, the destruction or corruption of data, and financial loss to the Fund. Manulife and its service providers use technology in virtually all aspects of business and operations including that of the Fund. As a result, Manulife has and requires its service providers to have a robust and evolving information security program that features policies, processes, technologies, and dedicated professionals that protect information, systems, and networks. Despite this, there can be no assurances that these measures will be successful in protecting our networks and information assets against attacks in every instance. This is because cyber-attack techniques are changing frequently, increasing in sophistication, are often not recognizable until launched, and can originate from a wide variety of sources. As a result, Manulife and its service providers may not be able to anticipate or implement effective preventive measures against all disruptions or privacy and security breaches. Cyber-attacks could result in violation of privacy laws or information security regulations, or could materially disrupt network access or business operations.

Derivative risk occurs when derivatives are used as a risk managementtool to mitigate risks or diversify risks that are not desired. Some Funds andunderlying mutual funds may invest in derivatives for hedging purposes, for achieving the duration target or for replicating the approximate return of a direct investment in the underlying mutual funds(s). A Fund's ability to dispose of the derivatives depends on the liquidity of such positions in the market, if the market direction goes against the manager's forecast, and the ability of the other party to fulfill its obligations. Therefore, there is no guarantee that transactions involving derivatives will always be beneficial to the Fund. The use of derivative instruments is prohibited in acquiring investment exposures not otherwise permitted in the Fund's investment description.

Sustainability (Environmental, Social, and Governance (ESG)) Policy

Risk: An ESG Fund's ESG investment policy could cause it to perform differently compared to similar funds that do not have such a policy. Any criteria related to this ESG investment policy may result in the ESG Fund's forgoing opportunities to buy certain securities when it might otherwise be advantageous to do so, or selling securities for ESG reasons when it might be otherwise disadvantageous for it to do so. Furthermore, information and third party data used to evaluate certain ESG characteristics of a company or asset may be incomplete, inaccurate or unavailable, which may impact the portfolio advisor's investment assessment or its ability to determine accurately the ESG characteristics or practices of some company or assets or the evolution over time of those ESG characteristics or practices. In addition, investors may differ in their views on what constitutes positive or negative ESG characteristics. As a result, the companies in which an ESG Fund invests, directly or indirectly, may not reflect the beliefs and values of any particular investor. An ESG Fund will vote proxies in accordance with the Manager's Proxy Voting Policy.

Exchange-traded fund risk: Certain Funds may invest in securities of exchange-traded funds (ETFs). These ETFs seek to provide returns similar to the performance of a particular market index or industry sector index. ETFs may not achieve the same return as their benchmark market or industry sector indices due to, among other things, differences in the actual weights of securities held in the ETF versus the weights in the relevant index (any such differences are usually small) and due to the operating and management expenses of the ETFs. An ETF may, for a variety of reasons, also fail to accurately track the market segment or index that underlies its investment objective. The price of an ETF can also fluctuate and the value of Funds that invest in securities offered by ETFs will change with these fluctuations.

Foreign currency risk occurs when an underlying fund invests in countries other than Canada or holds assets valued in another currency, which may decline in value relative to the Canadian currency. This situation will adversely affect the returns of those foreign assets held in the underlying fund and the total return of the Fund.

Inflation risk is the risk that inflation will affect interest rates and, in turn, make assets within an underlying fund less attractive from a price perspective, thus hurting the overall performance of the Fund.

Interest rate risk is the chance that interest rates may fluctuate, and thereby may negatively impact the value of the assets within an underlying fund, thus lowering the overall return of the Fund.

Liquidity risk is the risk that an investment cannot be easily converted into cash. An investment may be less liquid if it is not widely traded, if there are restrictions on the exchange where the trading takes place or due to legal restrictions, the nature of the investment itself, settlement terms, or for other reasons such as a shortage of buyers interested in a particular investment or an entire market. Investments with low liquidity can have dramatic changes in value and can result in loss.

Manager risk is the chance that a fund manager may purchase a poor asset or may dispose of an asset which continues to grow in value; the fund manager may fail to recognize increasing or decreasing market conditions. Any or all of these can directly affect the performance of the Fund.

Real estate risk: Real estate by nature is not a liquid asset. There is no formal market for trading in real property and very few records are available to the public, which give terms and conditions of real property transactions. It may take time to sell real estate investments at a reasonable price, limiting the funds ability to respond quickly to changes in economic or investment conditions.

Securities lending, repurchase, and reverse Repurchase transaction risk:

Funds may engage in securities lending, repurchase and reverse repurchase transactions directly, or may be exposed to these transactions indirectly because of the underlying funds in which they invest. While securities lending, repurchase and reverse repurchase transactions are different, all three arrangements involve the temporary exchange of securities for cash with a simultaneous obligation to redeliver a like quantity of the same securities at a future date. Securities lending is an agreement whereby a fund lends securities through an authorized agent in exchange for a fee and a form of acceptable collateral. Under a repurchase transaction, a fund agrees to sell securities for cash, while at the same time assuming an obligation to repurchase the same securities for cash, usually at a lower price and at a later date. A reverse repurchase transaction is a transaction in which a fund buys securities for cash and simultaneously agrees to resell the same securities for cash, usually at a higher price and at a later date. The risks associated with securities lending, repurchase and reverse repurchase transactions arise when a counterparty, whether it be the borrower, seller or buyer, defaults under the agreement evidencing the transaction. The fund is then forced to make a claim in order to recover its investment. In securities lending or repurchase transactions, the fund could incur a loss if the value of the securities loaned or sold has increased relative to the value of the collateral held by the fund. In the case of a reverse repurchase transaction, the fund could incur a loss if the value of the securities purchased by the fund decreases in value relative to the value of the collateral held by the fund. To limit the risks associated with these transactions, a fund would adhere to controls and limits that are intended to offset these risks and by limiting the amount of exposure to these transactions. A fund would also typically deposit collateral only with lenders that meet certain criteria for creditworthiness and only up to certain limits. Small company risk is the result of smaller companies having valuations that tend to be more volatile than those of large established companies. As such, the value of Funds that buy investments in smaller companies may rise and fall significantly.

Sovereign risk applies when investing abroad as there may be additional risk of the Fund's capital to companies outside of the laws of Canada. Information flow, liquidity, political stability, and social policy may all affect the prices of foreign investments and in return the value of the assets within the Fund, thus hurting the overall performance of the Fund.

Specialization risk: Some Funds specialize in investing in a particular industry or part of the world. Specialization allows the portfolio advisor to focus on specific areas of the economy, which can boost profits if both the sector and the companies selected prosper. However, if the industry or geographic area experience challenges, the Fund will suffer because there are relatively few other exposures to offset and because securities in the same industry tend to be affected by challenges in a similar manner. The Fund must follow its investment objective and may be required to continue to invest primarily in securities in the industry or geographic area, whether or not it is prosperous.

Substantial securityholder risk: A Fund may have one or more substantial investors who hold a significant amount of securities of the Fund, such as a financial institution or a Top Fund. If a substantial investor decides to redeem its investment in a Fund, the Fund may be forced to sell its investments at an unfavourable market price in order to accommodate such request. The Fund may also be forced to change the composition of its portfolio. Such actions may result in considerable price fluctuations to the Fund's net asset value and negatively impact on its returns. The Funds do, however, have policies and procedures designed to monitor, detect and deter inappropriate short-term or excessive trading. See "Short-Term Trading".

Underlying fund risk applies where a segregated fund that invests in units of an underlying fund may be exposed to the risks associated with the underlying fund.

